	Application/Control No. 16/175,239	Applicant(s)/I Reexamination		1
Notice of References Cited	Examiner MELISSA J PERREIRA	Art Unit 1618	Page 1 of 1	

-				U.S. PATENT DOCUMENTS		
*	14	Document Number Country Code-Number-Kind Code	Date MM-YYYY	Name	CPC Classification	US Classification
*	A	US-20070269375-A1	11-2007	Chen; Jianqing	A61K51/088	424/1.69
1	В		2			
	C		1 - 1 - 1	1		
	D					
	E					
	F					
	G					
101	н					
1.1	1					
1.2.1	J		1			
1.1	к					-
2.1	L					
	M		· ·			-

FOREIGN PATENT DOCUMENTS

*		Document Number Country Code-Number-Kind Code	Date MM-YYYY	Country	Name	CPC Classification
	N					
21	0		1 1	-		
e (P		1		÷ =	
	Q) = - 1	1	16	
21	R			II	1	
21	S		1		Line	
	Ť		1			

NON-PATENT DOCUMENTS

*		Include as applicable: Author, Title Date, Publisher, Edition or Volume, Pertinent Pages)
	u	Maus et al. (Int. J. Diagnost. Imaging 2014, 1, 5-12)
	v	
	w	
	x	

*A copy of this reference is not being furnished with this Office action. (See MPEP § 707.05(a).) Dates in MM-YYYY format are publication dates. Classifications may be US or foreign.

U.S. Patent and Trademark Office PTO-892 (Rev. 01-2001)

Notice of References Cited

Part of Paper No. 20190118

	Index of Claim	is	Application/Control No 16/175,239	-	Applicant(s)/Pat de Palo et al.	ent Unde	er Reexamination
			Examiner MELISSA J PERREIF	RA	Art Unit 1618		
1	Rejected	3	Cancelled	N	Non-Elected	A	Appeal
-	Allowed	÷	Restricted	1	Interference	0	Objected

			CLAIMS		
] Clair	ms renumbe	ered in the same order as	presented by applicant	C CPA	T.D. 🗌 R.1.47
CL	AIM		DA	TE	
Final	Original	01/18/2019			
	1				
	2	1			St 1
	3				
	4				
	5	1			10.1
	6	1			
	7			1164	
	8				
	9				
	10				
	11				
	12				
	13	1			
	14				
	15				
	16				
	17	1			
	18				
	19	1			
	20	1			
	21	1			
	22				
	1				
	S	1			- 1 - 1
	1.2	A			14 A.

Part of Paper No.: 20190118

Search Notes	Application/Control No. 16/175,239	Applicant(s)/Patent Under Reexamination de Palo et al.
	Examiner MELISSA J PERREIRA	Art Unit 1618

CPC - Searched*		0.000
Symbol	Date	Examiner

CPC Combination Sets - Searched*		
Symbol	Date	Examiner

US Classification - Searched*			
Class	Subclass	Date	Examiner

* See search history printout included with this form or the SEARCH NOTES box below to determine the scope of the search.

Search Notes		
Search Notes	Date	Examiner
EAST	01/18/2019	MP
google scholar	01/18/2019	MP
inventor search	01/18/2019	MP
copending application search	01/18/2019	MP

Interference Sea	arch		State Area
US Class/CPC Symbol	US Subclass/CPC Group	Date	Examiner
		- A	

	Part of Paper No.: 201901

Doc code: IDS

Doc description: Information Disclosure Statement (IDS) Filed

16/175,239 - GAU: 1618

PTO/SB/08a (02-18) Approved for use through 11/30/2020. OMB 0651-0031

mation Disclosure Statement (IDS) Filed	U.S. Patent and Trademark Office; U.S. DEPARTMENT OF COMMERCE
Under the Paperwork Reduction Act of 1995, no persons are required to respo	nd to a collection of information unless it contains a valid OMB control number.

INFORMATION DISCLOSURE STATEMENT BY APPLICANT (Not for submission under 37 CFR 1.99)

Application Number	16175239	
Filing Date	2018-10-30	
First Named Inventor de	Palo, Francesco	
Art Unit	1629	
Examiner Name		
Attorney Docket Number	PAT058197-US-CNT02	

	1.1.1			U.S	PATENTS	Remove
Examiner Initial*	Cite No	Patent Number	Kind Code1	Issue Date	Name of Patentee or Applicant of cited Document	Pages,Columns,Lines where Relevant Passages or Relevant Figures Appear
144	1	5804157		1998-09-08	Mallinckrodt Medical, Inc.	
	2	5830431	P	1998-11-03	Mallinckrodt Medical, Inc.	
	3	5776894	þ	1998-07-07	Novartis AG	
3	4	5753627		1998-05-19	Novartis AG	
	5	6183721	B1	2001-02-06	Novartis AG	
	6	6277356	B1	2001-08-21	Novartis AG	11
1	7	6123916		2000-09-26	Novartis AG	
lf you wisl	n to ad	d additional U.S. Pat	ent citatio	n information	please click the Add button.	Add
			U.S.P	ATENT APPL	ICATION PUBLICATIONS	Remove

EFS Web 2.1.18

16/175,239 - GAU: 1618

INFORMATION DISCLOSURE
STATEMENT BY APPLICANT
(Not for submission under 37 CFR 1.99)

Application Number		16175239	
Filing Date		2018-10-30	
First Named Inventor de P		Palo, Francesco	
Art Unit		1629	
Examiner Name			
Attorney Docket Number		PAT058197-US-CNT02	

Examiner Initial*	Cite		Publication lumber	Kind Code ¹	Publication Date	Name of Pat of cited Docu	entee or Applicant ument	Releva		Lines where les or Relev	
	1						- 4 1				
lf you wisl	n to ac	dd add	litional U.S. Pub	lished Ap	plication citatio	n information	please click the Add	d button			
				1	FOREIGN PAT	ENT DOCUM	IENTS		Remove		_
Examiner Initial*	Cite No	Forei Num	ign Document ber ³	Country Code²i		Publication Date	Name of Patentee Applicant of cited Document		where Rela	or Relevant	TS
	1	20080	009444	wo	A1	2008-01-24	Van Dulmen, A.				
	2	2013	167130	wo	Α1	2013-11-14	Rigshospitalet				
	3	20150	063746	wo	A1	2015-05-07	The South African Nuclear Energy Corporation Ltd.	1		(
	4	20151	171792	wo	A1	2015-11-12	The John Hopkins University et al.				
	5	2016:	207732	wo	A1	2016-12-29	Advanced Accelera Applications	tor			
	6	2018(074918	wo	A1	2018-04-26	Technische Univers Delft	siteit			
	7	0515:	313	EP	В1	2000-08-09	Novartis AG		-		

EFS Web 2.1.18

16/175,239 - GAU: 1618

INFORMATION DISCLOSURE	
STATEMENT BY APPLICANT	
(Not for submission under 37 CFR 1.99)	

Application Number		16175239	
Filing Date		2018-10-30	
First Named Inventor	de F	Palo, Francesco	
Art Unit		1629	
Examiner Name			
Attorney Docket Number		PAT058197-US-CNT02	

1.7.	8	200210192	wo	A2	2002-02-07	Novartis AG et al.	12_21	
	9	199701579	wo	A2	1997-01-16	Sandoz Ltd et al.		
If you wist	h to a	dd additional Fore	ign Patent Docu	ment citatio	on information p	blease click the Add butto	on Add	1
	-		NON-P	ATENT LI	FERATURE DO	DCUMENTS	Remove	
Examiner Initials*	Cite No		, journal, serial,	symposium	n, catalog, etc),	f the article (when approp date, pages(s), volume-		T5
	1	BREEMAN et al., Specific Activities				TA-peplides with 90Y, 1111 320.	n and 1777-tu al High	
	2	BREEMAN et al., Overview of Development and Formulation of 177Lu-DOTA-TATE for PRRT, Current Radiopharmaceuticals, (2016), 9, 8-18.						
1	3	MAUS et al., Aspe required to mainta	cts on radiolabelir in radiochemical p	ng of 127Lu- urity, Int J. C	DOTA-TATE: Aft Diagnostic Imagin	er C18 purification re-additi 9, (2014), 1, 5-12	ion of ascorbic acid is	
	4	LIU et al., Ascorbie Bioconjugate Cher			nt and Radiolytic	Stabilizer for Metalloradiop	harmaceuticals,	
	5	⊥IU et al., Stabiliza Bioconjugate Cher			omolecule Conju	gates Using Gentisic Acid a	and Ascorbic Acid,	
3	6	BANERJEE et al. Applications, Cher	Lutelium-177 The n Rev, (2015), 115	rapeulic Rac 5, 2934-2974	diopharmaceutica 4.	als: Linking Chemistry, Rad	iochemistry, and Practical	
	7	Declaration for Gra	ace Period filed in	PCT/IB2018	057415, Septen	nber 25, 2018		

EFS Web 2.1.18

16/175,239 - GAU: 1618

INFORMATION DISCLOSUR	E
STATEMENT BY APPLICAN	Г
(Not for submission under 37 CFR 1.99)

Application Number		16175239	
Filing Date		2018-10-30	
First Named Inventor de Pa		alo, Francesco	
Art Unit		1629	
Examiner Name			
Attorney Docket Number		PAT058197-US-CNT02	

8	Beclaration for Grace Period filed in PCT/IB2018/055575, July 25, 2018
9	ASLANI et al., Lutetium-177 DOTATATE Production with and Automated Radio-pharmaceutical Synthesis System, Asia Oceania Journal of Nuclear Medicine & Biology, (2015), 3, 107-115.
10	LUTATHERA, Advancet Accelerator Applications, Highlights of Prescribing Information, January 2018
11	LUTATHERA, European Medicines Agency, EPAR Public Assessment Report First Published January 17, 2018
12	LUTATHERA, European Medicines Agency, ERAR Product Information, First Published January 17, 2018, last updated April 11, 2018
13	LUTATHERA, European Medicines Agency, CHMP Summary Positive Opinion, First Published July 21, 2017
14	LUNA-GUTIERREZ et al., Freeze-Dried multi-dose kits for the fast proparation of 177Lu-Tyr3-octreotide and 177Lu- PSMA(inhibitor) under GMP conditions, J Radioanal Nucl Chem, (2017), 314, 2181-2188.
15	DAS et al., Preparation of DOTA-TATE and DOTA-NOC freeze-dried kils for formulation of patient doses of 177Lu- abeled agents and their comparison for peptide receptor radionuclide therapy application, J Radioanal Nucl Chem, (2014) 299, 1389-1398
16	de BLOIS et al., Effectiveness of Quenchers to Reduce Radiolysis of 111In- or 177-Lu-Labelled Methionine-Containin Regulatory Peptides: Maintaining Radiochemical Purity as Measured by HPLC, Current Topics in Med Chem, (2012) 12, 2677-2685.
17	WILD et al., DOTA-NOC, a high-affinity ligand of somatostatin receptor subtypes 2, 3 and 5 for labelling with various radiometals, Eur J Nucl Med Mol Imaging, (2003), 30, 1338-1347.
18	KWEKKEBOOM et al., [177-Lu-DOTA0, Tyr3]octreotate: comparison with [111In-DTPA0]octreotide in patients, Eur Juck Med Mol Imaging, (2001), 28, 1319-1325.

EFS Web 2.1.18

no references provided

16/175,239 - GAU: 1618

INFORMATION DISCLOSURE STATEMENT BY APPLICANT (Not for submission under 37 CFR 1.99)	Application Number		16175239	
	Filing Date		2018-10-30	
	First Named Inventor de Pa		e Palo, Francesco	
	Art Unit		1629	
	Examiner Name			
	Attorney Docket Numb	ber	PAT058197-US-CNT02	

19		et al., Preparation of Therapeutic Dose of 177Lu parison with 'In-situ' Preparation at Hospital Radio		
20	MATI The In	UR et al., Bulk Scale Formulation of Therapeuti htricate Radiochemistry Aspects, Carlos Biother	ic Dosed of Clinical Grade Ready-to-Use 1 apy and Radiophanmaceuticals, (2017), 3	77Lu-DOTA-TATE: 2, 7, 266-273.
21	Advar Gastr	nced Accelerator Applications Announces Europ oenteropancreatic Neuroendocrine (GEP-NET)	ean Approval of Lutetreet (177Lu) Oxodob Tumors, PRESS RELEASE September 29	reotide (Lutathera®) for , 2017
22		nces Accelerator Applications Receives US FDA oenteropancreatic Neuroendocrine Tumors, PRI		nt of
f you wish to a	dd add	itional non-patent literature document citation	on information please click the Add bu	itton Add
		EXAMINER	SIGNATURE	
Examiner Signa	ature	/MELISSA J PERREIRA/	Date Considered	01/18/2019
		reference considered, whether or not citatio mance and not considered. Include copy o		
Standard ST.3). 3	For Japa by the a	O Patent Documents at www.USPTO.GOV or MPEP 9 inese patent documents, the indication of the year of the appropriate symbols as indicated on the document und n is attached	he reign of the Emperor must precede the seria	I number of the patent docum

no references provided

16/175,239 - GAU: 1618

INFORMATION DISCLOSURE STATEMENT BY APPLICANT (Not for submission under 37 CFR 1.99)	Application Number		16175239	1000
	Filing Date		2018-10-30	1
	First Named Inventor	de Pa	alo, Francesco	
	Art Unit		1629	
	Examiner Name			
	Attorney Docket Number		PAT058197-US-CNT02	
	Automey Docket Num	Jei	PA1030137-03-011102	

CERTIFICATION STATEMENT

Please see 37 CFR 1.97 and 1.98 to make the appropriate selection(s):

That each item of information contained in the information disclosure statement was first cited in any communication from a foreign patent office in a counterpart foreign application not more than three months prior to the filing of the information disclosure statement. See 37 CFR 1.97(e)(1).

OR

That no item of information contained in the information disclosure statement was cited in a communication from a foreign patent office in a counterpart foreign application, and, to the knowledge of the person signing the certification after making reasonable inquiry, no item of information contained in the information disclosure statement was known to any individual designated in 37 CFR 1.56(c) more than three months prior to the filing of the information disclosure statement. See 37 CFR 1.97(e)(2).

See attached certification statement.

The fee set forth in 37 CFR 1.17 (p) has been submitted herewith.

A certification statement is not submitted herewith. X

SIGNATURE

A signature of the applicant or representative is required in accordance with CFR 1.33, 10.18. Please see CFR 1.4(d) for the form of the signature.

Signature	/Lian Ouyang/	Date (YYYY-MM-DD)	2018-11-01	
Name/Print	Lian Ouyang	Registration Number	69,254	

This collection of information is required by 37 CFR 1.97 and 1.98. The information is required to obtain or retain a benefit by the public which is to file (and by the USPTO to process) an application. Confidentiality is governed by 35 U.S.C. 122 and 37 CFR 1.14. This collection is estimated to take 1 hour to complete, including gathering, preparing and submitting the completed application form to the USPTO. Time will vary depending upon the individual case. Any comments on the amount of time you require to complete this form and/or suggestions for reducing this burden, should be sent to the Chief Information Officer, U.S. Patent and Trademark Office, U.S. Department of Commerce, P.O. Box 1450, Alexandria, VA 22313-1450. DO NOT SEND FEES OR COMPLETED FORMS TO THIS ADDRESS. SEND TO: Commissioner for Patents, P.O. Box 1450, Alexandria, VA 22313-1450.

Privacy Act Statement

The Privacy Act of 1974 (P.L. 93-579) requires that you be given certain information in connection with your submission of the attached form related to a patent application or patent. Accordingly, pursuant to the requirements of the Act, please be advised that: (1) the general authority for the collection of this information is 35 U.S.C. 2(b)(2); (2) furnishing of the information solicited is voluntary; and (3) the principal purpose for which the information is used by the U.S. Patent and Trademark Office is to process and/or examine your submission related to a patent application or patent. If you do not furnish the requested information, the U.S. Patent and Trademark Office may not be able to process and/or examine your submission, which may result in termination of proceedings or abandonment of the application or expiration of the patent.

The information provided by you in this form will be subject to the following routine uses:

- The information on this form will be treated confidentially to the extent allowed under the Freedom of Information Act (5 U.S.C. 552) and the Privacy Act (5 U.S.C. 552a). Records from this system of records may be disclosed to the Department of Justice to determine whether the Freedom of Information Act requires disclosure of these record s.
- A record from this system of records may be disclosed, as a routine use, in the course of presenting evidence to a court, magistrate, or administrative tribunal, including disclosures to opposing counsel in the course of settlement negotiations.
- A record in this system of records may be disclosed, as a routine use, to a Member of Congress submitting a request involving an individual, to whom the record pertains, when the individual has requested assistance from the Member with respect to the subject matter of the record.
- A record in this system of records may be disclosed, as a routine use, to a contractor of the Agency having need for the information in order to perform a contract. Recipients of information shall be required to comply with the requirements of the Privacy Act of 1974, as amended, pursuant to 5 U.S.C. 552a(m).
- A record related to an International Application filed under the Patent Cooperation Treaty in this system of records may be disclosed, as a routine use, to the International Bureau of the World Intellectual Property Organization, pursuant to the Patent Cooperation Treaty.
- A record in this system of records may be disclosed, as a routine use, to another federal agency for purposes of National Security review (35 U.S.C. 181) and for review pursuant to the Atomic Energy Act (42 U.S.C. 218(c)).
- 7. A record from this system of records may be disclosed, as a routine use, to the Administrator, General Services, or his/her designee, during an inspection of records conducted by GSA as part of that agency's responsibility to recommend improvements in records management practices and programs, under authority of 44 U.S.C. 2904 and 2906. Such disclosure shall be made in accordance with the GSA regulations governing inspection of records for this purpose, and any other relevant (i.e., GSA or Commerce) directive. Such disclosure shall not be used to make determinations about individuals.
- 8. A record from this system of records may be disclosed, as a routine use, to the public after either publication of the application pursuant to 35 U.S.C. 122(b) or issuance of a patent pursuant to 35 U.S.C. 151. Further, a record may be disclosed, subject to the limitations of 37 CFR 1.14, as a routine use, to the public if the record was filed in an application which became abandoned or in which the proceedings were terminated and which application is referenced by either a published application, an application open to public inspections or an issued patent.
- A record from this system of records may be disclosed, as a routine use, to a Federal, State, or local law enforcement agency, if the USPTO becomes aware of a violation or potential violation of law or regulation.

EAST Search History

EAST Search History (Prior Art)

Ref #	Hits	Search Query	DBs	Default Operator	Plurals	Time Stamp
S1	406	"177" adj Lu	US-PGPUB; USPAT; FPRS; EPO; JPO; DERWENT	OR	ON	2019/01/18 14:46
S2	14630	DOTA	US-PGPUB; USPAT; FPRS; EPO; JPO; DERWENT	OR	ON	2019/01/18 14:47
S3	159	S1 and S2	US-PGPUB; USPAT; FPRS; EPO; JPO; DERWENT	OR	ON	2019/01/18 14:47
S4	6655	gentisic and ascorbic	US-PGPUB; USPAT; FPRS; EPO; JPO; DERWENT	OR	ON	2019/01/18 14:47
S5	7	S3 and S4	US-PGPUB; USPAT; FPRS; EPO; JPO; DERWENT	OR	ON	2019/01/18 14:47

1/18/2019 4:03:17 PM

C:\ Users\ mperreira\ Documents\ EAST\ Workspaces\ 16175239.wsp

a contraction of the second seco			UNITED STATES DEPARTMENT United States Patent and Trade Address: COMMISSIONER FOR PA P.O. Box 1450 Alexandria, Virginia 22313-1450 www.uspto.gov	mark Office ATENTS
APPLICATION NO.	FILING DATE	FIRST NAMED INVENTOR	ATTORNEY DOCKET NO.	CONFIRMATION NO
16/175,239	10/30/2018	Francesco de Palo	PAT058197-US-CNT02	1061
	7590 02/15/2019	DODATION	EXAM	INER.
INTELLECTU	ARMACEUTICAL CO	PERREIRA, MELISSA JEAN		
ONE HEALTH EAST HANOV	PLAZA 433/2 ER, NJ 07936-1080		ART UNIT	PAPER NUMBER
			1618	
			NOTIFICATION DATE	DELIVERY MODE
			02/15/2019	ELECTRONIC

Please find below and/or attached an Office communication concerning this application or proceeding.

The time period for reply, if any, is set in the attached communication.

Notice of the Office communication was sent electronically on above-indicated "Notification Date" to the following e-mail address(es):

phip.patents@novartis.com

PTOL-90A (Rev. 04/07)



UNITED STATES DEPARTMENT OF COMMERCE U.S. Patent and Trademark Office Address: COMMISSIONER FOR PATENTS P.O. Box 1450 Alexandria, Virginia 22313-1450

APPLICATION NO./ CONTROL NO.	FILING DATE	FIRST NAMED INVENT PATENT IN REEXAMIN	2 - 9	ATTORNEY DOCKET NO.
16/175,239	10/30/2018	de Palo et al.		PAT058197-US-CNT0
		5. 1 T. C		EXAMINER
NOVARTIS PHARMAC	EUTICAL CORPORATIO	MELISSA J PERREIRA		
ONE HEALTH PLAZA	433/2	ART UNIT	PAPER	
EAST HANOVER, NJ 0	7936-1080		1618	20190214

DATE MAILED:

Please find below and/or attached an Office communication concerning this application or proceeding.

Commissioner for Patents

The examiner has considered the IDs filed 11/1/18 after the applicant's representative indicated that the references were provided in the parent application.

/Michael G. Hartley/ Supervisory Patent Examiner, Art Unit 1618

PTO-90C (Rev.04-03)

Doc code: IDS

Doc description: Information Disclosure Statement (IDS) Filed

16/175,239 - GAU: 1618

PTO/SB/08a (02-18) Approved for use through 11/30/2020. OMB 0651-0031

rmation Disclosure Statement (IDS) Filed	U.S. Patent and Trademark Office; U.S.	DEPARTMENT OF COMMERCE
Under the Paperwork Reduction Act of 1995, no persons are required to respond	to a collection of information unless it con	tains a valid OMB control number.

INFORMATION DISCLOSURE STATEMENT BY APPLICANT (Not for submission under 37 CFR 1.99)

Application Number	16175239		
Filing Date	2018-10-30		
First Named Inventor de	Palo, Francesco		
Art Unit	1629		
Examiner Name	-		
Attorney Docket Number	PAT058197-US-CNT02		

				U.S	PATENTS	Remove
Examiner Initial*	Cite No	Patent Number	Kind Code1	Issue Date	Name of Patentee or Applicant of cited Document	Pages,Columns,Lines where Relevant Passages or Relevan Figures Appear
144	1	5804157		1998-09-08	Mallinckrodt Medical, Inc.	
	2	5830431	lÈ	1998-11-03	Mallinckrodt Medical, Inc.	
	3	5776894	þ	1998-07-07	Novartis AG	11
3	4	5753627		1998-05-19	Novartis AG	
	5	6183721	B1	2001-02-06	Novartis AG	
	6	6277356	B1	2001-08-21	Novartis AG	11
1	7	6123916		2000-09-26	Novartis AG	
f you wisl	n to ad	d additional U.S. Pat	ent citatio	n information	please click the Add button.	Add
			U.S.P	ATENT APPL	ICATION PUBLICATIONS	Remove

EFS Web 2.1.18

16/175,239 - GAU: 1618

INFORMATION DISCLOSURE	
STATEMENT BY APPLICANT	
(Not for submission under 37 CFR 1.99)	

Application Number		16175239			
Filing Date		2018-10-30			
First Named Inventor de Pa		alo, Francesco			
Art Unit		1629			
Examiner Name					
Attorney Docket Number		PAT058197-US-CNT02			

Examiner Initial*	er Cite No Publication Kind Code ¹ Date Name of Patentee or Applicar			Relev	s,Columns,Lines whe ant Passages or Rel es Appear				
	1					-11			
If you wisl	n to ac	dd additional U.S. Pu	blished Ap	·			d butto	n. Add Remove	
Examiner Initial*	Cite No	Foreign Document Number ³	Countr Code²i		Publication	Name of Patentee Applicant of cited Document	e or	Pages,Columns,Line where Relevant Passages or Releva Figures Appear	TS
	1	2008009444	wo	A1	2008-01-24	Van Dulmen, A.			
	2	2013167130	wo	A1	2013-11-14	Rigshospitalet			
	3	2015063746	wo	A1	2015-05-07	The South African Nuclear Energy Corporation Ltd.	1		
-	4	2015171792	wo	A1	2015-11-12	The John Hopkins University et al.			
	5	2016207732	wo	A1	2016-12-29	Advanced Accelera Applications	tor		
	6	2018074918	wo	A1	2018-04-26	Technische Univers Delft	siteit		
	7	D515313	EP	В1	2000-08-09	Novartis AG		1-1	

16/175,239 - GAU: 1618

INFORMATION DISCLOSURE	
STATEMENT BY APPLICANT	
(Not for submission under 37 CFR 1.99)	

Application Number		16175239
Filing Date		2018-10-30
First Named Inventor de Pa		alo, Francesco
Art Unit		1629
Examiner Name		
Attorney Docket Number		PAT058197-US-CNT02

1	8	200210192	wo	A2	2002-02-07	Novartis AG et al.	11	
	9	199701579	wo	A2	1997-01-16	Sandoz Ltd et al.		
If you wis	h to a	dd additional Fore	ign Patent Docu	ment citatio	n information p	blease click the Add butt	on Add	-
			NON-P	ATENT LI	FERATURE DO	CUMENTS	Remove	_
Examiner Initials*	Cite No		, journal, serial,	symposium	, catalog, etc),	f the article (when appro date, pages(s), volume-		Τs
	1	BREEMAN et al., Specific Activities,				TA-peplides with 90Y, 1111 320.	In and 177Lu al High	
	2	BREEMAN et al., Radiopharmaceuti			Formulation of 1	77Lu-DOTA-TATE for PRF	RT, Current	
H	3					er C18 purification re-addit ng, (2014), 1, 5-12.	ion of ascorbic acid is	
	4	LU et al., Ascorbi Bioconjugate Cher			nt and Radiolytic	Stabilizer for Metalloradiop	oharmaceuticals,	
8	5	LIU et al., Stabiliza Bioconjugate Cher			omolecule Conju	gates Using Gentisic Acid	and Ascorbic Acid,	
1	6	BANERJEE et al., Applications, Cher	Lutetium-177 The n Rev, (2015), 115	rapeulic Rad 5, 2934-2974	diopharmaceutic	als: Linking Chemistry, Rad	fiochemistry, and Practical	
	7	Declaration for Gra	ace Period filed in	PCT/IB2018	1/057415, Septer	nber 25, 2018		
	-							

No references provided

16/175,239 - GAU: 1618

	Application Number		16175239	
INFORMATION DISCLOSURE STATEMENT BY APPLICANT (Not for submission under 37 CFR 1.99)	Filing Date		2018-10-30	
	First Named Inventor de Pa		Palo, Francesco	
	Art Unit		1629	
	Examiner Name			
	Attorney Docket Number		PAT058197-US-CNT02	

8	Declaration for Grace Period filed in PCT/IB2018/055575, July 25, 2018
9	ASLANI et al., Lutetium-177 DOTATATE Production with and Automated Radio-pharmaceutical Synthesis System, Asia Oceania Journal of Nuclear Medicine & Biology, (2015), 3, 107-115.
10	LUTATHERA, Advanced Accelerator Applications, Highlights of Prescribing Information, January 2018
11	LUTATHERA, European Medicines Agency, EPAR Public Assessment Report, First Published January 17, 2018
12	LUTATHERA, European Medicines Agency, EPAR Product Information, First Published January 17, 2018, last updated April 11, 2018
13	LUTATHERA, European Medicines Agency, CHMP Summary Positive Opinion, First Published July 21, 2017
14	LUNA-GUTIERREZ et al., Freeze-Dried multi-dose kits for the fast preparation of 177Lu-Tyr3-octreotide and 177Lu- PSMA(inhibitor) under GMP conditions, J Radioanal Nucl Chem, (2017), 314, 2181-2188.
15	DAS et al., Preparation of DOTA-TATE and DOTA-NOC freeze-dried kits for formulation of patient doses of 177Lu- abeled agents and their comparison for peptide receptor radionuclide therapy application, J Radioanal Nucl Chem, (2014) 299, 1389-1398
16	de BLOIS et al., Effectiveness of Quenchers to Reduce Radiolysis of 111In- or 177-Lu-Labelled Methionine-Containing Regulatory Peptides. Maintaining Radiochemical Purity as Measured by HPLC, Current Topics in Med Chem, (2012), 12, 2677-2685.
17	WILD et al., DOTA-NOC, a high-affinity ligand of somatostatin receptor subtypes 2, 3 and 5 for labelling with various radiometals, Eur J Nucl Med Mol Imaging, (2003), 30, 1338-1347.
18	KWEKKEBOOM et al., [177-Lu-DOTA0, Tyr3]octreotate: comparison with [111In-DTPA0]octreotide in patients, Eur J Nucl Med Mol Imaging, (2001), 28, 1319-1325.

EFS Web 2.1.18

16/175,239 - GAU: 1618

	Application Number		16175239	
	Filing Date		2018-10-30	
INFORMATION DISCLOSURE STATEMENT BY APPLICANT	First Named Inventor de Pa		Palo, Francesco	
(Not for submission under 37 CFR 1.99)	Art Unit		1629	
	Examiner Name			
	Attorney Docket Number		PAT058197-US-CNT02	

19	DAS et al., Preparation of Therapeutic Dose of 177Lu-DOTA-TATE Using a Novel Single Vial Freeze-dried Kil: A Comparison with 'In-situ' Preparation at Hospital Radiopharmacy, Current Radiopharmaceuticals, (2014) 7, 12-19.						
20	MATHUR et al., Bulk Scale Formulation of Therapeutic Dosed of Clinical Grade Ready-to-Use 177Lu-DOTA-TATE: The Intricate Radiochemistry Aspects, Cancer Biotherapy and Radiopharmaceuticals, (2017), 32, 7, 266-273.						
21		ced Accelerator Applications Announces Europea enteropancreatic Neuroendocrine (GEP-NET) Tu					
22		ced Accelerator Applications Receives US FDA A penteropancreatic Neuroendocrine Tumors, PRES		ent of			
If you wish to ac	d add	tional non-patent literature document citation	information please click the Add b	outton Add			
		EXAMINER SI	GNATURE				
Examiner Signa	ture	/MELISSA J PERREIRA/	Date Considered	02/14/2019			
		eference considered, whether or not citation mance and not considered. Include copy of					
Standard ST.3). 3 F	or Japa by the a	D Patent Documents at <u>www.USPTO.GOV</u> or MPEP 90 nese patent documents, the indication of the year of the ppropriate symbols as indicated on the document under n is attached.	reign of the Emperor must precede the seri	ial number of the patent docume			

no references provided

16/175,239 - GAU: 1618

	Application Number		16175239	_
FORMATION DISCLOSURE	Filing Date		2018-10-30	
	First Named Inventor	de Pa	ilo, Francesco	
(Not for submission under 37 CFR 1.99)	Art Unit		1629	
	Examiner Name			
	Attorney Docket Num	ber	PAT058197-US-CNT02	

CERTIFICATION STATEMENT

Please see 37 CFR 1.97 and 1.98 to make the appropriate selection(s):

That each item of information contained in the information disclosure statement was first cited in any communication from a foreign patent office in a counterpart foreign application not more than three months prior to the filing of the information disclosure statement. See 37 CFR 1.97(e)(1).

OR

That no item of information contained in the information disclosure statement was cited in a communication from a foreign patent office in a counterpart foreign application, and, to the knowledge of the person signing the certification after making reasonable inquiry, no item of information contained in the information disclosure statement was known to any individual designated in 37 CFR 1.56(c) more than three months prior to the filing of the information disclosure statement. See 37 CFR 1.97(e)(2).

See attached certification statement.

The fee set forth in 37 CFR 1.17 (p) has been submitted herewith.

X A certification statement is not submitted herewith.

SIGNATURE

A signature of the applicant or representative is required in accordance with CFR 1.33, 10.18. Please see CFR 1.4(d) for the form of the signature.

Signature	/Lian Ouyang/	Date (YYYY-MM-DD)	2018-11-01	
Name/Print	Lian Ouyang	Registration Number	69,254	

This collection of information is required by 37 CFR 1.97 and 1.98. The information is required to obtain or retain a benefit by the public which is to file (and by the USPTO to process) an application. Confidentiality is governed by 35 U.S.C. 122 and 37 CFR 1.14. This collection is estimated to take 1 hour to complete, including gathering, preparing and submitting the completed application form to the USPTO. Time will vary depending upon the individual case. Any comments on the amount of time you require to complete this form and/or suggestions for reducing this burden, should be sent to the Chief Information Officer, U.S. Patent and Trademark Office, U.S. Department of Commerce, P.O. Box 1450, Alexandria, VA 22313-1450. DO NOT SEND FEES OR COMPLETED FORMS TO THIS ADDRESS. SEND TO: Commissioner for Patents, P.O. Box 1450, Alexandria, VA 22313-1450.

Privacy Act Statement

The Privacy Act of 1974 (P.L. 93-579) requires that you be given certain information in connection with your submission of the attached form related to a patent application or patent. Accordingly, pursuant to the requirements of the Act, please be advised that: (1) the general authority for the collection of this information is 35 U.S.C. 2(b)(2); (2) furnishing of the information solicited is voluntary; and (3) the principal purpose for which the information is used by the U.S. Patent and Trademark Office is to process and/or examine your submission related to a patent application or patent. If you do not furnish the requested information, the U.S. Patent and Trademark Office may not be able to process and/or examine your submission, which may result in termination of proceedings or abandonment of the application or expiration of the patent.

The information provided by you in this form will be subject to the following routine uses:

- The information on this form will be treated confidentially to the extent allowed under the Freedom of Information Act (5 U.S.C. 552) and the Privacy Act (5 U.S.C. 552a). Records from this system of records may be disclosed to the Department of Justice to determine whether the Freedom of Information Act requires disclosure of these record s.
- A record from this system of records may be disclosed, as a routine use, in the course of presenting evidence to a court, magistrate, or administrative tribunal, including disclosures to opposing counsel in the course of settlement negotiations.
- A record in this system of records may be disclosed, as a routine use, to a Member of Congress submitting a request involving an individual, to whom the record pertains, when the individual has requested assistance from the Member with respect to the subject matter of the record.
- A record in this system of records may be disclosed, as a routine use, to a contractor of the Agency having need for the information in order to perform a contract. Recipients of information shall be required to comply with the requirements of the Privacy Act of 1974, as amended, pursuant to 5 U.S.C. 552a(m).
- A record related to an International Application filed under the Patent Cooperation Treaty in this system of records may be disclosed, as a routine use, to the International Bureau of the World Intellectual Property Organization, pursuant to the Patent Cooperation Treaty.
- A record in this system of records may be disclosed, as a routine use, to another federal agency for purposes of National Security review (35 U.S.C. 181) and for review pursuant to the Atomic Energy Act (42 U.S.C. 218(c)).
- 7. A record from this system of records may be disclosed, as a routine use, to the Administrator, General Services, or his/her designee, during an inspection of records conducted by GSA as part of that agency's responsibility to recommend improvements in records management practices and programs, under authority of 44 U.S.C. 2904 and 2906. Such disclosure shall be made in accordance with the GSA regulations governing inspection of records for this purpose, and any other relevant (i.e., GSA or Commerce) directive. Such disclosure shall not be used to make determinations about individuals.
- 8. A record from this system of records may be disclosed, as a routine use, to the public after either publication of the application pursuant to 35 U.S.C. 122(b) or issuance of a patent pursuant to 35 U.S.C. 151. Further, a record may be disclosed, subject to the limitations of 37 CFR 1.14, as a routine use, to the public if the record was filed in an application which became abandoned or in which the proceedings were terminated and which application is referenced by either a published application, an application open to public inspections or an issued patent.
- A record from this system of records may be disclosed, as a routine use, to a Federal, State, or local law enforcement agency, if the USPTO becomes aware of a violation or potential violation of law or regulation.

PTO/AIA/01 (06-12) Approved for use through 01/31/2014, OMB 0651-0032 U.S. Pstent and Trademark Office; U.S. DEPARTMENT OF COMMERCE

DEC	LARATION (37 CFR 1.63) FOR UTILITY OR DESIGN APPLICATION USING AN APPLICATION DATA SHEET (37 CFR 1.76)
Title of Invention	Stable, concentrated radionuclide complex solutions
As the belo	w named inventor, I hereby declare that:
This declara	
is directed t	 United States application or PCT international application number <u>16/175239</u>
	filed on October 30, 2018
The above-i	identified application was made or authorized to be made by me.
believe tha	t I am the original inventor or an original joint inventor of a claimed invention in the application.
	mowledge that any willful false statement made in this declaration is punishable under 18 U.S.C. 1001 prisonment of not more than five (5) years, or both.
	WARNING:
contribute to other than a o support a petitioners/a JSPTO. Pe application (patent. Furt eferenced in	pplicant is cautioned to avoid submitting personal information in documents filed in a patent application that may identity theft. Personal information such as social security numbers, bank account numbers, or credit card numbers a check or credit card authorization form PTO-2038 submitted for payment purposes) is never required by the USPTO petition or an application. If this type of personal information is included in documents submitted to the USPTO, pplicants should consider redacting such personal information is included in documents before submitting them to the titioner/applicant is advised that the record of a patent application is available to the public after publication of the unless a non-publication request in compliance with 37 CFR 1.213(a) is made in the application) or issuance of a hermore, the record from an abandoned application may also be available to the public if the application is n a published application or an issued patent (see 37 CFR 1.14). Checks and credit card authorization forms ubmitted for payment purposes are not relained in the application file and therefore are not publicly available.
LEGAL NA	AME OF INVENTOR
Inventor:	Donato Barbato Date (Optional) : 212 DRCC 7BR 201
Signature:	<u>Asudde-</u>
	ication data sheet (PTO/SB/14 or equivalent), including naming the entire inventive entity, must accompany this form or must have sly filed. Use an additional PTO/AIA/01 form for each additional inventor.
y the USPTO to omplete, includ omments on th Patent and Trad	f information is required by 35 U.S.C. 115 and 37 CFR 1.83. The information is required to obtain or retain a benefit by the public which is to file (and o process) an application. Confidentiality is governed by 35 U.S.C. 122 and 37 CFR 1.11 and 1.14. This collection is estimated to take 1 minute to ing gathering, preparing, and submitting the completed application form to the USPTO. Time will vary depending upon the individual case. Any e amount of time you require to complete this form and/or suggestions for reducing this burden, should be sent to the Chief information Officer, U.S. lemark Office, U.S. Department of Commerce, P.O. Box 1450, Alexandria, VA 22313-1450, DO NOT SEND FEES OR COMPLETED FORMS TO S. SEND TO: Commissioner for Patents, P.O. Box 1450, Alexandria, VA 22313-1450. If you need assistance in completing the form call 1-800-PTO-9199 and select option 2

PTC/A44/81 (86-12) Approved for use through 01/31/2014. CMB 9681-0932 U.S. Patent and Trademark Office; U.S. DEFARTMENT OF COMMERCE

DECLAI	RATION (37 CFR 1.63) FOR UTILITY OR DESIGN APPLICATION USING AN APPLICATION DATA SHEET (37 CFR 1.76)
Title of Invention	ble, concentrated radionuclide complex solutions
As the below can	ned inventor, I hereby declare that
This declaration	The attached application, or
is directed to:	X United States application or PCT International application number 16/175239
	filed onOctober.30, 2018
The above-identil	fied application was made or authorized to be made by me.
believe that I arr	the original inventor or an original joint inventor of a claimed invention in the application.
hereby acknowk by fine or imprisor	edge that any willful false statement made in this declaration is punichable under 18 U.S.C. 1001 nment of not more than five (5) years, or both.
	WARNING:
contribute to ident other than a chec o support a petiti- petitioners/applica JSPTO, Petitions application (unles petition furtherms efenenced in a pr	It is cautioned to avoid submitting personal information in documents filed in a patient application that may tily theft. Personal information such as social security numbers, bank account numbers, or credit card numbers or or an application. If this type of personal information is included in documents submitted to the USPTC, ants should consider reducting such personal information from the documents before submitted to the USPTC, ants should consider reducting such personal information from the documents before submitted to the USPTC, and splication is advised that the record of a patent application is available to the public after publication of the scapplicant is advised that the record of a patent application is available to the public after publication of the s a non-publication request in compliance with 37 CFR 1,213(a) is made in the application) or issuance of a one, the record from an abandoned application may also be available to the public if the application is ablished application or an issued patent (see 37 CFR 1,14). Checks and credit card authorization forms ted for payment purposes are not retained in the application file and therefore are not publicly available.
LEGAL NAME (OF INVENTOR
Inventor: Clam	entina Brambali Data (Optional) 19 DE CEM RET 2016
Signature: Y	Venentre Roubeli
	i data sheet (PTO/SB/14 or squivalent), including naming the entire inventive entity, nusit accompany this form or must have 1. Usu an additional PTO/AIA/01 form for each additional inventor.
y the USPTO to proce omplete, induring gat orranetts on the atter atest and Trademark	nation is required by 35 U.S.C. 115 and 37 CPR 1.52. This information is required to obtain or retain a fishelik by the public which is to like (and sa) on opplication. Confidentiality is growined by 55 U.S.C. 123 and 37 CPR 1.13 and 3,14. This collection is estimated to take 1 minute to finding, program, and advecting its completed application form to the USFTO, Time will vary separating upon this individual assa, Any and of time you make to complete the form awaker suggestions for restanding this burden, should be sent to the Chief Information Officer, U.S. Office, U.S. Department of Commerce, P.O. Box 1450, Alexandria, VA 22313-1450, DO NOT SEND FORS OF COMPLETED FORMS TO ID TO: Commissionum for Patents, P.O. Box 1450, Alexandria, VA 22313-1450.

PTO/AIA/01 (05-12) Approved for use through 01/31/2014. OM8 0651-0032 U.S. Patent and Trademark Office; U.S. DEPARTMENT OF COMMERCE Under the Paperwork Reduction Act of 1995, no persons are required to respond to a collection of information unless it displays a valid OMB control number.

DECLARATION (37 CFR 1.63) FOR UTILITY OR DESIGN APPLICATION USING AN APPLICATION DATA SHEET (37 CFR 1.76)

Title of Invention	Stable, concentrated radionuclide complex solutions
As the belo	w named inventor, I hereby declare that:
This declar is directed I	
The above-	dentified application was made or authorized to be made by me.
believe tha	t I am the original inventor or an original joint inventor of a claimed invention in the application,
	nowledge that any willful false statement made in this declaration is punishable under 18 U.S.C. 1001 prisonment of not more than five (5) years, or both.
	WARNING:
contribute to other than a o support a petitioners/a JSPTO. Pe opplication (patent. Furt eferenced in	plicant is cautioned to avoid submitting personal information in documents filed in a patent application that may identity theft. Personal information such as social security numbers, bank account numbers, or credit card numbers a check or credit card authorization form PTO-2038 submitted for payment purposes) is never required by the USPTO petition or an application. If this type of personal information is included in documents submitted to the USPTO, pplicants should consider redacting such personal information from the documents before submitting them to the titioner/applicant is advised that the record of a patent application is available to the public after publication of the unless a non-publication request in compliance with 37 CFR 1.213(a) is made in the application) or issuance of a hermore, the record from an abandoned application may also be available to the public if the application is a published application or an issued patent (see 37 CFR 1.14). Checks and credit card authorization forms ubmitted for payment purposes are not retained in the application file and therefore are not publicly available.
LEGAL NA	ME OF INVENTOR
Inventor: _ Signature:	Daniela Chicco Date (Optional): 31st Jan 2019
	calion data sheet (PTO/SB/14 or equivalent), including naming the entire inventive entity, must accompany this form or must have ly filed. Use an additional PTO/AIA/01 form for each additional inventor.
	f information is required by 35 U.S.C. 115 and 37 CFR 1.63. The information is required to obtain or retain a benefit by the public which is to file (and o process) an application. Confidentiality is governed by 35 U.S.C. 122 and 37 CFR 1.11 and 1.14. This collection is estimated to take 1 minute to ing gathering, preparing, and submitting the completed application form to the USPTO. Time will vary depending upon the individual case. Any

PT0/AIA/01 (06-12)
Approved for use through 01/31/2014. OMB 0651-0032
U.S. Pateni and Trademark Office; U.S. DEPARTMENT OF COMMERCE
Under the Paperwork Reduction Act of 1995, no persons are required to respond to a collection of Information unters it displays a valid OMB control number.

DECLARATION (37 CFR 1.63) FOR UTILITY OR DESIGN APPLICATION USING AN APPLICATION DATA SHEET (37 CFR 1.76)

Title of Invention	Stable, concentrated radionuclide complex solutions
As the belo	w named inventor, I hereby declare that:
This declar is directed	
The above-	dentified application was made or authorized to be made by me.
l believe tha	t I am the original inventor or an original joint inventor of a claimed invention in the application.
	nowledge that any willful false statement made in this declaration is punishable under 18 U.S.C. 1001 prisonment of not more than five (5) years, or both.
	WARNING:
contribute to (other than to support a petitioners/s USPTO. Pe application patent, Fur referenced i	pplicant is cautioned to avoid submitting personal information in documents filed in a patent application that may identify theft. Personal information such as social security numbers, bank account numbers, or credit card numbers a check or credit card authorization form PTO-2038 submitted for payment purposes) is never required by the USPTO petition or an application. If this type of personal information is included in documents submitted to the USPTO, pplicants should consider redacting such personal information from the documents before submitting them to the Utioner/applicant is advised that the record of a patent application is available to the public after publication of the unless a non-publication request in compliance with 37 CFR 1.213(a) is made in the application) or issuance of a hermore, the record from an abandoned application may also be available to the public if the application is n a published application or an issued patent (see 37 CFR 1.14). Checks and credit card authorization forms ubmitted for payment purposes are not retained in the application file and therefore are not publicly available.
LEGAL N	AME OF INVENTOR
Inventor: Signature	Francesco de Palo
Nole: An app been previou	ication data sheet (PTO/SB/14 or equivalent), including naming the entire inventive entity, must accompany this form or must have sly filed. Use an additional PTO/AIA/01 form for each additional inventor.
by the USPTO complete, inclu comments on to Patent and Tra	of information is required by 35 U.S.C. 115 and 37 CFR 1.63. The information is required to obtain or retain a banefit by the public which is to file (and o process) an application. Confidentiality is governed by 35 U.S.C. 122 and 37 CFR 1.11 and 1.14. This collection is estimated to take 1 minute to iting gathering, preparing, and submitting the completed application form to the USPTO. Time will vary depending upon the individual case. Any te amount of time you require to complete this form ant/or suggestions for reducing this burden, should be sent to the Chief Information Officer, U.S. temark Office, U.S. Department of Commerce, P.O. Box 1450, Alexandria, VA 22313-1450. CONOT SEND FEES OR COMPLETED FORMS TO S. SEND TO: Commissioner for Patents, P.O. Box 1450, Alexandria, VA 22313-1450. If you need assistance in completing the form, call 1-800-PTO-9 198 and select option 2

PTO/ALA/01 (06-12) Approved for use through 01/31/2014. OMB 0651-0032 U.S. Patent and Trademark Office; U.S. DEPARTMENT OF COMMERCE Under the Paperwork Reduction Act of 1995, no persons are required to respond to a collection of information unless it displays a valid OMB control number.

DECLARATION (37 CFR 1.63) FOR UTILITY OR DESIGN APPLICATION USING AN APPLICATION DATA SHEET (37 CFR 1.76)

Title of Invention	Stable, concentrated radionuclide complex solutions
As the belo	w named inventor, I hereby declare that:
This declar is directed	
	X United States application or PCT international application number 16/175239
	filed onOctober 30, 2018
The above-	dentified application was made or authorized to be made by me.
believe the	t I am the original inventor or an original joint inventor of a claimed invention in the application.
	nowledge that any willful false statement made in this declaration is punishable under 18 U.S.C. 1001 prisonment of not more than five (5) years, or both.
	WARNING:
contribute to other than o support a petitioners/a JSPTO, Pe application (patent, Furl referenced i	plicant is cautioned to avoid submitting personal information in documents filed in a patent application that may identity theft. Personal information such as social security numbers, bank account numbers, or credit card numbers of check or credit card authorization form PTO-2038 submitted for payment purposes) is never required by the USPTC petition or an application. If this type of personal information is included in documents submitted to the USPTC, pplicants should consider redacting such personal information is available to the public after publication of the tioner/applicant is advised that the record of a patent application is available to the public after publication of the unless a non-publication request in compliance with 37 CFR 1.213(a) is made in the application) or issuance of a hermore, the record from an abandoned application may also be available to the public if the application is no a published application or an issued patent (see 37 CFR 1.14). Checks and credit card authorization forms ubmitted for payment purposes are not retained in the application file and therefore are not publicly available.
LEGAL N	ME OF INVENTOR
Inventor:	orenza Fugazza Date (Optional)
Signature	Rentinetiyesse
	cation data sheet (PTO/SB/14 or equivalent), including naming the entire inventive entity, must accompany this form or must have ly filed. Use an additional PTO/AIA/01 form for each additional inventor.
his collection of	r information is required by 35 U.S.C. 115 and 37 CFR 1.63. The information is required to obtain or retain a benefit by the public which is to file (and process) an application. Confidentiality is governed by 35 U.S.C. 122 and 37 CFR 1.11 and 1.14. This collection is estimated to take 1 minute to
omplete, inclui	ing gathering, preparing, and submitting the completed application form to the USPTO. Time will vary depending upon the individual case. Any e amount of time you require to complete this form and/or suggestions for reducing this burden, should be sent to the Chief Information Officer, U.S.
atent and Trac HIS ADDRES	emark Office, U.S. Department of Commerce, P.O. Box 1450, Alexandria, VA 22313-1450, DO NOT SEND FEES OR COMPLETED FORMS TO SEND TO: Commissioner for Patents, P.O. Box 1450, Alexandria, VA 22313-1450, If you need essistance in completing the form call 1500-PT0-9199 and select online 2

Ŧ.

ł

PTO/AIA/01 (06-12) Approved for use through 01/31/2014. OMB 0651-0032 U.S. Patent and Trademark Office; U.S. DEPARTMENT OF COMMERCE a collection of information under a unit of Difference and the Differen

			DATA SHEET (37 CFR 1.76)
Title of Invention	Stable, con	icentrated radionuclide con	iplex solutions
As the belo	I w named inve	entor, I hereby declare that:	
This declar is directed		The attached application, or	
	X	United States application of	r PCT international application number <u>16/175239</u>
		filed onOctober 30, 2	018
The above-	-identified appl	lication was made or authorized	I to be made by me.
believe that	at I am the orig	ginal inventor or an original join	t inventor of a claimed invention in the application.
hereby acl	knowledge tha nprisonment of	it any willful false statement ma f not more than five (5) years, c	ide in this declaration is punishable under 18 U.S.C. 1001 or both.
			WARNING:
contribute to other than o support a petitioners/a USPTO. Petition optication patent. Fur referenced	o identity theft. a check or created or crea	Personal information such as dit card authorization form PTC application. If this type of pers uld consider redacting such pai ant is advised that the record o publication request in complian record from an abandoned app application or an issued patent	onal information in documents filed in a patent application that may social security numbers, bank account numbers, or credit card numbers D-2038 submitted for payment purposes) is never required by the USPTC sonal information is included in documents submitted to the USPTO, rsonal information from the documents before submitting them to the if a patent application is available to the public after publication of the loce with 37 CFR 1.213(a) is made in the application) or Issuance of a plication may also be available to the public if the application is t (see 37 CFR 1.14). Checks and credit card authorization forms ned in the application file and therefore are not publicly available.
LEGAL N	AME OF INVE	INTOR	
	Maurizio Mari	ioni	Date (Optional) :_ 16 December 7, Carls
inventor'	11	Consin & Marsoni	
Inventor:			uding naming the entire inventive entity, must accompany this form or must have
Signature	lication data she sly filed. Use an	additional PTC/AIA/01 form for ea	ach additional inventor.

PTO/AIA/01 (06-12) Approved for use through 01/31/2014 GMB 0651-0032 U.S. Pateni and Trademark Office; U.S. DEPARTMENT OF COMMERCE Under the Paperwork Reduction Act of 1995, no persons are required to respond to a collection of information unless it displays a valid OMB control number. DECLARATION (37 CFR 1.63) FOR UTILITY OR DESIGN APPLICATION USING AN APPLICATION DATA SHEET (37 CFR 1.76) Stable, concentrated radionuclide complex solutions Title of Invention As the below named inventor, I hereby declare that: This declaration The attached application, or is directed to: X United States application or PCT international application number 16/175239 filed on October 30, 2018 The above-identified application was made or authorized to be made by me. I believe that I am the original inventor or an original joint inventor of a claimed invention in the application. I hereby acknowledge that any willful false statement made in this declaration is punishable under 18 U.S.C. 1001 by fine or imprisonment of not more than live (5) years, or both. WARNING: Petitioner/applicant is cautioned to avoid submitting personal information in documents filed in a patent application that may contribute to identity theft. Personal information such as social security numbers, bank account numbers, or credit card numbers (other than a check or credit card authorization form PTO-2038 submitted for payment purposes) is never required by the USPTO to support a petition or an application. If this type of personal information is included in documents submitted to the USPTO, petitioners/applicants should consider redacting such personal information from the documents before submitting them to the USPTO. Petitioner/applicant is advised that the record of a patent application is available to the public after publication of the application (unless a non-publication request in compliance with 37 CFR 1.213(a) is made in the application) or issuance of a patent. Furthermore, the record from an abandoned application may also be available to the public if the application is referenced in a published application or an issued patent (see 37 CFR 1.14). Checks and credit card authorization forms PTO-2038 submitted for payment purposes are not retained in the application file and therefore are not publicly available. LEGAL NAME OF INVENTOR 101 Date (Ontional) Inventor: Giovanni Tesoriere Signature: Note: An application data sheet (PTO/SB/14 or equivalent), including naming the entire inventive entity, must accompany this form or must have been previously filed. Use an additional PTO/AIA/01 form for each additional inventor. This collection of information is required by 35 U.S.C. 115 and 37 CFR 1.83. The information is required to obtain or retain a benefit by the public which is to file (and by the USPTO to process) an application. Confidentiality is governed by 35 U.S.C. 122 and 37 CFR 1.11 and 1.14. This collection is estimated to take 1 minute to complete, including gathering, preparing, and submitting the completed application form to the USPTO. Time will vary depending upon the individual case. Any comments on the amount of time you require to complete this form and/or suggestions for reducing this burden, should be sent to the Chief Information Officer, U.S. Patant and Trademark Office, U.S. Department of Commerce, P.O. Box 1459, Alexandria, VA 22313-1450, DO NOT SEND FEES OR COMPLETED FORMS TO THIS ADDRESS, SEND TO: Commissioner for Patents, P.O. Box 1450, Alexandria, VA 22313-1450. If you need assistance in completing the form cell 1-800-PTO-9198 and select option 2

Electronic A	cknowledgement Receipt
EFS ID:	35375463
Application Number:	16175239
International Application Number:	
Confirmation Number:	1061
Title of Invention:	Stable, concentrated radionuclide complex solutions
First Named Inventor/Applicant Name:	Francesco de Palo
Customer Number:	1095
Filer:	Lian Ouyang/Amy Olinger
Filer Authorized By:	Lian Ouyang
Attorney Docket Number:	PAT058197-US-CNT02
Receipt Date:	12-MAR-2019
Filing Date:	30-OCT-2018
Time Stamp:	16:22:24
Application Type:	Utility under 35 USC 111(a)

Payment information:

Submitted with Payment		no	no				
File Listing:							
Document Number	Document Description	File Name	File Size(Bytes)/ Message Digest	Multi Part /.zip	Pages (if appl.)		
I	Oath or Declaration filed	San State Street	329083	no	Ţ		
		PAT058197_US_CNT02_Barba o_Signed.pdf	t balee7n23c1fdc2965da5b846fb5482c4fo7 5T24				
T Warnings:	Oath or Declaration filed		balee7p23c1ldc2965da5b846tb5482c4fp7				

		- Contraction of the second	80917		
2	Oath or Declaration filed	PAT058197_US_CNT02_Bramb ati_Signed.pdf	7236e375c353ctaa06de5761(46dc1df11802 174c	no	1
Warnings:			L		
	the PDF is too large. The pages should per and may affect subsequent process		tted, the pages will be resiz	zed upon ei	ntry into th
Information:	-				
1000	· Street		139226		
3	Oath or Declaration filed	PAT058197_US_CNT02_Chicco Signed.pdf	d3cea1213c2d881c6c65e6c059811089748 2703a	no	Ţ
Warnings:					
	the PDF is too large. The pages should per and may affect subsequent process		tted, the pages will be resi:	zed upon ei	ntry into th
Information:					
	Sec. Sec.	Section 20	55705		
4	Oath or Declaration filed	PAT058197_US_CNT02_DePalo _Signed.pdf	1a833b6d9bc15369c112d40a149342eccd8 8d2dd	no	1
and the second se					
Warnings:					
The page size in	the PDF is too large. The pages should per and may affect subsequent process		tted, the pages will be resi	zed upon ei	ntry into ti
			tted, the pages will be resi	zed upon ei	ntry into th
The page size in Image File Wrap			tted, the pages will be resiz 136314	zed upon ei	htry into tl
The page size in Image File Wrap				zed upon er	ntry into ti
The page size in Image File Wrap Information: 5	per and may affect subsequent process	PAT058197_US_CNT02_Fugazz	136314 u85doe(8166100081861343921000121046		
The page size in Image File Wrap Information: 5 Warnings: The page size in	per and may affect subsequent process	PAT058197_US_CNT02_Fugazz a_Signed.pdf be 8.5 x 11 or A4. If this PDF is submi	136314 055d9e18166b9081861343921005121946 cdebe7	no	1
The page size in Image File Wrapp Information: 5 Warnings: The page size in	Oath or Declaration filed	PAT058197_US_CNT02_Fugazz a_Signed.pdf be 8.5 x 11 or A4. If this PDF is submi	136314 055d9e18166b9081861343921005121946 cdebe7	no	1
The page size in mage File Wrapp nformation: 5 Warnings: The page size in mage File Wrapp	Oath or Declaration filed	PAT058197_US_CNT02_Fugazz a_Signed.pdf be 8.5 x 11 or A4. If this PDF is submi	136314 055d9e18166b9081861343921005121946 cdebe7	no	1
The page size in mage File Wrap Information: 5 Warnings: The page size in mage File Wrap	Oath or Declaration filed	PAT058197_US_CNT02_Fugazz a_Signed.pdf be 8.5 x 11 or A4. If this PDF is submi	136314 ussdoe(81b6b90d81861343921d0b121946 cdebe? tted, the pages will be resi:	no	,
The page size in mage File Wrap Information: 5 Warnings: The page size in mage File Wrap Information:	Oath or Declaration filed	PAT058197_US_CNT02_Fugazz a_Signed.pdf be 8.5 x 11 or A4. If this PDF is submi sing PAT058197_US_CNT02_Marian	136314 L055:dow(81b6bb9d818613439214005121946 .cdebe77 tted, the pages will be resized 177252 Da8b020ddss12p976d89a3isd212d31dc270	no zed upon er	,

		Constant of the second	538916		1.1
7	Oath or Declaration filed	PAT058197_US_CNT02_Tesorie re_Signed.pdf	3ac0fod8/21d89/f1acad2e90a17b30243267 b117	no	1
Warnings:			ļ <u> </u>		
	n the PDF is too large. The pages should oper and may affect subsequent proces		itted, the pages will be resiz	ed upon er	ntry into the
Information:					
		Total Files Size (in bytes)	1457	413	
If a new appli 1.53(b)-(d) ar Acknowledge <u>National Stac</u> If a timely sul U.S.C. 371 an national stag	tions Under 35 U.S.C. 111 ication is being filed and the appl nd MPEP 506), a Filing Receipt (37 ement Receipt will establish the fi ge of an International Application bmission to enter the national sta d other applicable requirements e submission under 35 U.S.C. 371	CFR 1.54) will be issued in due ling date of the application. under 35 U.S.C. 371 ge of an international applicati a Form PCT/DO/EO/903 indicati will be issued in addition to the	course and the date sh ion is compliant with th ing acceptance of the a	own on th e condition pplication	nis ons of 35
If a new inter an internatio and of the Int	ional Application Filed with the U national application is being filed nal filing date (see PCT Article 11 ternational Filing Date (Form PCT wity, and the date shown on this A on.	and the international applicat and MPEP 1810), a Notification /RO/105) will be issued in due c	of the International Ap ourse, subject to presc	plication riptions c	Number oncerning

I

CASE PAT058197-US-CNT02 IN THE UNITED STATES PATENT AND TRADEMARK OFFICE

IN RE APPLICATION OF de Palo, Francesco et al. APPLICATION NO: 16/175,239 FILED: October 30, 2018 Art Unit: 1618 Examiner: Perreira, Melissa Jean Conf. No.: 1061

FOR: Stable, Concentrated radionuclide complex solutions

VIS EFS Commissioner for Patents PO Box 1450 Alexandria, VA 22313-1450

AMENDMENT AND REPLY TO NON-FINAL OFFICE ACTION

This Reply is submitted in response to the Office Action mailed January 25, 2019 (the "Office Action") in the above referenced application. With no extension of time, this response is due on or before April 25, 2019.

Applicant believes no additional fee is due. The Commissioner is authorized to charge any fees that may be due, or credit any overpayment of same, to Deposit Account No. 50-4409, Reference No. PAT058197-US-CNT02.

Reconsideration of the present rejections and withdrawal of the present rejections are respectfully requested.

Amendments to the Claims are reflected in the listing of the claims which begins on page 2 of this paper.

Remarks/Arguments begin on page 6 of this paper.

Amendments to the Claims

This listing of claims will replace all prior versions, and listings, of claims in the application:

Listing of Claims:

- 1. (Currently Amended) A pharmaceutical aqueous solution comprising:
 - (a) a complex formed by
 - (ai) the radionuclide 177Lu (Lutetium-177), and
 - (aii) a somatostatin receptor binding peptide linked to the chelating agent DOTA; and
 - (b) at least two different stabilizers against radiolytic degradation comprising

(bi) gentisic acid or a salt thereof; and

(bii) ascorbic acid or a salt thereof;

wherein

said radionuclide is present in a concentration that it provides a volumetric radioactivity of from 250 to 500 MBq/mL; and

said stabilizers are present in a total concentration of from 0.2 to 20.0 1.0 to 5.0 mg/mL.

2. (Currently Amended) The pharmaceutical aqueous solution according to claim 1,

wherein said component (b) comprises the consists essentially of two stabilizers:

(bi) gentisic acid or a salt thereof as a first stabilizer; and

(bii) ascorbic acid or a salt thereof as a second stabilizer.

- (Currently Amended) The pharmaceutical aqueous solution according to claim [[2]] 1, wherein
 - (bi) gentisic acid is present in a concentration of from 0.5 to 2 mg/mL; and
 - (bii) ascorbic acid is present in a concentration of from 2.0 to 5.0 mg/mL.
- (Original) The pharmaceutical aqueous solution according to claim 3, wherein gentisic acid is present in a concentration of from 0.5 to 1 mg/mL.
- Original) The pharmaceutical aqueous solution according to claim 3, further comprising:
 (c) diethylentriaminepentaacetic acid (DTPA) or a salt thereof in a concentration of from 0.01 to 0.10 mg/mL.
- (Original) The pharmaceutical aqueous solution according to claim 5, further comprising:

- (d) an acetate buffer composed of:
- (di) acetic acid in a concentration of from 0.3 to 0.7 mg/mL; and
- (dii) sodium acetate in a concentration from 0.4 to 0.9 mg/mL.
- (Original) The pharmaceutical aqueous solution according to claim 6, wherein said acetate buffer provides for a pH of from 4.5 to 6.0.
- (Original) The pharmaceutical aqueous solution according to claim 6, wherein said acetate buffer provides a pH of from 5.0 to 5.5.
- 9. (Original) The pharmaceutical aqueous solution according to claim 1, wherein at least one of the stabilizers is present during the complex formation of components (ai) and (aii) and at least one of the stabilizers is added after the complex formation of components (ai) and (aii).
- 10. (Original) The pharmaceutical aqueous solution according to claim 1, wherein at least gentisic acid is present during the complex formation of components (ai) and (aii) and at least ascorbic acid is added after the complex formation of components (ai) and (aii).
- 11. (Original) The pharmaceutical aqueous solution according to claim 1, wherein the only stabilizer present during the complex formation of components (ai) and (aii) is gentisic acid and the only stabilizer added after the complex formation of components (ai) and (aii) is ascorbic acid.
- (Original) The pharmaceutical aqueous solution according to claim 9, wherein that/those stabilizer/stabilizers which is/are present during the complex formation of components (ai) and (aii) is/are present during the complex formulation in a total concentration of from 15 to 50 mg/mL.
- 13. (Original) The pharmaceutical aqueous solution according to claim 9, wherein that/those stabilizer/stabilizers which is/are present during the complex formation of components (ai) and (aii) is/are present during the complex formulation in a total concentration of from 20 to 40 mg/mL.
- 14. (Original) The pharmaceutical aqueous solution according to claim 12, wherein the only stabilizer present during the complex formation of components (ai) and (aii) is gentisic acid and is present during the complex formation in a concentration of from 20 to 40 mg/mL.

- 15. (Original) The pharmaceutical aqueous solution according to claim 11, wherein the only stabilizer present during the complex formation of components (ai) and (aii) is gentisic acid and is present during the complex formation in a concentration of from 25 to 35 mg/mL.
- (Original) The pharmaceutical aqueous solution according to claim 1, which has a shelf life of at least 72 h when stored at ≤ 25 °C.
- 17. (Original) The pharmaceutical aqueous solution according to claim 1, for which the radiochemical purity (determined by HPLC) is maintained at ≥ 95% for at least 72 h when stored at 25 °C.
- (Original) The pharmaceutical aqueous solution according to claim 1, wherein said solution is produced at a batch size of at least 20 GBq, at least 50 GBq, or at least 70 GBq.
- 19. (Original) The pharmaceutical aqueous solution according to claim 1, which is free of ethanol.
- (Original) The pharmaceutical aqueous solution according to claim 1, wherein the somatostatin receptor binding peptide linked to the chelating agent DOTA is DOTA-TATE (oxodotreotide) or DOTA-TOC (edotreotide).
- 21. (Currently Amended) A pharmaceutical aqueous solution comprising:
 - (a) a complex formed by
 - (ai) the radionuclide ¹⁷⁷Lu (Lutetium-177) in a concentration that it provides a volumetric radioactivity of from 250 to 500 MBq/mL, and
 - (aii) DOTA-TATE or DOTA-TOC;
 - (b) the stabilizers against radiolytic degradation comprising (bi) gentisic acid in a concentration
 - of from 0.5 to 1 mg/mL and (bii) ascorbic acid in a concentration of from 2.0 to 5.0 mg/mL;
 - (c) diethylentriaminepentaacetic acid (DTPA) or a salt thereof in a concentration of from 0.01 to 0.10 mg/mL; and
 - (d) an acetate buffer composed of:
 - (di) acetic acid in a concentration of from 0.3 to 0.7 mg/mL; and
 - (dii) sodium acetate in a concentration from 0.4 to 0.9 mg/mL.
- 22. (Original) The pharmaceutical aqueous solution according to claim 21, which is free of ethanol.

- (New) The pharmaceutical aqueous solution according to claim 21, wherein said complex is formed by the radionuclide ¹⁷⁷Lu and DOTA-TATE.
- (New) The pharmaceutical aqueous solution according to claim 21, wherein said complex is formed by the radionuclide ¹⁷⁷Lu and DOTA-TOC.
- 25. (New) The pharmaceutical aqueous solution according to claim 21, wherein said component(b) consists essentially of two stabilizers:
 - (bi) gentisic acid or a salt thereof as a first stabilizer; and
 - (bii) ascorbic acid or a salt thereof as a second stabilizer.
- 26. (New) The pharmaceutical aqueous solution according to claim 21, wherein said complex is formed by the radionuclide ¹⁷⁷Lu and DOTA-TATE with a volumetric radioactivity of about 370 MBq/mL, and said component (b) comprises gentisic acid in a concentration of about 0.63 mg/mL and ascorbic acid in a concentration of about 2.80 mg/mL.

Remarks/Arguments

Upon entry of the amendments herein, claims 1-26 are pending. Claims 1-3, and 21 have been amended. New claims 23-26 have been added. Support of the amendments and new claim appears in the original application as filed, at e.g., page 8, lines 23-27 and Examples 1 and 2 at pages 44-46. No new matter has been introduced.

Applicant also submits herewith a supplemental Information Disclosure Statement for the Examiner's consideration.

Interview Summary

Initially, Applicant would like to thank the Examiner for conducting a telephone conference with Applicant's counsel on April 24, 2019. Claims and the 103 rejection raised in the Office Action were discussed. A part of the present document serves as a summary of the interview.

Claim Rejections-35 U.S.C. § 103

Original claims 1-22 are rejected under 35 U.S.C. 103 as being unpatentable over Chen et al. (US 2007/0269375, "Chen") in view of Maus et al. (*Int. J. Diagnost. Imaging* **2014**, 1, 5-12, "Maus"). See the Office Action at pages 2-4.

Each of the independent claims 1 and 21 is directed to a pharmaceutical aqueous solution that comprises, *inter alia*, (a) a complex of ¹⁷⁷Lu (Lutetium-177) and a somatostatin receptor binding peptide linked to the chelating agent DOTA (e.g., DOTA-TATE or DOTA-TOC in claim 21); and (b) at least two different stabilizers against radiolytic degradation, which include gentisic acid or a salt thereof and ascorbic acid or a salt thereof; wherein the radionuclide ¹⁷⁷Lu is present in a concentration that it provides a volumetric radioactivity of from 250 to 500 MBq/mL (i.e., **6.8-13.5 mCi/mL**). It is further recited, respectively, in claim 1 that the **stabilizers** are present in a total concentration of from **1.0 to 5.0 mg/mL**, or in claim 21 that gentisic acid is in a concentration of from **0.5 to 1 mg/mL** and ascorbic acid is in a concentration of from **2.0 to 5.0 mg/mL**.

According to the Examiner, Chen discloses stabilized radiopharmaceutical formulations comprising a radiometal (e.g. ¹⁷⁷Lu, etc.); metal chelator (e.g. DTPA, DOTA, etc.); stabilizers (e.g. gentisic acid, ascorbic acid, etc.); and buffers (e.g. acetate buffer, etc.), and that the unit dose of the ¹⁷⁷Lu-labelled complexes to be administered typically ranges from about 10 mCi to about 200 mCi and about 3.5 mCi of ¹⁷⁷Lu was used in each reaction. *Id.*, pages 2-3. The Examiner acknowledges that Chen **fails to teach at least the following four features**: (i) the concentration of DTPA, (ii) concentration of acetic acid, (iii) adding one of the stabilizers during complex formation and one of the stabilizers after the complex formation or (iv) DOTA-TATE, DOTA-TOC. *Id*.

- 6 -

Evergeen Ex. 1004 159 of 324

CASE PAT058197-US-CNT02

The Examiner further asserts that Maus teaches ¹⁷⁷Lu-DOTA-TATE which is vulnerable to radiolysis and the use of gentisic acid and ascorbic acid to reduce the effects of radiolysis as well as use of DTPA solution to complex any non-incorporated ¹⁷⁷Lu. *Id.* The Examiner then concludes that it would have been obvious for one of skill in the art to combine the teachings of the two references and to substitute the peptide hormone such as somatostatin in the ¹⁷⁷Lu complex taught by Chen for TATE taught by Maus to arrive at the claimed invention, as the "substitution of one somatostatin targeting moiety for another analogous somatostatin targeting moiety predictably yields a stabilized radiopharmaceutical complex that targets a somatostatin receptor." *Id.*, page 4. Applicant respectfully disagrees. A skilled artisan, after reading Chen as a whole, would not have been motivated to combine it with the teachings in Maus, and even if Chen and Maus were combined, a skilled artisan would not have arrived at the claimed invention with a reasonable expectation of success.

Initially, contrary to the Examiner's assertion, it would not have been obvious to a skilled artisan before the effective filing date of the claimed invention to substitute the peptide hormone such as somatostatin in the ¹⁷⁷Lu complex taught by Chen for TATE taught by Maus. Chen merely mentions somatostatin and analogs thereof generally as possible examples of targeting molecules, and yet the majority of Chen's teachings and all of the examples in Chen are targeted radiodiagnostic and radiotherapeutic compounds, e.g., ¹⁷⁷Lu-A or ¹⁷⁷Lu-B, that are targeted to the Gastrin Releasing Peptide Receptor (GRPR) and stabilizers useful in preparation and stabilization of these compounds targeted to GRPR. See, e.g., the Abstract, Figures 1-2, paragraphs [0002], [0017]-[0045], [0127]-[0132] and Examples 1-24, including Tables 3-25. Also, as noted by the Examiner, nowhere in Chen teaches or suggests DOTA-TATE or DOTA-TOC. Differently, Maus describes a very different ¹⁷⁷Lu complex targeted to somatostatin receptor, *i.e.*, ¹⁷⁷Lu-DOTA-TATE. More importantly, the problems that the two references aim to solve are markedly different, and naturally, the solutions that Chen and Maus reached are distinctly different. Thus, a skilled artisan, in view of Chen as a whole, would not have bene motivated to turn to Maus to look for modification for improvement. Specifically, the problem Chen aims to solve is to reduce radiolytic damage to methionine (Met) residue in the peptides that specifically target GRPR (see paragraphs [0018], [0021], [0024]-[0025]), and as a consequence, Chen finds that benzyl alcohol is a key component in such formulations (see paragraphs [0027] and [0168]). On the other hand, Maus notes a very different problem from Chen's, i.e., decreased radiochemical purity (RCP) of the radio peptides due to removal of gentisic acid and ascorbic acid by the tC18 sold phase extraction (SPE) purification that is included as default in the cassette-based automated labeling procedure. Consequently, Maus reaches a conclusion that re-addition of ascorbic acid post tC18 SPE purification is required

-7-

APPLICATION NO: 16/175,239

CASE PAT058197-US-CNT02

to maintain RCP. Accordingly, there is no reason or motivation for a skilled artisan to combine the teachings of Chen and Maus.

Secondly, even if the teachings of Chen and Maus were combined, a skilled artisan would not have arrived at the invention of claims 1 and 21 with a reasonable expectation of success. Chen in many places has stressed the unpredictability in selecting stabilizers and in when and how much the stabilizers are added. For example, in Example 3, Chen evaluated eight stabilizers, including ascorbic acid and gentisic acid sodium salts, and found that none of the eight reagents provided adequate radiostability for 48 hours. See paragraph [0265]. Chen further states that this result is "unexpected as gentisic acid, ascorbic acid, HSA and 3,4-pyridinedicarboxylic acid have all been reported by others to provide satisfactory protection against radiolysis for other radiopharmaceuticals.... The reagent 3,4-pyridinedicarboxylic acid, previously reported as an effective radiostabilizer, was found to interfere badly with the labeling reaction." Id.; emphases added. Chen further discusses the unpredictable nature of combining various stabilizers for stabilizing ¹⁷⁷Lu-A or ¹⁷⁷Lu-B (see, e.g., paragraphs [0269], [0271], [0273], [0299], and [0313]). Chen also refers to the unpredictable outcomes caused either by the sequence of adding various stabilizers (i.e., adding them at or after the labeling reaction) or by the amounts of the stabilizers added. See, e.g., Examples 9-14 and paragraphs [0287]-[0290], [0296], and [0298]. In addition, in Examples 4-6 of Chen, a Radiolysis Protecting Solution comprising gentisic acid, ascorbic acid, and 3 other stabilizers is immediately added after the labeling reaction (i.e., after forming of the complex 177Lu-A or 177Lu-B) to arrive at a final concentration of 5 mg/mL gentisic acid and 25 mg/mL ascorbic acid sodium salt, 1 mg/mL HSA, 0.05 mg/mL benzyl alcohol, and 1-2 mg/mL amino acid when the volumetric radioactivity of ¹⁷⁷Lu is 50 mCi/2 mL, *i.e.*, 25 mCi/mL. In other words, Chen teaches a total concentration of stabilizers being about 32-33 mg/mL at a volumetric radioactivity of 25 mCi/mL ¹⁷⁷Lu, which is equivalent to about from 8.7 to 17.8 mg/mL total concentration of stabilizers at a volumetric radioactivity of 6.8-13.5 mCi/mL ¹⁷⁷Lu. In comparison, the total concentration of the stabilizers recited in independent claim 1 is much lower than that of Chen (1.0 to 5.0 mg/mL total concentration of stabilizers at a volumetric radioactivity of 6.8-13.5 mCi/mL ¹⁷⁷Lu). As is independent claim 21 (gentisic acid in a concentration of 0.5-1 mg/mL and ascorbic acid in a concentration of 2.0-5.0 mg/mL at a volumetric radioactivity of 6.8-13.5 mCi/mL ¹⁷⁷Lu). Noticeably, Chen teaches away from using such low concentration of stabilizers in the final radiopharmaceutical formulations disclosed thereof. See, e.g., Table 4 and paragraph [0250]. Specifically, Chen states that while methionine at a concentration of 2.5 mg/mL was able to stabilize 3.5 mCi of ¹⁷⁷Lu-A against radiolysis for 5 days, the same concentration of 2.5 mg/mL of the same stabilizer is unable to stabilized the same complex when the radioactivity is increased to

Evergeen Ex. 1004 161 of 324

APPLICATION NO: 16/175,239

CASE PAT058197-US-CNT02

50 mCi/2 mL, which is equivalent to about 0.7-1.4 mg/mL stabilizer at a volumetric radioactivity of 6.8-13.5 mCi/mL ¹⁷⁷Lu.

Maus, the secondary reference, does not make the unpredictability go away, at least because it also refers to a noticeably **higher** total concentration of gentisic acid and ascorbic acid (equivalent to **5-10** *mg/mL* at a volumetric radioactivity of 6.8-13.5 mCi/mL ¹⁷⁷Lu and up to **15.4** *mg/mL* gentisic acid or **17.6** *mg/mL* ascorbic acid sodium salt at a volumetric radioactivity of 13.5 mCi/mL ¹⁷⁷Lu).¹ More importantly, Maus also <u>teaches away</u> from using lower concentrations of gentisic acid and ascorbic acid. Specifically, according to Maus, decreased concentrations of gentisic acid and ascorbic acid by the tC18 purification lead to decreased radiochemical purity (RCP), e.g., <95% after 5 hr in 20 mL. See, e.g., Abstract of Maus.

Accordingly, in view of the unpredictable nature of stabilizers (e.g., their types, timing of adding them, and their amounts) taught by the primary reference, Chen, as well as the teachings away from both Chen and Maus, a skilled artisan would not have reasonably expected that the low concentrations of stabilizers recited in claim 1 or 21 would sufficiently stabilize the claimed aqueous solution. Instead, a skilled artisan would have been discouraged from arriving at the claimed invention in view of Chen and Maus. Accordingly, the pharmaceutical aqueous solution of claim 1 or 21 is nonobvious over Chen and Maus.

Further, the instant application provides sufficient evidence to demonstrate that the claimed pharmaceutical aqueous solution, with the low concentrations of gentisic acid and ascorbic acid or salts thereof, are stable (e.g., RCP as determined by HPLC being maintained at \geq 95%) for at least 72 hours when stored at 25 °C. See e.g., Example 3 of the instant application. This effect was not present in the teachings of any of the cited references, and would not have been expected or predicted by a skilled artisan.

"Usually, a showing of unexpected results is sufficient to overcome a *prima facie* case of obviousness. See, e.g., *In re Albrecht*, 514 F.2d 1389, 1396, 185 USPQ 585, 590 (CCPA 1975)." See MPEP § 2145. Accordingly, independent claim 1 or 21 is also patentable over Chen and Maus for <u>unexpected</u> stability even with the low concentrations of gentisic acid and ascorbic acid or salts thereof recited in the claims. For at least the same reasons stated above, claims 2-20, each of which depends directly or indirectly from claim 1, and claims 22-23, each of which depends from claim 21, are also patentable over Chen and Maus. Applicant respectfully requests reconsideration and withdrawal of the rejection.

¹ Maus refers to ref. 13 for the DOTA-TATE kit formulation, in which the final concentration of gentisic acid in the final solution is 15 mg/mL and that of ascorbic acid is 70 mg/mL at a volumetric radioactivity of 4.44 GBq/mL or 120 mCi/mL ¹⁷⁷Lu. See ref. 13 cited in Maus at page 1320, left column, in "Methods" section. Maus also teaches re-addition of ascorbic acid or gentisic acid to reach a final concentration of 100 mmol/L with a volumetric radioactivity of 0.5 GBq/mL, i.e., 15.4 mg/mL gentisic acid or 17.6 mg/mL ascorbic acid with a volumetric radioactivity of 13.5 mCi/mL ¹⁷⁷Lu. See, e.g., Table 1 and page 10 "Discussion" section.

APPLICATION NO: 16/175,239

CASE PAT058197-US-CNT02

Claim 12 is also patentable over the cited references on an additional ground. It is further noted that Chen <u>teaches away</u> from presenting higher than 5 mg/mL gentisic acid or ascorbic acid at the radiolabeling reaction as at the concentration of 5 mg/mL, gentisic acid or ascorbic acid either interferes with the labeling reaction or provides less stability during the reaction. See, e.g., paragraph [0290]. In contrast, claim 12 recites that during the complex formation (i.e., the labeling reaction), at least one of the stabilizers is present in a total concentration of from **15 to 50 mg/mL**. See also Example 2 of the instant application. Maus does not correct this defect of Chen, at least because Maus does not address the impact of concentration to greater than 5 mg/mL of gentisic acid or ascorbic acid or ascorbic acid to the radiolabeling reaction. As increasing the concentration to greater than 5 mg/mL of gentisic acid or ascorbic acid or ascorbic acid at the radiolabeling reaction would render decreased stability in the formulations of Chen, it teaches away from the invention of claim 12 which recites stabilizers present in the radiolabeling reaction at a total concentration of from **15 to 50 mg/mL**. Accordingly, the pharmaceutical aqueous solution of claim 12 is nonobvious over Chen and Maus on this additional ground. As is claim 14, which depends from claim 12.

In summary, the Examiner has failed to present a proper *prima facie* case of obviousness for claims 1-22 for at least the reasons set forth above. Instead, it is clear that the Examiner's obviousness rejection is based solely on impermissible hindsight in which Applicant's specification and claims were used as a blueprint to piece together the invention of the pending claims. This is contrary to the MPEP and long standing case law that requires that any judgment on obviousness must "not include knowledge gleaned only from applicant's disclosure." *See, In re McLaughlin,* 443 F.2d 1392, 1395, 170 USPQ 209, 212 (CCPA 1971). The invention of the pending claims is also non-obvious in view of the combined teachings of the cited references for unexpected results set forth herein. Reconsideration and withdrawal of the rejection is respectfully requested.

Double Patenting

Claims 1, 9, 10, 12, 13, and 19 are provisionally rejected on the ground of nonstatutory double patenting as being unpatentable over claims 20-21 of copending U.S. Application No. 16/175,261; and claims 1-22 are provisionally rejected over claims 1-31 of copending U.S. Application No. 16/045,484. See the Office Action at pages 5-6.

Without arguing the propriety of this rejection, Applicant respectfully requests that the provisional nonstatutory double patenting rejections over copending U.S. Application Nos. 16/175,261 and 16/045,484 be held in abeyance until allowable subject matter in the present application has been determined.

In view of the above remarks, Applicant submits that the pending application is in condition for allowance. The Director is hereby authorized to charge any deficiency in the fees filed, asserted to be filed, or which should have been filed herewith, to our Deposit Account No. 50-4409, under Docket No. PAT058197-US-CNT02.

Should the Examiner have any questions, please contact the undersigned attorney.

Respectfully submitted,

Novartis Institutes for BioMedical Research, Inc. 700 Main Street, 427Q Cambridge, MA 02139 USA +1 617 871 3880

Date: April 24, 2019

<u>/ Lian Ouyang /</u> Lian Ouyang Attorney for Applicant Reg. No. 69,254

- 11 -

Evergeen Ex. 1004 164 of 324

Electronic Pat	ent Applica	ation Fee	Transmit	tal	
Application Number:	1617523	9			
Filing Date:	30-Oct-2	018			
Title of Invention:	Stable, c	oncentrated r	adionuclide com	plex solutions	
First Named Inventor/Applicant Name:	Francesc	o de Palo			_
Filer:	Lian Ouyang/Amy Olinger				
Attorney Docket Number:	PAT058197-US-CNT02				
Filed as Large Entity					
Filing Fees for Utility under 35 USC 111(a)	- 2		-		-0.
Description		Fee Code	Quantity	Amount	Sub-Total in USD(\$)
Basic Filing:	1				
Pages:					
Claims:					
CLAIMS IN EXCESS OF 20		1202	4	100	400
Miscellaneous-Filing:	1				
Petition:					
Patent-Appeals-and-Interference:					
Post-Allowance-and-Post-Issuance:					

Description	Fee Code	Quantity	Amount	Sub-Total in USD(\$)
Extension-of-Time:				
Miscellaneous:				
SUBMISSION- INFORMATION DISCLOSURE STMT	1806	1	240	240

Electronic A	cknowledgement Receipt
EFS ID:	35823274
Application Number:	16175239
International Application Number:	
Confirmation Number:	1061
Title of Invention:	Stable, concentrated radionuclide complex solutions
First Named Inventor/Applicant Name:	Francesco de Palo
Customer Number:	1095
Filer:	Lian Ouyang/Amy Olinger
Filer Authorized By:	Lian Ouyang
Attorney Docket Number:	PAT058197-US-CNT02
Receipt Date:	24-APR-2019
Filing Date:	30-OCT-2018
Time Stamp:	19:01:54

Payment information:

l

Submitted with Payment	yes
Payment Type	DA
Payment was successfully received in RAM	\$640
RAM confirmation Number	042519INTEFSW00005661504409
Deposit Account	
Authorized User	

File Listin	g:				
Document Number	Document Description	File Name	File Size(Bytes)/ Message Digest	Multi Part /.zip	Pages (if appl.
			201482		1.00
1	Power of Attorney	PAT058197_US_CNT02_POATr ansmittal_AIA82A_signed.pdf	1 (267063da34fae3a3do6864f28884ea513e3 7aca	no	2
Warnings:					
Information:					
1.5	1.	6	48757		1.1
2	Power of Attorney	PAT058197_US_CNT02_POA_A lA82B_signed.pdf	วั <i>сล</i> อมีเปรียดจะอาจังสุริยุสิตรับไต่วิติยังได้ ชีวิลต	no	1
Warnings:					
	n the PDF is too large. The pages should be opper and may affect subsequent processing		tted, the pages will be res	ized upon en	try into the
Information:					
			1034301		
3	Information Disclosure Statement (IDS) Form (SB08)	PAT058197_US_CNT02_IDS_si gned.pdf	d20cf093AecBaa1dc3115699d94928106385 4al3	no	4
Warnings:					
Information:					
autoloading of you are citing U within the Imag	umber Citation or a U.S. Publication Numbe data into USPTO systems. You may remove I.S. References. If you chose not to include U ge File Wrapper (IFW) system. However, no c Non Patent Literature will be manually revie	the form to add the required dat J.S. References, the image of the f data will be extracted from this fo	a in order to correct the In orm will be processed and rm. Any additional data su	formational I d be made av	vlessage if ailable
4	Foreign Reference	WO2018081860.pdf	5e01b1889a6464015514770297de8889955 5175d	no	47
Warnings:			l		
Information:					
		PAT058197-US-CNT02-	203595		
5		response-to-OA-As-Filed- Signed.pdf	c913d4a15067ed7b6956849e96540514520 bd2b3	yes	11
	Multip	art Description/PDF files in .	zip description		
	Document Des		Start	F	nd
· · · · · · · · · · · · · · · · · · ·	- or a ment bes	1	6000	1.	1.5

	Amendment/Req. Reconsideration	n-After Non-Final Reject	1	1 5 11	
	Claims		2		
	Applicant Arguments/Remarks M	lade in an Amendment	6		
Warnings:					
Information:					
			32318		
6	Fee Worksheet (SB06)	fee-info.pdf	7e15c902d1c0csec524a52cec7794bb88c5 2a0c7	no	2
Warnings:			1		-
Information:					
Information: This Acknowled	dgement Receipt evidences receipt		SPTO of the indicated d	ocuments	

Under the Paperwork Reduction Act of 1995, no persons are required to respond to a collection of information unless it displays a valid OMB control number.

TRANSMITTAL FOR POWER OF ATTORNEY TO ONE OR MORE REGISTERED PRACTITIONERS

NOTE: This form is to be submitted with the Power of Attorney by Applicant form (PTO/AIA/82B) to identify the application to which the Power of Attorney is directed, in accordance with 37 CFR 1.5, unless the application number and filing date are identified in the Power of Attorney by Applicant form. If neither form PTO/AIA/82A nor form PTO/AIA82B identifies the application to which the Power of Attorney is directed, the Power of Attorney will not be recognized in the application.

Application Nur	mber	16/175,239	9			
Filing Date		October 30), 2018			
First Named In	ventor	de Palo, Franco	esco			
Title	4	Stable, concentrated radionuclide complex solutions				
Art Unit		1618				
Examiner Nam	e	PERREI	RA, MELISS	SA JEAN		
Attorney Docke	et Number	PAT058197-US-CNT02		1. 1 X. 1		
SIGNA	TURE of A	pplicant or Pate	ent Practitioner			
Signature	/Lian	Ouyang/		Date (Optional)		
Name	Lian Ou	iyang		Registration Number	69,254	
Title (if Applicant is juristic entity)	a Authori	zed Signatory for	Applicant			
Applicant Name (if	Applicant is a	juristic entity)	Advanced Accelerator Applications (Italy) Sr			
NOTE: This form more than one app Total of	olicant, use mu		7 CFR 1.33. See 37 CFR	1.4(d) for signature requi	rements and certifications. If	

This collection of information is required by 37 CFR 1.131, 1.32, and 1.33. The information is required to obtain or retain a benefit by the public which is to file (and by the USPTO to process) an application. Confidentiality is governed by 35 U.S.C. 122 and 37 CFR 1.11 and 1.14. This collection is estimated to take 3 minutes to complete, including gathering, preparing, and submitting the completed application form to the USPTO. Time will vary depending upon the individual case. Any comments on the amount of time you require to complete this form and/or suggestions for reducing this burden, should be sent to the Chief Information Officer, U.S. Patent and Trademark Office, U.S. Department of Commerce, P.O. Box 1450, Alexandria, VA 22313-1450. DO NOT SEND FEES OR COMPLETED FORMS TO THIS ADDRESS. SEND TO: Commissioner for Patents, P.O. Box 1450, Alexandria, VA 22313-1450.

If you need assistance in completing the form, call 1-800-PTO-9199 and select option 2.

Privacy Act Statement

The **Privacy Act of 1974 (P.L. 93-579)** requires that you be given certain information in connection with your submission of the attached form related to a patent application or patent. Accordingly, pursuant to the requirements of the Act, please be advised that: (1) the general authority for the collection of this information is 35 U.S.C. 2(b)(2); (2) furnishing of the information solicited is voluntary; and (3) the principal purpose for which the information is used by the U.S. Patent and Trademark Office is to process and/or examine your submission related to a patent application or patent. If you do not furnish the requested information, the U.S. Patent and Trademark Office may not be able to process and/or examine your submission, which may result in termination of proceedings or abandonment of the application or expiration of the patent.

The information provided by you in this form will be subject to the following routine uses:

- The information on this form will be treated confidentially to the extent allowed under the Freedom of Information Act (5 U.S.C. 552) and the Privacy Act (5 U.S.C. 552a). Records from this system of records may be disclosed to the Department of Justice to determine whether the Freedom of Information Act requires disclosure of these records.
- A record from this system of records may be disclosed, as a routine use, in the course of
 presenting evidence to a court, magistrate, or administrative tribunal, including
 disclosures to opposing counsel in the course of settlement negotiations.
- A record in this system of records may be disclosed, as a routine use, to a Member of Congress submitting a request involving an individual, to whom the record pertains, when the individual has requested assistance from the Member with respect to the subject matter of the record.
- 4. A record in this system of records may be disclosed, as a routine use, to a contractor of the Agency having need for the information in order to perform a contract. Recipients of information shall be required to comply with the requirements of the Privacy Act of 1974, as amended, pursuant to 5 U.S.C. 552a(m).
- A record related to an International Application filed under the Patent Cooperation Treaty in this system of records may be disclosed, as a routine use, to the International Bureau of the World Intellectual Property Organization, pursuant to the Patent Cooperation Treaty.
- A record in this system of records may be disclosed, as a routine use, to another federal agency for purposes of National Security review (35 U.S.C. 181) and for review pursuant to the Atomic Energy Act (42 U.S.C. 218(c)).
- 7. A record from this system of records may be disclosed, as a routine use, to the Administrator, General Services, or his/her designee, during an inspection of records conducted by GSA as part of that agency's responsibility to recommend improvements in records management practices and programs, under authority of 44 U.S.C. 2904 and 2906. Such disclosure shall be made in accordance with the GSA regulations governing inspection of records for this purpose, and any other relevant (i.e., GSA or Commerce) directive. Such disclosure shall not be used to make determinations about individuals.
- 8. A record from this system of records may be disclosed, as a routine use, to the public after either publication of the application pursuant to 35 U.S.C. 122(b) or issuance of a patent pursuant to 35 U.S.C. 151. Further, a record may be disclosed, subject to the limitations of 37 CFR 1.14, as a routine use, to the public if the record was filed in an application which became abandoned or in which the proceedings were terminated and which application is referenced by either a published application, an application open to public inspections or an issued patent.
- A record from this system of records may be disclosed, as a routine use, to a Federal, State, or local law enforcement agency, if the USPTO becomes aware of a violation or potential violation of law or regulation.

Doc Code: PA .. Document Description: Power of Attorney

PA.. Description: Power of Attorney U.S. Patent and Trademark Office; U.S. DEPARTMENT OF COMMERCE Under the Papenwork Reduction Act of 1996, no persons are required to respond to a collection of information unless it displays a valid OMB control number

	POWER OF AT	TORNEY	BY AP	PLICANT		
I hereby revoke all protote the boxes below.	evious powers of attorney given	in the applicat	ion identified	in <u>either</u> the att	ached tra	ansmittal letter or
	Application Number		Filing Date			
 I hereby appoint to transact all the the attached transact all the attached transact all the attached transact all business in attached transact all business in attached transact attached transact	The boxes above may be left blan int the Patent Practitioner(s) associa business in the United States Paten ansmittal letter (form PTO/AJA/82A) int Practitioner(s) named in the attact the United States Patent and Trade mittal letter (form PTO/AJA/82A) or i in change the correspondence above to: associated with the above-mentioned ssociated with Customer Number:	ated with the follo t and Trademarl) or identified abo ched list (form P emark Office con identified above.	owing Custome Coffice connect Ove: 01095 FO/AIA/82C) at nected therew (Note: Comp he application	er Number as my/ cted therewith for s my/our attorney ith for the patent a lete form PTO/Al	(s) or age application A/82C.)	ation referenced in
Firm or Individual Nam	e					
Address	1		_			
City		State	· · · · · · ·	Zip	,	
Country						
Telephone		Em	ail		_	
Advanced A Inventor or Join Legal Represe Assignee or Pe Person Who O	Applicant is a juristic entity, list the Accelerator Applicant Int Inventor (title not required below) Intative of a Deceased or Legally Inderson to Whom the Inventor is Under therwise Shows Sufficient Propriets is concurrently being filed with this of	ations (II capacitated Inve er an Obligation f ary Interest (e.g., tocument) (provi	aly) Srl ntor (title not re to Assign (prov a petition und de signer's title	equired below) ide signer's title if er 37 CFR 1.46(b)(2) was g	ranted in the
		URE of Applica				
The undersigned (who Signature	ose title is supplied below) is authorize	ed to act on beha	and the part of th	Optional)	applicant 0/04	72019
Name	10 10VAILIN -	TESPE		opuonaly 1 0	XIVY.	CETT
Title	Authorized Signatory, Advance	the second s		talv) Srl		
NOTE: Signature - TI	his form must be signed by the applic ore than one applicant, use multiple f	ant in accordance			.4 for sign	ature requirements
Total of 1	forms are submitted.					
This collection of information is USPTO to process) an applicat including gathering, preparing, of time you require to complete	required by 37 CFR 1.131, 1.32, and 1.33. T ion. Confidentially Is governed by 35 U.S.C. and submitting the completed application for this form and/or suggestions for reducing this. Box 1450, Alexandria, VA 22313-1450 DO	122 and 37 CFR 1.1 m to the USPTO. Tim s burden, should be s	1 and 1.14. This of le will vary dependi- sent to the Chief In	allection is estimated to ng upon the individual formation Officer, U.S.	case. Any co Patent and	utes to complete, omments on the amount Trademark Office, U.S.

for Patents, P.O. Box 1450, Alexandria, VA 22313-1450. DO NOT SEND FEES OR COMPLETED FORMS TO THIS ADDR for Patents, P.O. Box 1450, Alexandria, VA 22313-1450. If you need assistance in completing the form, call 1-800-PTO-9199 and select option 2.

Doc description: Information Disclosure Statement (IDS) Filed

PTO/SB/06a (02-18) Approved for use through 11/30/2020, OMB 0651-0031

Inormation Disclosure Statement (IDS) Filed U.S. Patent and Trademark Office; U.S. DEPARTMENT OF COMMERCE Under the Paperwork Reduction Act of 1995, no persons are required to respond to a collection of information unless it contains a valid OMB control number.

INFORMATION DISCLOSURE Application Number 16175239 Filing Date 2018-10-30 First Named Inventor de Palo, Francesco Art Unit 1618 Examiner Name Perreira, Melissa Jean Attorney Docket Number PAT058197-US-CNT02

		· · · · · · · · · · · · · · · · · · ·		U.S.	PATENTS			Remove		
Examiner Initial*	tial* No Patent Number Codat Issue Date of sited Decument Rele		Pages,Columns,Lines whe Relevant Passages or Rele Figures Appear							
	1	11		100						
If you wis	n to ac	d additional U.S. Pat	ent citatio	n information p	lease click the	Add button.		Add		_
			U.S.P	ATENT APPL	CATION PUB	LICATIONS	1	Remove	E	
Examiner Initial*	Cite I	No. Publication Number	Kind Code ¹	Publication Date	of cited Decument		Releva	,Columns,L ant Passage s Appear		
If you wis	1 In to ac	d additional U.S. Put	olished Ap	plication citatic	n information	please click the Ad	d buttor			
			-	FOREIGN PA	TENT DOCUM	MENTS		Remove	1	_
Examiner	Cite No	Foreign Document Number ³	Country Code ² i		Publication Date	Name of Patente Applicant of cited Document	e or	Pages,Colu where Rele Passages o Figures App	vant or Relevant	TE
Initial*	17.24									
Initial*	1	2018081860	wo	A1	2018-05-11	Clarity Pharmaceut PTY LTD				
		2018081860 Id additional Foreign				PTY LTD	ticals	Add		
			Patent Do		n information p	PTY LTD blease click the Add	ticals	Add		

INFORMATION DISCLOSURE Application Number 16175239 Filing Date 2018-10-30 First Named Inventor de Palo, Francesco Art Unit 1618 Examiner Name Perreira, Melissa Jean Attorney Docket Number PAT058197-US-CNT02

If you wish to add additional non-patent literature	document citation information please click the Add button Add
	EXAMINER SIGNATURE
Examiner Signature	Date Considered
	her or not citation is in conformance with MPEP 609. Draw line through a Include copy of this form with next communication to applicant.

	Application Number		16175239	
	Filing Date		2018-10-30	
INFORMATION DISCLOSURE STATEMENT BY APPLICANT (Not for submission under 37 CFR 1.99)	First Named Inventor de Palo, Francesco		alo, Francesco	
	Art Unit		1618	
Not for submission under 57 of K 1.33	Examiner Name	Perre	eira, Melissa Jean	
	Attorney Docket Numb	per	PAT058197-US-CNT02	

CERTIFICATION STATEMENT	ERTIFICATION STATEMENT	
-------------------------	------------------------	--

Please see 37 CFR 1.97 and 1.98 to make the appropriate selection(s):

That each item of information contained in the information disclosure statement was first cited in any communication from a foreign patent office in a counterpart foreign application not more than three months prior to the filing of the information disclosure statement. See 37 CFR 1.97(e)(1).

OR

That no item of information contained in the information disclosure statement was cited in a communication from a foreign patent office in a counterpart foreign application, and, to the knowledge of the person signing the certification after making reasonable inquiry, no item of information contained in the information disclosure statement was known to any individual designated in 37 CFR 1.56(c) more than three months prior to the filing of the information disclosure statement. See 37 CFR 1.97(e)(2).

See attached certification statement.

X The fee set forth in 37 CFR 1.17 (p) has been submitted herewith.

A certification statement is not submitted herewith.

SIGNATURE

A signature of the applicant or representative is required in accordance with CFR 1.33, 10.18. Please see CFR 1.4(d) for the form of the signature.

Signature	/Lian Ouyang/	Date (YYYY-MM-DD)	2019-04-24	
Name/Print	Lian Ouyang	Registration Number	69,254	

This collection of information is required by 37 CFR 1.97 and 1.98. The information is required to obtain or retain a benefit by the public which is to file (and by the USPTO to process) an application. Confidentiality is governed by 35 U.S.C. 122 and 37 CFR 1.14. This collection is estimated to take 1 hour to complete, including gathering, preparing and submitting the completed application form to the USPTO. Time will vary depending upon the individual case. Any comments on the amount of time you require to complete this form and/or suggestions for reducing this burden, should be sent to the Chief Information Officer, U.S. Patent and Trademark Office, U.S. Department of Commerce, P.O. Box 1450, Alexandria, VA 22313-1450. DO NOT SEND FEES OR COMPLETED FORMS TO THIS ADDRESS. SEND TO: Commissioner for Patents, P.O. Box 1450, Alexandria, VA 22313-1450.

Privacy Act Statement

The Privacy Act of 1974 (P.L. 93-579) requires that you be given certain information in connection with your submission of the attached form related to a patent application or patent. Accordingly, pursuant to the requirements of the Act, please be advised that: (1) the general authority for the collection of this information is 35 U.S.C. 2(b)(2); (2) furnishing of the information solicited is voluntary; and (3) the principal purpose for which the information is used by the U.S. Patent and Trademark Office is to process and/or examine your submission related to a patent application or patent. If you do not furnish the requested information, the U.S. Patent and Trademark Office may not be able to process and/or examine your submission, which may result in termination of proceedings or abandonment of the application or expiration of the patent.

The information provided by you in this form will be subject to the following routine uses:

- The information on this form will be treated confidentially to the extent allowed under the Freedom of Information Act (5 U.S.C. 552) and the Privacy Act (5 U.S.C. 552a). Records from this system of records may be disclosed to the Department of Justice to determine whether the Freedom of Information Act requires disclosure of these record s.
- A record from this system of records may be disclosed, as a routine use, in the course of presenting evidence to a court, magistrate, or administrative tribunal, including disclosures to opposing counsel in the course of settlement negotiations.
- A record in this system of records may be disclosed, as a routine use, to a Member of Congress submitting a request involving an individual, to whom the record pertains, when the individual has requested assistance from the Member with respect to the subject matter of the record.
- A record in this system of records may be disclosed, as a routine use, to a contractor of the Agency having need for the information in order to perform a contract. Recipients of information shall be required to comply with the requirements of the Privacy Act of 1974, as amended, pursuant to 5 U.S.C. 552a(m).
- A record related to an International Application filed under the Patent Cooperation Treaty in this system of records may be disclosed, as a routine use, to the International Bureau of the World Intellectual Property Organization, pursuant to the Patent Cooperation Treaty.
- A record in this system of records may be disclosed, as a routine use, to another federal agency for purposes of National Security review (35 U.S.C. 181) and for review pursuant to the Atomic Energy Act (42 U.S.C. 218(c)).
- 7. A record from this system of records may be disclosed, as a routine use, to the Administrator, General Services, or his/her designee, during an inspection of records conducted by GSA as part of that agency's responsibility to recommend improvements in records management practices and programs, under authority of 44 U.S.C. 2904 and 2906. Such disclosure shall be made in accordance with the GSA regulations governing inspection of records for this purpose, and any other relevant (i.e., GSA or Commerce) directive. Such disclosure shall not be used to make determinations about individuals.
- 8. A record from this system of records may be disclosed, as a routine use, to the public after either publication of the application pursuant to 35 U.S.C. 122(b) or issuance of a patent pursuant to 35 U.S.C. 151. Further, a record may be disclosed, subject to the limitations of 37 CFR 1.14, as a routine use, to the public if the record was filed in an application which became abandoned or in which the proceedings were terminated and which application is referenced by either a published application, an application open to public inspections or an issued patent.
- 9. A record from this system of records may be disclosed, as a routine use, to a Federal, State, or local law enforcement agency, if the USPTO becomes aware of a violation or potential violation of law or regulation.

(12) INTERNATIONAL APPLICATION PUBLISHED UNDER THE PATENT COOPERATION TREATY (PCT)

(19) World Intellectual Property Organization International Bureau



English

(43) International Publication Date 11 May 2018 (11.05.2018)

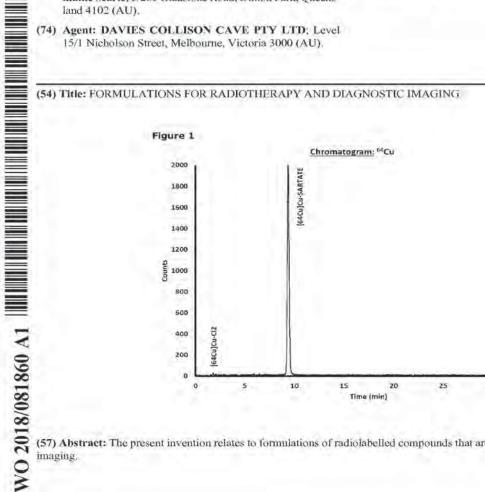
(51) International Patent Classification: A61K 51/08 (2006.01)

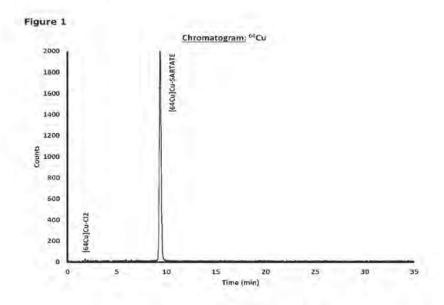
- (21) International Application Number: PCT/AU2017/051205
- (22) International Filing Date:
- 02 November 2017 (02.11.2017)
- (25) Filing Language:
- English (26) Publication Language:
- (30) Priority Data: 2016904515 04 November 2016 (04.11.2016) AU
- (71) Applicant: CLARITY PHARMACEUTICALS PTY LTD [AU/AU]; National Innovation Centre, 4 Cornwallis Street, Eveleigh, New South Wales 2015 (AU).
- (72) Inventors: HARRIS, Matthew John; 19 The Avenue, Hunters Hill, New South Wales 2110 (AU). VAN DAM, Ellen Marianne; 41/277-283 Canterbury Road, Canterbury, New South Wales 2193 (AU). JEFFERY, Charmaine Marie; 3/283 Gladstone Road, Dutton Park, Queensland 4102 (AU).
- (74) Agent: DAVIES COLLISON CAVE PTY LTD; Level 15/1 Nicholson Street, Melbourne, Victoria 3000 (AU).

(10) International Publication Number

WO 2018/081860 A1

- (81) Designated States (unless otherwise indicated, for every kind of national protection available); AE, AG, AL, AM, AO, AT, AU, AZ, BA, BB, BG, BH, BN, BR, BW, BY, BZ, CA, CH, CL, CN, CO, CR, CU, CZ, DE, DJ, DK, DM, DO, DZ, EC, EE, EG, ES, FI, GB, GD, GE, GH, GM, GT, HN, HR, HU, ID, IL, IN, IR, IS, JO, JP, KE, KG, KH, KN, KP, KR, KW, KZ, LA, LC, LK, LR, LS, LU, LY, MA, MD, ME, MG, MK, MN, MW, MX, MY, MZ, NA, NG, NI, NO, NZ, OM, PA, PE, PG, PH, PL, PT, QA, RO, RS, RU, RW, SA, SC, SD, SE, SG, SK, SL, SM, ST, SV, SY, TH, TJ, TM, TN, TR, TT, TZ, UA, UG, US, UZ, VC, VN, ZA, ZM, ZW.
- (84) Designated States (unless otherwise indicated, for every kind of regional protection available): ARIPO (BW, GH, GM, KE, LR, LS, MW, MZ, NA, RW, SD, SL, ST, SZ, TZ, UG, ZM, ZW), Eurasian (AM, AZ, BY, KG, KZ, RU, TJ, TM), European (AL, AT, BE, BG, CH, CY, CZ, DE, DK, EE, ES, FI, FR, GB, GR, HR, HU, IE, IS, IT, LT, LU, LV, MC, MK, MT, NL, NO, PL, PT, RO, RS, SE, SI, SK, SM, TR), OAPI (BF, BJ, CF, CG, CI, CM, GA, GN, GQ, GW, KM, ML, MR, NE, SN, TD, TG).





(57) Abstract: The present invention relates to formulations of radiolabelled compounds that are of use in radiotherapy and diagnostic imaging.

[Continued on next page]

Published:

- with international search report (Art. 21(3))
- before the expiration of the time limit for amending the claims and to be republished in the event of receipt of amendments (Rule 48.2(h))

Formulations for Radiotherapy and Diagnostic Imaging

Field

The present invention relates to formulations of radiolabelled compounds that are of use in radiotherapy and diagnostic imaging.

Background

Radiolabelled compounds or ligands may be used as radiopharmaceuticals in applications such as radiotherapy or diagnostic imaging. Of particular use, are radiolabelled compounds that show some propensity for selectively targeting a particular site *in vivo*, (for example, a particular receptor), and subsequently delivering the radioisotope to the desired site of action. This requires that the ligand comprises a component to complex the radioisotope and a further component to target the desired site.

One of the known problems associated with such a ligand is the premature dissociation of the radioisotope prior to the arrival of the ligand-radioisotope complex at the site of action. Not only does this reduce the efficacy of the complex, but the loss of the radioisotope to areas where radiotherapeutic effects are not intended, may result in adverse consequences.

Dissociation of the radioisotope from the ligand may occur as a result of transchelation, where the radioisotope transfers to another biological ligand *in vivo*. Again, this leads to a reduced therapeutic effect and also delivery of a radioisotope to areas where treatment is not required.

The ligand to be radiolabelled and the radiolsotope are usually stored and transported to the patient in separate containers to minimise the above problems relating to dissociation prior to administration. The ligand may be transported as a lyophilized powder at reduced temperatures in order to prolong stability of the compound. The radiolsotope can then be combined with the ligand to form the radiopharmaceutical, just prior to administration, which can serve to minimise dissociation of the radiolsotope prior to the complex reaching the site of action.

Another problem associated with radiolabelled compounds is that the use of a radioisotope may result in radiolysis, or destruction of the ligand. As a radioisotope undergoes spontaneous decay and subsequent release of radiation, this energy may be sufficient to induce cleavage of bonds and cause subsequent destruction of the ligand. In addition to the reduced efficacy of the radiopharmaceutical, release of the radioisotope also occurs, resulting in the delivery of radiation to unwanted sites.

As many radiopharmaceuticals are designed to be administered parenterally, i.e. non-orally and usually as a solution, the ligand itself must be soluble in a pharmaceutically acceptable solvent or carrier. As is known in the art, the solubility of a particular compound in any given solvent may be unpredictable. Although the solubility of a particular compound in a particular solvent may be known, the solubility of an analogue of the compound in a different solvent system may be quite different. This then presents difficulties to one seeking to develop a formulation of a compound and especially a pharmaceutically acceptable injectable formulation.

Pharmaceutical formulations typically include one or more excipients that affect the compound in some way, such as the enhancement of solubility of the compound or

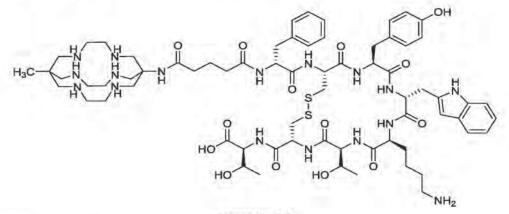
increasing stability of the compound while in solution. Alternatively, additional excipients may be used to provide other features to the formulation, such as preservatives, buffers and the like.

While many thousands of formulations of ligand-radioisotope complexes have been documented, there is no expectation that the excipients used in such formulations would provide the required solubility and bioavailability of any newly developed complex. Furthermore, one cannot expect that a particular combination of excipients would further prevent or minimise the dissociation of the radioisotope or minimise radiolysis from occurring.

Accordingly, desirable formulations of ligand-radioisotope complexes need to be tailored in order to display the requisite stability in relation to radiolysis and dissociation of the radioisotope, while also being pharmaceutically acceptable. The present invention seeks to address these problems in relation to a specific ligand complex.

Summary

In one aspect of the present invention, there is provided an aqueous formulation for parenteral administration comprising a compound of Formula (I), or a salt thereof, complexed with a Cu ion:

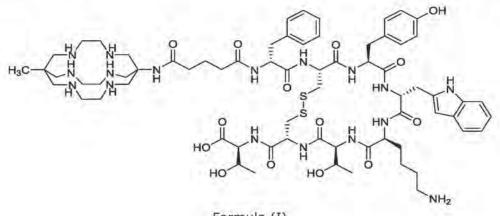


Formula (I)

the formulation further comprising:

about 7 to about 13% (v/v) ethanol; about 0.3 to about 1.2% (w/v) sodium chloride; about 0.02 to about 0.1% (w/v) gentisic acid or a salt thereof; wherein the formulation has a pH of between about 4 to about 8.

In another aspect of the present invention, there is provided an aqueous formulation for parenteral administration comprising a compound of Formula (I), or a salt thereof, complexed with a Cu ion:



Formula (I)

the formulation further comprising:

about 7 to about 13% (v/v) ethanol; about 0.3 to about 1.2% (w/v) sodium chloride; about 0.02 to about 0.1% (w/v) gentisic acid or a salt thereof; and about 1.0 to about 4.0 mg/mL L-methionine or a salt thereof;

wherein the formulation has a pH of between about 4 to about 8.

In an embodiment and in relation to the above two aspects, the compound of Formula (I) is provided as the acetate salt.

According to a further aspect of the present invention, there is provided a process for preparing an aqueous formulation comprising a compound of Formula (I) complexed with a Cu ion, the method comprising the steps of:

- i) preparing a buffering solution of an acetate salt, wherein the buffering solution further comprises ethanol and gentisic acid or a salt thereof;
- dissolving a compound of Formula (I), or a salt thereof, in the buffering solution obtained from step i);
- iii) adding a solution of a Cu ion to the solution obtained from step ii);
- iv) filtering the solution obtained from step iii) on to a stationary phase; and
- v) washing the stationary phase of step iv) with ethanol and saline;

to recover an aqueous formulation comprising a compound of Formula (I), or a salt thereof, complexed with a Cu ion.

According to a further aspect of the present invention, there is provided a process for preparing an aqueous formulation comprising a compound of Formula (I) complexed with a Cu ion, the method comprising the steps of:

- preparing a buffering solution of an acetate salt, wherein the buffering solution further comprises ethanol and gentisic acid or a salt thereof;
- ii) dissolving a compound of Formula (I), or a salt thereof, in the buffering solution obtained from step i);
- iii) adding a solution of a Cu ion to the solution obtained from step ii);
- iv) filtering the solution obtained from step iii) on to a stationary phase; and

WO 2018/081860

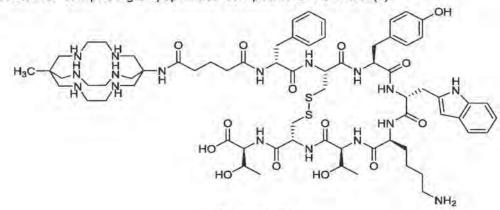
 washing the stationary phase of step iv) with ethanol and saline into a vial containing a solution of L-methionine or a salt thereof;

to recover an aqueous formulation comprising a compound of Formula (I), or a salt thereof, complexed with a Cu ion.

According to another aspect of the present invention, there is provided an aqueous formulation prepared by a process as defined in an earlier aspect.

The aqueous formulation of the present invention may also be prepared by providing certain components of the formulation as a kit of parts, where the kit comprises at least a compound of Formula (I), or a salt thereof, and the Cu ion that is intended to be complexed with the compound of Formula (I), in which the compound of Formula (I), or a salt thereof, and the Cu ion are provided separately in the kit and may be combined to form the aforementioned complex prior to administration.

Accordingly, in another aspect the present invention provides a kit for making an aqueous formulation for parenteral administration comprising a compound of Formula (I), or a salt thereof, complexed with a Cu ion, the kit comprising:



a container comprising a lyophilised compound of Formula (I)

Formula (I)

or a salt thereof;

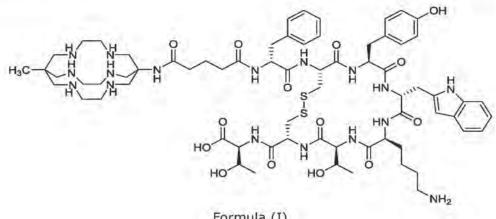
a container comprising a solution of a Cu ion; and

instructions for preparing an aqueous formulation as defined in an earlier aspect, including the addition of a buffered solution of ethanol, sodium chloride and gentisic acid, or a salt thereof.

In another aspect the present invention provides a kit for making an aqueous formulation for parenteral administration comprising a compound of Formula (I), or a salt thereof, complexed with a Cu ion, the kit comprising:

a container comprising a lyophilised compound of Formula (I)

PCT/AU2017/051205



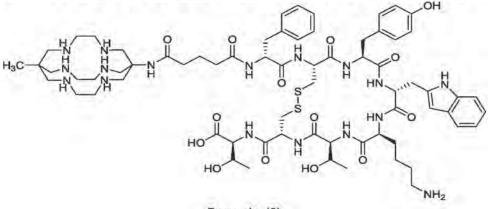
Formula (I)

or a salt thereof;

a container comprising a solution of a Cu ion; and instructions for preparing an aqueous formulation as aforementioned defined, including the addition of a buffered solution of ethanol, sodium chloride, gentisic acid or a salt thereof, and L-methionine or a salt thereof.

A further aspect of the present invention provides a kit for making an aqueous formulation as defined in an earlier aspect for parenteral administration, the kit comprising:

a container comprising a lyophilised compound of Formula (I), or a salt thereof;



Formula (I)

a container comprising a solution of a Cu ion;

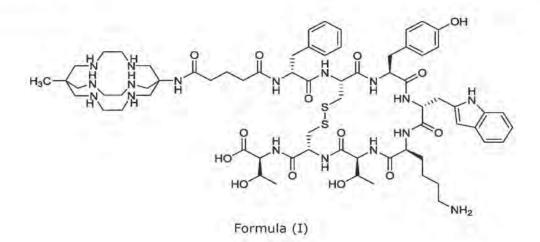
a container comprising a buffered solution of ethanol, sodium chloride and gentisic acid, or a salt thereof; and

instructions for preparing an aqueous formulation as defined in an earlier aspect.

A further aspect of the present invention provides a kit for making an aqueous formulation as aforementioned for parenteral administration, the kit comprising:

a container comprising a lyophilised compound of Formula (I), or a salt thereof;

PCT/AU2017/051205



a container comprising a solution of a Cu ion;

a container comprising a buffered solution of ethanol, sodium chloride, gentisic acid or a salt thereof, and L-methionine or a salt thereof; and

instructions for preparing an aqueous formulation as defined in an earlier aspect.

Another aspect of the present invention provides a method for radioimaging, diagnosing or treating a cancer, the method comprising administering to a subject in need thereof an aqueous formulation as defined in an earlier aspect.

Brief description of the figures

Figure 1: Area percent report, using gamma scintillation detector – High performance liquid chromatograph (HPLC) analysis of a low-dose ⁶⁴Cu-SARTATE formulation of Example 1 immediately after preparation (radiochemical yield = 606 MBq) representing 97.3% of ⁶⁴Cu detected being present as ⁶⁴Cu-SARTATE.

Figure 2: Graph of repeat HPLC analyses of low-dose ⁶⁴Cu-SARTATE formulation of Example 1 over 24 hours, using gamma scintillation detector, representing that the radiochemical purity of ⁶⁴Cu-SARTATE remains stable (> 90%) over time.

Figure 3: Area percent report, using gamma scintillation detector – HPLC analysis of a high-dose ⁶⁴Cu-SARTATE formulation of Example 2 immediately after preparation (radiochemical yield = 3500 MBq) representing 98.2% of ⁶⁴Cu detected being present as ⁶⁴Cu-SARTATE.

Figure 4: Graph of repeat HPLC analyses of high-dose ⁶⁴Cu-SARTATE formulation of Example 2 over 45 hours, using gamma scintillation detector, representing that the radiochemical purity of ⁶⁴Cu-SARTATE remains stable (>90%) over time.

Figure 5: Area percent report, using gamma scintillation detector – HPLC analysis of 67 Cu-SARTATE formulation of Example 3 immediately after preparation (radiochemical yield = 3922 MBq) representing 98.6% of 67 Cu detected being present as 67 Cu-SARTATE.

Figure 6: Graph of repeat HPLC analyses of ⁶⁷Cu-SARTATE formulation of Example 3 over 11 hours, using gamma scintillation detector, representing that the radiochemical purity of ⁶⁷Cu-SARTATE remains stable (>90%) over time.

Figure 7: Graph of repeat HPLC analyses of ⁶⁴Cu-SARTATE formulation of Example 2 over 43 hours, after incubation in fresh human serum.

Figure 8: In vitro internalization of ⁶⁴Cu-SARTATE in the SSTR2 over-expressing cell line A427-7 (closed symbols) and with an excess of Tyr³-octreotate (open symbols), for increasing periods of incubation.

Figure 9: Cell-surface binding of ⁶⁴Cu-SARTATE in the SSTR2 over-expressing cell line A427-7 (closed symbols) and with an excess of Tyr³-octreotate (open symbols), for increasing periods of incubation.

Figure 10: Comparison of the normalized uptake of 64 Cu-SARTATE in A427-7 and the A427 parental cell-line over 2 hours (p < 0.0001).

Figure 11: In vivo biodistribution of ⁶⁴Cu-SARTATE in select tissues from A427-7 tumour bearing Balb/c mice at 2 and 24 h. A blocking study was performed to confirm the specificity of ⁶⁴Cu-SARTATE for SSTR2 after 2 hours by co-injecting an excess of Tyr³-octreotate.

Figure 12: In vivo PET imaging of ⁶⁴Cu-SARTATE using small animal PET maximum intensity projection images of A427-7 tumour-bearing Balb/c mice at 2 hours and 24 hours post-injection of ⁶⁴Cu-SARTATE, with and without the co-injection of an excess of Tyr³-octreotate.

Detailed description

The present invention relates to stable formulations of a specific radioisotope-ligand complex. The present inventors have found that the formulations of a complex disclosed herein minimise dissociation of the radioisotope from the ligand and/or minimise radiolysis of the ligand arising from the radioisotope.

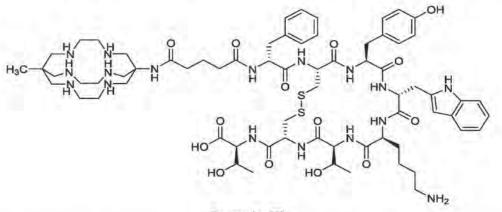
The formulations of a radioisotope-ligand complex referred to herein are stable in solution and under physiological conditions for a time. The stability of the formulation relates to the stability of the complex, where the radioisotope may undergo dissociation or the complex may undergo radiolysis. The stability of the complex can be measured by considering the radiochemical purity of the formulation. Radiochemical purity is defined as the amount of the radioisotope complexed by the sarcophagine ligand expressed as percentage of the total amount of the radioisotope present in the formulation. The radioisotope may be present in the formulation as a complex with the sarcophagine ligand, as a free radioisotope or as part of a radiolysis product.

It has previously been found that octreotate-containing ligands target somatostatin receptors, namely the type 2 (SSTR2) and type 5 (SSTR5) receptors. An example of a ligand containing octreotate is MeCOSar-octreotate, or MeCOSar-D-Phe-Cys-Tyr-D-Trp-Lys-Thr-Cys-Thr-OH, where MeCOSar is the macrocyclic sarcophagine ligand 5-[[8-amino-3,6,10,13,19-hexaazabicyclo-[6.6.6]eico-1-yl)amino]-5-oxo-pentanyl and octreotate is D-Phe-Cys-Phe-D-Trp-Lys-Thr-OH. A person skilled in the art would appreciate that

WO 2018/081860

octreotate is a cyclic octapeptide and is derived from the corresponding linear peptide by formation of a Cys-Cys disulphide bond. A person skilled in the art would also appreciate that a sarcophagine ("sar") is a nitrogen-containing hexadentate macrocyclic ligand, which is capable of complexing donor atoms, such as transition metal ions and in the context of the present invention Cu ions.

MeCOSar-octreotate (also referred to herein as "SARTATE") is also as shown in Formula (I):



Formula (I)

The compound of Formula (I) may be produced via a coupling reaction between a sarcophagine ligand and the octreotate cyclic peptide, where the macrocyclic sarcophagine and the octreotate fragments are synthesised individually prior to coupling. The sarcophagine of Formula (I) is itself derived from an amino-capped macrocyclic ligand coupled with an aliphatic carboxylate group. The synthetic route to access the compound of Formula (I), and the component sarcophagine and octreotate fragments, has been previously disclosed in *Dalton Trans.*, 2015, **43**, 1386.

The present invention also contemplates the use of pharmaceutically acceptable salts of the compound of Formula (I), as part of the claimed formulations. Examples of pharmaceutically acceptable salts of compounds of Formula (I) may include the corresponding acetate salt, sodium salt, hydrochloride salt, potassium salt, magnesium salt, calcium salt or ammonium salt. In an embodiment, the compound of Formula (I) is provided as the acetate salt.

The administrable formulations of the present invention comprise a complex of a compound of Formula (I), or a salt thereof, and a radioisotope. The radioisotope, may also be referred to as a radionuclide, and may be a metal or a metal ion. The ligand of the present specification has been found to be particularly successful in complexing copper ions, especially Cu²⁺ ions. The complex of the Formula (I), comprising a copper ion radioisotope has been previously disclosed in *Dalton Trans.*, 2015, **43**, 1386. A person skilled in the art would also appreciate that a complex of Formula (I) and a radioisotope may be achieved by contacting the compound of Formula (I), or a salt thereof, with the radioisotope that is to be complexed, such that the compound of Formula (I), or a salt thereof, is complexed with the radioisotope in a suitable solvent system (such as that specifically described herein).

Evergeen Ex. 1004 186 of 324

WO 2018/081860

In an embodiment, the ligand is complexed with a Cu ion. The copper ion may be radioactive, and thus a radionuclide or radioisotope of copper. In an embodiment, the ligand is complexed with ⁶⁰Cu. In another embodiment, the ligand is complexed with ⁶¹Cu. In another embodiment, the ligand is complexed with ⁶⁴Cu. In another embodiment, the ligand is complexed with ⁶⁴Cu. In another embodiment, the ligand is complexed with ⁶⁴Cu. In another embodiment, the ligand is complexed with ⁶⁴Cu. In another embodiment, the ligand is complexed with ⁶⁴Cu. In another preferred embodiment, the ligand is complexed with ⁶⁴Cu. In another preferred embodiment, the ligand is complexed with ⁶⁴Cu.

The formulations of the present invention comprise ethanol as a component. The ethanol used in the formulation may be anhydrous ethanol. Alternatively, the ethanol used in the formulation may not have been subject to drying processes and may be hydrated. The ethanol is preferably pharmaceutical grade ethanol. The ethanol present in the formulation may further assist in preventing radiolysis of the radiolabelled complex of Formula (I).

In an embodiment, ethanol is present in the formulation in an amount of about 7% to about 13% (v/v). In an embodiment, ethanol is present in the formulation in an amount of about 7% (v/v). In another embodiment, ethanol is present in the formulation in an amount of about 8% (v/v). In another embodiment, ethanol is present in the formulation in an amount of about 9% (v/v). In another embodiment, ethanol is present in the formulation in an amount of about 9% (v/v). In another embodiment, ethanol is present in the formulation in an amount of about 10% (v/v). In another embodiment, ethanol is present in the formulation in an amount of about 10% (v/v). In another embodiment, ethanol is present in the formulation in an amount of about 11% (v/v). In another embodiment, ethanol is present in the formulation in an amount of about 12% (v/v). In another embodiment, ethanol is present in the formulation in an amount of about 12% (v/v). In another embodiment, ethanol is present in the formulation in an amount of about 12% (v/v). In another embodiment, ethanol is present in the formulation in an amount of about 12% (v/v). In another embodiment, ethanol is present in the formulation in an amount of about 13% (v/v). In a preferred embodiment, ethanol is present in the formulation in an amount of about 10% (v/v). In other embodiments, the present invention also contemplates ethanol in ranges between the aforementioned amounts.

The formulations of the present invention also comprise sodium chloride as a component. The sodium chloride in the formulations of the present invention may be provided as a saline solution. A saline solution is defined as an aqueous solution of sodium chloride. For example, normal saline is defined as an aqueous solution of sodium chloride at a concentration of 0.9% (w/v). In an embodiment of the present invention, the sodium chloride of a formulation is provided by a saline solution.

In an embodiment, sodium chloride is present in the formulation in an amount of about 0.6% to 1.2% (w/v). In an embodiment, sodium chloride is present in an amount of about 0.6% (w/v). In another embodiment, sodium chloride is present in an amount of about 0.7% (w/v). In another embodiment, sodium chloride is present in an amount of about 0.8% (w/v). In another embodiment, sodium chloride is present in an amount of about 0.8% (w/v). In another embodiment, sodium chloride is present in an amount of about 0.9% (w/v). In another embodiment, sodium chloride is present in an amount of about 0.9% (w/v). In another embodiment, sodium chloride is present in an amount of about 1.0% (w/v). In another embodiment, sodium chloride is present in an amount of about 1.1% (w/v). In another embodiment, sodium chloride is present in an amount of about 1.2% (w/v). In another embodiment, sodium chloride is present in an amount of about 1.2% (w/v). In another embodiment, sodium chloride is present in an amount of about 1.2% (w/v). In another embodiment, sodium chloride is present in an amount of about 1.2% (w/v). In another embodiment, sodium chloride is present in an amount of about 1.2% (w/v). In a preferred embodiment, sodium chloride is present in the formulation in an amount of about 0.9% (w/v). In other embodiments, the present invention also contemplates sodium chloride in ranges between the aforementioned amounts.

The formulations of the present invention comprise gentisic acid, or pharmaceutically acceptable salts and/or hydrates thereof, as a component. Gentisic acid is also known as 2,5-dihydroxybenzoic acid, 5-hydroxysalicylic acid or hydroquinonecarboxylic acid. Salts of gentisic acid may include the sodium salt and the sodium salt hydrate. Any reference to gentisic acid may include a reference to salts thereof, where relevant. It has been identified

by the present inventors that the gentisic acid, or salt thereof, within the present formulations assists in preventing or minimising radiolysis of the radiolabelled complex of Formula (I).

In an embodiment, gentisic acid, or a salt thereof, is present in the formulation in an amount of about 0.02% to about 0.1% (w/v). In an embodiment, gentisic acid, or a salt thereof, is present in the formulation in an amount of about 0.02% (w/v). In another embodiment, gentisic acid, or a salt thereof, is present in the formulation in an amount of about 0.025% (w/v). In another embodiment, gentisic acid, or a salt thereof, is present in the formulation in an amount of about 0.03% (w/v). In another embodiment, gentisic acid, or a salt thereof, is present in the formulation in an amount of about 0.035% (w/v). In another embodiment, gentisic acid, or a salt thereof, is present in the formulation in an amount of about 0.04% (w/v). In another embodiment, gentisic acid, or a salt thereof, is present in the formulation in an amount of about 0.045% (w/v). In another embodiment, gentisic acid, or a salt thereof, is present in the formulation in an amount of about 0.05% (w/v). In another embodiment, gentisic acid, or a salt thereof, is present in the formulation in an amount of about 0.055% (w/v). In another embodiment, gentisic acid, or a salt thereof, is present in the formulation in an amount of about 0.6% (w/v). In another embodiment, gentisic acid, or a salt thereof, is present in the formulation in an amount of about 0.065% (w/v). In another embodiment, gentisic acid, or a salt thereof, is present in the formulation in an amount of about 0.07% (w/v). In another embodiment, gentisic acid, or a salt thereof, is present in the formulation in an amount of about 0.075% (w/v). In another embodiment, gentisic acid, or a salt thereof, is present in the formulation in an amount of about 0.08% (w/v).). In another embodiment, gentisic acid, or a salt thereof, is present in the formulation in an amount of about 0.085% (w/v). In another embodiment, gentisic acid, or a salt thereof, is present in the formulation in an amount of about 0.09% (w/v). In another embodiment, gentisic acid, or a salt thereof, is present in the formulation in an amount of about 0.095% (w/v). In another embodiment, gentisic acid, or a salt thereof, is present in the formulation in an amount of about 0.1% (w/v). In other embodiments, the present invention also contemplates gentisic acid, or a salt thereof, in ranges between the aforementioned amounts. In a preferred embodiment, gentisic acid, or a salt thereof, is present in the formulation in an amount of not more than 0.056% (w/v).

The formulations of the present invention have a pH of about 4 to about 8. A person skilled in the art would understand that the pH of the formulation is an inherent characteristic of the formulation, attributed to the combination of the compound of Formula (I) or a complex thereof, and the remaining excipients of the formulation. The present inventors have found that this pH range provides for optimal radiolabelling efficiency.

In an embodiment, the pH of the formulation is from about 4 to about 8. In an embodiment, the pH of the formulation is about 4. In another embodiment, the pH of the formulation is about 4.5. In another embodiment, the pH of the formulation is about 5.0. In an embodiment, the pH of the formulation is about 5.6. In another embodiment, the pH of the formulation is about 5.7. In another embodiment, the pH of the formulation is about 5.7. In another embodiment, the pH of the formulation is about 5.7. In another embodiment, the pH of the formulation is about 5.8. In another embodiment, the pH of the formulation is about 5.8. In another embodiment, the pH of the formulation is about 5.9. In another embodiment, the pH of the formulation is about 6.0. In another embodiment, the pH of the formulation is about 6.1. In another embodiment, the pH of the formulation is about 6.1. In another embodiment, the pH of the formulation is about 6.2. In another embodiment, the pH of the formulation is about 6.4. In another embodiment, the pH of the formulation is about 6.4. In another embodiment, the pH of the formulation is about 6.4. In another embodiment, the pH of the formulation is about 6.4. In another embodiment, the pH of the formulation is about 6.4. In another embodiment, the pH of the formulation is about 6.4. In another embodiment, the pH of the formulation is about 6.4. In another embodiment, the pH of the formulation is about 6.4. In another embodiment, the pH of the formulation is about 6.4. In another embodiment, the pH of the formulation is about 6.4. In another embodiment, the pH of the formulation is about 6.4. In another embodiment, the pH of the formulation is about 6.4. In another embodiment, the pH of the formulation is about 6.4. In another embodiment, the pH of the formulation is about 6.5. In another embodiment, the

pH of the formulation is about 7.0. In another embodiment, the pH of the formulation is about 7.5. In another embodiment, the pH of the formulation is about 8.0. In a preferred embodiment, the pH of the formulation is about 6.0.

In a preferred embodiment, the aqueous formulation of the present invention comprises a compound of Formula (I), or a salt thereof, complexed with a Cu ion, about 10% (v/v) ethanol, about 0.9% (w/v) sodium chloride and about 0.06% gentisic acid, or a salt thereof, wherein the formulation has a pH of about 6.0. In an embodiment, the aqueous formulation of the present invention comprises a compound of Formula (I), or a salt thereof, complexed with a Cu ion, about 10% (v/v) ethanol, about 0.9% (w/v) sodium chloride, not more than 0.056% gentisic acid, or a salt thereof, wherein the formulation has a pH of about 0.9% (w/v) sodium chloride, not more than 0.056% gentisic acid, or a salt thereof, wherein the formulation has a pH of about 6.0. In a further embodiment, the aqueous formulation of the present invention comprises a compound of Formula (I), or a salt thereof, complexed with a Cu ion, about 10% (v/v) ethanol, about 0.9% (w/v) sodium chloride and 0.056% gentisic acid, or a salt thereof, wherein the formulation has a pH of about 10% (v/v) ethanol, about 0.9% (w/v) sodium chloride and 0.056% gentisic acid, or a salt thereof, wherein the formula (I), or a salt thereof, complexed with a Cu ion, about 10% (v/v) ethanol, about 0.9% (w/v) sodium chloride and 0.056% gentisic acid, or a salt thereof, wherein the formulation has a pH of about 6.0. One skilled in the art would appreciate that the amount of the Formula (I)-Cu ion complex present in the aqueous formulation can be modified to suit varying needs.

In an embodiment, the aqueous formulation of the present invention comprises a compound of Formula (I), or a salt thereof, complexed with a ⁶⁴Cu ion, about 10% ethanol, about 0.9% (w/v) sodium chloride and about 0.06% gentisic acid, or a salt thereof, wherein the formulation has a pH of about 6.0. In an embodiment, the aqueous formulation of the present invention comprises a compound of Formula (I), or a salt thereof, complexed with a ⁶⁴Cu ion, about 10% ethanol, about 0.9% (w/v) sodium chloride and not more than 0.056% gentisic acid, or a salt thereof, wherein the formulation has a pH of about 0.9% (w/v) sodium chloride and not more than 0.056% gentisic acid, or a salt thereof, wherein the formulation has a pH of about 6.0. In a further embodiment, the aqueous formulation of the present invention comprises a compound of Formula (I), or a salt thereof, complexed with a ⁶⁴Cu ion, about 10% (v/v) ethanol, about 0.9% (w/v) sodium chloride and 0.056% gentisic acid, or a salt thereof, wherein the formulation about 10% (v/v) ethanol, about 0.9% (w/v) sodium chloride and 0.056% gentisic acid, or a salt thereof, wherein the formulation about 10% (v/v) ethanol, about 0.9% (w/v) sodium chloride and 0.056% gentisic acid, or a salt thereof, wherein the formulation has a pH of about 6.0.

In an embodiment, the aqueous formulation of the present invention comprises a compound of Formula (I), or a salt thereof, complexed with a 67 Cu ion, about 10% ethanol, about 0.9% (w/v) sodium chloride and about 0.06% gentisic acid, or a salt thereof, wherein the formulation has a pH of about 6.0. In an embodiment, the aqueous formulation of the present invention comprises a compound of Formula (I), or a salt thereof, complexed with a 67 Cu ion, about 10% ethanol, about 0.9% (w/v) sodium chloride and not more than 0.056% gentisic acid, or a salt thereof, wherein the formulation has a pH of about 0.9% (w/v) sodium chloride and not more than 0.056% gentisic acid, or a salt thereof, wherein the formulation has a pH of about 6.0. In a further embodiment, the aqueous formulation of the present invention comprises a compound of Formula (I), or a salt thereof, complexed with a 67 Cu ion, about 10% (v/v) ethanol, about 0.9% (w/v) sodium chloride and 0.056% gentisic acid, or a salt thereof, wherein the formulation about 10% (v/v) ethanol, about 0.9% (w/v) sodium chloride and 0.056% gentisic acid, or a salt thereof, wherein the formula in a formula (I), or a salt thereof, complexed with a 67 Cu ion, about 10% (v/v) ethanol, about 0.9% (w/v) sodium chloride and 0.056% gentisic acid, or a salt thereof, wherein the formulation has a pH of about 6.0.

In an embodiment, the aqueous formulation of the present invention comprises a compound of Formula (I) as the acetate salt, complexed with a ⁶⁴Cu ion, about 10% ethanol, about 0.9% (w/v) sodium chloride and about 0.06% gentisic acid, or a salt thereof, wherein the formulation has a pH of about 6.0. In another embodiment, the aqueous formulation of the present invention comprises a compound of Formula (I) as the acetate salt, complexed with a ⁶⁴Cu ion, about 10% ethanol, about 0.9% (w/v) sodium chloride and about 0.056% gentisic acid, or a salt thereof, wherein the formulation has a pH of about 10% ethanol, about 0.9% (w/v) sodium chloride and about 0.056% gentisic acid, or a salt thereof, wherein the formulation has a pH of about 6.0. In another embodiment, the aqueous formulation of the present invention comprises a compound of the present invention compresent invention compris

WO 2018/081860

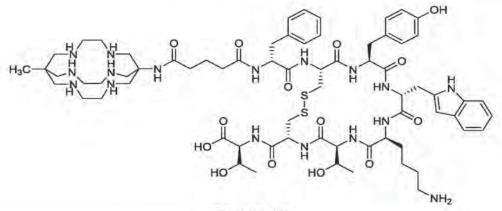
Formula (I) as the acetate, salt, complexed with a 64 Cu ion, about 10% ethanol, about 0.9% (w/v) sodium chloride and not more than 0.056% gentisic acid, or a salt thereof, wherein the formulation has a pH of about 6.0.

In an embodiment, the aqueous formulation of the present invention comprises a compound of Formula (I) as the acetate salt, complexed with a 67 Cu ion, about 10% ethanol, about 0.9% (w/v) sodium chloride and about 0.06% gentisic acid, or a salt thereof, wherein the formulation has a pH of about 6.0. In another embodiment, the aqueous formulation of the present invention comprises a compound of Formula (I) as the acetate salt, complexed with a 67 Cu ion, about 10% ethanol, about 0.9% (w/v) sodium chloride and about 0.056% gentisic acid, or a salt thereof, wherein the formulation has a pH of about 10% ethanol, about 0.9% (w/v) sodium chloride and about 0.056% gentisic acid, or a salt thereof, wherein the formulation has a pH of about 6.0. In another embodiment, the aqueous formulation of the present invention comprises a compound of Formula (I) as the acetate, solt, complexed with a 67 Cu ion, about 10% ethanol, about 0.9% (w/v) sodium chloride and not more than 0.056% gentisic acid, or a salt thereof, wherein the formulation about 10% ethanol, about 0.9% (w/v) sodium chloride and not more than 0.056% gentisic acid, or a salt thereof, wherein the formulation acid, or a salt thereof, wherein the formulation about 10% ethanol, about 0.9% (w/v) sodium chloride and not more than 0.056% gentisic acid, or a salt thereof, wherein the formulation has a pH of about 6.0.

The aqueous formulation of the present invention may also comprise an acetate salt as a buffering salt. The acetate salt may be ammonium acetate or sodium acetate.

The present inventors have also found that the formulation may be further stabilised with the addition of L-methionine, or a salt thereof. The addition of L-methionine to a formulation comprising a compound of Formula (I), ethanol, sodium chloride and gentisic acid or a salt thereof, further enhances the stability of the formulation by preventing or minimising radiolysis of a radiolabelled complex of Formula (I). The present inventors have also found that the addition of L-methionine to a formulation comprising a compound of Formula (I) and a Cu ion allows for a formulation with a higher starting radioactivity to be obtained, where the Cu ion is a radioisotope of Cu.

Accordingly, the present invention also provides an aqueous formulation for parenteral administration comprising a compound of Formula (I), or a salt thereof, complexed with a Cu ion:



Formula (I)

the formulation further comprising:

about 7 to about 13% (v/v) ethanol;

about 0.3 to about 1.2% (w/v) sodium chloride; about 0.02 to about 0.1% (w/v) gentisic acid or a salt thereof; and about 1 to about 4 mg/mL L-methionine or a salt thereof;

wherein the formulation has a pH of between about 4 to about 8.

In an embodiment, L-methionine, or a salt thereof, is present in the formulation in an amount of about 1 mg/mL to about 4 mg/mL. In an embodiment, L-methionine, or a salt thereof, is present in the formulation in an amount of about 1.0 mg/mL. In another embodiment, L-methionine, or a salt thereof, is present in the formulation in an amount of about 1.5 mg/mL. In another embodiment, L-methionine, or a salt thereof, is present in the formulation in an amount of about 1.5 mg/mL. In another embodiment, L-methionine, or a salt thereof, is present in the formulation in an amount of about 2.0 mg/mL. In another embodiment, L-methionine, or a salt thereof, is present in the formulation in an amount of about 2.0 mg/mL. In another embodiment, L-methionine, or a salt thereof, is present in the formulation in an amount of about 3.0 mg/mL. In another embodiment, L-methionine, or a salt thereof, is present in the formulation in an amount of about 3.0 mg/mL. In another embodiment, L-methionine, or a salt thereof, is present in the formulation in an amount of about 3.0 mg/mL. In another embodiment, L-methionine, or a salt thereof, is present in the formulation in an amount of about 3.0 mg/mL. In another embodiment, L-methionine, or a salt thereof, is present in the formulation in an amount of about 3.0 mg/mL. In another embodiment, L-methionine, or a salt thereof, is present in the formulation in an amount of about 3.0 mg/mL. In another embodiment, L-methionine, or a salt thereof, is present in the formulation in an amount of about 4.0 mg/mL.

In a further embodiment, the aqueous formulation of the present invention comprises a compound of Formula (I), or a salt thereof, complexed with a Cu ion, about 10% (v/v) ethanol, about 0.9% (w/v) sodium chloride, about 0.06% gentisic acid, or a salt thereof, and about 2.5 mg/mL L-methionine, or a salt thereof, wherein the formulation has a pH of about 6.0. In another embodiment, the aqueous formulation of the present invention comprises a compound of Formula (I), or a salt thereof, complexed with a Cu ion, about 10% (v/v) ethanol, about 0.9% (w/v) sodium chloride, not more than 0.056% gentisic acid, or a salt thereof, and about 2.5 mg/mL L-methionine, or a salt thereof, wherein the formulation has a pH of about 0.9% (w/v) sodium chloride, not more than 0.056% gentisic acid, or a salt thereof, and about 2.5 mg/mL L-methionine, or a salt thereof, wherein the formulation has a pH of about 6.0. In a further embodiment, the aqueous formulation of the present invention comprises a compound of Formula (I), or a salt thereof, complexed with a Cu ion, about 10% (v/v) ethanol, about 0.9% (w/v) sodium chloride, not more than 0.056% gentisic acid, or a salt thereof, and about 2.5 mg/mL L-methionine, or a salt thereof, wherein the formulation has a pH of about 6.0. In a further embodiment, the aqueous formulation of the present invention comprises a compound of Formula (I), or a salt thereof, complexed with a Cu ion, about 10% (v/v) ethanol, about 0.9% (w/v) sodium chloride, 0.056% gentisic acid, or a salt thereof, and about 2.5 mg/mL L-methionine, or a salt thereof, wherein the formulation has a pH of about 6.0. One skilled in the art would appreciate that the amount of the Formula (I)-Cu ion complex present in the aqueous formulation can be modified to suit varying needs.

In a further embodiment, the aqueous formulation of the present invention comprises a compound of Formula (I), or a salt thereof, complexed with a ⁶⁴Cu ion, about 10% (v/v) ethanol, about 0.9% (w/v) sodium chloride, about 0.06% gentisic acid, or a salt thereof, and about 2.5 mg/mL L-methionine, or a salt thereof, wherein the formulation has a pH of about 6.0. In an embodiment, the aqueous formulation of the present invention comprises a compound of Formula (I), or a salt thereof, complexed with a ⁶⁴Cu ion, about 10% (v/v) ethanol, not more than 0.9% (w/v) sodium chloride, not more than 0.056% gentisic acid, or a salt thereof, and about 2.5 mg/mL L-methionine, or a salt thereof, wherein the formulation of the present invention comprises a compound of Formula (I), or a solit thereof, complexed with a ⁶⁴Cu ion, about 10% (v/v) ethanol, not more than 0.9% (w/v) sodium chloride, not more than 0.056% gentisic acid, or a salt thereof, and about 2.5 mg/mL L-methionine, or a salt thereof, wherein the formulation has a pH of about 6.0. In a further embodiment, the aqueous formulation of the present invention comprises a compound of Formula (I), or a salt thereof, complexed with a ⁶⁴Cu ion, about 10% (v/v) ethanol, about 0.9% (w/v) sodium chloride, about 0.056% gentisic acid, or a salt thereof, and about 2.5 mg/mL L-methionine, or a salt thereof, complexed with a ⁶⁴Cu ion, about 10% (v/v) ethanol, about 0.9% (w/v) sodium chloride, about 0.056% gentisic acid, or a salt thereof, and about 2.5 mg/mL L-methionine, or a salt thereof, wherein the formulation has a pH of about 6.0.

In a further embodiment, the aqueous formulation of the present invention comprises a compound of Formula (I), or a salt thereof, complexed with a 67 Cu ion, about 10% (v/v)

ethanol, about 0.9% (w/v) sodium chloride, about 0.06% gentisic acid, or a salt thereof, and about 2.5 mg/mL L-methionine, or a salt thereof, wherein the formulation has a pH of about 6.0. In an embodiment, the aqueous formulation of the present invention comprises a compound of Formula (I), or a salt thereof, complexed with a 67 Cu ion, about 10% (v/v) ethanol, not more than 0.9% (w/v) sodium chloride, not more than 0.056% gentisic acid, or a salt thereof, and about 2.5 mg/mL L-methionine, or a salt thereof, wherein the formulation has a pH of about 6.0. In a further embodiment, the aqueous formulation of the present invention comprises a compound of Formula (I), or a salt thereof, wherein the formulation has a pH of about 6.0. In a further embodiment, the aqueous formulation of the present invention comprises a compound of Formula (I), or a salt thereof, complexed with a 67 Cu ion, about 10% (v/v) ethanol, about 0.9% (w/v) sodium chloride, about 0.056% gentisic acid, or a salt thereof, and about 2.5 mg/mL L-methionine, or a salt thereof, wherein the formulation has a pH of about 6.0. In a further embodiment, the aqueous formulation of the present invention comprises a compound of Formula (I), or a salt thereof, wherein the formulation has a pH of about 6.0. In a further embodiment, the aqueous formulation of the present invention comprises a compound of Formula (I), or a salt thereof, wherein the formulation has a pH of about 6.0. In a further embodiment, the aqueous formulation of the present invention comprises a compound of Formula (I), or a salt thereof, complexed with a 67 Cu ion, about 10% (v/v) ethanol, about 0.9% (w/v) sodium chloride, about 0.056% gentisic acid, or a salt thereof, and about 2.5 mg/mL L-methionine, or a salt thereof, about 0.056% gentisic acid, or a salt thereof, and about 2.5 mg/mL L-methionine, or a salt thereof, wherein the formulation has a pH of about 6.0.

In a further embodiment, the aqueous formulation of the present invention comprises a compound of Formula (I) as the acetate salt, complexed with a ⁶⁴Cu ion, about 10% (v/v) ethanol, about 0.9% (w/v) sodium chloride, about 0.06% gentisic acid, or a salt thereof, and about 2.5 mg/mL L-methionine, or a salt thereof, wherein the formulation has a pH of about 6.0. In another embodiment, the aqueous formulation of the present invention comprises a compound of Formula (I) as the acetate salt, complexed with a ⁶⁴Cu ion, about 10% (v/v) ethanol, about 0.9% (w/v) sodium chloride, about 0.056% gentisic acid, or a salt thereof, and about 2.5 mg/mL L-methionine, or a salt thereof, wherein the formulation has a pH of about 6.0. In another embodiment, the aqueous formulation of the present invention has a pH of about 2.5 mg/mL L-methionine, or a salt thereof, wherein the formulation has a pH of about 6.0. In another embodiment, the aqueous formulation of the present invention comprises a compound of Formula (I) as the acetate, solt, complexed with a ⁶⁴Cu ion, about 10% ethanol, about 0.9% (w/v) sodium chloride, not more than 0.056% gentisic acid, or a salt invention comprises a compound of Formula (I) as the acetate, salt, complexed with a ⁶⁴Cu ion, about 10% ethanol, about 0.9% (w/v) sodium chloride, not more than 0.056% gentisic acid, or a salt thereof, and about 2.5 mg/mL L-methionine, or a salt thereof, wherein the formulation has a pH of about 10% ethanol, about 0.9% (w/v) sodium chloride, not more than 0.056% gentisic acid, or a salt thereof, and about 2.5 mg/mL L-methionine, or a salt thereof, wherein the formulation has a pH of about 6.0.

In a further embodiment, the aqueous formulation of the present invention comprises a compound of Formula (I) as the acetate salt, complexed with a ⁶⁷Cu ion, about 10% (v/v) ethanol, about 0.9% (w/v) sodium chloride, about 0.06% gentisic acid, or a salt thereof, and about 2.5 mg/mL L-methionine, or a salt thereof, wherein the formulation has a pH of about 6.0. In another embodiment, the aqueous formulation of the present invention comprises a compound of Formula (I) as the acetate salt, complexed with a ⁶⁷Cu ion, about 10% (v/v) ethanol, about 0.9% (w/v) sodium chloride, about 0.056% gentisic acid, or a salt thereof, and about 2.5 mg/mL L-methionine, or a salt thereof, wherein the formulation has a pH of about 0.9% (w/v) sodium chloride, about 0.056% gentisic acid, or a salt thereof, and about 2.5 mg/mL L-methionine, or a salt thereof, wherein the formulation has a pH of about 6.0. In another embodiment, the aqueous formulation of the present invention comprises a compound of Formula (I) as the acetate, solt, complexed with a ⁶⁷Cu ion, about 10% ethanol, about 0.9% (w/v) sodium chloride, not more than 0.056% gentisic acid, or a salt invention comprises a compound of Formula (I) as the acetate, salt, complexed with a ⁶⁷Cu ion, about 10% ethanol, about 0.9% (w/v) sodium chloride, not more than 0.056% gentisic acid, or a salt derive of, and about 2.5 mg/mL L-methionine, or a salt thereof, wherein the formulation has a pH of about 10% ethanol, about 0.9% (w/v) sodium chloride, not more than 0.056% gentisic acid, or a salt thereof, and about 2.5 mg/mL L-methionine, or a salt thereof, wherein the formulation the formulation has a pH of about 6.0.

According to the present invention, a formulation of a complex of ⁶⁴Cu and a compound of Formula (I) may have a radiochemical purity of at least about 90% for a time of at least 45 hours. This means that at least about 90% of the ⁶⁴Cu radioisotope present in the formulation is complexed with the compound of Formula (I), or a salt thereof, for at least 45 hours after preparation of the formulation. Where the ⁶⁴Cu radioisotope present in the

WO 2018/081860

formulation is not complexed with the compound of Formula (I), or a salt thereof, the ⁶⁴Cu radioisotope may be present as a free ⁶⁴Cu ion, or as part of a radiolysis product.

In an embodiment, the radiochemical purity of a formulation of the present invention comprising a complex of ⁶⁴Cu and a compound of Formula (I), or a salt thereof is about 90% at a time of about 45 hours after preparation of the formulation. In another embodiment, the radiochemical purity of a formulation of the present invention comprising a complex of ⁶⁴Cu and a compound of Formula (I), or a salt thereof is about 91% at a time of about 45 hours after preparation. In another embodiment, the radiochemical purity of a formula (I), or a salt thereof is about 91% at a time of about 45 hours after preparation of the formulation. In another embodiment, the radiochemical purity of a formulation of the present invention comprising a complex of ⁶⁴Cu and a compound of Formula (I), or a salt thereof is about 92% at a time of about 45 hours after preparation of the formulation.

In another embodiment, the radiochemical purity of a formulation of the present invention comprising a complex of ⁶⁴Cu and a compound of Formula (I), or a salt thereof is about 93% at a time of about 45 hours after preparation of the formulation. In another embodiment, the radiochemical purity of a formulation of the present invention comprising a complex of ⁶⁴Cu and a compound of Formula (I), or a salt thereof is about 94% at a time of about 45 hours after preparation of the formulation. In another embodiment, the radiochemical purity of a formulation of the present invention comprising a complex of 64Cu and a compound of Formula (I), or a salt thereof is about 95% at a time of about 45 hours after preparation of the formulation. In another embodiment, the radiochemical purity of a formulation of the present invention comprising a complex of ⁶⁴Cu and a compound of Formula (I), or a salt thereof is about 96% at a time of about 45 hours after preparation of the formulation. In another embodiment, the radiochemical purity of a formulation of the present invention comprising a complex of ⁶⁴Cu and a compound of Formula (I), or a salt thereof is about 97% at a time of about 45 hours after preparation of the formulation. In another embodiment, the radiochemical purity of a formulation of the present invention comprising a complex of ⁶⁴Cu and a compound of Formula (I), or a salt thereof is about 98% at a time of about 45 hours after preparation of the formulation. In another embodiment, the radiochemical purity of a formulation of the present invention comprising a complex of ⁶⁴Cu and a compound of Formula (I), or a salt thereof is about 99% at a time of about 45 hours after preparation of the formulation.

In an embodiment, the radiochemical purity of a formulation of the present invention comprising a complex of ⁶⁴Cu and a compound of Formula (I), or a salt thereof is about 99% immediately after preparation of the formulation. In another embodiment, the radiochemical purity of a formulation of the present invention comprising a complex of ⁶⁴Cu and a compound of Formula (I), or a salt thereof is about 99% after about 1 h after preparation of the formulation. In another embodiment, the radiochemical purity of a formulation of the present invention comprising a complex of 64Cu and a compound of Formula (I), or a salt thereof is about 99% after about 3 h after preparation of the formulation. In another embodiment, the radiochemical purity of a formulation of the present invention comprising a complex of ⁶⁴Cu and a compound of Formula (I), or a salt thereof is about 99% after about 6 h after preparation of the formulation. In another embodiment, the radiochemical purity of a formulation of the present invention comprising a complex of ⁶⁴Cu and a compound of Formula (I), or a salt thereof is about 99% after about 9 h after preparation of the formulation. In another embodiment, the radiochemical purity of a formulation of the present invention comprising a complex of ⁶⁴Cu and a compound of Formula (I), or a salt thereof is about 99% after about 12 h after preparation of the formulation. In another

WO 2018/081860

embodiment, the radiochemical purity of a formulation of the present invention comprising a complex of ⁶⁴Cu and a compound of Formula (I), or a salt thereof is about 99% after about 15 h after preparation of the formulation. In another embodiment, the radiochemical purity of a formulation of the present invention comprising a complex of ⁶⁴Cu and a compound of Formula (I), or a salt thereof is about 99% after about 18 h after preparation of the formulation. In another embodiment, the radiochemical purity of a formulation. In another embodiment, the radiochemical purity of a formulation of the present invention comprising a complex of ⁶⁴Cu and a compound of the present invention comprising a complex of ⁶⁴Cu and a compound of Formula (I), or a salt thereof is about 21 h after preparation of the formulation. In another embodiment, the radiochemical purity of a formulation. In another embodiment, the radiochemical purity of a formula (I), or a salt thereof is about 99% after about 21 h after preparation of the formulation. In another embodiment, the radiochemical purity of a formulation of the present invention comprising a complex of ⁶⁴Cu and a compound of Formula (I), or a salt thereof is about 99% after about 21 h after preparation of the present invention comprising a complex of ⁶⁴Cu and a compound of Formula (I), or a salt thereof is about 99% after about 24 h after preparation of the formulation.

According to the present invention, a formulation of a complex of ${}^{67}Cu$ and a compound of Formula (I) may also have a radiochemical purity of at least 90% for a time of at least 11 hours. This means that at least about 90% of the ${}^{67}Cu$ radioisotope present in the formulation is complexed with the compound of Formula (I), or a salt thereof, for at least 11 hours after preparation of the formulation. Where the ${}^{67}Cu$ radioisotope present in the formulation is not complexed with the compound of Formula (I), or a salt thereof, the ${}^{67}Cu$ radioisotope present in the formulation is not complexed with the compound of Formula (I), or a salt thereof, the ${}^{67}Cu$ radioisotope may be present as a free ${}^{67}Cu$ ion, or as part of a radiolysis product.

In an embodiment, the radiochemical purity of a formulation of the present invention comprising a complex of ⁶⁷Cu and a compound of Formula (I), or a salt thereof is about 90% at a time of about 11 hours after preparation of the formulation. In another embodiment, the radiochemical purity of a formulation of the present invention comprising a complex of ⁶⁷Cu and a compound of Formula (I), or a salt thereof is about 91% at a time of about 11 hours after preparation of the formulation. In another embodiment, the radiochemical purity of a formulation of the present invention comprising a complex of ⁶⁷Cu and a compound of Formula (I), or a salt thereof is about 92% at a time of about 11 hours after preparation of the formulation. In another embodiment, the radiochemical purity of a formulation of the present invention comprising a complex of 67Cu and a compound of Formula (I), or a salt thereof is about 93% at a time of about 11 hours after preparation of the formulation. In another embodiment, the radiochemical purity of a formulation of the present invention comprising a complex of ⁶⁷Cu and a compound of Formula (I), or a salt thereof is about 94% at a time of about 11 hours after preparation of the formulation. In another embodiment, the radiochemical purity of a formulation of the present invention comprising a complex of ⁶⁷Cu and a compound of Formula (I), or a salt thereof is about 95% at a time of about 11 hours after preparation of the formulation. In another embodiment, the radiochemical purity of a formulation of the present invention comprising a complex of ⁶⁷Cu and a compound of Formula (I), or a salt thereof is about 96% at a time of about 11 hours after preparation of the formulation. In another embodiment, the radiochemical purity of a formulation of the present invention comprising a complex of ⁶⁷Cu and a compound of Formula (I), or a salt thereof is about 97% at a time of about 11 hours after preparation of the formulation. In another embodiment, the radiochemical purity of a formulation of the present invention comprising a complex of ⁶⁷Cu and a compound of Formula (I), or a salt thereof is about 98% at a time of about 11 hours after preparation of the formulation. In another embodiment, the radiochemical purity of a formulation of the present invention comprising a complex of ⁶⁷Cu and a compound of Formula (I), or a salt thereof is about 99% at a time of about 11 hours after preparation of the formulation.

In an embodiment, the radiochemical purity of a formulation of the present invention comprising a complex of ⁶⁷Cu and a compound of Formula (I), or a salt thereof is about 99% immediately after preparation of the formulation. In another embodiment, the radiochemical purity of a formulation of the present invention comprising a complex of ⁶⁷Cu and a compound of Formula (I), or a salt thereof is about 99% after about 1 h after preparation of the formulation. In another embodiment, the radiochemical purity of a formulation of the present invention comprising a complex of ⁶⁷Cu and a compound of Formula (I), or a salt thereof is about 99% after about 3 h after preparation of the formulation. In another embodiment, the radiochemical purity of a formulation of the present invention comprising a complex of ⁶⁷Cu and a compound of Formula (I), or a salt thereof is about 99% after about 6 h after preparation of the formulation. In another embodiment, the radiochemical purity of a formulation of the present invention comprising a complex of ⁶⁷Cu and a compound of Formula (I), or a salt thereof is about 99% after about 9 h after preparation of the formulation. In another embodiment, the radiochemical purity of a formulation of the present invention comprising a complex of 67Cu and a compound of Formula (I), or a salt thereof is about 99% after about 12 h after preparation of the formulation. In another embodiment, the radiochemical purity of a formulation of the present invention comprising a complex of ⁶⁷Cu and a compound of Formula (I), or a salt thereof is about 99% after about 15 h after preparation of the formulation. In another embodiment, the radiochemical purity of a formulation of the present invention comprising a complex of ⁶⁷Cu and a compound of Formula (I), or a salt thereof is about 99% after about 18 h after preparation of the formulation. In another embodiment, the radiochemical purity of a formulation of the present invention comprising a complex of ⁶⁷Cu and a compound of Formula (I), or a salt thereof is about 99% after about 21 h after preparation of the formulation. In another embodiment, the radiochemical purity of a formulation of the present invention comprising a complex of ⁶⁷Cu and a compound of Formula (I), or a salt thereof is about 99% after about 24 h after preparation of the formulation.

Preparation of an aqueous formulation of the present invention

The compound of Formula (I), or a salt thereof, complexed with a Cu ion may be provided by mixing a compound of Formula (I), or a salt thereof, with a solution of a Cu ion in the presence of a buffering solution. The solution may then be filtered and subsequently washed to provide the formulation comprising a compound of Formula (I), or a salt thereof, complexed with a Cu ion. Accordingly, the present invention provides a process for preparing an aqueous formulation comprising a compound of Formula (I) complexed with a Cu ion, the method comprising the steps of:

- preparing a buffering solution of an acetate salt, wherein the buffering solution further comprises ethanol and gentisic acid or a salt thereof;
- dissolving a compound of Formula (I), or a salt thereof, in the buffering solution obtained from step i);
- adding a solution of a Cu ion to the solution obtained from step ii);
- iv) filtering the solution obtained from step iii) on to a stationary phase; and
- washing the stationary phase of step iv) with ethanol and saline;

to recover an aqueous formulation comprising a compound of Formula (I), or a salt thereof, complexed with a Cu ion.

The buffering solution may be a solution of ammonium acetate. Alternatively, the buffering solution may be a solution of sodium acetate. A buffering solution employing an acetate salt is used to maintain the pH in a range that allows for maximum and rapid complexation of a compound of Formula (I), or a salt thereof, with a Cu ion. The buffering solution may

comprise an aqueous solution of ammonium acetate at a concentration of between about 0.08 to about 0.12 mol/L. In an embodiment, the buffering solution comprises an aqueous solution of ammonium acetate at a concentration of about 0.08 mol/L. In another embodiment, the buffering solution comprises an aqueous solution of ammonium acetate at a concentration of about 0.09 mol/L. In another embodiment, the buffering solution comprises an aqueous solution of about 0.11 mol/L. In another embodiment, the buffering solution of ammonium acetate at a concentration of about 0.11 mol/L. In another embodiment, the buffering solution comprises an aqueous solution of ammonium acetate at a concentration of about 0.11 mol/L. In another embodiment, the buffering solution comprises an aqueous solution of ammonium acetate at a concentration of about 0.11 mol/L. In another embodiment, the buffering solution comprises an aqueous solution of ammonium acetate at a concentration of about 0.11 mol/L. In another embodiment, the buffering solution comprises an aqueous solution of ammonium acetate at a concentration of about 0.11 mol/L. In another embodiment, the buffering solution comprises an aqueous solution of ammonium acetate at a concentration of about 0.12 mol/L. In a preferred embodiment, the buffering solution comprises an aqueous solution of 0.1 mol/L.

The buffering solution also comprises ethanol as a component. As previously described, the ethanol may be anhydrous or may be previously subjected to drying procedures known in the art. The buffering solution may comprise ethanol at a concentration of between about 3 to about 11% (v/v). In an embodiment, the buffering solution comprises ethanol at a concentration of about 3% (v/v). In another embodiment, the buffering solution comprises ethanol at a concentration of about 3.5% (v/v). In another embodiment, the buffering solution comprises ethanol at a concentration of about 4% (v/v). In another embodiment, the buffering solution comprises ethanol at a concentration of about 4.5% (v/v). In another embodiment, the buffering solution comprises ethanol at a concentration of about 5% (v/v). In another embodiment, the buffering solution comprises ethanol at a concentration of about 6% (v/v). In another embodiment, the buffering solution comprises ethanol at a concentration of about 7% (v/v). In another embodiment, the buffering solution comprises ethanol at a concentration of about 8% (v/v). In another embodiment, the buffering solution comprises ethanol at a concentration of about 9% (v/v). In another embodiment, the buffering solution comprises ethanol at a concentration of about 10% (v/v). In another embodiment, the buffering solution comprises ethanol at a concentration of about 10% (v/v). In another embodiment, the buffering solution comprises ethanol at a concentration of about 11% (v/v). In a preferred embodiment, the buffering solution comprises ethanol at a concentration of about 10% (v/v).

The buffering solution also comprises gentisic acid, or a salt thereof, as a component. As previously described, salts of gentisic acid may include the sodium salt or the sodium salt hydrate. Other salts of gentisic acid are also contemplated. The buffering solution may comprise sodium gentisate at a concentration of between about 0.1 to about 0.55% (w/v). In an embodiment, the buffering solution comprises sodium gentisate at a concentration of about 0.1% (w/v). In another embodiment, the buffering solution comprises sodium gentisate at a concentration of about 0.15% (w/v). In another embodiment, the buffering solution comprises sodium gentisate at a concentration of about 0.2% (w/v). In another embodiment, the buffering solution comprises sodium gentisate at a concentration of about 0.25% (w/v). In another embodiment, the buffering solution comprises sodium gentisate at a concentration of about 0.3% (w/v). In another embodiment, the buffering solution comprises sodium gentisate at a concentration of about 0.35% (w/v). In another embodiment, the buffering solution comprises sodium gentisate at a concentration of about 0.4% (w/v). In another embodiment, the buffering solution comprises sodium gentisate at a concentration of about 0.45% (w/v). In another embodiment, the buffering solution comprises sodium gentisate at a concentration of about 0.5% (w/v). In another embodiment, the buffering solution comprises sodium gentisate at a concentration of about

0.55% (w/v). In a preferred embodiment, the buffering solution comprises sodium gentisate at a concentration of about 0.228% (w/v).

According to an embodiment of the present invention, the buffering solution may be prepared by mixing ethanol and gentisic acid, or a salt thereof, with an aqueous solution of ammonium acetate. The buffering solution may be prepared by sequentially adding ethanol and gentisic acid, or a salt thereof, to the aqueous solution of ammonium acetate, or alternatively, the ethanol and gentisic acid, or a salt thereof, may be added to the solution of ammonium acetate together. In an embodiment of the present invention, the buffering solution comprises ammonium acetate at a concentration of about 0.1 M, with ethanol at a concentration of about 4-11% (v/v) and gentisic acid, or a salt thereof, at a concentration of about 0.5% (w/v).

According to an embodiment of the present invention, a compound of Formula (I), or a salt thereof, is mixed with a buffering solution of aqueous ammonium acetate comprising ethanol and gentisic acid, or a salt thereof. The compound of Formula (I) or a salt thereof, may be obtained as a solid. In an embodiment, the compound of Formula (I) or a salt thereof, is obtained as a lyophilised powder. In an embodiment, the compound of Formula (I) or a salt thereof, obtained as a lyophilised powder is mixed with a buffering solution of aqueous ammonium acetate comprising ethanol and gentisic acid or a salt thereof. In an embodiment, about 15 µg to about 65 µg of the compound of Formula (I) or a salt thereof, as a lyophilised powder is mixed with a buffering solution of aqueous ammonium acetate comprising ethanol and gentisic acid or a salt thereof. In another embodiment, about 15 µg of the compound of Formula (I) or a salt thereof, as a lyophilised powder is mixed with a buffering solution of aqueous ammonium acetate comprising ethanol and gentisic acid or a salt thereof. In another embodiment, about 20 µg of the compound of Formula (I) or a salt thereof, as a lyophilised powder is mixed with a buffering solution of aqueous ammonium acetate comprising ethanol and gentisic acid, or a salt thereof. In another embodiment, about 25 µg of the compound of Formula (I), or a salt thereof, as a lyophilised powder is mixed with a buffering solution of aqueous ammonium acetate comprising ethanol and gentisic acid, or a salt thereof. In another embodiment, about 30 µg of the compound of Formula (I), or a salt thereof, as a lyophilised powder is mixed with a buffering solution of aqueous ammonium acetate comprising ethanol and gentisic acid, or a salt thereof. In another embodiment, about 35 µg of the compound of Formula (I), or a salt thereof, as a lyophilised powder is mixed with a buffering solution of aqueous ammonium acetate comprising ethanol and gentisic acid, or a salt thereof. In another embodiment, about 40 µg of the compound of Formula (I), or a salt thereof, as a lyophilised powder is mixed with a buffering solution of aqueous ammonium acetate comprising ethanol and gentisic acid, or a salt thereof. In another embodiment, about 45 µg of the compound of Formula (I), or a salt thereof, as a lyophilised powder is mixed with a buffering solution of aqueous ammonium acetate comprising ethanol and gentisic acid, or a salt thereof. In another embodiment, about 50 µg of the compound of Formula (I), or a salt thereof, as a lyophilised powder is mixed with a buffering solution of aqueous ammonium acetate comprising ethanol and gentisic acid, or a salt thereof. In another embodiment, about 55 µg of the compound of Formula (I), or a salt thereof, as a lyophilised powder is mixed with a buffering solution of aqueous ammonium acetate comprising ethanol and gentisic acid, or a salt thereof. In another embodiment, about 60 µg of the compound of Formula (I), or a salt thereof, as a lyophilised powder is mixed with a buffering solution of aqueous ammonium acetate comprising ethanol and gentisic acid, or a salt thereof. In another embodiment, about 65 µg of the compound of Formula (I), or a salt thereof, as a lyophilised powder is mixed with a

buffering solution of aqueous ammonium acetate comprising ethanol and gentisic acid, or a salt thereof.

A solution of a Cu ion is added to the mixture of a compound of Formula (I), or a salt thereof, and the buffering solution of aqueous ammonium acetate comprising ethanol and gentisic acid, or a salt thereof, and is allowed to stand for a time.

In an embodiment, the solution of a Cu ion is a solution of a Cu salt. In another embodiment, the solution of a Cu ion is a solution of a chloride salt containing copper. In another embodiment, the solution of a Cu ion is a solution of a copper(II) chloride salt. In another embodiment, the solution of a Cu ion is a solution of a copper salt containing a ⁶⁰Cu radioisotope. In another embodiment, the solution of a Cu ion is a solution of a chloride salt containing a ⁶¹Cu radioisotope. In another embodiment, the solution of a Cu ion is a solution of a chloride salt containing a 64Cu radioisotope. In another embodiment, the solution of a Cu ion is a solution of a chloride salt containing a ⁶⁷Cu radioisotope. In another embodiment, the solution of a Cu ion is a solution of a radioactive copper(II) chloride salt. In another embodiment, the solution of a Cu ion is a solution of a copper(II) chloride salt, wherein the copper is the ⁶¹Cu isotope. In another embodiment, the solution of a Cu ion is a solution of a copper(II) chloride salt, wherein the copper is the ⁶⁴Cu isotope. In another embodiment, the solution of a Cu ion is a solution of a copper(II) chloride salt, wherein the copper is the ⁶⁷Cu isotope. In another embodiment, the solution of Cu ion is a solution of [61Cu]CuCl₂. In another embodiment, the solution of a Cu ion is a solution of [64Cu]CuCl2. In another embodiment, the solution of Cu ion is a solution of [67Cu]CuCl2.

The solution of a Cu ion is provided as an aqueous solution. The Cu ion may be provided in an aqueous solution of hydrochloric acid. In an embodiment, the Cu ion is provided in a solution of between about 0.01 to about 0.1 mol/L hydrochloric acid. In an embodiment, the Cu ion is provided in a solution of about 0.01 mol/L hydrochloric acid. In another embodiment, the Cu ion is provided in a solution of about 0.01 mol/L hydrochloric acid. In another embodiment, the Cu ion is provided in a solution of about 0.02 mol/L hydrochloric acid. In another embodiment, the Cu ion is provided in a solution of about 0.02 mol/L hydrochloric acid. In another embodiment, the Cu ion is provided in a solution of about 0.05 mol/L hydrochloric acid. In another embodiment, the Cu ion is provided in a solution of about 0.05 mol/L hydrochloric acid. In another embodiment, the Cu ion is provided in a solution of about 0.075 mol/L hydrochloric acid. In another embodiment, the Cu ion is provided in a solution of about 0.1 mol/L hydrochloric acid. In another embodiment, the Cu ion is provided in a solution of about 0.1 mol/L hydrochloric acid. In another embodiment, the Cu ion is provided in a solution of about 0.1 mol/L hydrochloric acid. In another embodiment, the Cu ion is provided in a solution of about 0.1 mol/L hydrochloric acid. In a preferred embodiment, the Cu ion is provided as [64 Cu]CuCl₂ in a solution of about 0.05 mol/L hydrochloric acid. In another preferred embodiment, the Cu ion is provided as [67 Cu]CuCl₂ in a solution of about 0.05 mol/L hydrochloric acid.

The solution of a ⁶⁴Cu-radioisotope is provided as an aqueous solution with a radioactivity of between about 750 to about 3500 MBq. In an embodiment, the radioactivity of the ⁶⁴Cu-radioisotope solution is about 750 MBq. In another embodiment, the radioactivity of the ⁶⁴Cu-radioisotope solution is about 1000 MBq. In another embodiment, the radioactivity of the ⁶⁴Cu-radioisotope solution is about 1250 MBq. In another embodiment, the radioactivity of the ⁶⁴Cu-radioisotope solution is about 1250 MBq. In another embodiment, the radioactivity of the ⁶⁴Cu-radioisotope solution is about 1250 MBq. In another embodiment, the radioactivity of the ⁶⁴Cu-radioisotope solution is about 1500 MBq. In another embodiment, the radioactivity of the ⁶⁴Cu-radioisotope solution is about 1500 MBq. In another embodiment, the radioactivity of the ⁶⁴Cu-radioisotope solution is about 1750 MBq. In another embodiment, the radioactivity of the ⁶⁴Cu-radioisotope solution is about 2000 MBq. In another embodiment, the radioactivity of the ⁶⁴Cu-radioisotope solution is about 2000 MBq. In another embodiment, the radioactivity of the ⁶⁴Cu-radioisotope solution is about 2500 MBq. In another embodiment, the radioactivity of the ⁶⁴Cu-radioisotope solution is about 2500 MBq. In another embodiment, the radioactivity of the ⁶⁴Cu-radioisotope solution is about 2750 MBq. In another embodiment, the radioactivity of the ⁶⁴Cu-radioisotope solution is about 2750 MBq. In another embodiment, the radioactivity of the ⁶⁴Cu-radioisotope solution is about 2750 MBq. In another embodiment, the radioactivity of the ⁶⁴Cu-radioisotope solution is about 2750 MBq. In another embodiment, the radioactivity of the ⁶⁴Cu-radioisotope solution is about 2750 MBq. In another embodiment, the radioactivity of the ⁶⁴Cu-radioisotope solution is about 2750 MBq. In another embodiment, the radioactivity of the ⁶⁴Cu-radioisotope solution is about 2750 MBq. In another embodiment, the radioactivity of the ⁶⁴Cu-radioisotope solution is about 2750 MBq

about 3250 MBq. In another embodiment, the radioactivity of the ⁶⁴Cu-radioisotope is about 3500 MBq.

The solution of a ⁶⁷Cu-radioisotope is provided as an aqueous solution with a radioactivity of between about 1000 to about 5000 MBq. In an embodiment, the radioactivity of the ⁶⁷Cu-radioisotope is about 1000 MBq. In another embodiment, the radioactivity of the ⁶⁷Cu-radioisotope is about 1500 MBq. In another embodiment, the radioactivity of the ⁶⁷Cu-radioisotope is about 2000 MBq. In another embodiment, the radioactivity of the ⁶⁷Cu-radioisotope is about 2000 MBq. In another embodiment, the radioactivity of the ⁶⁷Cu-radioisotope is about 2000 MBq. In another embodiment, the radioactivity of the ⁶⁷Cu-radioisotope is about 3000 MBq. In another embodiment, the radioactivity of the ⁶⁷Cu-radioisotope is about 3000 MBq. In another embodiment, the radioactivity of the ⁶⁷Cu-radioisotope is about 3500 MBq. In another embodiment, the radioactivity of the ⁶⁷Cu-radioisotope is about 4500 MBq. In another embodiment, the radioactivity of the ⁶⁷Cu-radioisotope is about 4500 MBq. In another embodiment, the radioactivity of the ⁶⁷Cu-radioisotope is about 4500 MBq. In another embodiment, the radioactivity of the ⁶⁷Cu-radioisotope is about 4500 MBq. In another embodiment, the radioactivity of the ⁶⁷Cu-radioisotope is about 4500 MBq. In another embodiment, the radioactivity of the ⁶⁷Cu-radioisotope is about 4500 MBq. In another embodiment, the radioactivity of the ⁶⁷Cu-radioisotope is about 4500 MBq. In another embodiment, the radioactivity of the ⁶⁷Cu-radioisotope is about 4500 MBq. In another embodiment, the radioactivity of the ⁶⁷Cu-radioisotope is about 4500 MBq. In another embodiment, the radioactivity of the ⁶⁷Cu-radioisotope is about 4500 MBq. In another embodiment, the radioactivity of the ⁶⁷Cu-radioisotope is about 5000 MBq.

A mixture of a Cu ion, a compound of Formula (I), or a salt thereof, and the buffering solution of aqueous ammonium acetate comprising ethanol and gentisic acid, or a salt thereof, may be allowed to stand at room temperature. The mixture may be allowed to stand with stirring, alternatively, the mixture is allowed to stand without stirring. The mixture may be allowed to stand for a time between about 5 to about 25 minutes. In an embodiment, the mixture of a Cu ion, a compound of Formula (I), or a salt thereof, and the buffering solution of aqueous ammonium acetate comprising ethanol and gentisic acid is allowed to stand without stirring for about 5 minutes. In another embodiment, the mixture of a Cu ion, a compound of Formula (I), or a salt thereof, and the buffering solution of aqueous ammonium acetate comprising ethanol and gentisic acid is allowed to stand without stirring for about 10 minutes. In another embodiment, the mixture of a Cu ion, a compound of Formula (I), or a salt thereof, and the buffering solution of aqueous ammonium acetate comprising ethanol and gentisic acid is allowed to stand without stirring for about 15 minutes. In another embodiment, the mixture of a Cu ion, a compound of Formula (I), or a salt thereof, and the buffering solution of aqueous ammonium acetate comprising ethanol and gentisic acid is allowed to stand without stirring for about 20 minutes. In another embodiment, the mixture of a Cu ion, a compound of Formula (I), or a salt thereof, and the buffering solution of aqueous ammonium acetate comprising ethanol and gentisic acid is allowed to stand without stirring for about 25 minutes. In a preferred embodiment, the mixture of a Cu ion, a compound of Formula (I), or a salt thereof, and the buffering solution of aqueous ammonium acetate comprising ethanol and gentisic acid is allowed to stand without stirring for about 15 minutes. In another preferred embodiment, the mixture of a ⁶⁴Cu-radioisotope, a compound of Formula (I), or a salt thereof, and the buffering solution of aqueous ammonium acetate comprising ethanol and gentisic acid is allowed to stand without stirring for about 20 minutes.

According to another embodiment of the present invention, the mixture of a Cu ion, a compound of Formula (I), or a salt thereof, and the buffering solution of aqueous ammonium acetate comprising ethanol and gentisic acid, or a salt thereof, is filtered. The mixture may be filtered to remove the acetate salt that may remain in the solution. The mixture may be filtered through a solid phase extraction process. The mixture may be filtered through a solid phase extraction process. The mixture may be filtered through a solid phase extraction process, where the stationary phase of the solid phase extraction cartridge retains the compound of Formula (I), or a salt thereof, complexed with a Cu ion, any compound of Formula (I), or a salt thereof, that is not complexed and some gentisic acid in the form of a salt that is present, such as sodium

gentisate. As used herein, the term "stationary phase" refers to a resin-like material that is held within the solid phase extraction cartridge and allows for the separation of compounds based on their polarity.

The solid phase extraction process as described herein may use a reverse-phase stationary phase. As used herein, the term "reverse-phase" in relation to a stationary phase refers to a stationary phase that is hydrophobic in nature, such that the stationary phase has an affinity for hydrophobic or uncharged molecules. Examples of a reverse-phase stationary phase may include Phenomenex Strata-X 33u Polymeric Reversed Phase, Waters tC18 or Waters C18. Other similar stationary phases may be used. As the solid phase extraction process uses a reverse-phase stationary phase, the ammonium acetate from the buffering solution, any free Cu ions and the majority of the remaining gentisic acid or its salt is not retained by the stationary phase and these components are discarded.

In an embodiment, the mixture of a Cu ion, a compound of Formula (I) and the buffering solution of aqueous ammonium acetate is filtered through a solid phase extraction cartridge. In an embodiment, the mixture of a Cu ion, a compound of Formula (I) and the buffering solution of aqueous ammonium acetate, is filtered through a solid phase extraction cartridge with a reverse-phase stationary phase. In an embodiment, the ammonium acetate and gentisic acid from the buffering solution is removed by a solid phase extraction cartridge with a reverse-phase stationary phase. In an embodiment, the compound of Formula (I) complexed with a Cu ion is retained by a solid phase extraction cartridge with a reversephase stationary phase. In a preferred embodiment, the mixture of a ⁶⁴Cu-radioisotope, a compound of Formula (I) and the buffering solution of aqueous ammonium acetate is filtered through a solid phase extraction cartridge with a reverse-phase stationary phase. In a preferred embodiment, the compound of Formula (I) complexed with a ⁶⁴Cu ion is retained by a solid phase extraction cartridge with a reverse-phase stationary phase. In another preferred embodiment, the mixture of a ⁶⁷Cu-radioisotope, a compound of Formula (I) and the buffering solution of aqueous ammonium acetate is filtered through a solid phase extraction cartridge with reverse-phase stationary phase. In another preferred embodiment, the compound of Formula (I) complexed with a 67Cu ion is retained by a solid phase extraction cartridge with a reverse-phase stationary phase.

The compound of Formula (I) complexed with a Cu ion is eluted from the solid phase extraction cartridge containing the stationary phase by washing with a solvent. As the solid phase extraction cartridge contains a reverse-phase stationary phase, eluting the compound of Formula (I) complexed with a Cu ion requires washing of the stationary phase with ethanol, saline and/or another solvent. In an embodiment, the solid phase extraction cartridge is washed with ethanol to elute the compound of Formula (I) complexed with a Cu ion. In another embodiment, the solid phase extraction cartridge is washed with saline to elute the compound of Formula (I) complexed with a Cu ion. In another embodiment, the solid phase extraction cartridge is washed with ethanol and saline to elute the compound of Formula (I) complexed with a Cu ion. In a preferred embodiment, the solid phase extraction cartridge is washed with ethanol and saline sequentially to elute the compound of Formula (I) complexed with a Cu ion. In a preferred embodiment, the solid phase extraction cartridge is washed with ethanol and saline sequentially to provide the formulation of the present invention. In a preferred embodiment, the solid phase extraction cartridge is washed with ethanol and saline sequentially to elute the compound of Formula (I) complexed with a Cu ion and any retained components, such as gentisic acid or its salt.

As discussed above, the present inventors have found that formulations of Formula (I) complexed with a Cu ion further comprising L-methionine show even greater stability towards radiolysis. In another preferred embodiment, the solid phase extraction cartridge is washed with ethanol and saline sequentially to elute the compound of Formula (I) complexed with a Cu ion and gentisic acid, or a salt thereof, into a solution of L-methionine in saline. In another preferred embodiment, the solid phase extraction cartridge is washed with ethanol and saline sequentially to elute the compound of Formula (I) complexed with a Saline sequentially to elute the compound of Formula (I) complexed with a Cu ion, and gentisic acid, or a salt thereof, into a solution of L-methionine in saline. In another preferred embodiment, the concentration of L-methionine in the saline solution into which the solid phase extraction cartridge is washed is about 2.5 mg/mL. In another preferred embodiment, the solid phase extraction cartridge is washed with ethanol and saline sequentially to provide a formulation of the present invention.

A person skilled in the art would understand that the excipients of the formulation include the solvent that is used to elute the compound of Formula (I) complexed with a Cu ion from the stationary phase, and that the amount of each solvent used is related to the amount of each excipient in the formulations of the present invention.

A person skilled in the art would understand that the present disclosure provides a manual process for producing a formulation according to the present invention. A person skilled in the art would understand that the steps described herein may be automated, by using a suitable automated radiosynthesis module, in order to obtain a formulation according to the present invention.

The present inventors have found that the formulations disclosed herein have greater stability and show reduced radiolysis in light of the higher starting radioactivity. This enhanced stability may be attributed to the increased radiochemical purity of the formulation at a given radioactivity. The stability of the formulations of the present invention may be observed for a time of up to 45 hours post-manufacture for a formulation of ⁶⁴Cu-SARTATE and up to 11 hours post-manufacture for a formulation of ⁶⁷Cu-SARTATE. Where the formulations of the present invention are used for the purposes of treatment or therapy, the greater stability may mean that doses for multiple patients at multiple remote locations can be prepared at the same time at a single facility. This may mean that resources for manufacture are required at a single facility, rather than at multiple facilities, and greater efficiency in production of the formulations may be achieved. Where the formulations of the present invention are used for manufacture are the formulations of the present invention may be achieved. This may mean that resources for manufacture are required at a single facility, rather than at multiple facilities, and greater efficiency in production of the formulations may be achieved. Where the formulations of the present invention are used for imaging purposes, further advantages may be provided since the clinical imaging sites can receive a dosage form that is ready to inject. This may be particularly advantageous for clinical sites where dedicated radiopharmaceutical production facilities do not exist.

The formulations of the present invention comprise a ligand-radioisotope complex, where the ligand is a compound of Formula (I), or a salt thereof. The compound of Formula (I), or a salt thereof, and the radioisotope may be supplied in separate containers. Alternatively, the compound of Formula (I), or a salt thereof, and the radioisotope may be supplied together as a ligand-radioisotope complex.

The container consisting of the compound of Formula (I), or a salt thereof, may provide the compound of Formula (I), or a salt thereof, as a lyophilised powder. The container may be provided at a temperature of between -20 °C and 20 °C.

Evergeen Ex. 1004 201 of 324

The formulations may be provided as a kit comprising a container of the radioisotope and a separate container with the ligand and instructions for making the aqueous formulation of the present invention. In an embodiment, the kit of the present invention comprises a container providing a solution of a ⁶⁴Cu radioisotope and a separate container providing a compound of Formula (I), or a salt thereof. The container providing the radioisotope may contain a solution of a metal salt where the metal is a radionuclide.

In an embodiment, a kit of the present invention comprises a container with a solution of a ⁶⁴Cu radioisotope. In a further embodiment, a kit of the present invention comprises a container with a solution of a copper salt containing a ⁶⁴Cu radioisotope. In another embodiment, a kit of the present invention comprises a container with a solution of a chloride salt containing a ⁶⁴Cu radioisotope. In another embodiment, a kit of the present invention comprises a container with a solution of a chloride salt containing a ⁶⁴Cu radioisotope. In another embodiment, a kit of the present invention comprises a container with a solution of a radioactive copper(II) chloride salt. In another embodiment, a kit of the present invention comprises a container with a solution of a copper(II) chloride salt, wherein the copper ion is the ⁶⁴Cu isotope. In another embodiment, a kit of the present invention comprises a container with a solution of a copper(II) chloride salt, wherein the copper ion is the ⁶⁴Cu isotope. In another embodiment, a kit of the present invention comprises a container with a solution of a copper(II) chloride salt, wherein the copper ion is the ⁶⁴Cu isotope. In another embodiment, a kit of the present invention comprises a container with a solution of [⁶⁴Cu]CuCl₂.

In an embodiment, a kit of the present invention comprises a container with a solution of ⁶⁷Cu radioisotope. In another embodiment, a kit of the present invention comprises a container with a solution of a copper salt containing a ⁶⁷Cu radioisotope. In another embodiment, a kit of the present invention comprises a container with a solution of a chloride salt containing a ⁶⁷Cu radioisotope. In another embodiment, a kit of the present invention comprises a container with a solution of a chloride salt containing a ⁶⁷Cu radioisotope. In another embodiment, a kit of the present invention comprises a container with a solution of a radioactive copper(II) chloride salt. In another embodiment, a kit of the present invention comprises a container with a solution of a copper(II) chloride salt, wherein the copper ion is the ⁶⁷Cu isotope. In another embodiment, a kit of the present invention comprises a container with a solution of [⁶⁷Cu]CuCl₂.

The solution of the radioisotope is typically provided as an aqueous solution. In an embodiment, a kit of the present invention provides a radioisotope in the form of an aqueous solution. In a further embodiment, a kit of the present invention provides a radioisotope in the form of an acidic aqueous solution. In another embodiment, a kit of the present invention provides a radioisotope as a solution in hydrochloric acid. The radioisotope may be provided as a solution in hydrochloric acid at a concentration of between about 0.01 and about 0.1 mol/L.

In an embodiment, a kit of the present invention comprises a container with a solution of $[{}^{64}Cu]CuCl_2$ in hydrochloric acid. In an embodiment, a kit of the present invention comprises a container with a solution of $[{}^{64}Cu]CuCl_2$ in hydrochloric acid, wherein the hydrochloric acid is at a concentration of about 0.02 mol/L. In an embodiment, a kit of the present invention comprises a container with a solution of $[{}^{64}Cu]CuCl_2$ in hydrochloric acid, wherein the hydrochloric acid, wherein the hydrochloric acid is at a concentration of $[{}^{64}Cu]CuCl_2$ in hydrochloric acid, wherein the hydrochloric acid is at a concentration of about 0.05 mol/L. In an embodiment, a kit of the present invention comprises a container with a solution of $[{}^{64}Cu]CuCl_2$ in hydrochloric acid, wherein the hydrochloric acid is at a concentration of about 0.05 mol/L. In an embodiment, a kit of the present invention comprises a container with a solution of $[{}^{64}Cu]CuCl_2$ in hydrochloric acid, wherein the hydrochloric acid is at a concentration of about 0.05 mol/L. In an embodiment, a kit of the present invention comprises a container with a solution of $[{}^{64}Cu]CuCl_2$ in hydrochloric acid, wherein the hydrochloric acid is at a concentration of about 0.1 mol/L.

In an embodiment, a kit of the present invention comprises a container with a solution of $[^{67}Cu]CuCl_2$ in hydrochloric acid. In another embodiment, a kit of the present invention comprises a container with a solution of $[^{67}Cu]CuCl_2$ in hydrochloric acid, wherein the hydrochloric acid is at a concentration of about 0.02 mol/L. In another embodiment, a kit of

the present invention comprises a container with a solution of $[^{67}Cu]CuCl_2$ in hydrochloric acid, wherein the hydrochloric acid is at a concentration of about 0.05 mol/L. In another embodiment, a kit of the present invention comprises a container with a solution of $[^{67}Cu]CuCl_2$ in hydrochloric acid, wherein the hydrochloric acid is at a concentration of about 0.1 mol/L.

The kit may further comprise a container consisting of ethanol, sodium chloride and gentisic acid in a buffered solution. This container may provide ethanol, sodium chloride and gentisic acid in an aqueous solution, or alternatively, the container may consist only of ethanol, sodium chloride and gentisic acid. In an embodiment, the kit comprises a container consisting of ethanol, sodium chloride and gentisic acid, or a salt thereof, in an ammonium acetate buffering solution.

The kit may also comprise a container consisting of ethanol, sodium chloride, gentisic acid, or a salt thereof, and L-methionine, or a salt thereof, in a buffered solution. The container of the kit may provide ethanol, sodium chloride, gentisic acid or a salt thereof, and L-methionine or a salt thereof in an aqueous solution, or alternatively, the container may consist only of ethanol, sodium chloride, gentisic acid or a salt thereof and L-methionine or a salt thereof. In an embodiment, the kit comprises a container consisting of ethanol, sodium chloride, gentisic acid, or a salt thereof. In an embodiment, the kit comprises a container, or a salt thereof. In an embodiment, the kit comprises a container, or a salt thereof. In an embodiment, the kit comprises a container consisting of ethanol, sodium chloride, gentisic acid, or a salt thereof, and L-methionine, or a salt thereof. In an embodiment, the kit comprises a container consisting of ethanol, sodium chloride, gentisic acid, or a salt thereof, and L-methionine, or a salt thereof. In an embodiment, the kit comprises a container consisting of ethanol, sodium chloride, gentisic acid, or a salt thereof, and L-methionine, or a salt thereof. In an embodiment, the kit comprises a container consisting of ethanol, sodium chloride, gentisic acid, or a salt thereof, and L-methionine, or a salt thereof.

Uses of a formulation of the present invention

Formulations of the present invention may be particularly useful for the purposes of diagnosis and treatment in medicine. Complexes with a ligand bearing an appropriate targeting fragment can be used to locate specific tissue types. For such complexes to be considered suitable for use in *in vivo* diagnosis and treatment, the complex must display appropriate kinetic, stability and clearance properties under physiological conditions, in addition to the requisite solubility and stability properties of the complex in solution. As used herein, the term "complex" may relate to a ligand-metal ion complex, where the metal ion is a radioactive isotope or alternatively, the metal ion is a non-radioactive isotope.

Accordingly, the present invention provides a method for radioimaging, a method for diagnosing a disease in a subject or a method for therapy of a disease in a subject, comprising administering to the subject an effective amount of a formulation as defined herein. The present inventors have found that the formulations of the present invention may be used in a method for radioimaging, a method for diagnosing or a method for therapy of a cancer.

As used herein the term "cancer" broadly encompasses a class of neoplastic diseases characterised with abnormal cell growth with the potential to invade or spread to other parts of the body. These are to be contrasted with benign tumours, which do not spread to other parts of the body and therefore the definition as used herein includes all malignant (cancerous) disease states. The term therefore encompasses the treatment of tumours.

Accordingly, the term "tumour" is used generally to define any malignant cancerous or precancerous cell growth, and may include leukemias, but is particularly directed to solid

tumours or carcinomas such as melanomas, colon, lung, ovarian, skin, breast, pancreas, pharynx, brain, prostate, CNS, and renal cancers (as well as other cancers).

Somatostatin receptors, especially SSTR2, are also highly expressed at the plasma membrane of certain tumours and cancers, including pancreatic, gastrointestinal and pulmonary neuroendocrine tumours (NETs), pituitary adenomas, breast carcinomas, meningiomas, neuroblastomas, medulloblastomas, phaeochromocytomas and paragangliomas. The presence of somatostatin receptors on such tumours has led to the development and clinical application of stable somatostatin receptors, e.g. compounds bearing an octreotate motif. The present inventors have found that a complex of a compound of Formula (I) and a Cu ion, as found in the formulations of the present invention, has shown particular utility in binding to somatostatin receptors and in particular, somatostatin receptors of subtype 2 and subtype 5. In certain embodiments, the formulation may be used in the radioimaging, the diagnosis or the treatment of a cancer where the somatostatin receptor is expressed or highly expressed.

The formulations of the present invention comprise a compound of Formula (I) containing an octreotate motif, which is analogous to octreotide, a clinically useful analogue of somatostatin. Somatostatin is released by neuroendocrine cells of the gastrointestinal tract and acts through 5 somatostatin receptor subtypes (SSTR1 to 5). Given the analogous nature of the octreotate motif to octreotide, the compounds of formula (I) may localise at and bind to particular sites where somatostatin receptors are present. Similarly, a compound of Formula (I) complexed with a Cu ion may also localise and bind to the same sites.

The radioisotope-ligand complex of the present invention may comprise a radioisotope such as ⁶⁴Cu. The ⁶⁴Cu isotope has a half-life of approximately 12.7 hours and decays by both positron emission and beta decay, which makes the use of a ⁶⁴Cu-labelled complex suitable for use in various modes of radioimaging. In particular, the decay characteristics and halflife of ⁶⁴Cu make this radioisotope a favourable choice for use in positron emission tomography (PET) and single-photon emission computed tomography (SPECT). The radioisotope-ligand complex of the present invention may comprise a radioisotope such as ⁶¹Cu. The ⁶¹Cu isotope has a half-life of approximately 3 hours and decays by positron emission, which makes the use of a ⁶¹Cu-labelled complex suitable for use in various modes of radioimaging. The radioisotope-ligand complex of the present invention may also comprise a radioisotope such as ⁶⁷Cu. The ⁶⁷Cu isotope has a half-life of approximately 61.8 hours and decays by beta emission, which makes the use of a ⁶⁷Cu-labelled complex suitable for use in SPECT imaging. The ⁶⁷Cu-labelled complex may also be suitable for use as a radiotherapy treatment.

The administration of an effective amount of a formulation comprising a compound of Formula (I) and a Cu radioisotope, such as ⁶⁰Cu, ⁶¹Cu, ⁶⁴Cu or ⁶⁷Cu, may lead to the binding of the complex of the compound of Formula (I) and the Cu radioisotope to somatostatin receptors. Where the somatostatin receptors are expressed on the surface of a tumour, the complex of a compound of Formula (I) and a Cu ion may bind to the somatostatin receptors. In an embodiment, the present invention provides a method for radioimaging, comprising administering to the subject a formulation comprising a compound of Formula (I) and a Cu ion. In an embodiment, a formulation comprising a compound of Formula (I) and a ⁶⁴Cu or ⁶⁷Cu ion may be used in a method for radioimaging. Monitoring of a subject to which a formulation comprising a compound of a subject to which a formulation comprising a Cu radioisotope was administered

Evergeen Ex. 1004 204 of 324

by PET or SPECT, for example, allows for the visualisation and subsequent detection of tumour sites. The visualisation information obtained by radioimaging may provide information in relation to the location of any such tumour sites. Monitoring of the subject to which the radiolabelled complex was administered by SPECT, for example, allows for the visualisation and subsequent detection of tumour sites. This provides information in relation to the location of the tumours, where present. Repeated imaging at later timepoints allows for monitoring clearance of the radioisotope-ligand complex, which enables dosimetry estimates to be calculated. A person skilled in the art would understand that the amount to be administered in order to facilitate radioimaging may vary and will subsequently depend on the nature of the subject and the intended site of imaging.

In order for the complex to be suitable for radioimaging purposes, the radioisotope-ligand complex must display sufficient metabolic stability, i.e. that the complex remains intact with the radioisotope bound to the ligand, for a requisite time. The present invention provides a complex of a compound of Formula (I) and ⁶⁴Cu that remains intact for up to 45 hours, as evidenced by the absence of radioisotope loss and metabolic decomposition.

The formulations of the present invention may be administered to a subject for the purposes of radioimaging, diagnosis or therapy. Administration is by a parenteral route, with administration by intravenous injection preferred. Alternatively, the formulations of the present invention may be given by intraarterial or other routes, for delivery into the systemic circulation. The subject to which the formulation is administered is then placed into a PET scanner and images showing the localisation of the radioisotope-ligand complex, and subsequently location of any tumours, are obtained. This then allows for diagnosis and detection of tumours. Alternatively, a sample (for example, a blood or a tissue sample) that has been exposed to a formulation of the present invention may be gamma spectroscopy, gamma counting, liquid scintillation counting, autoradiography or beta probe in order to obtain radioimages.

In an embodiment, the present invention provides the use of a formulation comprising a compound of Formula (I) in a method for the radioimaging of a tumour or cancer. One skilled in the art would understand that the information obtained from radioimaging of a subject may be used in the diagnosis of a tumour or cancer in the subject. In an embodiment, the present invention provides a method for the diagnosis of a tumour or cancer. In a further embodiment, the tumour or cancer may be a somatostatin-receptor expressing tumour or cancer. In an embodiment, the tumour or cancer is a neuroendocrine tumour. In another embodiment, the tumour or cancer is a pituitary adenoma. In another embodiment, the tumour or cancer is a neuroendocrine tumour or cancer is a meningioma. In another embodiment, the tumour or cancer is a breast carcinoma. In another embodiment, the tumour or cancer is a phaeochromocytoma. In another embodiment, the tumour or cancer is a paraganglioma. In another embodiment, the tumour is a pancreatic tumour.

Where the formulation of the present invention comprises a compound of Formula (I) and a Cu radioisotope, the administration of the formulation may treat a tumour or cancer. As discussed above, the compound of Formula (I) may bind somatostatin receptors on the surface of a tumour or cancer site, such the binding of the compound to locations with somatostatin receptors also brings the Cu radioisotope into close proximity of this location. As the Cu radioisotope undergoes radioactive decay, with the mode of decay dependent on

the exact radioisotope chosen, the products of decay may be useful in the treatment of a tumour or cancer due to the proximity of the tumour or cancer to the compound of Formula (I) and Cu radioisotope.

In an embodiment, the present invention provides the use of a formulation comprising a compound of Formula (I) and a Cu radioisotope in a method for treatment of a tumour or cancer. In an embodiment, the tumour or cancer is a neuroendocrine tumour. In another embodiment, the tumour or cancer is a pituitary adenoma. In another embodiment, tumour or cancer is a neuroblastoma. In another embodiment, the tumour or cancer is a meningioma. In another embodiment, the tumour or cancer is a breast carcinoma. In another embodiment, the tumour or cancer is a phaeochromocytoma. In another embodiment, the tumour or cancer is a paraganglioma. In another embodiment, the tumour or cancer is a phaeochromocytoma. In another embodiment, the tumour or cancer is a phaeochromocytoma. In another embodiment, the tumour or cancer is a phaeochromocytoma. In another embodiment, the tumour or cancer is a paraganglioma. In another embodiment, the tumour is a pancreatic tumour. In another embodiment, the tumour is a gastrointestinal tumour.

The reference in this specification to any prior publication (or information derived from it), or to any matter which is known, is not, and should not be taken as an acknowledgment or admission or any form of suggestion that that prior publication (or information derived from it) or known matter forms part of the common general knowledge in the field of endeavour to which this specification relates.

Throughout this specification and the claims which follow, unless the context requires otherwise, the word "comprise", and variations such as "comprises" and "comprising", will be understood to imply the inclusion of a stated integer or step or group of integers or steps but not the exclusion of any other integer or step or group of integers or steps.

Examples

Example 1 – Preparation of a low-dose ⁶⁴Cu-SARTATE formulation, incorporating ethanol and sodium gentisate as excipients to reduce radiolysis

A buffer solution of 0.1 M ammonium acetate is prepared, where the buffer solution also contains ethanol at a concentration of 4-10% (v/v). The buffer solution also contains sodium gentisate, where a 5 mL volume of the buffer solution contains 38 mg of sodium gentisate.

The compound of Formula (I) is obtained as a lyophilised powder. 20 µg of the compound of Formula (I) in its lyophilised form is dissolved in 5 mL of the prepared buffer solution.

A solution of [⁶⁴Cu]CuCl₂ in 0.05 M hydrochloric acid is prepared, where a 300 µL volume of this solution contains 1500 MBq of [⁶⁴Cu]. A 300 µL volume of this [⁶⁴Cu]CuCl₂ solution is added to the solution containing the compound of Formula (I) and sodium gentisate in ammonium acetate buffer. This combined solution is allowed to stand, without stirring, at room temperature for 15 minutes.

The solution is then filtered through a solid phase extraction cartridge. The cartridge is then eluted with 1.0 mL ethanol and then 9.0 mL saline solution into a sterile product vial, to give ⁶⁴Cu-SARTATE in a volume of 10 mL ethanol/saline solution. HPLC analysis of the solution obtained can be seen in Figure 1, showing over 97% radiochemical purity. Further HPLC analysis of the same product solution obtained over multiple time points can be seen in Figure 2, showing that the radiochemical purity remains > 90% for more than 11 hours.

Evergeen Ex. 1004 206 of 324 **Example 2 - Preparation of a high-dose** ⁶⁴**Cu-SARTATE formulation, incorporating ethanol, sodium gentisate and L-methionine as excipients to reduce radiolysis** A buffer solution of 0.1 M ammonium acetate is prepared, where the buffer solution also contains ethanol at a concentration of 4-10% (v/v). The buffer solution also contains sodium gentisate, where a 5 mL volume of the buffer solution contains 114 mg of sodium gentisate.

The compound of Formula (I) is obtained as a lyophilised powder. 20 µg of the compound of Formula (I) in its lyophilised form is dissolved in 5 mL of the prepared buffer solution.

A solution of [⁶⁴Cu]CuCl₂ in 0.05 M hydrochloric acid is prepared, where a 300 μ L volume of this solution contains 4650 MBq of [⁶⁴Cu]. A 300 μ L volume of this [⁶⁴Cu]CuCl₂ solution is added to the solution containing the compound of Formula (I) and sodium gentisate in ammonium acetate buffer. This combined solution is allowed to stand, without stirring, at room temperature for 15 minutes.

The solution is then filtered through a solid phase extraction cartridge. The cartridge is then eluted with 1.0 mL ethanol and then 16.0 mL saline solution, to give ⁶⁴Cu-SARTATE in a volume of 20 mL ethanol/saline solution. HPLC analysis of the solution obtained can be seen in Figure 3, showing over 98% radiochemical purity. Further HPLC analysis of the same product solution obtained over multiple time points can be seen in Figure 4, showing that the radiochemical purity remains > 90% for more than 45 hours.

Example 3 – Preparation of a ⁶⁷Cu-SARTATE formulation, incorporating ethanol, sodium gentisate and L-methionine as excipients to reduce radiolysis

A buffer solution of 0.1 M ammonium acetate is prepared, where the buffer solution also contains ethanol at a concentration of 4-10% (v/v). The buffer solution also contains sodium gentisate, where a 5 mL volume of the buffer solution contains 114 mg of sodium gentisate.

The compound of Formula (I) is obtained as a lyophilised powder. 60 µg of the compound of Formula (I) in its lyophilised form is dissolved in 5 mL of the prepared buffer solution.

A solution of [67 Cu]CuCl₂ in 0.05 M hydrochloric acid is prepared, where a 300 µL volume of this solution contains 4650 MBq of [64 Cu]. A 300 µL volume of this [67 Cu]CuCl₂ solution is added to the solution containing the compound of Formula (I) and sodium gentisate in ammonium acetate buffer. This combined solution is allowed to stand, without stirring, at room temperature for 15 minutes.

The solution is then filtered through a solid phase extraction cartridge. The cartridge is then eluted with 1.0 mL ethanol and then 16.0 mL saline solution into a sterile product vial containing a solution of L-methionine (50 mg in 3 mL saline solution), to give ⁶⁷Cu-SARTATE in a volume of 20 mL ethanol/saline solution. HPLC analysis of the solution obtained can be seen in Figure 5, showing over 98% radiochemical purity. Further HPLC analysis of the same product solution obtained over multiple time points can be seen in Figure 6, showing that the radiochemical purity remains > 90% for more than 11 hours.

Example 4 – In vitro serum stability of ⁶⁴Cu-SARTATE

Incubation of ⁶⁴Cu-SARTATE (radiochemical purity >99%) with fresh human serum demonstrated high metabolic stability. HPLC analysis of the serum incubated with ⁶⁴Cu-SARTATE obtained can be seen in Figure 7, indicating that >90% radioactivity in the non-

protein bound fraction at 3 hrs, 20 hrs, 23 hrs, 26 hrs and 34 hrs was still chelator-bound representing intact radiopeptide and indicating no loss of copper or appreciable metabolic decomposition was detected for up to 43 hours.

Example 5 – In vitro internalisation and cell-surface binding of ⁶⁴Cu-SARTATE

⁶⁴Cu-SARTATE internalisation and cell-surface binding studies were performed using A427-7 cells bearing somatostatin receptor 2. The percentage of total added radioactivity per mg of protein (%AR/mg protein) that was internalized increased with time, reaching 23.9 \pm 0.7 at 120 min (Figure 8). Within 30 min, 40.2 \pm 0.7 %AR/mg protein is bound to the cell surface (Figure 9). This value decreased to 31.2 \pm 1.2 at 60 min and 35.2 \pm 1.3 at 120 min. Both receptor-mediated internalization and cell-surface binding was partially inhibited by the addition of cold Tyr₃-octreotate to the medium. Normalized uptake of ⁶⁴Cu-SARTATE in the parental A427 cells was notably less than in the SSTR2 expressing A427-7 cells demonstrating the significance of receptor-specific accumulation (Figure 10).

Example 6 – In vivo biodistribution of ⁶⁴Cu-SARTATE

The biodistribution of Cu-SARTATE was investigated using ⁶⁴Cu-SARTATE in A427-7 tumourbearing Balb/c nude mice (Figure 11). ⁶⁴Cu-SARTATE had effective blood clearance at 2 hours ($0.4 \pm 0.2 \%$ ID/g, where %ID/g is the percentage of the injected dose per gram of tissue) with further clearance at 24 hours ($0.1 \pm 0.02 \%$ ID/g). Uptake of ⁶⁴Cu-SARTATE by the liver ($3.1 \pm 1.3 \%$ ID/g) and kidneys ($35.2 \pm 5.4 \%$ ID/g) was highest at 2 hours after dosing. By 24 hours after dosing, kidney uptake of ⁶⁴Cu-SARTATE had fallen by 71% to 10.1 $\pm 3.5 \%$ ID/g, suggesting effective renal clearance of ⁶⁴Cu-SARTATE. At 24 hours after dosing, uptake of ⁶⁴Cu-SARTATE in lungs and spleen (i.e., non-target organs) was 0.6 ± 0.3 %ID/g and $0.8 \pm 0.2 \%$ ID/g, respectively, while muscle accumulation was 0.1 ± 0.01 %ID/g at 24 hours. Tumour uptake of ⁶⁴Cu-SARTATE at 2 hours after administration was high at $31.2 \pm 13.1 \%$ ID/g and remained high at 24 hours to $31.4 \pm 14.0 \%$ ID/g. Coadministration of excess Tyr³-octreotate (XS Y³-TATE) to block the receptors significantly reduced tumour uptake of ⁶⁴Cu-SARTATE at 2 hours by 81% to 5.9 $\pm 0.3 \%$ ID/g while increasing the non-target tissue uptake, as shown by a 135% increase in the kidneys to $47.7 \pm 6.3 \%$ ID/g.

Example 7 – In vivo PET imaging of ⁶⁴Cu-SARTATE

Small animal PET images of A427-7 tumour-bearing Balb/c mice at 2 and 24 hours, with and without blocking with an excess of Tyr₃-octreotate are presented in Figure 12. The tumour is clearly visible at 2 hours post-injection of ⁶⁴Cu-SARTATE with an average tumour to background ratio of 48. The tumour to background ratio at 24 hours remained constant at 45, which indicates a high degree of specific binding and stability of the complex. The co-administration of an excess of Tyr³-octreotate effectively blocked the tumour uptake, with tumour to background ratio of 3.1 at 2 hours and to below the limit of quantitation at 24 h. The blocking experiment further suggests the specificity for SSTR2 and the low level of non-specific binding of ⁶⁴Cu-SARTATE. Substantial uptake in the kidneys and bladder was evident in all animals suggesting renal clearance was the major excretion route. The tumour to kidneys ratio at 2 hours was 1.6 and increased to 2.8 at 24 hours.

Example 8 – In vivo toxicology of SARTATE

A single dose preclinical toxicology study in Sprague Dawley rats was conducted to evaluate the potential toxicity of SARTATE when administered via intravenous injection. Testing was performed on solutions of SARTATE-copper-complex (SCC) and unlabeled SARTATE ligand

Evergeen Ex. 1004 208 of 324 (SL) at a 1:1 ratio. The study was conducted according to the requirements of OECD GLP Principles.

The test item was administered once to six groups of 10 rats (5/sex) at three doses of 50, 250 and 1000 μ g/kg in the vehicle at a volume of 3mL/kg. Two vehicle control groups of 10 rats (5/sex) were administered the vehicle only (10% ethanol in 0.9% sodium chloride and 0.056% gentisic acid) at the same volumetric dose.

Four groups of rats (one vehicle and three test item treated 50, 250 and 1000 μ g/kg) from the main study were sacrificed on Day 2. The remaining four groups of 10 rats (one vehicle and three test item treated 50, 250 and 1000 μ g/kg) from the recovery study were observed for a treatment-free period of 14 days and sacrificed on Day 15 to assess reversibility of any toxicity.

The following parameters were evaluated: mortality, daily clinical observations, weekly body weights, weekly food consumption, haematology, biochemistry, urinalysis, organ weights and gross necropsy on day of sacrifice. Extensive histopathology was performed on all animals.

No mortalities related to treatment were observed in either the vehicle or the treated groups during both treatment and recovery periods. The test item produced no clinical abnormalities related to treatment in any animal during the 2-day and 15-day experimental periods. Treated and vehicle control groups displayed comparable body weights gains over the 2-day and 15-day experimental periods. Feed intake was similar in control and treated groups for the 2-day and 15-day experimental periods. Haematology, blood biochemistry and urine analysis revealed no test item-related effects. No macroscopic abnormalities were identified during the necropsy of all animals. There was no evidence of any test item-related effect on organ weight and all the tissues examined histopathologically in this study.

Under the conditions of the study, the test item administered intravenously at 50, 250 and 1000 μ g/kg in the Sprague Dawley rat produced no toxic effects. The No Observed Adverse Effect level (NOAEL) is therefore 1000 μ g/kg (1 mg/kg).

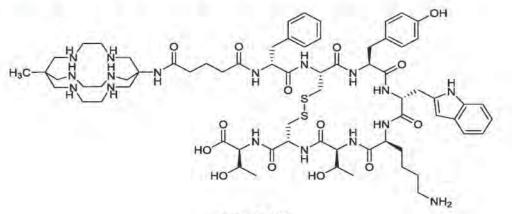
The NOAEL of 1 mg/kg in rats corresponds to a Human Equivalent Dose (HED) of 0.16 mg/kg, or a total dose of 11.2 mg in a patient with a weight of 70 kg. The maximum possible total dose in this clinical trial will be 0.02 mg (20 micrograms) per patient. The NOAEL therefore represents a safety margin of 50 times the maximum human dose of SARTATE. As the dose of ⁶⁴Cu-SARTATE to be administered to patients is determined by activity (200 MBq), it is expected that the likely dose of SARTATE actually injected will be a fraction of the total possible dose, which increases the safety margin substantially.

Example 9 – In vitro genotoxicity of SARTATE

To evaluate the mutagenic potential of SARTATE, GLP AMES testing was performed on solutions of SARTATE-copper-complex (SCC) and unlabeled SARTATE ligand (SL) at a 1:1 ratio. The SL:SCC solution did not induce an appropriate fold increase in the mean revertants per plate over the mean revertants per plate of the appropriate vehicle control. SL:SCC solution did not exhibit any cytotoxicity at the dose levels used with any of the 5 tester strains. The product is considered to be non-mutagenic.

What is claimed is:

 An aqueous formulation for parenteral administration comprising a compound of Formula (I), or a salt thereof, complexed with a Cu ion



Formula (I)

the formulation further comprising:

about 7 to about 13% (v/v) ethanol; about 0.3 to about 1.2% (w/v) sodium chloride; and about 0.02 to about 0.1% (w/v) gentisic acid, or a salt thereof;

wherein the formulation has a pH of between about 4 to about 8.

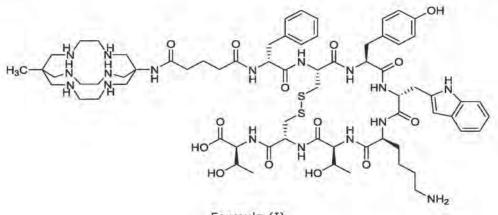
2. An aqueous formulation according to claim 1, wherein the formulation comprises:

about 10% (v/v) ethanol; about 0.9% (w/v) sodium chloride; about 0.06% (w/v) gentisic acid, or a salt thereof;

wherein the formulation comprises an acetate salt; and wherein the formulation has a pH of about 6.0.

3. An aqueous formulation for parenteral administration comprising a compound of Formula (I), or a salt thereof, complexed with a Cu ion

Evergeen Ex. 1004 210 of 324



Formula (I)

the formulation further comprising:

about 7 to about 13% (v/v) ethanol; about 0.3 to about 1.2% (w/v) sodium chloride; about 0.02 to about 0.1% (w/v) gentisic acid, or a salt thereof; and about 1.0 to about 4.0 mg/mL L-methionine, or a salt thereof;

wherein the formulation has a pH of between about 4 to about 8.

4. An aqueous formulation according to claim 3, wherein the formulation comprises:

about 10% (v/v) ethanol; about 0.9% (w/v) sodium chloride; about 0.06% (w/v) gentisic acid, or a salt thereof; and about 2.5 mg/mL L-methionine, or a salt thereof;

wherein the formulation comprises an acetate salt; and wherein the formulation has a pH of about 6.0.

- An aqueous formulation according to any one of claims 1 to 4, wherein the compound of Formula (I) is in the form of an acetate salt.
- An aqueous formulation according to any one of claims 1 to 5, wherein the formulation comprises an acetate salt as a buffering agent.
- An aqueous formulation according to any one of claims 1 to 6, wherein the gentisic acid salt is sodium gentisate.
- An aqueous formulation according to any one of claims 1 to 7, wherein the concentration of gentisic acid, or a salt thereof, is no more than 0.056% (w/v).
- An aqueous formulation according to any one of claims 1 to 7, wherein the Cu ion is a Cu radioisotope.

- 10. An aqueous formulation according to claim 9, wherein the Cu radioisotope is selected from the group consisting of ⁶⁰Cu, ⁶¹Cu, ⁶⁴Cu and ⁶⁷Cu.
- A process for preparing an aqueous formulation comprising a compound of Formula

 (I) complexed with a Cu ion, the method comprising the steps of:
 - preparing a buffering solution of an acetate salt, wherein the buffering solution further comprises ethanol and gentisic acid, or a salt thereof;
 - dissolving a compound of Formula (I), or a salt thereof, in the buffering solution obtained from step i);
 - iii) adding a solution of a Cu ion to the solution obtained from step ii);
 - iv) filtering the solution obtained from step iii) on to a stationary phase; and
 - v) washing the stationary phase of step iv) with ethanol and saline;

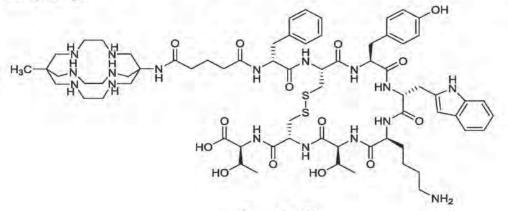
to recover an aqueous formulation comprising a compound of Formula (I), or a salt thereof, complexed with a Cu ion.

- 12. A process for preparing an aqueous formulation comprising a compound of Formula(I) complexed with a Cu ion, the method comprising the steps of:
 - preparing a buffering solution of an acetate salt, wherein the buffering solution further comprises ethanol and gentisic acid, or a salt thereof;
 - ii) dissolving a compound of Formula (I), or a salt thereof, in the buffering solution obtained from step i);
 - iii) adding a solution of a Cu ion to the solution obtained from step ii);
 - iv) filtering the solution obtained from step iii) on to a stationary phase; and
 - washing the stationary phase of step iv) with ethanol and saline into a solution of L-methionine;

to recover an aqueous formulation comprising a compound of Formula (I), or a salt thereof, complexed with a Cu ion.

- A process according to claim 11 or 12, wherein the acetate salt of the buffering solution is ammonium acetate.
- A process according to any one of claims 11 to 13, wherein the concentration of the buffering solution of an acetate salt is about 0.1 mol/L.
- 15. A process according to any one of claims 11 to 14, wherein the ethanol is present in the buffering solution at a concentration of about 4% to about 10% (v/v).
- 16. A process according to any one of claims 11 to 15, wherein the buffering solution contains sodium gentisate.
- A process according to any one of claims 11 to 16, wherein the solution of a Cu ion is a solution in hydrochloric acid.
- A process according to claim 17, wherein the concentration of the hydrochloric acid solution is from about 0.01 to about 0.10 mol/L.

- A process according to claim 17 or 18, wherein the concentration of the hydrochloric acid solution is about 0.02 mol/L.
- 20. A process according to any one of claims 11 to 19, wherein the Cu ion is a Cu radioisotope is selected from the group consisting of ⁶⁰Cu, ⁶¹Cu, ⁶⁴Cu and ⁶⁷Cu.
- A process according to any one of claims 11 to 20, wherein the Cu ion is obtained from a chloride salt of the Cu ion.
- A process according to claim 12, wherein the concentration of the solution of Lmethionine is about 2.5 mg/mL.
- 23. An aqueous formulation prepared by a process of any one of claims 11 to 22.
- 24. A kit for making an aqueous formulation for parenteral administration comprising a compound of Formula (I), or a salt thereof, complexed with a Cu ion, the kit comprising:

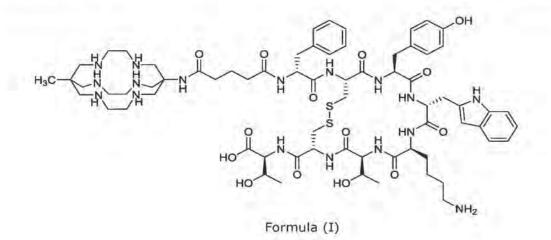


Formula (I)

a container comprising a lyophilised compound of Formula (I), or a salt thereof; a container comprising a solution of a Cu ion; and

instructions for preparing an aqueous formulation according to any one of claims 1 to 10, including the addition of a buffered solution of ethanol, sodium chloride and gentisic acid, or a salt thereof.

25. A kit for making an aqueous formulation for parenteral administration comprising a compound of Formula (I) complexed with a Cu ion, or a salt thereof, the kit comprising:



a container comprising a lyophilised compound of Formula (I), or a salt thereof; a container comprising a solution of a Cu ion;

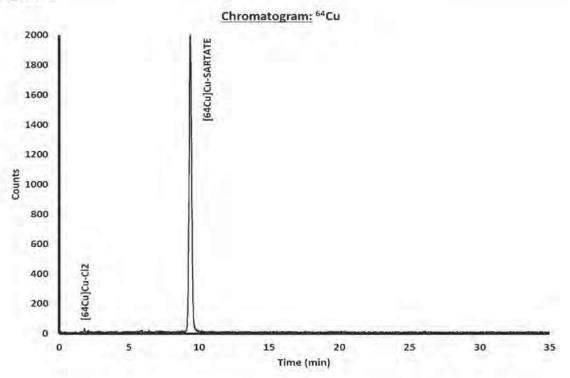
a container comprising a buffered solution of ethanol, sodium chloride and gentisic acid, or a salt thereof; and

instructions for preparing an aqueous formulation according to any one of claims 1 to 10, including the addition of a buffered solution of ethanol, sodium chloride and gentisic acid, or a salt thereof.

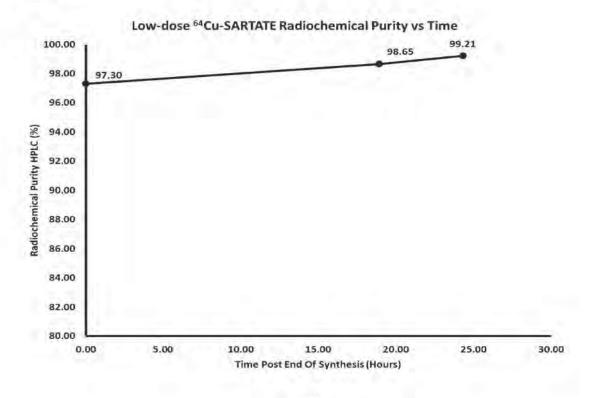
26. A kit according to claim 24 or 25, wherein the container comprising a buffered solution of ethanol, sodium chloride and gentisic acid further comprises Lmethionine, or a salt thereof.

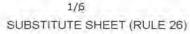
27. A method for radioimaging, diagnosing or treating a cancer, the method comprising administering to a subject in need thereof an aqueous formulation according to any one of claims 1 to 10.

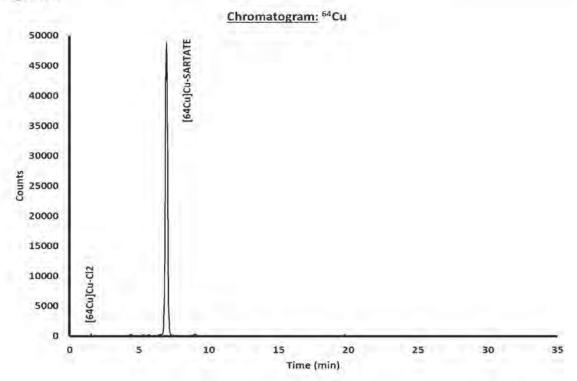




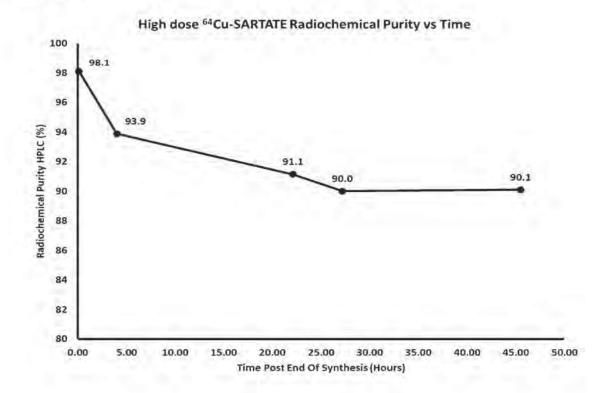


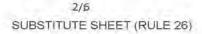


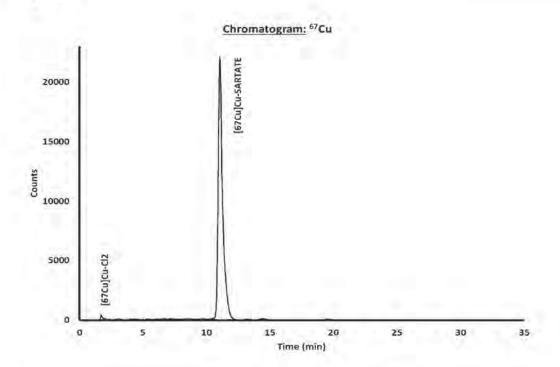




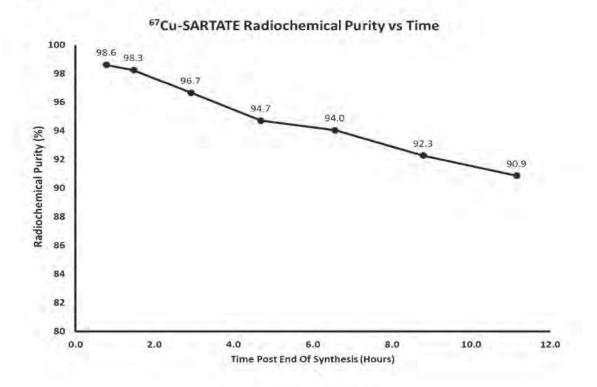












3/6 SUBSTITUTE SHEET (RULE 26)

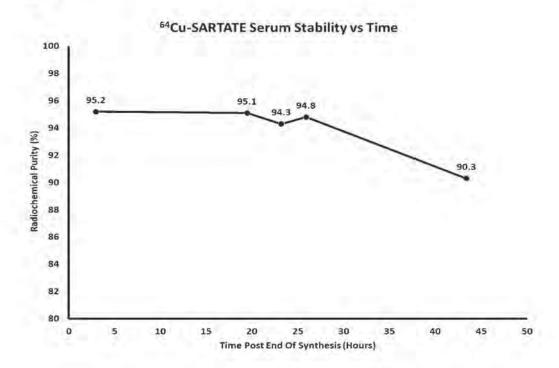
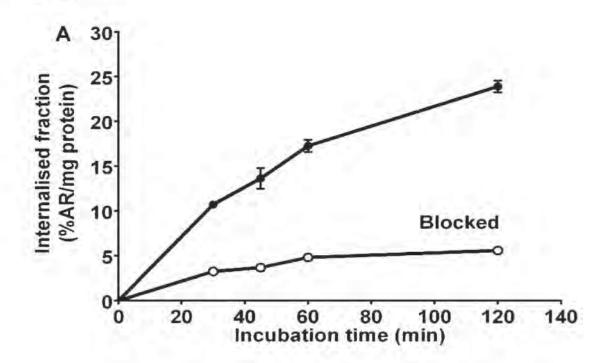
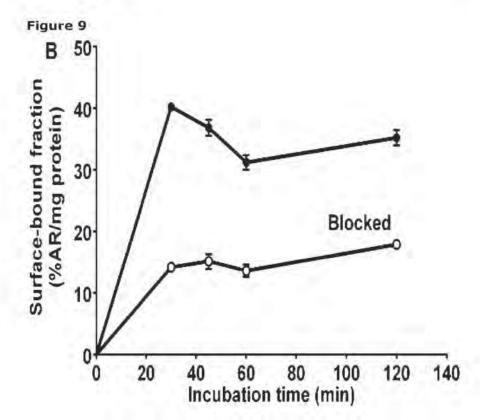


Figure 8




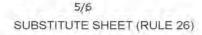
4/6 SUBSTITUTE SHEET (RULE 26)

> Evergeen Ex. 1004 218 of 324









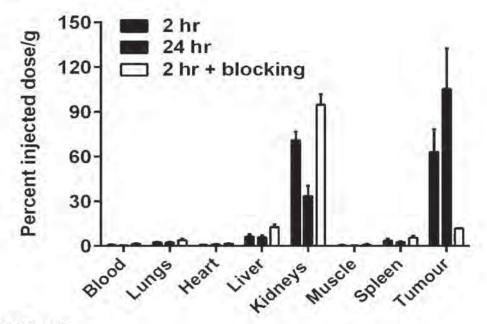
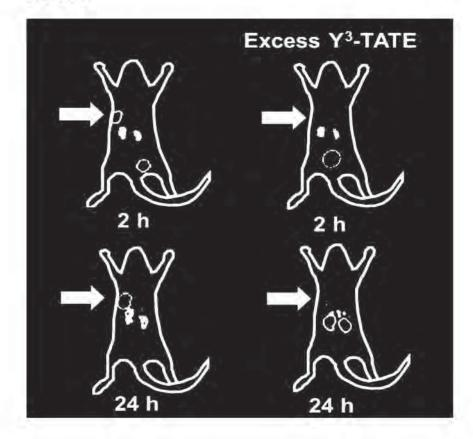


Figure 12



6/5 SUBSTITUTE SHEET (RULE 26)

A. CLASSIFICATION OF SUBJECT MATTER A61K 51/08 (2006.01)

According to International Patent Classification (IPC) or to both national classification and IPC

B. FIELDS SEARCHED

Minimum documentation searched (classification system followed by classification symbols)

Documentation searched other than minimum documentation to the extent that such documents are included in the fields searched

Electronic data base consulted during the international search (name of data base and, where practicable, search terms used)

PATENW (Sartate, mecosar octeride, Gentisic acid, radiolysis, radio protectant, IPC/CPC A61K 51/08, IPC/CPC A61K47/10)

MEDLINE, HCA, BIOSIS, EMBASE (Sartate, mecosar octeride, Gentisic acid, radiolysis, radio protectant, 490-79-9, 59-51-8, 63-68-3, 64-17-5, M Harris, E Van Dam, C Jeffery

Internal IP Australia databases (M Harris, E Van Dam, C Jeffery)

C. DOCUMENTS CONSIDERED TO BE RELEVANT Category* Citation of document, with indication, where appropriate, of the relevant passages Relevant to claim No. Documents are listed in the continuation of Box C X See patent family annex X Further documents are listed in the continuation of Box C Special categories of cited documents: document defining the general state of the art which is not "A" "T" later document published after the international filing date or priority date and not in considered to be of particular relevance conflict with the application but cited to understand the principle or theory underlying the invention "E" document of particular relevance: the claimed invention cannot be considered novel earlier application or patent but published on or after the "X" international filing date or cannot be considered to involve an inventive step when the document is taken alone "I" document which may throw doubts on priority claim(s) or "Y" document of particular relevance: the claimed invention cannot be considered to which is cited to establish the publication date of another involve an inventive step when the document is combined with one or more other citation or other special reason (as specified) such documents, such combination being obvious to a person skilled in the art "O" document referring to an oral disclosure, use, exhibition "&" document member of the same patent family or other means "P" document published prior to the international filing date but later than the priority date claimed Date of the actual completion of the international search Date of mailing of the international search report 18 April 2018 18 April 2018 Name and mailing address of the ISA/AU Authorised officer AUSTRALIAN PATENT OFFICE Neal Dalton PO BOX 200, WODEN ACT 2606, AUSTRALIA AUSTRALIAN PATENT OFFICE (ISO 9001 Quality Certified Service) Email address: pct@ipaustralia.gov.au Telephone No. +61399359615

Form PCT/ISA/210 (fifth sheet) (July 2009)

C (Continua	tion). DOCUMENTS CONSIDERED TO BE RELEVANT	International application No. PCT/AU2017/051205
Category*	Citation of document, with indication, where appropriate, of the relevant passages	Relevant to claim No.
x	Paterson, B. M. et al. "PET imaging of tumours with a 64Cu labeled macrobicyclic cage amine ligand tethered to Tyr3-octreotate" Dalton Trans., 2014, Vol.43, 1pages 386-1396 see page 1393 SarTATE, page 1393 Preparation of 64CuSarTATE, page 1394 Small animal PET imaging	1-27
Α	WO 2008/009444 A1 (Adrianus A. Vandulmen) 24 January 2008 see page 7 lines 5-15	1-23, 25-27
Λ	Hicks. R, et al. "First-Time-in-Human Trial of Cu-64 MeCOSAR- octreotate (CuSARTATE) for Imaging and Dosimetry Estimation in Neuroendocrine Tumor (NET)" J Nucl Med May 1, 2016 vol. 57 no. supplement 2, abstract 26	1-27
Α	Eleni Gourni et al. "Copper-64 Labeled Macrobicyclic Sarcophagine Coupled to a GRP Receptor Antagonist Shows Great Promise for PET Imaging of Prostate Cancer" Mol. Pharmaceutics, 2015, vol. 12 No. 8, pages 2781–2790	I-27
A	Paterson, B. M. et al. "Bifunctional ⁶⁴ Cu-labelled macrobicyclic cage amine isothiocyanates for immuno-positron emission tomography" Dalton Trans., 2015, Vol. 44, pages 4901-4909.	1-27
	<u></u>	
	7ISA/210 (fifth sheet) (July 2009)	

	International application No. PCT/AU2017/051205							
Information on patent family members PCT/AU2017/051205 This Annex lists known patent family members relating to the patent documents cited in the above-mentioned international search eport. The Australian Patent Office is in no way liable for these particulars which are merely given for the purpose of information								
Patent Document/s Cited in Search Report Patent Family Member/s								
Publication Number	Publication Date	Publication Number	Publication Date					
WO 2008/009444 A1	24 January 2008	WO 2008009444 A1	24 Jan 2008					
		End of Annex						

PATENT APPLICATION FEE DETERMINATION RECORD Substitute for Form PTO-875						RECORD		n or Docket Number 16/175,239	Filing Date 10/30/2018	To be Maile
						ATION AS FIL	ED		ARGE 🗌 SM	
				Calumn 1	Sec. 2. 31. 5	bai Seconderate	ED - PAI	11	_	
-	FOR	_	-	Column 1 MBER FIL		(Column 2) NUMBER EXTRA	-	BATE (\$)	1	FEE (\$)
BASIC FEE			N/A	N/A N/A		N/A				
(37 CFB 1.16(a), (b), or (c)) SEARCH FEE			N/A		N/A		N/A			
-	(37 CFR 1.16(k), (i), or EXAMINATION FEE		-		_		-		-	
1.	(37 CFR 1.16(o), (p), c		_	N/A		N/A		N/A		
¢	AL CLAIMS FR 1.16(i))			mìr	ius 20 =			x \$100 =	1	
	EPENDENT CLAIM (FR 1.16(h))	S	-	m	inus 3 =			x \$460 =	1000	
C	PPLICATION SIZE FR 1.16(s))		of pap for sm fractic CFR	per, the a nall entity on thereo 1.16(s).	application size f y) for each additi of. See 35 U.S.C	gs exceed 100 s ee due is \$310 (ional 50 sheets o . 41(a)(1)(G) and	(\$155 or	1223	1=	
-	MULTIPLE DEPENI				Here a				1.	
	e difference in colun	nn 1 is less	s than ze	ro, enter	"0" in column 2.			TOTAL	1	
Ine					No LALLE A.M.L.C.				10	
Ine					APPLICAT	ION AS AME	NDED - P	ARTII	6	1
		(Colum	_		(Column 2)	ION AS AME	1999 - 1999 - 1999 1999 - 1999 - 1999	ARTII	6 1	-
	04/24/2019	(Colum CLAIMS REMAIN AFTER AMENDI	IING		and a second second second	1. 1. 1. 1. 1. 1. 1. 1. 1. 1. 1. 1. 1. 1)	ART II RATE (\$)	ADDIT	IONAL FEE (\$)
	04/24/2019 Total	CLAIMS REMAIN AFTER	IING	Minus	(Column 2) HIGHEST NUMBER PREVIOUSLY	(Column 3)		ADDIT	10NAL FEE (\$)
	04/24/2019 Total (37 CFR 1.16(0)) Independent	CLAIMS REMAIN AFTER AMENDI	IING	Minus	(Column 2) HIGHEST NUMBER PREVIOUSLY PAID FOR	(Column 3 PRESENT EX)	RATE (\$)	ADDIT	
	04/24/2019 Total (37 CFR 1.18(n)	CLAIMS REMAIN AFTER AMENDI * 26 * 2	IING MENT	Minus	(Column 2) HIGHEST NUMBER PREVIOUSLY PAID FOR ** 22 *** 3	(Column 3 PRESENT EX = 4)	RATE(\$) x \$100 =	ADDIT	400
	04/24/2019 Total 37 CFR 1.18(0) Independent (37 CFR 1.16(h)) Application S FIRST PRES	CLAIMS REMAIN AFTER AMENDI *26 *2 Size Fee	IING MENT (37 CFF	Minus 7 1,16(s)	(Column 2) HIGHEST NUMBER PREVIOUSLY PAID FOR ** 22 *** 3	(Column 3 PRESENT EX = 4) TRA	RATE(\$) x \$100 =	ADDIT	400
	04/24/2019 Total (37 CFR 1.18(0)) Independent (37 CFR 1.16(b)) Application 5	CLAIMS REMAIN AFTER AMENDI *26 *2 Size Fee	IING MENT (37 CFF	Minus 7 1,16(s)	(Column 2) HIGHEST NUMBER PREVIOUSLY PAID FOR ** 22 *** 3	(Column 3 PRESENT EX = 4 = 0) TRA	HATE (\$) x \$100 = x \$460 =		400 0
	04/24/2019 Total 37 CFR 1.18(0) Independent (37 CFR 1.16(h)) Application S FIRST PRES	CLAIMS REMAIN AFTER AMENDI *26 *2 Size Fee	IING MENT (37 CFF ON OF	Minus 7 1,16(s)	(Column 2) HIGHEST NUMBER PREVIOUSLY PAID FOR ** 22 *** 3	(Column 3 PRESENT EX = 4 = 0	TRA	RATE(\$) x \$100 =		400
	04/24/2019 Total 37 CFR 1.18(0) Independent (37 CFR 1.16(h)) Application S FIRST PRES	CLAIMS REMAIN AFTER AMENDI * 26 * 2 Size Fee SENTATI	IING MENT (37 CFF ON OF ON OF MS VING ER	Minus 7 1,16(s)	(Column 2) HIGHEST NUMBER PREVIOUSLY PAID FOR ** 22 *** 3) LE DEPENDEN	(Column 3 PRESENT EX = 4 = 0 T CLAIM (37 CF	TRA	HATE (\$) x \$100 = x \$460 =		400 0
	04/24/2019 Total 37 CFR 1.18(0) Independent (37 CFR 1.16(h)) Application S FIRST PRES	CLAIMS REMAIN AFTER AMENDI *26 *2 Size Fee SENTATI CLAIM REMAIN AFTE	IING MENT (37 CFF ON OF ON OF MS VING ER	Minus 7 1,16(s)	(Column 2) HIGHEST NUMBER PREVIOUSLY PAID FOR 22 23 24 25 25 20 20 20 20 20 20 20 20 20 20 20 20 20	(Column 3 PRESENT EX = 4 = 0 T CLAIM (37 CF (Column 3	TRA	RATE (\$) x \$ 100 = x \$ 460 = TOTAL ADD'L FEE		400 0 400
	04/24/2019 Total S7 CFR 1.16(0) Independent (27 CFR 1.16(b)) Application S FIRST PRES 1.16(j)) Total	CLAIMS REMAIN AFTER AMENDI *26 *2 Size Fee SENTATI (Colum CLAIR REMAIN AFTE AMEND	IING MENT (37 CFF ON OF ON OF MS VING ER	Minus R 1.16(s) MULTIP	(Column 2) HIGHEST NUMBER PREVIOUSLY PAID FOR ** 22 *** 3) LE DEPENDEN (Column 2) HIGHEST NUMBER PREVIOUSLY PAID FOR	(Column 3 PRESENT EX = 4 = 0 T CLAIM (37 CF (Column 3 PRESENT EX	TRA	RATE (\$) x \$ 100 = x \$ 460 = TOTAL ADD'L FEE RATE (\$)		400 0 400
	04/24/2019 Total (37 CFR 1.16(0)) Independent (37 CFR 1.16(0)) Application 5 FIRST PRES 1.16(j)) Total (37 CFR 1.16(0)) Independent	CLAIMS REMAIN AFTER AMENDI * 26 * 2 Size Fee SENTATI CLAIN REMAIN AFTE AMENDI *	IING MENT (37 CFF ON OF MS VING ER MENT	Minus R 1.16(s) MULTIP Minus Minus	(Column 2) HIGHEST NUMBER PREVIOUSLY PAID FOR ** 22 *** 3) LE DEPENDEN (Column 2) HIGHEST NUMBER PREVIOUSLY PAID FOR **	(Column 3 PRESENT EX = 4 = 0 T CLAIM (37 CF (Column 3 PRESENT EX	TRA	RATE (\$) x \$ 100 = x \$ 460 = TOTAL ADD'L FEE RATE (\$) x \$ 0 =		400 0 400
	04/24/2019 Total (37 CFR 1.16(0)) Application 5 FIRST PRES 1.16(j)) Total (37 CFR 1.16(0)) Independent (37 CFR 1.16(0)) Application 5 FIRST PRES FIRST PRES	CLAIMS REMAIN AFTER AMENDI * 26 * 2 Size Fee SENTATI CLAIF REMAIN AFTE AMENDI * *	IING MENT (37 CFF ON OF MS VING ER MENT (37 CFF	Minus R 1.16(s) MULTIP Minus Minus R 1.16(s)	(Column 2) HIGHEST NUMBER PREVIOUSLY PAID FOR ** 22 *** 3) LE DEPENDEN (Column 2) HIGHEST NUMBER PREVIOUSLY PAID FOR ** ***	(Column 3 PRESENT EX = 4 = 0 T CLAIM (37 CF (Column 3 PRESENT EX	TRA	RATE (\$) x \$ 100 = x \$ 460 = TOTAL ADD'L FEE RATE (\$) x \$ 0 =		400 0 400
	04/24/2019 Total (37 CFR 1.16(0)) Application 5 FIRST PRES 1.16(j)) Total (37 CFR 1.16(0)) Total (37 CFR 1.16(0)) Application 5	CLAIMS REMAIN AFTER AMENDI * 26 * 2 Size Fee SENTATI CLAIF REMAIN AFTE AMENDI * *	IING MENT (37 CFF ON OF MS VING ER MENT (37 CFF	Minus R 1.16(s) MULTIP Minus Minus R 1.16(s)	(Column 2) HIGHEST NUMBER PREVIOUSLY PAID FOR ** 22 *** 3) LE DEPENDEN (Column 2) HIGHEST NUMBER PREVIOUSLY PAID FOR ** ***	(Column 3 PRESENT EX = 4 = 0 T CLAIM (37 CF (Column 3 PRESENT EX =	TRA	HATE (\$) x \$100 = x \$460 = TOTAL ADD'L FEE RATE (\$) x \$0 = x \$0 =	ADDIT	400 0 400
	04/24/2019 Total (37 CFR 1.16(0)) Application 5 FIRST PRES 1.16(j)) Total (37 CFR 1.16(0)) Independent (37 CFR 1.16(0)) Application 5 FIRST PRES FIRST PRES	CLAIMS REMAIN AFTER AMENDI * 26 * 2 Size Fee SENTATION (Colum CLAIN REMAIN AFTE AMENDI * Size Fee SENTATION	IING MENT (37 CFF ON OF MS VING ER MENT (37 CFF ON OF	Minus R 1.16(s) MULTIP Minus Minus R 1.16(s) MULTIP	(Column 2) HIGHEST NUMBER PREVIOUSLY PAID FOR ** 22 *** 3) LE DEPENDEN (Column 2) HIGHEST NUMBER PREVIOUSLY PAID FOR ** **) LE DEPENDEN	(Column 3 PRESENT EX = 4 = 0 T CLAIM (37 CF (Column 3 PRESENT EX = = T CLAIM (37 CF	TRA	RATE (\$) x \$ 100 = x \$ 460 = TOTAL ADD'L FEE RATE (\$) x \$ 0 =	ADDIT	400 0 400

This collection of information is required by 37 CFR 1.16. The information is required to obtain or retain a benefit by the public which is to file (and by the USPTO to process) an application. Confidentiality is governed by 35 U.S.C. 122 and 37 CFR 1.14. This collection is estimated to take 12 minutes to complete, including gathering, preparing, and submitting the completed application form to the USPTO. Time will vary depending upon the individual case. Any comments on the amount of time you require to complete this form and/or suggestions for reducing this burden, should be sent to the Chief Information Officer, U.S. Patent and Trademark Office, U.S. Department of Commerce, P.O. Box 1450, Alexandria, VA 22313-1450. DO NOT SEND FEES OR COMPLETED FORMS TO THIS ADDRESS. SEND TO: Commissioner for Patents, P.O. Box 1450, Alexandria, VA 22313-1450.

If you need assistance in completing the form, call 1-800-PTO-9199 and select option 2.

A CONTRACTOR		UNITED STATES DEPARTMENT OF COMMERCE United States Patent and Trademark Office Address: COMMISSIONER FOR PATENTS P.O. Box. 1450 Alexandria, Virginia 22313-1450 www.uspfo.gov		
APPLICATION NO.	FILING DATE	FIRST NAMED INVENTOR	ATTORNEY DOCKET NO.	CONFIRMATION NO
16/175,239	10/30/2018	Francesco de Palo	PAT058197-US-CNT02	1061
	7590 04/29/2019	DODATION	EXAM	INER.
INTELLECTU	IARMACEUTICAL CO AL PROPERTY DEPAR	PERREIRA, MI	ELISSA JEAN	
ONE HEALTH EAST HANOV	PLAZA 433/2 ER, NJ 07936-1080		ART UNIT	PAPER NUMBER
			1618	-
			NOTIFICATION DATE	DELIVERY MODE

Please find below and/or attached an Office communication concerning this application or proceeding.

The time period for reply, if any, is set in the attached communication.

Notice of the Office communication was sent electronically on above-indicated "Notification Date" to the following e-mail address(es):

phip.patents@novartis.com

PTOL-90A (Rev. 04/07)

	Application No. 16/175,239	Applicant(s) de Palo et al.		
Applicant-Initiated Interview Summary	Examiner MELISSA J PERREIRA	Art Unit 1618	AIA (First Inventor to File) Status Yes	Page 1 of 2
All participants (applicant, applicants representative, PT	O personnel):	1-	1.5.5	-
1. MELISSA J PERREIRA (Examiner); Telephonic	2. Lian Ouya	ang (Atto	mey of Record); Telep	ohonic
Date of Interview: 24 April 2019				
Claims Discussed: 1 Prior Art Discussed: Chen				
Brief Description of the main topic(s) of discussion: of the stabilizers when it comes to which stabilizer to us scheme.				
Brief Description of the main topic(s) of discussion: of the stabilizers when it comes to which stabilizer to us	e in a reaction s illizers in the fina	scheme a	nd when to use it in a	reaction
Brief Description of the main topic(s) of discussion: of the stabilizers when it comes to which stabilizer to us scheme. Applicant asserts that the total concentration of the stab	e in a reaction s illizers in the fina ims. ncentration gent	scheme a al solutio	nd when to use it in a n of Chen is much hig	reaction

The total concentration of final solution of Chen is higher than the total concentration of final solution of the instant claims.

/MELISSA J PERREIRA/ Examiner, Art Unit 1618		
the application file. It is the applicants by the Examiner and the Examiner has	written statement as to the substance of the inter responsibility to provide the written statement, us indicated that a written summary will be provide	nless the interview was initiated
Please further see: MPEP 713.04		
Tille 37 Code of Federal Regulations (CFR) § 1 37 CFR § 1.2 Business to be transacted in writi		
J.S. Patent and Trademark Office PTOL-413/413b (Rev. 01/01/2015)	Interview Summary	Paper No. 20190424

Applicant recordation instructions: The formal written reply to the last Office action must include the substance of the interview. (See MPEP section 713.04). If a reply to the last Office action has already been filed, applicant is given a non-extendable period of the longer of one month or thirty days from this interview date, or the mailing date of this interview summary form, whichever is later, to file a statement of the substance of the interview.

Examiner recordation instructions: Examiners must summarize the substance of any interview of record. A complete and proper recordation of the substance of an interview should include the items listed in MPEP 713.04 for complete and proper recordation including the identification of the general thrust of each argument or issue discussed, a general indication of any other pertinent matters discussed regarding patentability and the general results or outcome of the interview, to include an indication as to whether or not agreement was reached on the issues raised.

2.2.2.2.1	ARK OFFICE UNITED STATES DEPARTMENT OF COMMERCE United States Patent and Trademark Office Address COMMISSIONEL FOR PATENTS PO Box 1450 Alexandria, Vignus 72313-1450 www.arthougov		
FILING OR 371(C) DATE	FIRST NAMED APPLICANT	ATTY. DOCKET NO./ITTLE	
10/30/2018	Francesco de Palo	PAT058197-US-CNT02 CONFIRMATION NO. 1061	
	POA ACC	EPTANCE LETTER	
TY DEPARTMENT 2		*OC000000107718475*	
	20 St 11 State of St	United State Address COMM PO Bro Advasad FILING OR 371(C) DATE FILING OR 371(C) DATE FIRST NAMED APPLICANT 10/30/2018 Francesco de Palo POA ACC FICAL CORPORATION TY DEPARTMENT 2	

Date Mailed: 04/29/2019

NOTICE OF ACCEPTANCE OF POWER OF ATTORNEY

This is in response to the Power of Attorney filed 04/24/2019.

The Power of Attorney in this application is accepted. Correspondence in this application will be mailed to the above address as provided by 37 CFR 1.33.

Questions about the contents of this notice and the requirements it sets forth should be directed to the Office of Data Management, Application Assistance Unit, at (571) 272-4000 or (571) 272-4200 or 1-888-786-0101.

/zabraha/

page 1 of 1

APPLICATION NUMBER	FILING or 371(c) DATE	GRP ART UNIT	FIL FEE REC'D	ATTY.DOCKET.NO	TOT CLAIMS IND CLAIMS
16/175.239	10/30/2018	1618	2480	PAT058197-US-CNT02	22 2
				co	NFIRMATION NO. 106
095				UPDATED FI	LING RECEIPT
	HARMACEUTI			Distance and the second se	
	AL PROPERTY	DEPARTI	MENT		00000 102536619
ONE HEALTH	I PLAZA 433/2	1080			

Receipt is acknowledged of this non-provisional utility patent application. The application will be taken up for examination in due course. Applicant will be notified as to the results of the examination. Any correspondence concerning the application must include the following identification information: the U.S. APPLICATION NUMBER, FILING DATE, NAME OF FIRST INVENTOR, and TITLE OF INVENTION. Fees transmitted by check or draft are subject to collection.

Please verify the accuracy of the data presented on this receipt. If an error is noted on this Filing Receipt, please submit a written request for a corrected Filing Receipt, including a properly marked-up ADS showing the changes with strike-through for deletions and underlining for additions. If you received a "Notice to File Missing Parts" or other Notice requiring a response for this application, please submit any request for correction to this Filing Receipt with your reply to the Notice. When the USPTO processes the reply to the Notice, the USPTO will generate another Filing Receipt incorporating the requested corrections provided that the request is grantable.

Inventor(s)

Francesco de Palo, Ivrea, ITALY; Lorenza Fugazza, Ivrea, ITALY; Donato Barbato, Ivrea, ITALY; Maurizio Mariani, Ivrea, ITALY; Daniela Chicco, Albiano d'Ivrea, ITALY; Giovanni Tesoriere, Noicattaro, ITALY; Clementia Brambati, Torino, ITALY;

Applicant(s)

Advanced Accelerator Applications (Italy) Srl, Pozzilli, ITALY;

Power of Attorney: The patent practitioners associated with Customer Number 01095

Domestic Priority data as claimed by applicant

This application is a CON of 16/140,962 09/25/2018 which is a CIP of 16/045,484 07/25/2018

Foreign Applications (You may be eligible to benefit from the Patent Prosecution Highway program at the USPTO. Please see http://www.uspto.gov for more information.) INTERNATIONAL BUREAU OF THE WORLD INTELL PCT/IB2018/057415 09/25/2018 No Access Code Provided INTERNATIONAL BUREAU OF THE WORLD INTELL PCT/IB2018/055575 07/25/2018 No Access Code Provided

Permission to Access Application via Priority Document Exchange: Yes

Permission to Access Search Results: Yes

Applicant may provide or rescind an authorization for access using Form PTO/SB/39 or Form PTO/SB/69 as appropriate.

Projected Publication Date: 01/30/2020

Non-Publication Request: No

Early Publication Request: No Title

Stable, concentrated radionuclide complex solutions

Preliminary Class

424

Statement under 37 CFR 1.55 or 1.78 for AIA (First Inventor to File) Transition Applications: No

PROTECTING YOUR INVENTION OUTSIDE THE UNITED STATES

Since the rights granted by a U.S. patent extend only throughout the territory of the United States and have no effect in a foreign country, an inventor who wishes patent protection in another country must apply for a patent in a specific country or in regional patent offices. Applicants may wish to consider the filing of an international application under the Patent Cooperation Treaty (PCT). An international (PCT) application generally has the same effect as a regular national patent application in each PCT-member country. The PCT process **simplifies** the filing of patent applications on the same invention in member countries, but **does not result** in a grant of "an international patent" and does not eliminate the need of applicants to file additional documents and fees in countries where patent protection is desired.

Almost every country has its own patent law, and a person desiring a patent in a particular country must make an application for patent in that country in accordance with its particular laws. Since the laws of many countries differ in various respects from the patent law of the United States, applicants are advised to seek guidance from specific foreign countries to ensure that patent rights are not lost prematurely.

Applicants also are advised that in the case of inventions made in the United States, the Director of the USPTO must issue a license before applicants can apply for a patent in a foreign country. The filing of a U.S. patent application serves as a request for a foreign filing license. The application's filing receipt contains further information and guidance as to the status of applicant's license for foreign filing.

Applicants may wish to consult the USPTO booklet, "General Information Concerning Patents" (specifically, the section entitled "Treaties and Foreign Patents") for more information on timeframes and deadlines for filing foreign patent applications. The guide is available either by contacting the USPTO Contact Center at 800-786-9199, or it can be viewed on the USPTO website at http://www.uspto.gov/web/offices/pac/doc/general/index.html.

For information on preventing theft of your intellectual property (patents, trademarks and copyrights), you may wish to consult the U.S. Government website, http://www.stopfakes.gov. Part of a Department of Commerce initiative, this website includes self-help "toolkits" giving innovators guidance on how to protect intellectual property in specific page 2 of 4

countries such as China, Korea and Mexico. For questions regarding patent enforcement issues, applicants may call the U.S. Government hotline at 1-866-999-HALT (1-866-999-4258).

LICENSE FOR FOREIGN FILING UNDER

Title 35, United States Code, Section 184

Title 37, Code of Federal Regulations, 5.11 & 5.15

GRANTED

The applicant has been granted a license under 35 U.S.C. 184, if the phrase "IF REQUIRED, FOREIGN FILING LICENSE GRANTED" followed by a date appears on this form. Such licenses are issued in all applications where the conditions for issuance of a license have been met, regardless of whether or not a license may be required as set forth in 37 CFR 5.15. The scope and limitations of this license are set forth in 37 CFR 5.15(a) unless an earlier license has been issued under 37 CFR 5.15(b). The license is subject to revocation upon written notification. The date indicated is the effective date of the license, unless an earlier license of similar scope has been granted under 37 CFR 5.13 or 5.14.

This license is to be retained by the licensee and may be used at any time on or after the effective date thereof unless it is revoked. This license is automatically transferred to any related applications(s) filed under 37 CFR 1.53(d). This license is not retroactive.

The grant of a license does not in any way lessen the responsibility of a licensee for the security of the subject matter as imposed by any Government contract or the provisions of existing laws relating to espionage and the national security or the export of technical data. Licensees should apprise themselves of current regulations especially with respect to certain countries, of other agencies, particularly the Office of Defense Trade Controls, Department of State (with respect to Arms, Munitions and Implements of War (22 CFR 121-128)); the Bureau of Industry and Security, Department of Commerce (15 CFR parts 730-774); the Office of Foreign AssetsControl, Department of Treasury (31 CFR Parts 500+) and the Department of Energy.

NOT GRANTED

No license under 35 U.S.C. 184 has been granted at this time, if the phrase "IF REQUIRED, FOREIGN FILING LICENSE GRANTED" DOES NOT appear on this form. Applicant may still petition for a license under 37 CFR 5.12, if a license is desired before the expiration of 6 months from the filing date of the application. If 6 months has lapsed from the filing date of this application and the licensee has not received any indication of a secrecy order under 35 U.S.C. 181, the licensee may foreign file the application pursuant to 37 CFR 5.15(b).

SelectUSA

The United States represents the largest, most dynamic marketplace in the world and is an unparalleled location for business investment, innovation, and commercialization of new technologies. The U.S. offers tremendous resources and advantages for those who invest and manufacture goods here. Through SelectUSA, our nation works to promote and facilitate business investment. SelectUSA provides information assistance to the international investor community; serves as an ombudsman for existing and potential investors; advocates on behalf of U.S. cities, states, and regions competing for global investment; and counsels U.S. economic development organizations on investment attraction best practices. To learn more about why the United States is the best country in the world to develop technology, manufacture products, deliver services, and grow your business, visit <u>http://www.SelectUSA.gov</u> or call +1-202-482-6800.

page 4 of 4

Evergeen Ex. 1004 232 of 324

	TES PATENT AND TRADEMA	UNTTED ST United Stat Address: COM	tria, Virginia 22313-1450	
APPLICATION NUMBER	FILING OR 371(C) DATE	FIRST NAMED APPLICANT	ATTY. DOCKET NO./TITLE	
16/175,239	10/30/2018	Francesco de Palo	PAT058197-US-CNT02 CONFIRMATION NO. 1061	
1095 NOVARTIS PHARMACEU		37 CFR 1 LETTER	.48 ACKNOWLEDGEMENT	
INTELLECTUAL PROPERTY DEPARTMENT ONE HEALTH PLAZA 433/2 EAST HANOVER, NJ 07936-1080		*CC000000108536620*		
o was on the application			Date Mailed: 05/30/2019	

NOTICE OF ACCEPTANCE OF REQUEST UNDER 37 CFR 1.48(a)

This is in response to the applicant's request under 37 CFR 1.48(a) submitted on 01/19/2019.

The request under 37 CFR 1.48(a) to correct the inventorship, to correct or update the name of an inventor, or to correct the order of names of joint inventors is accepted.

Questions about the contents of this notice and the requirements it sets forth should be directed to the Office of Data Management, Application Assistance Unit, at (571) 272-4000 or (571) 272-4200 or 1-888-786-0101.

/ctuazon/

page 1 of 1

			UNITED STATES DEPARTMENT United States Patent and Trade Address: COMMISSIONER FOR PA P.O. Box 1450 Alexandria, Virginia 22313-1450 www.aspto.gov	mark Office ATENTS	
APPLICATION NO.	FILING DATE	FIRST NAMED INVENTOR	ATTORNEY DOCKET NO.	CONFIRMATION NO	
16/175,239	10/30/2018	Francesco de Palo	PAT058197-US-CNT02	1061	
	7590 06/05/2019	2DOD ATION	EXAMINER		
INTELLECTU	ARMACEUTICAL CO		PERREIRA, MI	ELISSA JEAN	
ONE HEALTH EAST HANOV	ER, NJ 07936-1080		ART UNIT	PAPER NUMBER	
			1618		
			NOTIFICATION DATE	DELIVERY MODE	
			06/05/2019	ELECTRONIC	

Please find below and/or attached an Office communication concerning this application or proceeding.

The time period for reply, if any, is set in the attached communication.

Notice of the Office communication was sent electronically on above-indicated "Notification Date" to the following e-mail address(es):

phip.patents@novartis.com

PTOL-90A (Rev. 04/07)

Office Action Summary		Application No. 16/175,239	Applicant(de Palo et a	
Off	ice Action Summary	Examiner MELISSA J PERREIRA	Art Unit AIA (FITF) Status 1618 Yes	
The M Period for Reply		on appears on the cover sheet with	the corresponde	nce address
A SHORTEN DATE OF THIS O - Extensions of lin date of this com - If NO period for - Failure to reply Any reply receiv	ED STATUTORY PERIOD FOR COMMUNICATION. me may be available under the provisions of 37 munication. reply is specified above, the maximum statutory within the set or extended period for reply will, b	REPLY IS SET TO EXPIRE <u>3</u> MO CFR 1.136(a), In no event, however, may a reply period will apply and will expire SIX (6) MONTH y statute, cause the application to become ABAN e mailing date of this communication, even if time	be timely filed after SI S from the mailing date IDONED (35 U.S.C. §	X (6) MONTHS from the mailin e of this communication. 133).
Status				
	nsive to communication(s) filed on	4/24/19.		
	and the last for the second second second for the second second second second second second second second second	FR 1.130(b) was/were filed on		
	지수는 것이 가지 않는 것 같아요. 것 같아 집에서 있는 것 같은 것이 있는 것 같아.	2b) I This action is non-final.	2	
		response to a restriction requiren		ring the interview on
4) Since the	his application is in condition for a	ection have been incorporated into illowance except for formal matters nder <i>Ex parte Quayle</i> , 1935 C.D. 1	, prosecution as	
Disposition of C				
and the set of the set of the set of the set	m(s) 1-26 is/are pending in the	application.		
	the above claim(s) is/are w			
the second second	m(s) is/are allowed.			
	m(s) 1-26 is/are rejected.			
	m(s) is/are objected to.			
If any claims have participating intelled	ctual property office for the correspon	on and/or election requirement y be eligible to benefit from the Patent ding application. For more information or send an inquiry to PPHfeedback@u	, please see	hway program at a
Application Pap			51.5 WT 77	
	ecification is objected to by the Ex	aminer.		
11) The dra	wing(s) filed on is/are: a)[accepted or b) objected to I	by the Examiner	\$1. T
	방법 이 가지 않는 것 같은 것 같은 것 같은 것이 가지 않았지? 것 같은 것이 있다.	o the drawing(s) be held in abeyance.		
Replace	ment drawing sheet(s) including the c	orrection is required if the drawing(s) is	objected to. See	37 CFR 1.121(d).
Priority under 35	5 U.S.C. § 119			
		oreign priority under 35 U.S.C. § 1	19(a)-(d) or (f).	
Certified co		a af that		
a) 🗌 Al				
1.0			polication Ma	
2.		ocuments have been received in A f the priority documents have been		the second se
	application from the Internation	al Bureau (PCT Rule 17.2(a)).		Survey and the
** See the attached	d detailed Office action for a list of the	e certified copies not received.		
Attachment(s)				
	ences Cited (PTO-892)	3) 🔲 Interview Sur	nmary (PTO-413)	
	closure Statement(s) (PTO/SB/08a and/o	Paper No(s)/	Vail Date	
J.S. Patent and Trademark Of PTOL-326 (Rev. 11-13)		Office Action Summary	Part of Paper No./	Mail Date 20190529

DETAILED ACTION

Notice of Pre-AIA or AIA Status

The present application, filed on or after March 16, 2013, is being examined under the first inventor to file provisions of the AIA.

Claims and Previous Objections/Rejections Status

Claims 1-26 are pending in the application. Claims 23-26 were newly added in the amendment filed 4/29/19.

The rejection of claims 1-22 under 35 U.S.C. 103 as being unpatentable over Chen et al. (US 2007/0269375A1) in view of Maus et al. (*Int. J. Diagnost. Imaging* **2014**, *1*, 5-12) is withdrawn.

The rejection of claims 1,9,10,12,13 and 19 on the ground of nonstatutory double patenting as being unpatentable over claims 20 and 21 of copending Application No. 16/175,261 (reference application) is maintained.

The rejection of claims 1-22 on the ground of nonstatutory double patenting as being unpatentable over claims 1-31 of copending Application No. 16/045,484 (reference application) is maintained.

Double Patenting

The nonstatutory double patenting rejection is based on a judicially created doctrine grounded in public policy (a policy reflected in the statute) so as to prevent the unjustified or improper timewise extension of the "right to exclude" granted by a patent and to prevent possible harassment by multiple assignees. A nonstatutory double patenting rejection is appropriate where the conflicting claims are not identical, but at least one examined application claim is not patentably distinct from the reference claim(s) because the examined application claim is either anticipated by, or would have been obvious over, the reference claim(s). See, e.g., *In re Berg*, 140 F.3d 1428, 46 USPQ2d 1226 (Fed. Cir. 1998); *In re* Goodman, 11 F.3d 1046, 29 USPQ2d 2010 (Fed. Cir. 1993); *In re Longi*, 759 F.2d 887, 225 USPQ 645 (Fed. Cir. 1985); *In re Van Ornum*, 686 F.2d 937, 214 USPQ 761 (CCPA 1982); *In re Vogel*, 422 F.2d 438, 164 USPQ 619 (CCPA 1970); *In re Thorington*, 418 F.2d 528, 163 USPQ 644 (CCPA 1969).

A timely filed terminal disclaimer in compliance with 37 CFR 1.321(c) or 1.321(d) may be used to overcome an actual or provisional rejection based on nonstatutory double patenting provided the reference application or patent either is shown to be commonly owned with the examined application, or claims an invention made as a result of activities undertaken within the scope of a joint research agreement. See MPEP § 717.02 for applications subject to examination under the first inventor to file provisions of the AIA as explained in MPEP § 2159. See MPEP § 706.02(l)(1) - 706.02(l)(3) for applications not subject to examination under the first inventor to file provisions of the AIA. A terminal disclaimer must be signed in compliance with 37 CFR 1.321(b).

The USPTO Internet website contains terminal disclaimer forms which may be used. Please visit www.uspto.gov/patent/patents-forms. The filing date of the application in which the form is filed determines what form (e.g., PTO/SB/25, PTO/SB/26, PTO/AIA/25, or PTO/AIA/26) should be used. A web-based eTerminal Disclaimer may be filled out completely online using web-screens. An eTerminal Disclaimer that meets all requirements is auto-processed and approved immediately upon submission. For more information about eTerminal Disclaimers, refer to

www.uspto.gov/patents/process/file/efs/guidance/eTD-info-l.jsp.

Claims 1,9,10,12,13 and 19 are provisionally rejected on the ground of nonstatutory double patenting as being unpatentable over claims 20 and 21 of copending Application No. 16/175,261 (reference application) as stated in the office action mailed 1/25/19. This is a provisional nonstatutory double patenting rejection because the patentably indistinct claims have not in fact been patented.

Claims 1-26 are provisionally rejected on the ground of nonstatutory double patenting as being unpatentable over claims 1-31 of copending Application No. 16/045,484 (reference application) as

Page 3

Application/Control Number: 16/175,239 Art Unit: 1618

stated in the office action mailed 1/25/19. This is a provisional nonstatutory double patenting rejection because the patentably indistinct claims have not in fact been patented.

Response to Arguments

Applicant's arguments, see Remarks/Arguments, filed 4/24/19, with respect to 35 U.S.C. 103 have been fully considered and are persuasive. The rejection of claims 1-22 has been withdrawn.

Applicant's arguments, see Remarks/Arguments, filed 4/24/19, with respect to the rejection(s) of claim(s) 1-22 under 35 U.S.C. 103 have been fully considered and are persuasive. Therefore, the rejection has been withdrawn. However, upon further consideration, a new ground(s) of rejection is made in view of de Blois et al. (*Appl. Radiat. Isotop.* **2014**, 85, 28-33) in view of Singh et al. (*Ind. J. Nucl. Med.* **2011**, *26*, 135-138) and RCM meeting (Development and preclinical evaluation of therapeutic radiopharmaceuticals based on 177Lu- and 90Y- labelled monoclonal antibodies and peptides: Stip, Republic of Macedonia October 01-05, 2012) and in further view of Maus et al. (*Int. J. Diagnost. Imaging* **2014**, *1*, 5-12) and Frilling et al. (*Surgery* **2006**, *140*, 968-977).

New Grounds of Rejection

Claim Rejections - 35 USC § 103

In the event the determination of the status of the application as subject to AIA 35 U.S.C. 102 and 103 (or as subject to pre-AIA 35 U.S.C. 102 and 103) is incorrect, any correction of the statutory basis for the rejection will not be considered a new ground of rejection if the prior art relied upon, and the rationale supporting the rejection, would be the same under either status.

The following is a quotation of 35 U.S.C. 103 which forms the basis for all obviousness rejections set forth in this Office action:

A patent for a claimed invention may not be obtained, notwithstanding that the claimed invention is not identically disclosed as set forth in section 102, if the differences between the claimed invention and the prior art are such that the claimed invention as a whole would have been obvious before the effective filing date of the claimed invention to a person having ordinary skill in the art to which the

claimed invention pertains. Patentability shall not be negated by the manner in which the invention was made.

Claims 1-26 is/are rejected under 35 U.S.C. 103 as being unpatentable over de Blois et al. (*Appl. Radiat. Isotop.* **2014**, 85, 28-33) in view of Singh et al. (*Ind. J. Nucl. Med.* **2011**, *26*, 135-138) and RCM meeting (Development and preclinical evaluation of therapeutic radiopharmaceuticals based on 177Luand 90Y- labelled monoclonal antibodies and peptides: Stip, Republic of Macedonia October 01-05, 2012) and in further view of Maus et al. (*Int. J. Diagnost. Imaging* **2014**, *1*, 5-12) Frilling et al. (*Surgery* **2006**, *140*, 968-977).

de Blois et al. (*Appl. Radiat. Isotop.* **2014**, 85, 28-33) discloses that ¹⁷⁷Lu-labelled somatostatin analogs can be stored and transported in a single vial ready to use liquid formulation up to 7 days after radiolabeling. The use of ethanol, in combination with a mixture of gentisic and ascorbic acid, has superior effects on stabilizing radiolabeled somatostatin analogs (abstract).

The typical reaction mixture for radiolabeling DOTA-TATE consisted of 60 MBq of ¹⁷⁷Lu in 0.01-0.05 M HCl with 2 nmol peptide dissolved in Milli-Q water, sodium acetate as buffer (2.5 M) and 10 µL of quenchers in a final volume of 0.14 mL (final pH 4-4.5). To inhibit oxidation and radiolysis, quenchers were added in various combinations and concentrations prior to radiolabeling. Quenchers included ascorbate, gentisic acid, ethanol and methionine. Any non-incorporated ¹⁷⁷Lu will be rapidly captured by the addition of DTPA. DOTA-TATE labelling at therapeutic level (patient's dose) was performed under the kit formulation as previously reported in a concentrated form (60GBq in 3 mL) (p29, 2.1. ¹¹¹In/¹⁷⁷Lu labelling of SS-analogs).

To obtain maximum protection of radiolabeled SS-analogs and minor effect in pharmaceutics, quencher concentration in reaction mixture was investigated time dependently. DOTA-TATE was radiolabeled with 60 MBq ¹⁷⁷Lu in the presence of different concentrations of quenchers and 2 nmol DOTA-TATE in a final volume of 0.14 mL. Ascorbic acid and gentisic acid were investigated with final concentrations of 1-20 mM, 1-50 mM for methionine and 2-20% (v/v) for ethanol (p29, 2.4. Optimizing

Application/Control Number: 16/175,239 Art Unit: 1618

quencher concentration). Under the experimental conditions the optimal quencher concentration were 3.5 mM for ascorbic and gentisic acid (p30, 3.2. Optimizing quencher concentration; Fig. 2). For example, a reaction mixture of 60MBq ¹⁷⁷Lu, 2nmol DOTA-TATE in 0.14 mL contains ascorbic and gentisic acid (3.5 mM) (p30, 3.3. Radiolabelled SS-analogs in the presence of quencher mixtures). The calculated dose during storage is shown in different volumes (5, 50 and 100 mL) of saline containing a therapeutic amount (3.7 GBq) of ¹⁷⁷Lu (p30, left column, first paragraph; Fig. 1).

The addition of ethanol clearly stabilized ¹¹¹In-DOTA-TATE during 7 days and [¹¹¹In-DTPA⁰]octreotide (OctreoScan®) during storage (p30, 3.3. Radiolabelled SS-analogs in the presence of quencher mixtures; Figs. 3 and 4). Intravenous administration of a ¹⁷⁷Lu-labelled SS-analogs mixture containing ethanol could lead to carcinoid syndrome (p31, 4.2. Addition of ethanol as a quencher).

de Blois et al. does not disclose 250-500 MBq/mL (i.e. 6.8-13.5 mCi/mL) or about 370 MBq/mL of radionuclide.

Singh et al. (*Ind. J. Nucl. Med.* **2011**, *26*, 135-138) discloses the administration of a 10 mCi dose of ¹⁷⁷Lu-DOTATATE for diagnostic scanning purposes of neuroendocrine tumors wherein whole body planar images and SPECT-CT images were obtained at 4,24 and 48 hours (abstract; p136, left column, third paragraph; p136, Patients; p136, right column, paragraphs 3 and 6). The results of the pre-therapy whole body ¹⁷⁷Lu-DOTATATE diagnostic scans have been encouraging by demonstrating sensitivities comparable with the ⁵⁸Ge-DOTATOC PET and ¹¹¹Indium Octreotide scan, opening a whole new approach toward the management of neuroendocrine tumors (p138, Discussion and Conclusion).

It would have been obvious to one ordinarily skilled in the art before the effective filing date of the claimed invention to utilize a 10 mCi dose of ¹⁷⁷Lu-DOTATATE of de Blois et al. for diagnostic scanning purposes of neuroendocrine tumors in a subject as Singh et al. teaches that a 10 mCi dose of ¹⁷⁷Lu-DOTATATE is comparable to ⁵⁸Ge-DOTATOC PET and ¹¹¹Indium Octreotide scan but is cost effective and provide a greater lesion uptake.

Application/Control Number: 16/175,239 Art Unit: 1618

Furthermore, it is obvious to vary and/or optimize the amount of ¹⁷⁷Lu provided in the composition, according to the guidance provided by de Blois et al. and Singh et al., to provide a composition having the desired properties such as the desired radioactivity. It is noted that "[W]here the general conditions of a claim are disclosed in the prior art, it is not inventive to discover the optimum or workable ranges by routine experimentation." In re Aller, 220 F.2d 454, 456, 105 USPQ 233, 235 (CCPA 1955).

de Blois et al. does not explicitly disclose a.) (bi) gentisic acid is present in a concentration of from 0.5 to 2 mg/mL and (bii) ascorbic acid is present in a concentration of from 2.0 to 5.0 mg/mL; b.) (ai)/(aii) gentisic acid is present during complex formation in a concentration of from 20 to 40 mg/mL or of from 25 to 35 mg/mL; c.) does not explicitly disclose the absence of ethanol; d.) does not disclose the pH of from 5.0-5.5; or e.) has a shelf life of at least 72 h when stored at \leq 25°C.

RCM meeting (Development and preclinical evaluation of therapeutic radiopharmaceuticals based on 177Lu- and 90Y- labelled monoclonal antibodies and peptides: Stip, Republic of Macedonia October 01-05, 2012) discloses that ¹⁷⁷Lu-DOTA-TATE is prepared at the hospital radiopharmacy from a cold kit by a simple and single step. Careful adjustment of the pH of the radioactive reaction mixture prior to incubation is required, as the complexation yield of ¹⁷⁷Lu-DOTA-TATE achievable is highly dependent on the pH. The cold kit was prepared by adding DOTA-TATE dissolved in supra-pure water to a solution of ammonium acetate (pH ~5) containing gentisic acid and subsequently freeze-drying the mixtures after adjusting the pH to 5. The therapeutic dose of ¹⁷⁷Lu-DOTA-TATE could be prepared by adding the required volume of ¹⁷⁷LuCl₃ with the lyophilized kit in 1 mL of water for injection and subsequently incubating the reaction mixture for a period of 45 min-1h. It was observed that the preparation is stable up to 4 d as it retained its radiochemical purity >98% when stored at room

Page 7

temperature, as shown in the HPLC of FIG. 7 (p86, 5. Development of DOTA-TATE cold kit for the preparation of 177Lu-DOTA-TATE for clinical applications).

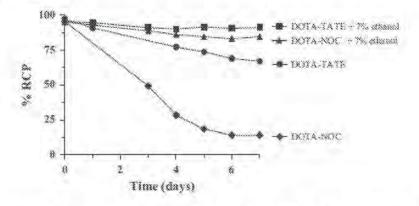
It would have been obvious to one ordinarily skilled in the art before the effective filing date of the claimed invention that the gentisic acid is present in a concentration of from 0.5 to 2 mg/mL and ascorbic acid is present in a concentration of from 2.0 to 5.0 mg/mL as de Blois et al. teaches that the ascorbic acid and gentisic acid can be combined to provide a final concentrations of 1-20 mM, preferably 3.5 mM for ascorbic and gentisic acid and this would require the use of the low end of the range of final concentration for each stabilizer to yield a total of 3.5 mM.

It would have been obvious to one ordinarily skilled in the art before the effective filing date of the claimed invention that the gentisic acid can provided in a concentration of from 20 to 40 mg/mL or of from 25 to 35 mg/mL as de Blois et al. can be provided in a concentration of 1-20 mM.

Furthermore, it is obvious to vary and/or optimize the amount of gentisic acid and ascorbic acid provided in the composition, according to the guidance provided by de Blois et al., to provide a composition having the desired properties such as the desired radiolytic stability. It is noted that "[W]here the general conditions of a claim are disclosed in the prior art, it is not inventive to discover the optimum or workable ranges by routine experimentation." In re Aller, 220 F.2d 454, 456, 105 USPQ 233, 235 (CCPA 1955).

It would have been obvious to one ordinarily skilled in the art before the effective filing date of the claimed invention that the ¹⁷⁷Lu-DOTATATE formulation of de Blois et al. does not necessarily comprise ethanol as de Blois et al. specifically teaches that the addition of ethanol dramatically stabilized ¹¹¹In-DOTA-TATE during 7 days and [¹¹¹In-DTPA⁰]octreotide (OctreoScan®) during storage and shows that the addition of ethanol does improve the stabilization of the ¹⁷⁷Lu-DOTATATE formulation upon storage over a week (Fig) and RCM meeting discloses that the ¹⁷⁷Lu-DOTA-TATE is prepared at the hospital radiopharmacy without ethanol and used after a period of 45 min-1h.

Application/Control Number: 16/175,239 Art Unit: 1618



It would have been predictable to one ordinarily skilled in the art that the ¹⁷⁷Lu-DOTATATE formulation of de Blois et al. does not necessarily require ethanol if is it to be mixed at the medical facility and to be used after preparation as the ethanol could lead to carcinoid syndrome and one ordinarily skilled in the art would have predicted that the ethanol is essential for the ¹¹¹In-DOTA-TATE during 7 days and [¹¹¹In-DTPA⁰]octreotide (OctreoScan®).

Also, RCM meeting discloses that the ¹⁷⁷Lu-DOTA-TATE is stable up to 4 d as it retained its radiochemical purity >98% when stored and does not require ethanol.

It would have been obvious to one ordinarily skilled in the art before the effective filing date of the claimed invention to adjust the pH of the reaction mixture for radiolabeling to pH = 5 as RCM meeting discloses that the complexation yield of ¹⁷⁷Lu-DOTA-TATE achievable is highly dependent on the pH.

It would have been obvious to one ordinarily skilled in the art before the effective filing date of the claimed invention that the ¹⁷⁷Lu-DOTA-TATE has a shelf life of at least 72 h when stored at \leq 25°C as RCM meeting discloses that the ¹⁷⁷Lu-DOTA-TATE is stable up to 4 d as it retained its radiochemical purity >98% when stored at room temperature, as determined via HPLC.

de Blois et al. does not disclose a.) the concentration of DTPA, b.) concentration of acetic acid, or c.) adding one of the stabilizers during complex formation and one of the stabilizers after the complex formation.

Maus et al. (*Int. J. Diagnost. Imaging* **2014**, *1*, 5-12) discloses ¹⁷⁷Lu-DOTA-TATE which is vulnerable to radiolysis and the use of gentisic acid and ascorbic acid to reduce the effects of radiolysis (abstract). The degree of radiolysis is influenced by several factors like the amount of DOTA-TATE, temperature, time, the total activity, the volumic activity, quenchers, etc. (p6, first paragraph). The study examines the effect of gentisic acid and ascorbic acid as quencher during and after the radiolabeling ¹⁷⁷Lu-DOTA-TATE (p6, first and second paragraph).

The radiolabeling involves mixing DOTA-TATE with 7.5 GBq ¹⁷⁷LuCl₃ for 30 mins at 80°C. Addition of 0.25 mL DTPA-solution (4 mg/mL) was used to complex any non-incorporated ¹⁷⁷Lu (p7, 2.2. Manual radiolabeling procedure). The total activity of the formulation is 0.5 GBq/mL (table 1).

The radiochemical purity (RCP) of 177 Lu-DOTA-TATE was measured by HPLC. RCP \geq 95% at 72h post radiolabeling (p8, 5.2 Radiolabeling without tC18 Purification).

It would have been obvious to one of ordinary skill in the art before the effective filing date of the claimed invention to utilize DTPA in 4 mg/mL in the stabilized radiopharmaceutical formulations of de Blois et al. for the advantage of complexing any non-incorporated ¹⁷⁷Lu, as taught by Maus et al.

Furthermore, it is obvious to vary and/or optimize the amount of DTPA provided in the composition, according to the guidance provided by de Blois et al. and Maus et al., to provide a composition having the desired properties such as the removal of non-incorporated ¹⁷⁷Lu. It is noted that "[W]here the general conditions of a claim are disclosed in the prior art, it is not inventive to discover the optimum or workable ranges by routine experimentation." In re Aller, 220 F.2d 454, 456, 105 USPQ 233, 235 (CCPA 1955).

Application/Control Number: 16/175,239 Art Unit: 1618

It would have been obvious to one of ordinary skill in the art before the effective filing date of the claimed invention to add one of the stabilizers during complex formation and one of the stabilizers after the complex formation of the stabilized radiopharmaceutical formulations of de Blois et al. as Maus et al. teaches of the study examines the effect of gentisic acid and ascorbic acid as quencher during and after the radiolabeling ¹⁷⁷Lu-DOTA-TATE.

de Blois et al. does not disclose DOTA-TOC.

Frilling et al. (*Surgery* **2006**, *140*, 968-977) discloses that ¹⁷⁷Lu-DOTA-TOC has been introduced for the palliative treatment of somatostatin receptor-expressing neuroendocrine tumors (NETs) (abstract; p969, left column, second paragraph). ¹⁷⁷Lu is a more favorable agent for labeling DOTATOC for use for somatostatin receptor-targeted radionuclide therapy because of their high energy and longer range (p969, left column, second paragraph).

It would have been obvious to one of ordinary skill in the art before the effective filing date of the claimed invention to substitute the TATE of de Blois et al. for the TOC of Frilling et al. as the ¹⁷⁷Lu-DOTA-TOC is analogously used for treatment of NETs and the substitution of one somatostatin targeting moiety for another analogous somatostatin targeting moiety predictably yields a stabilized radiopharmaceutical complex that targets a somatostatin receptor for treatment of NETs.

Response to Arguments

Applicant assertions with regards to Chen et al. are moot as the reference of Chen et al. is not included in the current rejection.

Applicant asserts that Maus et al. teaches away from using lower concentrations of gentisic acid and ascorbic acid.

Application/Control Number: 16/175,239 Art Unit: 1618

The reference of Maus et al. was not used to teach of the lower concentrations of gentisic acid and ascorbic acid but was used to teach of the addition of the gentisic acid and ascorbic acid as quencher during and after the radiolabeling ¹⁷⁷Lu-DOTA-TATE.

It would have been obvious to one of ordinary skill in the art before the effective filing date of the claimed invention to add one of the stabilizers during complex formation and one of the stabilizers after the complex formation of the stabilized radiopharmaceutical formulations of de Blois et al. as Maus et al. teaches of the study examines the effect of gentisic acid and ascorbic acid as quencher during and after the radiolabeling ¹⁷⁷Lu-DOTA-TATE.

The reference of de Blois et al. was used to teach that the gentisic acid is present in a concentration of from 0.5 to 2 mg/mL and ascorbic acid is present in a concentration of from 2.0 to 5.0 mg/mL as de Blois et al. teaches that the ascorbic acid and gentisic acid can be combined to provide a final concentrations of 1-20 mM and therefore, it would have been obvious to one ordinarily skilled in the art before the effective filing date of the claimed invention to vary and optimize the concentration of ascorbic acid and gentisic acid in the ¹⁷⁷Lu-DOTA-TATE.

Double Patenting

The nonstatutory double patenting rejection is based on a judicially created doctrine grounded in public policy (a policy reflected in the statute) so as to prevent the unjustified or improper timewise extension of the "right to exclude" granted by a patent and to prevent possible harassment by multiple assignees. A nonstatutory double patenting rejection is appropriate where the conflicting claims are not identical, but at least one examined application claim is not patentably distinct from the reference claim(s) because the examined application claim is either anticipated by, or would have been obvious over, the reference claim(s). See, e.g., *In re Berg*, 140 F.3d 1428, 46 USPQ2d 1226 (Fed. Cir. 1998); *In re Goodman*, 11 F.3d 1046, 29 USPQ2d 2010 (Fed. Cir. 1993); *In re Longi*, 759 F.2d 887, 225 USPQ 645 (Fed. Cir. 1985); *In re Van Ornum*, 686 F.2d 937, 214 USPQ 761 (CCPA 1982); *In re Vogel*, 422 F.2d 438, 164 USPQ 619 (CCPA 1970); *In re Thorington*, 418 F.2d 528, 163 USPQ 644 (CCPA 1969).

A timely filed terminal disclaimer in compliance with 37 CFR 1.321(c) or 1.321(d) may be used to overcome an actual or provisional rejection based on nonstatutory double patenting provided the reference application or patent either is shown to be commonly owned with the examined application, or claims an invention made as a result of activities undertaken within the scope of a joint research agreement. See MPEP § 717.02 for applications subject to examination under the first inventor to file provisions of the AIA as explained in MPEP § 2159. See MPEP §§ 706.02(l)(1) - 706.02(l)(3) for applications not subject to examination under the first inventor to file provisions of the AIA. A terminal disclaimer must be signed in compliance with 37 CFR 1.321(b).

The USPTO Internet website contains terminal disclaimer forms which may be used. Please visit www.uspto.gov/patent/patents-forms. The filing date of the application in which the form is filed determines what form (e.g., PTO/SB/25, PTO/SB/26, PTO/AIA/25, or PTO/AIA/26) should be used. A web-based eTerminal Disclaimer may be filled out completely online using web-screens. An eTerminal Disclaimer that meets all requirements is auto-processed and approved immediately upon submission. For more information about eTerminal Disclaimers, refer to

www.uspto.gov/patents/process/file/efs/guidance/eTD-info-I.jsp.

Claims 1-18,20,21 and 23-26 are provisionally rejected on the ground of nonstatutory double patenting as being unpatentable over claims 1-14 and 29 of copending Application No. 16/140,962 (reference application). Although the claims at issue are not identical, they are not patentably distinct from each other because the pharmaceutical solution of the instant claims encompasses the pharmaceutical solution of the copending Application No. 16/140,962 as they comprise analogous constituents in analogous concentrations. This is a provisional nonstatutory double patenting rejection because the patentably indistinct claims have not in fact been patented.

Conclusion

No claims are allowed at this time.

Any inquiry concerning this communication or earlier communications from the examiner should be directed to MELISSA JEAN PERREIRA whose telephone number is (571)272-1354. The examiner can normally be reached on M9-2, T9-3, W9-3, Th9-3, F9-2.

Examiner interviews are available via telephone, in-person, and video conferencing using a USPTO supplied web-based collaboration tool. To schedule an interview, applicant is encouraged to use the USPTO Automated Interview Request (AIR) at http://www.uspto.gov/interviewpractice.

If attempts to reach the examiner by telephone are unsuccessful, the examiner's supervisor, Michael Hartley can be reached on 517-272-0616. The fax phone number for the organization where this application or proceeding is assigned is 571-273-8300.

Information regarding the status of an application may be obtained from the Patent Application Information Retrieval (PAIR) system. Status information for published applications may be obtained from either Private PAIR or Public PAIR. Status information for unpublished applications is available through Private PAIR only. For more information about the PAIR system, see http://pairdirect.uspto.gov. Should you have questions on access to the Private PAIR system, contact the Electronic Business Center (EBC) at 866-217-9197 (toll-free). If you would like assistance from a USPTO Customer Service Representative or access to the automated information system, call 800-786-9199 (IN USA OR CANADA) or 571-272-1000.

/MELISSA J PERREIRA/ Examiner, Art Unit 1618

Evergeen Ex. 1004 248 of 324

Nation of Pataranaan Cited	Application/Control No. 16/175,239	Applicant(s)/ Reexamination de Palo et al.	on
Notice of References Cited	Examiner MELISSA J PERREIRA	Art Unit 1618	Page 1 of 1

U.S. PATENT DOCUMENTS

*	-	Document Number Country Code-Number-Kind Code	Date MM-YYYY	Name	CPC Classification	US Classification
	А					
Ē.	В		7			
5	С) it			
5	D		2			
	E		b = -1			
	F		:		-	
	G					
	н		1			
	1					
1	J		1			
	к		i = -i			
1	L		1			
	M		1			

FOREIGN PATENT DOCUMENTS

*		Document Number Country Code-Number-Kind Code	Date MM-YYYY	Country	Name	CPC Classification
	N					
21	0			-		
1	Р		· · · · · · · · · · · · · · · · · · ·		÷	
51	Q) = = 1		1.	
Ē	R				1	
	S	-	j — — . I i		1	
2	Ť		1			

NON-PATENT DOCUMENTS

1	Include as applicable: Author, Title Date, Publisher, Edition or Volume, Pertinent Pages)
u	de Blois et al. (Appl. Radiat. Isotop. 2014, 85, 28-33)
v	Singh et al. (Ind. J. Nucl. Med. 2011, 26, 135-138)
w	RCM meeting (Development and preclinical evaluation of therapeutic radiopharmaceuticals based on 177Lu- and 90Y- labelled monoclonal antibodies and peptides: Stip, Republic of Macedonia October 01-05, 2012)
x	Frilling et al. (Surgery 2006, 140, 968-977)

Dates in MM-YYYY format are publication dates. Classifications may be US or foreign.

U.S. Patent and Trademark Office PTO-892 (Rev. 01-2001)

Notice of References Cited

Part of Paper No. 20190529

Index of Claims		Application/Control No 16/175,239	Applicant(s)/Pat de Palo et al.	Applicant(s)/Patent Under Reexamination de Palo et al.			
			Examiner MELISSA J PERREIF	RA	Art Unit 1618		
1	Rejected	Ģ	Cancelled	N	Non-Elected	A	Appeal
=	Allowed	÷	Restricted	T	Interference	0	Objected

				CLAIMS				
] Clair	ms renumbe	ered in the sa	me order as pres	ented by applicant	b	CPA	🗆 T.D.	🗌 R.1.47
CL	AIM			_	DATE			
Final	Original	01/18/2019	05/30/2019					
	1	1	1					
	2	1	1	1. I				-
	3	1	1					
	4	1	1		-			
	5	1	1					
	6	1	1		1.			
_	7	1	1		1			
	8	1	1					
	9	1	1					
	10	1	1		z			
	11	1	1					
	12	1	1					
1	13	1	1		2			
	14	1	1					
	15	1	1				1	
	16	1	1					
	17	1	1		11			
	18	1	1		-	6	1	
1.1.1	19	1	1					
	20	1	1					
	21	1	1	- • M			11	
	22	1	1			1		
	23		1					
	24	1	1			[[
	25		1					
-	26		1	() = ()				

Search Notes	Application/Control No. 16/175,239	Applicant(s)/Patent Under Reexamination de Palo et al.
	Examiner MELISSA J PERREIRA	Art Unit 1618

CPC - Searched*		0.00
Symbol	Date	Examiner
A		

CPC Combination Sets - Searched*			
Symbol	Date	Examiner	

US Classif	Classification - Searched*		
Class	Subclass	Date	Examiner

* See search history printout included with this form or the SEARCH NOTES box below to determine the scope of the search.

Search Notes		
Search Notes	Date	Examiner
EAST	01/18/2019	MP
google scholar	01/18/2019	MP
inventor search	01/18/2019	MP
copending application search	01/18/2019	MP
EAST	05/30/2019	MP
google scholar	05/29/2019	MP

Interference Search				
US Class/CPC Symbol	US Subclass/CPC Group	Date	Examiner	

Doc code: IDS

16/175,239 - GAU: 1618

PTO/SB/08a (02-18)

Doc description: Information Disclosure Statement (IDS) Filed

Approved for use through 11/30/2020. OMB 0651-0031

U.S. Patent and Trademark Office; U.S. DEPARTMENT OF COMMERCE Under the Paperwork Reduction Act of 1995, no persons are required to respond to a collection of information unless it contains a valid OMB control number.

	Application Number		16175239	
	Filing Date		2018-10-30	
INFORMATION DISCLOSURE	First Named Inventor	de F	Palo, Francesco	
STATEMENT BY APPLICANT (Not for submission under 37 CFR 1.99)	Art Unit		1618	
(Not for submission under 37 CFR 1.39)	Examiner Name	Pen	reira, Melissa Jean	
	Attorney Docket Num	ber	PAT058197-US-CNT02	

	1.11			U.S.	PATENTS			Remove						
Examiner Initial*	Cite No	Patent Number	Kind Code ¹	Issue Date	Name of Patentee or Applicant of cited Document		of cited Document		sue Date of cited Document Re		Releva		Lines where es or Relev	
	1													
If you wisl	h to ac	d additional U.S. Pat	ent citatio	n information p	lease click the	e Add button.	- 11	Add	1					
			U.S.P	ATENT APPLI	CATION PUB	LICATIONS	(* 1	Remove						
Examiner Initial*	Cite I	No Publication Number	Kind Code ¹	Publication Date	of cited Document		Releva		Lines where es or Relev					
	1													
lf you wisl	h to ac	d additional U.S. Pub				• • • • • • • • • • • • • • • • • • • •	d buttor							
lf you wisl	h to ac	dd additional U.S. Pub		plication citatio		MENTS		Remove	impe Lines					
		d additional U.S. Pub Foreign Document Number ³		FOREIGN PAT	Publication	• • • • • • • • • • • • • • • • • • • •	e or	Remove Pages,Coli where Rele	or Relevant	TS				
Examiner	Cite	Foreign Document	Country	FOREIGN PAT	Publication	MENTS Name of Patente Applicant of cited	e or	Remove Pages,Coli where Rele Passages	evant or Relevant	75				
Examiner Initial*	Cite No	Foreign Document Number ³	Country Code²i	FOREIGN PAT	Publication Date	MENTS Name of Patente Applicant of cited Document Clarity Pharmaceut PTY LTD	e or	Remove Pages,Coli where Rele Passages Figures Ap	evant or Relevant	75				
Examiner Initial*	Cite No	Foreign Document Number ³ 2018081860	Country Code ² i WO Patent Do	FOREIGN PAT	Publication Date 2018-05-11	MENTS Name of Patenter Applicant of cited Document Clarity Pharmaceut PTY LTD please click the Add	e or	Remove Pages,Coli where Rele Passages Figures Ap	evant or Relevant	75				

EFS Web 2.1.18

ALL REFERENCES CONSIDERED EXCEPT WHERE LINED THROUGH. /M.J.P/

Receipt date: 04/24/2019

16/175,239 - GAU: 1618

Application Number		16175239	
Filing Date		2018-10-30	
First Named Inventor	de P	alo, Francesco	
Art Unit		1618	
Examiner Name	Perre	eira, Melissa Jean	
Attorney Docket Num	ber	PAT058197-US-CNT02	
	Filing Date First Named Inventor Art Unit Examiner Name	Filing Date First Named Inventor de P Art Unit	Filing Date2018-10-30First Named Inventorde Palo, FrancescoArt Unit1618Examiner NamePerreira, Melissa Jean

f you wish to add addi	tional non-patent literature document citatio	on information please click the Add b	utton Add
	EXAMINER S	IGNATURE	
Examiner Signature	/MELISSA J PERREIRA/	Date Considered	05/29/2019
	eference considered, whether or not citation mance and not considered. Include copy of		

EFS Web 2.1.18

Receipt date: 04/24/2019

16/175,239 - GAU: 1618

Application Number		10175259	
Filing Date		2018-10-30	
First Named Inventor	de Pa	lo, Francesco	
Art Unit		1618	
Examiner Name	Perre	ira, Melissa Jean	
Attorney Docket Numl	ber	PAT058197-US-CNT02	
	Filing Date First Named Inventor Art Unit Examiner Name	Filing Date First Named Inventor de Pa Art Unit	Filing Date 2018-10-30 First Named Inventor de Palo, Francesco Art Unit 1618 Examiner Name Perreira, Melissa Jean

40475000

Analization Missisters

CERTIFICATION STATEMENT

Please see 37 CFR 1.97 and 1.98 to make the appropriate selection(s):

That each item of information contained in the information disclosure statement was first cited in any communication from a foreign patent office in a counterpart foreign application not more than three months prior to the filing of the information disclosure statement. See 37 CFR 1.97(e)(1).

OR

That no item of information contained in the information disclosure statement was cited in a communication from a foreign patent office in a counterpart foreign application, and, to the knowledge of the person signing the certification after making reasonable inquiry, no item of information contained in the information disclosure statement was known to any individual designated in 37 CFR 1.56(c) more than three months prior to the filing of the information disclosure statement. See 37 CFR 1.97(e)(2).

See attached certification statement.

X The fee set forth in 37 CFR 1.17 (p) has been submitted herewith.

A certification statement is not submitted herewith.

SIGNATURE

A signature of the applicant or representative is required in accordance with CFR 1.33, 10.18. Please see CFR 1.4(d) for the form of the signature.

Signature	/Lian Ouyang/	Date (YYYY-MM-DD)	2019-04-24	
Name/Print	Lian Ouyang	Registration Number	69,254	

This collection of information is required by 37 CFR 1.97 and 1.98. The information is required to obtain or retain a benefit by the public which is to file (and by the USPTO to process) an application. Confidentiality is governed by 35 U.S.C. 122 and 37 CFR 1.14. This collection is estimated to take 1 hour to complete, including gathering, preparing and submitting the completed application form to the USPTO. Time will vary depending upon the individual case. Any comments on the amount of time you require to complete this form and/or suggestions for reducing this burden, should be sent to the Chief Information Officer, U.S. Patent and Trademark Office, U.S. Department of Commerce, P.O. Box 1450, Alexandria, VA 22313-1450. DO NOT SEND FEES OR COMPLETED FORMS TO THIS ADDRESS. **SEND TO: Commissioner for Patents, P.O. Box 1450, Alexandria, VA 22313-1450.**

Privacy Act Statement

The Privacy Act of 1974 (P.L. 93-579) requires that you be given certain information in connection with your submission of the attached form related to a patent application or patent. Accordingly, pursuant to the requirements of the Act, please be advised that: (1) the general authority for the collection of this information is 35 U.S.C. 2(b)(2); (2) furnishing of the information solicited is voluntary; and (3) the principal purpose for which the information is used by the U.S. Patent and Trademark Office is to process and/or examine your submission related to a patent application or patent. If you do not furnish the requested information, the U.S. Patent and Trademark Office may not be able to process and/or examine your submission, which may result in termination of proceedings or abandonment of the application or expiration of the patent.

The information provided by you in this form will be subject to the following routine uses:

- The information on this form will be treated confidentially to the extent allowed under the Freedom of Information Act (5 U.S.C. 552) and the Privacy Act (5 U.S.C. 552a). Records from this system of records may be disclosed to the Department of Justice to determine whether the Freedom of Information Act requires disclosure of these record s.
- A record from this system of records may be disclosed, as a routine use, in the course of presenting evidence to a court, magistrate, or administrative tribunal, including disclosures to opposing counsel in the course of settlement negotiations.
- A record in this system of records may be disclosed, as a routine use, to a Member of Congress submitting a request involving an individual, to whom the record pertains, when the individual has requested assistance from the Member with respect to the subject matter of the record.
- A record in this system of records may be disclosed, as a routine use, to a contractor of the Agency having need for the information in order to perform a contract. Recipients of information shall be required to comply with the requirements of the Privacy Act of 1974, as amended, pursuant to 5 U.S.C. 552a(m).
- A record related to an International Application filed under the Patent Cooperation Treaty in this system of records may be disclosed, as a routine use, to the International Bureau of the World Intellectual Property Organization, pursuant to the Patent Cooperation Treaty.
- A record in this system of records may be disclosed, as a routine use, to another federal agency for purposes of National Security review (35 U.S.C. 181) and for review pursuant to the Atomic Energy Act (42 U.S.C. 218(c)).
- 7. A record from this system of records may be disclosed, as a routine use, to the Administrator, General Services, or his/her designee, during an inspection of records conducted by GSA as part of that agency's responsibility to recommend improvements in records management practices and programs, under authority of 44 U.S.C. 2904 and 2906. Such disclosure shall be made in accordance with the GSA regulations governing inspection of records for this purpose, and any other relevant (i.e., GSA or Commerce) directive. Such disclosure shall not be used to make determinations about individuals.
- 8. A record from this system of records may be disclosed, as a routine use, to the public after either publication of the application pursuant to 35 U.S.C. 122(b) or issuance of a patent pursuant to 35 U.S.C. 151. Further, a record may be disclosed, subject to the limitations of 37 CFR 1.14, as a routine use, to the public if the record was filed in an application which became abandoned or in which the proceedings were terminated and which application is referenced by either a published application, an application open to public inspections or an issued patent.
- A record from this system of records may be disclosed, as a routine use, to a Federal, State, or local law enforcement agency, if the USPTO becomes aware of a violation or potential violation of law or regulation.

EAST Search History

EAST Search History (Prior Art)

Ref #	Hits	Search Query	DBs	Default Operator	Plurals	Time Stamp
S 7	40	DOTA near2 TOC	US-PGPUB; USPAT; FPRS; EPO; JPO; DERWENT	OR	ON	2019/05/30 12:01
S8	421	"177" adj Lu	US-PGPUB; USPAT; FPRS; EPO; JPO; DERWENT	OR	ON	2019/05/30 12:02
S9	1	S8 and S7	US-PGPUB; USPAT; FPRS; EPO; JPO; DERWENT	OR	ON	2019/05/30 12:02
S10	0	177sup? adj Lu	US-PGPUB; USPAT; FPRS; EPO; JPO; DERWENT	OR	ON	2019/05/30 12:04
S11	0	"177"?sup adj Lu	US-PGPUB; USPAT; FPRS; EPO; JPO; DERWENT	OR	ON	2019/05/30 12:04
S12	288	sup?177 adj Lu	US-PGPUB; USPAT; FPRS; EPO; JPO; DERWENT	OR	ON	2019/05/30 12:05
S13	0	S7 and S12	US-PGPUB; USPAT; FPRS; EPO; JPO; DERWENT	OR	ON	2019/05/30 12:05
S14	14	DOTA near2 edotreotide	US-PGPUB; USPAT; FPRS; EPO; JPO; DERWENT	OR	ON	2019/05/30 13:00
S15	0	S14 and S12	US-PGPUB; USPAT; FPRS; EPO; JPO; DERWENT	OR	ON	2019/05/30 13:01

5/30/2019 2:34:15 PM

C:\ Users\ mperreira\ Documents\ EAST\ Workspaces\ 16175239.wsp

file:///C/Users/mperreira/Documents/e-Red%20Folder/16175239/EASTSearchHistory.16175239_AccessibleVersion.htm[5/30/2019 2:34:17 PM]

CASE PAT058197-US-CNT02

IN THE UNITED STATES PATENT AND TRADEMARK OFFICE

IN RE APPLICATION OF Francesco de Palo et al. **APPLICATION NO: 16/175239** FILED: October 30, 2018

Art Unit: 1618 Examiner: Perreira, Melissa Jean Conf. No.: 1061

FOR: Stable, Concentrated radionuclide complex solutions

VIA EFS

Commissioner for Patents PO Box 1450 Alexandria, VA 22313-1450

AMENDMENT AND REPLY TO NON-FINAL OFFICE ACTION

This Reply is submitted in response to the Non-Final Office Action mailed June 5, 2019 (the "Office Action") in the above referenced application. With no extension of time, this response is due on or before September 5, 2019.

Applicant believes no additional fee is due. The Commissioner is authorized to charge any fees that may be due, or credit any overpayment of same, to Deposit Account No. 50-4409, Reference No. PAT058197-US-CNT02

Reconsideration of the present rejections and withdrawal of the present rejections are respectfully requested.

Amendments to the Claims are reflected in the listing of the claims which begins on page 2 of this paper.

Remarks/Arguments begin on page 6 of this paper.

Amendments to the Claims:

This listing of claims will replace all prior versions, and listings, of claims in the application:

Listing of Claims:

1. (Currently Amended) A pharmaceutical aqueous solution comprising:

(a) a complex formed by

(ai) the radionuclide ¹⁷⁷Lu (Lutetium-177), and

(aii) a somatostatin receptor binding peptide linked to the chelating agent DOTA; and

(b) at least two different stabilizers against radiolytic degradation comprising

(bi) gentisic acid or a salt thereof; and

(bii) ascorbic acid or a salt thereof;

wherein

said radionuclide is present in a concentration that it provides a volumetric radioactivity of from 250 to 500 MBq/mL; [[and]]

said stabilizers are present in a total concentration of from 1.0 to 5.0 mg/mL; and the pharmaceutical aqueous solution is substantially free of ethanol, and the radiochemical purity (determined by HPLC) of the solution is maintained at \ge 95% for at least 72 h when stored at 25 °C.

 (Currently Amended) [[The]] <u>A</u> pharmaceutical aqueous solution according to claim 1, wherein said component (b), comprising:

(a) a complex formed by

(ai) the radionuclide 177Lu (Lutetium-177), and

(aii) a somatostatin receptor binding peptide linked to the chelating agent DOTA; and

(b) stabilizers against radiolytic degradation consists consisting essentially of two stabilizers:

(bi) gentisic acid or a salt thereof as a first stabilizer; and

(bii) ascorbic acid or a salt thereof as a second stabilizer;

wherein

said radionuclide is present in a concentration that it provides a volumetric radioactivity of from 250 to 500 MBg/mL; and

said stabilizers are present in a total concentration of from 1.0 to 5.0 mg/mL.

 (Previously Presented) The pharmaceutical aqueous solution according to claim 1, wherein

(bi) gentisic acid is present in a concentration of from 0.5 to 2 mg/mL; and

(bii) ascorbic acid is present in a concentration of from 2.0 to 5.0 mg/mL.

- (Original) The pharmaceutical aqueous solution according to claim 3, wherein gentisic acid is present in a concentration of from 0.5 to 1 mg/mL.
- (Original) The pharmaceutical aqueous solution according to claim 3, further comprising:
 (c) diethylentriaminepentaacetic acid (DTPA) or a salt thereof in a concentration of from 0.01 to 0.10 mg/mL.
- 6. (Original) The pharmaceutical aqueous solution according to claim 5, further comprising:(d) an acetate buffer composed of:
 - (di) acetic acid in a concentration of from 0.3 to 0.7 mg/mL; and
 - (dii) sodium acetate in a concentration from 0.4 to 0.9 mg/mL.
- (Original) The pharmaceutical aqueous solution according to claim 6, wherein said acetate buffer provides for a pH of from 4.5 to 6.0.
- (Original) The pharmaceutical aqueous solution according to claim 6, wherein said acetate buffer provides a pH of from 5.0 to 5.5.
- 9. (Original) The pharmaceutical aqueous solution according to claim 1, wherein at least one of the stabilizers is present during the complex formation of components (ai) and (aii) and at least one of the stabilizers is added after the complex formation of components (ai) and (aii).
- 10. (Original) The pharmaceutical aqueous solution according to claim 1, wherein at least gentisic acid is present during the complex formation of components (ai) and (aii) and at least ascorbic acid is added after the complex formation of components (ai) and (aii).
- 11. (Original) The pharmaceutical aqueous solution according to claim 1, wherein the only stabilizer present during the complex formation of components (ai) and (aii) is gentisic acid and the only stabilizer added after the complex formation of components (ai) and (aii) is ascorbic acid.
- 12. (Original) The pharmaceutical aqueous solution according to claim 9, wherein that/those stabilizer/stabilizers which is/are present during the complex formation of components (ai) and (aii) is/are present during the complex formulation in a total concentration of from 15 to 50 mg/mL.
 - (Original) The pharmaceutical aqueous solution according to claim 9, wherein that/those stabilizer/stabilizers which is/are present during the complex formation of components (ai)

and (aii) is/are present during the complex formulation in a total concentration of from 20 to 40 mg/mL.

- 14. (Original) The pharmaceutical aqueous solution according to claim 12, wherein the only stabilizer present during the complex formation of components (ai) and (aii) is gentisic acid and is present during the complex formation in a concentration of from 20 to 40 mg/mL.
- 15. (Original) The pharmaceutical aqueous solution according to claim 11, wherein the only stabilizer present during the complex formation of components (ai) and (aii) is gentisic acid and is present during the complex formation in a concentration of from 25 to 35 mg/mL.
- (Original) The pharmaceutical aqueous solution according to claim 1, which has a shelf life of at least 72 h when stored at ≤ 25 °C.
- 17. (Currently Amended) The pharmaceutical aqueous solution according to claim 1, for which the radiochemical purity (determined by HPLC) is maintained at ≥ 95% for at least 72 h when stored at 25 °C which is a single dose that allows delivery of 7.4 GBq ± 10 % of radioactivity at injection time.
- (Original) The pharmaceutical aqueous solution according to claim 1, wherein said solution is produced at a batch size of at least 20 GBq, at least 50 GBq, or at least 70 GBq.
- (Currently Amended) The pharmaceutical aqueous solution according to claim 1<u>7</u>, which is free of ethanol provided in a volume of 20.5 to 25.0 mL.
- (Original) The pharmaceutical aqueous solution according to claim 1, wherein the somatostatin receptor binding peptide linked to the chelating agent DOTA is DOTA-TATE (oxodotreotide) or DOTA-TOC (edotreotide).
- 21. (Currently Amended) A pharmaceutical aqueous solution comprising:
 - (a) a complex formed by
 - (ai) the radionuclide ¹⁷⁷Lu (Lutetium-177) in a concentration that it provides a volumetric radioactivity of from 250 to 500 MBq/mL, and

(aii) DOTA-TATE or DOTA-TOC;

(b) the stabilizers against radiolytic degradation comprising (bi) gentisic acid in a concentration of from 0.5 to 1 mg/mL and (bii) ascorbic acid in a concentration of from 2.0 to 5.0 mg/mL;

- (c) diethylentriaminepentaacetic acid (DTPA) or a salt thereof in a concentration of from 0.01 to 0.10 mg/mL; and
- (d) an acetate buffer composed of:
 - (di) acetic acid in a concentration of from 0.3 to 0.7 mg/mL; and

(dii) sodium acetate in a concentration from 0.4 to 0.9 mg/mL; wherein the pharmaceutical aqueous solution is substantially free of ethanol, and the radiochemical purity (determined by HPLC) of the solution is maintained at \geq 95% for at least 72 h when stored at 25 °C.

- 22. (Currently Amended) The pharmaceutical aqueous solution according to claim 21, which is free of ethanol a single dose that allows delivery of 7.4 GBq ± 10 % of radioactivity at injection time.
- (Previously Presented) The pharmaceutical aqueous solution according to claim 21, wherein said complex is formed by the radionuclide ¹⁷⁷Lu and DOTA-TATE.
- (Previously Presented) The pharmaceutical aqueous solution according to claim 21, wherein said complex is formed by the radionuclide ¹⁷⁷Lu and DOTA-TOC.

25. (Previously Presented) The pharmaceutical aqueous solution according to claim 21, wherein said component (b) consists essentially of two stabilizers:

- (bi) gentisic acid or a salt thereof as a first stabilizer; and
- (bii) ascorbic acid or a salt thereof as a second stabilizer.
- 26. (Previously Presented) The pharmaceutical aqueous solution according to claim 21, wherein said complex is formed by the radionuclide ¹⁷⁷Lu and DOTA-TATE with a volumetric radioactivity of about 370 MBq/mL, and said component (b) comprises gentisic acid in a concentration of about 0.63 mg/mL and ascorbic acid in a concentration of about 2.80 mg/mL.

- 5 -

Remarks/Arguments

Upon entry of the amendments herein, claims 1-26 are pending. Claims 1, 2, 17, 19, and 21-22 have been amended. Support of the amendments appears in the original application as filed, at e.g., original claims 19 and 22, page 5, lines 6-9, and page 44, lines 24-32. No new matter has been introduced.

Claim Rejections-35 U.S.C. § 103

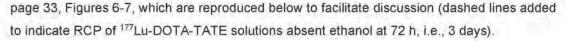
Applicant notes that the previous rejection of original claims 1-22 under 35 U.S.C. 103 as being unpatentable over Chen et al. (US 2007/0269375, "Chen") in view of Maus et al. (*Int. J. Diagnost. Imaging* **2014**, 1, 5-12, "Maus") is withdrawn. See the Office Action at page 2. A new ground of rejection is made. Specifically, claims 1-26 are rejected under 35 U.S.C. 103 as being unpatentable over de Blois et al. (Appl. Radiat. Isotop. **2014**, 85, 28-33; "de Blois") in view of Singh et al. (Ind. J. Nucl. Med. **2011**, 26, 135-138; "Singh") and RCM meeting (Development and preclinical evaluation of therapeutic radiopharmaceuticals based on 177Lu and 90Y-labelled monoclonal antibodies and peptides: Stip, Republic of Macedonia October 01-05, **2012**; "RCM") and in further view of Maus and Frilling et al. (Surgery **2006**, 140, 968-977; "Frilling"). See the Office Action at pages 4-11.

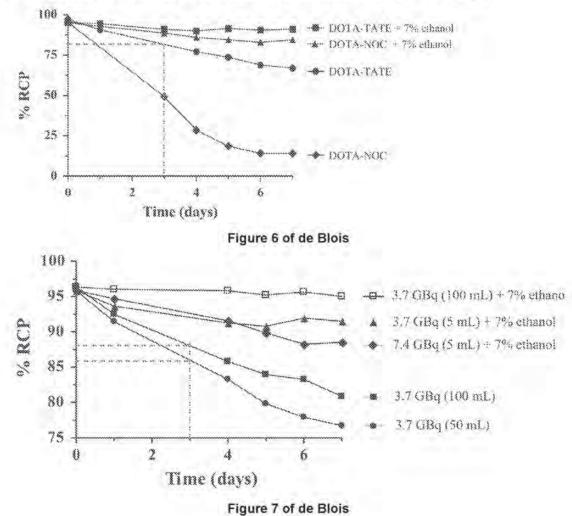
Each of the independent claims 1 and 21 is directed to a pharmaceutical aqueous solution that comprises, *inter alia*, (a) a complex of ¹⁷⁷Lu (Lutetium-177) and a somatostatin receptor binding peptide linked to the chelating agent DOTA (e.g., DOTA-TATE or DOTA-TOC in claim 21); and (b) at least two different stabilizers against radiolytic degradation, which include gentisic acid or a salt thereof and ascorbic acid or a salt thereof; wherein the radionuclide ¹⁷⁷Lu is present in a concentration that it provides a volumetric radioactivity of from 250 to 500 MBq/mL (i.e., 6.8-13.5 mCi/mL), wherein the solution is substantially <u>free of ethanol</u> and the <u>radiochemical purity (RCP)</u> of the solution is maintained at \geq 95% for at least 72 h when stored at 25 °C.

According to the Examiner, de Blois discloses that use of **ethanol**, in combination with a mixture of gentisic and ascorbic acid, has superior effects on stabilizing radiolabeled somatostatin analogs, and as a consequence, ¹⁷⁷Lu-labelled somatostatin analogs can be stored and transported in a single vial ready to use liquid formulation up to 7 days after radiolabeling (abstract). Also, de Blois teaches a typical reaction mixture for radiolabeling DOTA-TATE consisted of 60 MBq of ¹⁷⁷Lu in a final volume of 0.14 mL, buffer, and quenchers that include ascorbate, gentisic acid, **ethanol** and methionine. See the Office Action at pages 5-6. Applicant would like to point out de Blois <u>teaches away</u> from the claimed solution which is substantially **free of ethanol** while maintaining a RCP of \ge 95% for at least 72 h when stored at 25 °C. More specifically, de Blois discloses various ¹⁷⁷Lu-DOTA-TATE solutions containing different quencher mixtures, some with ethanol and the others without. See de Blois p30, section 3.3 and

- 6 -

Evergeen Ex. 1004 262 of 324





As clearly shown in the figures above, **absent ethanol**, the RCP of ¹⁷⁷Lu-DOTA-TATE solutions dropped to **less than 90%** after storing for 72 hrs. In contrast, adding ethanol helps to maintain the RCP of ¹⁷⁷Lu-DOTA-TATE solutions at 90% or above. Accordingly, de Blois <u>teaches away</u> from the claimed solution, which is substantially **free of ethanol** while maintaining a RCP of \geq 95% for at least 72 h when stored at 25 °C.

The Examiner further contends that the secondary reference RCM discloses that the ¹⁷⁷Lu-DOTA-TATE is stable up to 4 days as it retained its radiochemical purity >98% when stored and does not require ethanol. See the Office Action at page 9. Applicant notes that the ¹⁷⁷Lu-DOTA-TATE solution disclosed in RCM does <u>not</u> contain ascorbic acid or a salt thereof that is used in the claimed solution. In addition, nowhere does RCM teach or suggest the volume of the ¹⁷⁷Lu-DOTA-TATE solution tested for stability. Thus, RCM does not teach or

- 7 -

APPLICATION NO: 16/175,239

suggest the **volumetric radioactivity**, 250 to 500 MBq/mL, recited in claim 1 or 21.¹ Accordingly, even if de Blois and RCM were combined, the resulting solution would be different from the claimed solutions. Further, Maus also teaches that RCP of ¹⁷⁷Lu-DOTATATE is an essential factor for successful peptide receptor-targeted radionuclide therapy (*see* Introduction at pages 5-6). The proposed modification by the Examiner to de Blois, i.e., removing ethanol, would render the solutions in de Blois unstable for storage and transport, and thus render de Blois unsatisfactory RCP for its intended purpose for patient infusion. The Examiner is reminded that prior art must be considered in its entirety, including disclosures that teach away from the claims and that proposed modification cannot render the prior art unsatisfactory for its intended purpose or change the principle of operation of a reference. See MPEP §§ 2141.02 and 2143.01.

The Examiner further relies on multiple secondary references: (i) Singh for disclosing the administration of a 10 mCi (i.e., 370 MBg) dose of 177Lu-DOTATATE, (ii) Maus for disclosing DTPA in 4 mg/mL and (iii) Frilling for disclosing DOTA-TOC. Initially, Applicant notes that Singh merely discloses the absolute dose of radioactivity of 177Lu-DOTATATE, 370 MBq, without disclosing the volume of the formulation. Accordingly, a skilled artisan would not have any knowledge of volumetric radioactivity of the formulation used in Singh, not to mention that she or he would have been motivated in any way to arrive at the claimed solution with the specific volumetric radioactivity of 250 to 500 MBq/mL recited in claims 1 and 21. In view of de Blois and these secondary references, the Examiner contends that it is obvious to vary and/or optimize the amounts of 177Lu, gentisic acid, ascorbic acid, or DTPA provided in the claimed solutions, quoting "[W]here the general conditions of a claim are disclosed in the prior art, it is not inventive to discover the optimum or workable ranges by routine experimentation." In re Aller, 220 F.2d 454, 456, 105 USPQ 233, 235 (CCPA 1955). See the Office Actin at pages 7-10. Applicant disagrees and would like to point out that optimization of the application parameters had not been within the level of ordinary skill in the art at least because of the unpredictable nature of stabilizers (e.g., their types, timing of adding them, and their amounts) as evidenced by the teachings in Chen cited by the Examiner in the previous office action. Specifically, Chen in many places has stressed the unpredictability in selecting stabilizers and in when and how much the stabilizers are added. For example, in Example 3, Chen evaluated eight stabilizers, including ascorbic acid and gentisic acid sodium salts, and found that none of the eight reagents provided adequate radiostability for 48 hours. See paragraph [0265]. Chen further states that this result is "unexpected as gentisic acid, ascorbic acid, HSA and 3,4pyridinedicarboxylic acid have all been reported by others to provide satisfactory protection against radiolysis for other radiopharmaceuticals.... The reagent 3,4-pyridinedicarboxylic acid, previously reported as an effective radiostabilizer, was found to interfere badly with the labeling

¹ 740 GBq/mg at p86 of RCM is the specific activity, i.e., 740 GBq for every milligram of ¹⁷⁷Lu, which is different from volumetric radioactivity, i.e., the radioactivity per unit volume of the solution of ¹⁷⁷Lu-DOTATATE.

APPLICATION NO: 16/175,239

PAT058197-US-CNT02

reaction." *Id.*; emphases added. In other words, the general conditions of the pending claims are not disclosed in the prior art at least for the unpredictable nature of stabilizers. Accordingly, it is not obvious to optimize the amounts of ¹⁷⁷Lu, gentisic acid, and ascorbic acid by routine experimentation to arrive at the claimed solutions.

In summary, the Examiner has failed to present a proper *prima facie* case of obviousness for claims 1-26 for at least the reasons set forth above. Instead, it is clear that the Examiner's obviousness rejection is based solely on <u>impermissible hindsight</u> in which Applicant's specification and claims were used as a blueprint to cherry pick elements from as many as **five** prior art references and piece together the invention of the pending claims. This is contrary to the MPEP 2141.02 that requires a prior art reference be "considered in its entirety, i.e., as a <u>whole</u>, including portions that would lead away from the claimed invention" (emphasis original) and the long standing case law that requires that any judgment on obviousness must "not include knowledge gleaned only from applicant's disclosure." *See, In re McLaughlin*, 443 F.2d 1392, 1395, 170 USPQ 209, 212 (CCPA 1971).

Further, the invention of the pending claims is also non-obvious in view of the combined teachings of the cited references for unexpected results set forth herein. The instant application provides sufficient evidence to demonstrate that the claimed **ethanol-free** pharmaceutical aqueous solution, with the recited concentrations of gentisic acid and ascorbic acid or salts thereof, are stable (e.g., RCP as determined by HPLC being maintained at \ge 95%) for at least 72 hours when stored at 25 °C. See e.g., Example 3 of the instant application. This effect was not present in the teachings of any of the cited references, and would not have been expected or predicted by a skilled artisan. For example, as taught by de Blois, **absent ethanol**, the RCP of ¹⁷⁷Lu-DOTA-TATE solutions dropped to **less than 90%** after storing for 72 hrs. Even considering de Blois' higher concentrated solution with ethanol (3.7 GBq/5mL, i.e., 740 MBq/mL), the RCP at 72 hrs has dropped to lower than 95% (see Fig. 7 of de Blois).

"Usually, a showing of unexpected results is sufficient to overcome a *prima facie* case of obviousness. See, e.g., In re Albrecht, 514 F.2d 1389, 1396, 185 USPQ 585, 590 (CCPA 1975)." See MPEP § 2145. Accordingly, independent claim 1 or 21 is also patentable over de Blois in combination with all secondary references for <u>unexpected</u> stability. For at least the same reasons stated above, claims 2-20, each of which depends directly or indirectly from claim 1, and claims 22-23, each of which depends from claim 21, are also patentable over cited references, taken alone or in combination. Applicant respectfully requests reconsideration and withdrawal of the rejection.

Claim 2 has been rewritten as an independent claim and is patentable over the cited references on a similar ground. Claim 2 recites that component (b) **consists essentially** of two stabilizers: (bi) gentisic acid or a salt thereof as a first stabilizer, and (bii) ascorbic acid or a salt thereof as a second stabilizer. In contrast, the stable formulations taught in de Blois contains at

- 9 -

APPLICATION NO: 16/175,239

PAT058197-US-CNT02

least four stabilizers, ascorbic acid, gentisic acid, **methionine** and **ethanol**. Given the <u>unpredictable</u> nature of stabilizers as discussed above and teaching away by de Blois, a skilled artisan would not have been motivated to modify the teachings in de Blois in view of the other cited references to get rid of methionine and ethanol to arrive at the stable pharmaceutical aqueous solution in claim 2 with a reasonable expectation of success. Applicant respectfully requests reconsideration and withdrawal of the rejection.

Claim 12 is also patentable over the cited references on an additional ground. It is further noted that de Blois, in view of Chen, teaches away from presenting higher than 5 mg/mL gentisic acid or ascorbic acid at the radiolabeling reaction. de Blois teaches that the concentration of ascorbic acid and gentisic acid at the radiolabeling reaction is optimized to 3.5 mM or 3.5 millimoles per liter, which is equal to 0.5-0.6 mg/mL ascorbic acid and gentisic acid, much lower than the total concentration of from 15 to 50 mg/mL recited in claim 12. See de Blois p29, section 2.5. This low concentration of stabilizers at the radiolabeling reaction is consistent with the teachings in Chen, which state that, at the concentration of 5 mg/mL, gentisic acid or ascorbic acid either interferes with the labeling reaction or provides less stability during the reaction. See, e.g., paragraph [0290] of Chen. In contrast, claim 12 recites that during the complex formation (i.e., the labeling reaction), at least one of the stabilizers is present in a total concentration of from 15 to 50 mg/mL. See also Example 2 of the instant application. None of Singh, RCM, Maus and Frilling corrects this defect of de Blois, at least because none of these references addresses the impact of concentrations of gentisic acid or ascorbic acid to the radiolabeling reaction. As increasing the concentration to greater than 5 mg/mL of gentisic acid or ascorbic acid at the radiolabeling reaction would render decreased stability in the formulations as indicated by de Blois in view of Chen, it teaches away from the invention of claim 12 which recites stabilizers present in the radiolabeling reaction at a total concentration of from 15 to 50 mg/mL. Accordingly, the pharmaceutical aqueous solution of claim 12 is nonobvious over de Blois, either taken alone or in combination with other references cited by the Examiner on this additional ground. As is claim 14, which depends from claim 12. Applicant respectfully requests reconsideration and withdrawal of the rejection.

Double Patenting

Claims 1, 9, 10, 12, 13, and 19 are provisionally rejected on the ground of nonstatutory double patenting as being unpatentable over claims 20-21 of copending U.S. Application No. 16/175,261; claims 1-22 are provisionally rejected over claims 1-31 of copending U.S. Application No. 16/045,484; and claims 1-18,20,21 and 23-26 are provisionally rejected on the ground of nonstatutory double patenting as being unpatentable over claims 1-14 and 29 of copending Application No. 16/140,962. See the Office Action at pages 2 and 13.

- 10 -

Evergeen Ex. 1004 266 of 324 Without arguing the propriety of this rejection, Applicant respectfully requests that the provisional nonstatutory double patenting rejections over copending U.S. Application Nos. 16/175,261, 16/045,484 and 16/140,962 be held in abeyance until allowable subject matter in the present application has been determined.

In view of the above remarks, Applicant submits that the pending application is in condition for allowance. The Director is hereby authorized to charge any deficiency in the fees filed, asserted to be filed, or which should have been filed herewith, to our Deposit Account No. 50-4409, under Docket No. PAT058197-US-CNT02.

Should the Examiner have any questions, please contact the undersigned attorney.

Respectfully submitted,

Novartis Institutes for BioMedical Research, Inc. 700 Main Street, 427Q Cambridge, MA 02139 USA +1 617 871 3880 <u>/ Lian Ouyang /</u> Lian Ouyang Attorney for Applicant Reg. No. 69,254

Date: September 5, 2019

Electronic A	cknowledgement Receipt
EFS ID:	37078329
Application Number:	16175239
International Application Number:	
Confirmation Number:	1061
Title of Invention:	Stable, concentrated radionuclide complex solutions
First Named Inventor/Applicant Name:	Francesco: de Palo
Customer Number:	1095
Filer:	Lian Ouyang/Susan Dillon
Filer Authorized By:	Lian Ouyang
Attorney Docket Number:	PAT058197-US-CNT02
Receipt Date:	05-SEP-2019
Filing Date:	30-OCT-2018
Time Stamp:	17:07:08
Application Type:	Utility under 35 USC 111(a)

Payment information:

Submitted with F	Payment	no			
File Listing:	in the second				
Document Number	Document Description	File Name	File Size(Bytes)/ Message Digest	Multi Part /.zip	Pages (if appl.)
		and a standard and a	676168	115.0	
1		PAT058197_US_CNT02_Nonfin al_Sept5_2019_Signed.pdf	31c86c1a68257cc3a9901[7180]58566419aa6 30e	yes	11

	Multipart Description/PDF files in .zip description			
	Document Description	Start	End	
	Amendment/Req. Reconsideration-After Non-Final Reject	i .	1	
	Claims	2	5	
	Applicant Arguments/Remarks Made in an Amendment	6	11	
Warnings:		t.		
Information:				
	Total Files Size (in bytes):	676	5168	

This Acknowledgement Receipt evidences receipt on the noted date by the USPTO of the indicated documents, characterized by the applicant, and including page counts, where applicable. It serves as evidence of receipt similar to a Post Card, as described in MPEP 503.

New Applications Under 35 U.S.C. 111

If a new application is being filed and the application includes the necessary components for a filing date (see 37 CFR 1.53(b)-(d) and MPEP 506), a Filing Receipt (37 CFR 1.54) will be issued in due course and the date shown on this Acknowledgement Receipt will establish the filing date of the application.

National Stage of an International Application under 35 U.S.C. 371

If a timely submission to enter the national stage of an international application is compliant with the conditions of 35 U.S.C. 371 and other applicable requirements a Form PCT/DO/EO/903 indicating acceptance of the application as a national stage submission under 35 U.S.C. 371 will be issued in addition to the Filing Receipt, in due course. New International Application Filed with the USPTO as a Receiving Office

If a new international application is being filed and the international application includes the necessary components for an international filing date (see PCT Article 11 and MPEP 1810), a Notification of the International Application Number and of the International Filing Date (Form PCT/RO/105) will be issued in due course, subject to prescriptions concerning national security, and the date shown on this Acknowledgement Receipt will establish the international filing date of the application.

	TENT APPLI			Form P1		RECORD		n or Docket Number 16/175,239	Filing Date 10/30/2018	To be Maile
									ARGE SM	
					APPLIC	ATION AS FIL	LED - PAP	RTI		
_	FOR			Column 1		(Column 2)			-	FFF INV
1	BASIC FEE		NUK	N/A	ED	NUMBER EXTRA	-	RATE (\$)	1	FEE (\$)
1.	(37 CFR 1.16(a), (b), c	(C) 10	-					1.5.19	-	
1:	SEARCH FEE (37 CFR 1.16(k), (i), or	r (m))	_	N/A		N/A		N/A		
ļ	EXAMINATION FEE (37 CFR 1.16(o), (p), c			N/A		N/A		N/A		
	AL CLAIMS FR 1.16(i))	550		min	us 20 = *			× \$100 =	10	
D	EPENDENT CLAIM	s		m	inus 3 = *		1	x \$460 =	1	
C	FR 1.16(h))		If the	_		gs exceed 100 s	heets			
	PPLICATION SIZE FR 1.16(s))	FEE (37	of pap for sm fractio	er, the a	application size f () for each additi	gs exceed 100 s lee due is \$310 (ional 50 sheets (:. 41(a)(1)(G) an	(\$155 or		1 <u>-</u>	
1,	ULTIPLE DEPEN	DENT CLA			CEB 1.16(0)				1	
÷	e difference in co				acc.	imn 2.		TOTAL		
th				Con approval.	111-011-120 41-01-04	and statements		1. TI 12.CT.		
th								1071	16.	
117	_					ION AS AME		ART II	5	1
		(Colum CLAIMS	nri 1)		APPLICAT (Column 2) HIGHEST	CION AS AME			1	-
	09/05/2019	(Colum	ING		(Column 2)	1. 1. 1. 1. 1. 1. 1. 1. 1. 1. 1. 1. 1. 1	1)	RATE (\$)	ADDIT	IONAL FEE (\$)
	Total	(Colum CLAIMS REMAIN AFTER	ING	Minus	(Column 2) HIGHEST NUMBER PREVIOUSLY	(Column 3	1)		ADDIT	IONAL FEE (\$)
	Total (37 CFR 1.18(i)) Independent	(Colum CLAIMS REMAIN AFTER AMENDI	ING	Minus	(Column 2) HIGHEST NUMBER PREVIOUSLY PAID FOR	(Column 3 PRESENT EX	1)	RATE (\$)	ADDIT	
	Total (37 CFR 1.16(i))	(Colum CLAIMS REMAIN AFTER AMENDN *26 *3	ING MENT	Minus	(Column 2) HIGHEST NUMBER PREVIOUSLY PAID FOR ** 26 *** 3	(Column 3 PRESENT EX = 0	1)	RATE (\$) x \$ 100 =	ADDIT	0
	Total (37 CFR 1.16(n)) Independent (37 CFR 1.16(h)) Application 5 FIRST PRES	(Colum CLAIMS REMAIN AFTER AMENDA *26 *3 Size Fee (ING MENT 37 CFR	Minus 1,16(s)	(Column 2) HIGHEST NUMBER PREVIOUSLY PAID FOR ** 26 *** 3	(Column 3 PRESENT EX = 0	I) TRA	RATE(\$) x \$100 =	ADDIT	0
	Total 137 CFR 1.16(0) Independent (37 CFR 1.16(h)) Application 5	(Colum CLAIMS REMAIN AFTER AMENDA *26 *3 Size Fee (ING MENT 37 CFR	Minus 1,16(s)	(Column 2) HIGHEST NUMBER PREVIOUSLY PAID FOR ** 26 *** 3	(Column 3 PRESENT EX = 0 = 0	I) TRA	HATE(\$) x \$100 = x \$460 =		0
	Total (37 CFR 1.16(n)) Independent (37 CFR 1.16(h)) Application 5 FIRST PRES	(Colum CLAIMS REMAIN AFTER AMENDA *26 *3 Size Fee (ING MENT 37 CFR ON OF I	Minus 1,16(s)	(Column 2) HIGHEST NUMBER PREVIOUSLY PAID FOR ** 26 *** 3	(Column 3 PRESENT EX = 0 = 0	I) (TRA	RATE(\$) x \$100 =		0
	Total (37 CFR 1.16(n)) Independent (37 CFR 1.16(h)) Application 5 FIRST PRES	(Colum CLAIMS REMAIN AFTER AMENDA * 26 * 3 Size Fee (SENTATIO	ING MENT 37 CFR 37 CFR ON OF I MS MING R	Minus 1,16(s)	(Column 2) HIGHEST NUMBER PREVIOUSLY PAID FOR ** 26 *** 3) LE DEPENDEN	(Column 3 PRESENT EX = 0 = 0 T CLAIM (37 CF	i) (TRA FR	HATE(\$) x \$100 = x \$460 =		0
	Total (37 CFR 1.16(n)) Independent (37 CFR 1.16(h)) Application S FIRST PRES 1.16(j)) Total	(Colum CLAIMS REMAIN AFTER AMENDM * 26 * 3 Size Fee (SENTATIO (Colum CLAIM REMAIN AFTE	ING MENT 37 CFR 37 CFR ON OF I MS MING R	Minus 1,16(s)	(Column 2) HIGHEST NUMBER PREVIOUSLY PAID FOR ** 26 *** 3) LE DEPENDEN (Column 2) HIGHEST NUMBER PREVIOUSLY	(Column 3 PRESENT EX = 0 = 0 T CLAIM (37 CF (Column 3	i) (TRA FR	HATE (\$) x \$ 100 = x \$ 460 = TOTAL ADD'L FEE		0
	Total (37 CFR 1.16(n) Independent (27 CFR 1.16(h)) Application 5 FIRST PRES 1.16(j)) Total (37 CFR 1.16(n)) Independent	(Colum CLAIMS REMAIN AFTER AMENDA * 26 * 3 Size Fee (SENTATIO (Colum CLAIN REMAIN AFTE AMENDO	ING MENT 37 CFR 37 CFR ON OF I MS MING R	Minus 1.16(s) MULTIP	(Column 2) HIGHEST NUMBER PREVIOUSLY PAID FOR ** 26 *** 3) LE DEPENDEN (Column 2) HIGHEST NUMBER PREVIOUSLY PAID FOR	(Column 3 PRESENT EX = 0 = 0 T CLAIM (37 CF (Column 3 PRESENT EX	i) (TRA FR	RATE (\$) x \$ 100 = x \$ 460 = TOTAL ADD'L FEE RATE (\$)		0
	Total (37 CFR 1.16(n)) Independent (37 CFR 1.16(n)) Application S FIRST PRES 1.16(j)) Total (37 CFR 1.16(n))	(Colum CLAIMS REMAIN AFTER AMENDN * 26 * 3 Size Fee (SENTATIO (Colum CLAIN REMAIN AFTE AMENDI *	ING MENT 37 CFR 37 CFR ON OF I MS MING R MENT	Minus 1.16(s) MULTIP Minus Minus	(Column 2) HIGHEST NUMBER PREVIOUSLY PAID FOR ** 26 *** 3) LE DEPENDEN (Column 2) HIGHEST NUMBER PREVIOUSLY PAID FOR **	(Column 3 PRESENT EX = 0 = 0 T CLAIM (37 CF (Column 3 PRESENT EX =	i) (TRA FR	RATE (\$) x \$ 100 = x \$ 460 = TOTAL ADD'L FEE RATE (\$) x \$ 0 =		0
	Total (37 CFR 1.16(n) Independent (27 CFR 1.16(h)) Application S FIRST PRES 1.16(j)) Total (37 CFR 1.16(n)) Independent (37 CFR 1.16(h)) Application S FIRST PRES	(Colum CLAIMS REMAIN AFTER AMENDIA * 26 * 3 Size Fee (SENTATIO (Colum CLAIN REMAIN AFTE AMENDIA * Size Fee (ING MENT 37 CFR 37 CFR ON OF I MS MING IR MENT 37 CFR	Minus 1.16(s) MULTIP Minus Minus 1.16(s)	(Column 2) HIGHEST NUMBER PREVIOUSLY PAID FOR ** 26 *** 3) LE DEPENDEN (Column 2) HIGHEST NUMBER PREVIOUSLY PAID FOR ** ***	(Column 3 PRESENT EX = 0 = 0 T CLAIM (37 CF (Column 3 PRESENT EX =	(TRA)	RATE (\$) x \$ 100 = x \$ 460 = TOTAL ADD'L FEE RATE (\$) x \$ 0 =		0
	Total (37 CFR 1.16(n) Independent (27 CFR 1.16(h)) Application 5 FIRST PRES 1.16(j)) Total (37 CFR 1.16(h)) Independent (37 CFR 1.16(h)) Application 5	(Colum CLAIMS REMAIN AFTER AMENDIA * 26 * 3 Size Fee (SENTATIO (Colum CLAIN REMAIN AFTE AMENDIA * Size Fee (ING MENT 37 CFR 37 CFR ON OF I MS MING IR MENT 37 CFR	Minus 1.16(s) MULTIP Minus Minus 1.16(s)	(Column 2) HIGHEST NUMBER PREVIOUSLY PAID FOR ** 26 *** 3) LE DEPENDEN (Column 2) HIGHEST NUMBER PREVIOUSLY PAID FOR ** ***	(Column 3 PRESENT EX = 0 = 0 T CLAIM (37 CF (Column 3 PRESENT EX =	(TRA)	HATE (\$) x \$ 100 = x \$ 460 = TOTAL ADD'L FEE RATE (\$) x \$ 0 = x \$ 0 =	ADDIT	0
	Total (37 CFR 1.16(n) Independent (27 CFR 1.16(h)) Application S FIRST PRES 1.16(j)) Total (37 CFR 1.16(n)) Independent (37 CFR 1.16(h)) Application S FIRST PRES	(Colum CLAIMS REMAIN AFTER AMENDN * 26 * 3 Size Fee (SENTATIO (Colum CLAIN REMAIN AFTE AMENDI * * Size Fee (SENTATIO	ING MENT 37 CFR ON OF I MING IR MENT 37 CFR ON OF I	Minus MULTIP Minus Minus Minus MILTIP	(Column 2) HIGHEST NUMBER PREVIOUSLY PAID FOR ** 26 *** 3) LE DEPENDEN (Column 2) HIGHEST NUMBER PREVIOUSLY PAID FOR ** **) LE DEPENDEN	(Column 3 PRESENT EX = 0 = 0 T CLAIM (37 CF (Column 3 PRESENT EX = = T CLAIM (37 CF	(TRA)	RATE (\$) x \$ 100 = x \$ 460 = TOTAL ADD'L FEE RATE (\$) x \$ 0 =	ADDIT	0

This collection of information is required by 37 CFR 1.16. The information is required to obtain or retain a benefit by the public which is to file (and by the USPTO to process) an application. Confidentiality is governed by 35 U.S.C. 122 and 37 CFR 1.14. This collection is estimated to take 12 minutes to complete, including gathering, preparing, and submitting the completed application form to the USPTO. Time will vary depending upon the individual case. Any comments on the amount of time you require to complete this form and/or suggestions for reducing this burden, should be sent to the Chief Information Officer, U.S. Patent and Trademark Office, U.S. Department of Commerce, P.O. Box 1450, Alexandria, VA 22313-1450. DO NOT SEND FEES OR COMPLETED FORMS TO THIS ADDRESS. SEND TO: Commissioner for Patents, P.O. Box 1450, Alexandria, VA 22313-1450.

If you need assistance in completing the form, call 1-800-PTO-9199 and select option 2.

			UNITED STATES DEPARTMENT United States Patent and Trade Address: COMMISSIONER FOR PA P.O. Box (1450 Alexandria, Virginia 22313-1456 www.uspto.gov	mark Office ATENTS	
APPLICATION NO.	FILING DATE	FIRST NAMED INVENTOR	ATTORNEY DOCKET NO.	CONFIRMATION NO	
16/175,239	10/30/2018	Francesco de Palo	PAT058197-US-CNT02	1061	
	7590 11/04/2019	DOD ATTON	EXAMINER:		
INTELLECTUA	IARMACEUTICAL CO AL PROPERTY DEPAR		PERREIRA, MI	ELISSA JEAN	
ONE HEALTH EAST HANOV	ER, NJ 07936-1080		ART UNIT	PAPER NUMBER	
			1618		
			NOTIFICATION DATE	DELIVERY MODE	
			11/04/2019	ELECTRONIC	

Please find below and/or attached an Office communication concerning this application or proceeding.

The time period for reply, if any, is set in the attached communication.

Notice of the Office communication was sent electronically on above-indicated "Notification Date" to the following e-mail address(es):

phip.patents@novartis.com

		Application No. 16/175,239	Applicant(de Palo et a	
Off	fice Action Summary	Examiner MELISSA J PERREIRA	Art Unit 1618	AIA (FITF) Status Yes
The N Period for Reply	NAILING DATE of this communication	on appears on the cover sheet with	the corresponde	nce address
A SHORTEN DATE OF THIS (- Extensions of ti date of this com - If NO period for - Failure to reply Any reply recej	NED STATUTORY PERIOD FOR I COMMUNICATION. ime may be available under the provisions of 37	CFR 1.136(a). In no event, however, may a reply period will apply and will expire SIX (6) MONTH y statute, cause the application to become ABAN	y be timely filed after SI IS from the mailing date IDONED (35 U.S.C. §	X (6) MONTHS from the mailin e of this communication. 133).
Status				
	nsive to communication(s) filed on	9/5/19.		
and the second se	claration(s)/affidavit(s) under 37 Cl			
		2b) This action is non-final.	2.	
3) An elec	ction was made by the applicant in	response to a restriction requiren	nent set forth du	ring the interview on
	the restriction requirement and ele			
	this application is in condition for a in accordance with the practice ur			
Disposition of C	Claims*			
5) 🗹 Clai	im(s) 1-26 is/are pending in the	application.		
5a) Of	the above claim(s) is/are wi	ithdrawn from consideration.		
6) 🗌 Clai	im(s) is/are allowed.			
7) 🗹 Clai	im(s) 1-26 is/are rejected.			
8) 🔲 Clai	im(s) is/are objected to.			
* If any claims have participating intelle	im(s) are subject to restriction e been determined <u>allowable</u> , you may octual property office for the correspon- ov/patents/init_events/pph/index.jsp o	y be eligible to benefit from the Paten ding application. For more information	, please see	hway program at a
Application Pap				
	ecification is objected to by the Ex		Salar Brian Color	
	awing(s) filed on is/are: a)[집중 같이 아니는 것이 아니는 것이 가지 않는 것이 같이 하는 것이 같이 했다.		
	nt may not request that any objection to ement drawing sheet(s) including the co			
		orrection is required in the drawing(s) is	objected to. See .	5/ UFH 1.121(0).
Priority under 3 12) Acknow Certified co	wledgment is made of a claim for f	oreign priority under 35 U.S.C. § 1	19(a)-(d) or (f).	
a) 🗌 A		e of the		
a) A 1,				
2.		ocuments have been received.	Application No.	
3.	한 그는 것 같은 것 같은 것 같은 것 같은 것 같은 것 같은 것 같이 없을까? 것 같은 것 같	the priority documents have beer		the second se
** See the attache	ed detailed Office action for a list of the			
Attachment(s)				
1) Notice of Refe	rences Cited (PTO-892)		mmary (PTO-413)	
2) [] Information Dis Paper No(s)/M	sclosure Statement(s) (PTO/SB/08a and/or lail Date	PTO/SB/08b) Paper No(s)/ 4) Other:	Mail Date	
J.S. Patent and Trademark C PTOL-326 (Rev. 11-13)		Office Action Summary	Part of Paper No./	Mail Date 20191025

DETAILED ACTION

Notice of Pre-AIA or AIA Status

The present application, filed on or after March 16, 2013, is being examined under the first inventor to file provisions of the AIA.

Claims and Previous Objections/Rejections Status

Claims 1-26 are pending in the application.

The rejection of claims 1-26 under 35 U.S.C. 103 as being unpatentable over de Blois et al. (*Appl. Radiat. Isotop.* **2014**, 85, 28-33) in view of Singh et al. (*Ind. J. Nucl. Med.* **2011**, *26*, 135-138) and RCM meeting (Development and preclinical evaluation of therapeutic radiopharmaceuticals based on 177Luand 90Y- labelled monoclonal antibodies and peptides: Stip, Republic of Macedonia October 01-05, 2012) and in further view of Maus et al. (*Int. J. Diagnost. Imaging* **2014**, *1*, 5-12) Frilling et al. (*Surgery* **2006**, *140*, 968-977) is maintained.

The rejection of claims 1,9,10,12,13 and 19 on the ground of nonstatutory double patenting as being unpatentable over claims 20 and 21 of copending Application No. 16/175,261 (reference application) is maintained.

The rejection of claims 1-26 on the ground of nonstatutory double patenting as being unpatentable over claims 1-31 of copending Application No. 16/045,484 (reference application) is maintained.

The rejection of claims 1-18,20,21 and 23-26 on the ground of nonstatutory double patenting as being unpatentable over claims 1-14 and 29 of copending Application No. 16/140,962 (reference application) is maintained.

Response to Arguments

Applicant's arguments filed 9/5/19 have been fully considered but they are not persuasive.

Claim Rejections - 35 USC § 103

In the event the determination of the status of the application as subject to AIA 35 U.S.C. 102

and 103 (or as subject to pre-AIA 35 U.S.C. 102 and 103) is incorrect, any correction of the statutory

basis for the rejection will not be considered a new ground of rejection if the prior art relied upon, and

the rationale supporting the rejection, would be the same under either status.

The following is a quotation of 35 U.S.C. 103 which forms the basis for all obviousness rejections

set forth in this Office action:

A patent for a claimed invention may not be obtained, notwithstanding that the claimed invention is not identically disclosed as set forth in section 102, if the differences between the claimed invention and the prior art are such that the claimed invention as a whole would have been obvious before the effective filing date of the claimed invention to a person having ordinary skill in the art to which the claimed invention pertains. Patentability shall not be negated by the manner in which the invention was made.

Claims 1-26 is/are rejected under 35 U.S.C. 103 as being unpatentable over de Blois et al. (*Appl. Radiat. Isotop.* **2014**, 85, 28-33) in view of Singh et al. (*Ind. J. Nucl. Med.* **2011**, *26*, 135-138) and RCM meeting (Development and preclinical evaluation of therapeutic radiopharmaceuticals based on 177Luand 90Y- labelled monoclonal antibodies and peptides: Stip, Republic of Macedonia October 01-05, 2012) and in further view of Maus et al. (*Int. J. Diagnost. Imaging* **2014**, *1*, 5-12) Frilling et al. (*Surgery* **2006**, *140*, 968-977) as stated in the office action mailed 6/5/19.

Applicant's assertions with regard to Chen are moot as it is not included in the instant rejection.

Applicant asserts that de Blois discloses the use of ethanol, in combination with a mixture of gentisic and ascorbic acid which teaches away from the claimed solution which is substantially free of ethanol while remaining a RCP of \geq 95% for at least 72 h when stored at 25°C. Absent ethanol, the RCP of ¹⁷⁷Lu-DOTA-TATE solution dropped to less than 90% after storing for 72 hrs. In contrast, adding ethanol helps to maintain the RCP of ¹⁷⁷Lu-DOTA-TATE solutions at 90% or above.

Application/Control Number: 16/175,239 Art Unit: 1618

The specification recites that "at least the amount of ethanol in the solutions of the present invention should be limited, e.g. less than 5%, preferably less than 2%, more preferably less than 1% in the final solution" which is being understood to define the limitation "substantially free of ethanol" as recited in the instant claim.

The reference of de Blois et al. teaches that concentration of ethanol is 2-20% (v/v) for ethanol. Therefore, it would have been obvious to one ordinarily skilled in the art to reduce the amount of ethanol to about 2% which encompasses the "substantially free of ethanol" amount of the instant claims.

Applicant asserts that in RCM the ¹⁷⁷Lu-DOTA-TATE does not contain ascorbic acid or a salt thereof that is used in the claimed solution. In addition, nowhere does RCM teach or suggest the volume of the ¹⁷⁷Lu-DOTA-TATE solution tested for stability. Thus, RCM does not suggest the volumetric radioactivity, 250 to 500 MBq/mL.

The reference of RCM teaches of stability studies after labeling DOTA-SP (NIe) with 33 MBq of ¹⁷⁷Lu with the addition of ascorbic acid or gentisic acid as stabilizers immediate after labeling. The RCP was determined to be 98.0 \pm 0.1 with ascorbic acid and 97.8 \pm 0.3 with gentisic acid after 24 hours. The acceptance limit for RCP is \geq 95% (p12, 5.2.2 Quality control).

The reference of de Blois et al. teaches that the combination of gentisic acid, ascorbic acid and 2% ethanol can be used for stabilization.

Therefore, it would have been obvious to modify the amount of each stabilizer to provide for an acceptance limit for RCP of \geq 95%.

Applicant asserts that Maus teaches that RCP of ¹⁷⁷Lu-DOTA-TATE is an essential factor for successful peptide receptor-targeted radionuclide therapy. The proposed modification to de Blois, removing ethanol, would render the solution in de Blois unstable for storage and transport, and thus render de Blois unsatisfactory RCP for its intended purpose for patient infusion.

The reference of Maus was used to teach that the use of gentisic acid and ascorbic acid to reduce the effects of radiolysis of the¹⁷⁷Lu-DOTA-TATE. The removal of gentisic acid and ascorbic acid decrease RCP <95% but reintroduction of ascorbic acid resulted in a RCP \geq 95% at 72h.

Therefore, it would have been obvious to modify the amount of each stabilizer to provide for an acceptance limit for RCP of \geq 95% wherein the stabilizers do not necessarily include ethanol or is substantially free of ethanol and provide an RCP \geq 95% at 72h.

Applicant asserts that optimization of the application parameters had not been within the level of ordinary skill in the art at least because of the unpredictable nature of stabilizers (e.g. their types, timing of adding them, and their amounts).

The reference of Maus was used to teach that the use of gentisic acid and ascorbic acid to reduce the effects of radiolysis of the ¹⁷⁷Lu-DOTA-TATE. The removal of gentisic acid and ascorbic acid decrease RCP <95% but reintroduction of ascorbic acid resulted in a RCP \geq 95% at 72h. The ¹⁷⁷Lu-DOTA-TATE without tC18 purification post-radiolabeling remained stable RCP \geq 95% at 72h but with tC18 purification resulted in 95% RCP after ~35h and 92% at 72h post radiolabeling. Therefore, the RCP does not vary greatly, such as from 95% to 92%.

The reference of de Blois et al. teaches that the combination of gentisic acid, ascorbic acid and 2% ethanol can be used for stabilization.

Therefore, it would have been predictable that 177 Lu-DOTA-TATE has an RCP of 95% ~35h and that addition of gentisic acid, ascorbic acid or a combination post radiolabeling helps to maintain the RCP to \geq 95% at 72h.

Applicant asserts that Singh merely discloses the absolute dose of radioactivity of ¹⁷⁷Lu-DOTA-TATE, 370 MBq, without disclosing the volume of the formulation. Accordingly, a skilled artisan would not have any knowledge of volumetric radioactivity of the formulation, not to mention that she or he would have been motivated in any way to arrive at the claimed solution with the specific volumetric radioactivity of 250 to 500 MBq/mL.

The reference of Singh teaches of a ten millicuries administered as a slow intravenous injection and therefore, it would have been predictable to provide a constant ten millicuries over the course of an intravenous injection which necessarily is included in a large volume of solution to provide for images at 4, 24 and 48 hours post injection.

Also, the instant claims are product claims drawn to a pharmaceutical aqueous solution and therefore, it would have been predictable to one ordinarily skilled in the art to provide a concentration of a radiolabeled complex in a volume of solution within a vial/container and to vary the amount of radiolabeled complex and/or volume of liquid for storage, transportation, etc. for use in a hospital wherein the whole complex or a portion of the complex is used in a medical procedure.

Double Patenting

The nonstatutory double patenting rejection is based on a judicially created doctrine grounded in public policy (a policy reflected in the statute) so as to prevent the unjustified or improper timewise extension of the "right to exclude" granted by a patent and to prevent possible harassment by multiple assignees. A nonstatutory double patenting rejection is appropriate where the conflicting claims are not identical, but at least one examined application claim is not patentably distinct from the reference claim(s) because the examined application claim is either anticipated by, or would have been obvious over, the reference claim(s). See, e.g., *In re Berg*, 140 F.3d 1428, 46 USPQ2d 1226 (Fed. Cir. 1998); *In re Goodman*, 11 F.3d 1046, 29 USPQ2d 2010 (Fed. Cir. 1993); *In re Longi*, 759 F.2d 887, 225 USPQ 645 (Fed. Cir. 1985); *In re Van Ornum*, 686 F.2d 937, 214 USPQ 761 (CCPA 1982); *In re Vogel*, 422 F.2d 438, 164 USPQ 619 (CCPA 1970); *In re Thorington*, 418 F.2d 528, 163 USPQ 644 (CCPA 1969).

Application/Control Number: 16/175,239 Art Unit: 1618

A timely filed terminal disclaimer in compliance with 37 CFR 1.321(c) or 1.321(d) may be used to overcome an actual or provisional rejection based on nonstatutory double patenting provided the reference application or patent either is shown to be commonly owned with the examined application, or claims an invention made as a result of activities undertaken within the scope of a joint research agreement. See MPEP § 717.02 for applications subject to examination under the first inventor to file provisions of the AIA as explained in MPEP § 2159. See MPEP § 706.02(l)(1) - 706.02(l)(3) for applications not subject to examination under the first inventor to file provisions of the AIA. A terminal disclaimer must be signed in compliance with 37 CFR 1.321(b).

The USPTO Internet website contains terminal disclaimer forms which may be used. Please visit www.uspto.gov/patent/patents-forms. The filing date of the application in which the form is filed determines what form (e.g., PTO/SB/25, PTO/SB/26, PTO/AIA/25, or PTO/AIA/26) should be used. A web-based eTerminal Disclaimer may be filled out completely online using web-screens. An eTerminal Disclaimer that meets all requirements is auto-processed and approved immediately upon submission. For more information about eTerminal Disclaimers, refer to

www.uspto.gov/patents/process/file/efs/guidance/eTD-info-l.jsp.

Claims 1,9,10,12,13 and 19 are provisionally rejected on the ground of nonstatutory double patenting as being unpatentable over claims 20 and 21 of copending Application No. 16/175,261 (reference application) as stated in the office action mailed 6/5/19. This is a provisional nonstatutory double patenting rejection because the patentably indistinct claims have not in fact been patented.

Claims 1-26 are provisionally rejected on the ground of nonstatutory double patenting as being unpatentable over claims 1-31 of copending Application No. 16/045,484 (reference application) as stated in the office action mailed 6/5/19. This is a provisional nonstatutory double patenting rejection because the patentably indistinct claims have not in fact been patented. Claims 1-18,20,21 and 23-26 are provisionally rejected on the ground of nonstatutory double patenting as being unpatentable over claims 1-14 and 29 of copending Application No. 16/140,962 (reference application) as stated in the office action mailed 6/5/19. This is a provisional nonstatutory double patenting rejection because the patentably indistinct claims have not in fact been patented.

Applicant asserts that the provisional nonstatutory double patenting rejections be held in abeyance until allowable subject matter in the present application has been determined.

The rejections are maintained as the claims are not allowable.

Conclusion

No claims are allowed at this time.

THIS ACTION IS MADE FINAL. Applicant is reminded of the extension of time policy as set forth in 37 CFR 1.136(a).

A shortened statutory period for reply to this final action is set to expire THREE MONTHS from the mailing date of this action. In the event a first reply is filed within TWO MONTHS of the mailing date of this final action and the advisory action is not mailed until after the end of the THREE-MONTH shortened statutory period, then the shortened statutory period will expire on the date the advisory action is mailed, and any extension fee pursuant to 37 CFR 1.136(a) will be calculated from the mailing date of the advisory action. In no event, however, will the statutory period for reply expire later than SIX MONTHS from the mailing date of this final action.

Any inquiry concerning this communication or earlier communications from the examiner should be directed to MELISSA JEAN PERREIRA whose telephone number is (571)272-1354. The examiner can normally be reached on M9-2, T9-3, W9-3, Th9-3, F9-2.

Examiner interviews are available via telephone, in-person, and video conferencing using a USPTO supplied web-based collaboration tool. To schedule an interview, applicant is encouraged to use the USPTO Automated Interview Request (AIR) at http://www.uspto.gov/interviewpractice.

If attempts to reach the examiner by telephone are unsuccessful, the examiner's supervisor, Michael Hartley can be reached on 517-272-0616. The fax phone number for the organization where this application or proceeding is assigned is 571-273-8300.

Information regarding the status of an application may be obtained from the Patent Application Information Retrieval (PAIR) system. Status information for published applications may be obtained from either Private PAIR or Public PAIR. Status information for unpublished applications is available through Private PAIR only. For more information about the PAIR system, see http://pairdirect.uspto.gov. Should you have questions on access to the Private PAIR system, contact the Electronic Business Center (EBC) at 866-217-9197 (toll-free). If you would like assistance from a USPTO Customer Service Representative or access to the automated information system, call 800-786-9199 (IN USA OR CANADA) or 571-272-1000.

/MELISSA J PERREIRA/ Examiner, Art Unit 1618

/Michael G. Hartley/ Supervisory Patent Examiner, Art Unit 1618

Search Notes	Application/Control No. 16/175,239	Applicant(s)/Patent Under Reexamination de Palo et al.
	Examiner MELISSA J PERREIRA	Art Unit 1618

CPC - Searched*		0.00
Symbol	Date	Examiner
A second s		

CPC Combination Sets - Searched*				
Symbol	Date	Examiner		

US Classification - Searched*					
Class	Subclass	Date	Examiner		

* See search history printout included with this form or the SEARCH NOTES box below to determine the scope of the search.

Search Notes			
Search Notes	Date	Examiner	
EAST	01/18/2019	MP	
google scholar	01/18/2019	MP	
inventor search	01/18/2019	MP	
copending application search	01/18/2019	MP	
EAST	05/30/2019	MP	
google scholar	05/29/2019	MP	
EAST	10/25/2019	MP	

Interference Search				
US Class/CPC Symbol	US Subclass/CPC Group	Date	Examiner	
P				

S. Patent and Trademark Office	Page 1 of 1	Part of Paper No.: 201910

	Index of Claim	is	Application/Control No 16/175,239	-	Applicant(s)/Pat de Palo et al.	ent Unde	er Reexamination
			Examiner MELISSA J PERREIF	RA	Art Unit 1618		
1	Rejected	Ģ	Cancelled	N	Non-Elected	A	Appeal
=	Allowed	÷	Restricted	T	Interference	0	Objected

				CI	LAIMS				
] Clair	ms renumbe	ered in the sa	ame order as	s presented by	applicant	CPA	🗍 T.D.	🗌 R.1.47	
CLAIM			DAT			ATE	E		
Final	Original	01/18/2019	05/30/2019	10/25/2019					
	1	1	1	1					
	2	1	1	1				-	
	3	1	1	1	1				
	4	1	1	1			-		
	5	1	1	1					
	6	1	1	1					
_	7	1	1	1					
	8	1	1	1					
	9	1	1	1					
	10	1	1	1					
	11	1	1	1					
	12	1	1	1					
1	13	1	1	1					
	14	1	1	1	-				
	15	1	1	1					
	16	1	1	1					
	17	1	1	1				1	
	18	1	1	1					
1.1.1	19	1	1	1					
	20	1	1	1					
	21	1	1	1					
	22	1	1	1	100	16122 1 16	C		
	23		1	1					
	24	1	1	1					
	25		1	1	-				
	26	-	1	1					

EAST Search History

EAST Search History (Prior Art)

Ref #	34	Search Query	DBs	Default Operator	Plurais	Time Stamp
S16	74	DOTA same TATE	US-PGPUB; USPAT; FPRS; EPO; JPO; DERWENT	OR	ON	2019/10/25 14:38

10/28/2019 2:15:52 PM

C:\ Users\ mperreira\ Documents\ EAST\ Workspaces\ 16175239.wsp



UNITED STATES PATENT AND TRADEMARK OFFICE

USPTO Automated Interview Request (AIR)

Jan 15 2020

This paper requesting to schedule and/or conduct an interview is appropriate because:

This submission is requested to be accepted as an authorization for this interview to communicate via the internet. Recognizing that Internet communications are not secure, I hereby authorize the USPTO to communicate with the undersigned concerning scheduling of the interview via video conference, instant messaging, or electronic mail, and to conduct the interview in accordance with office practice including video conferencing.

Name(s): Lian Ouyang

S-signature: /Lian Ouyang/

Registration Number: 69254

U.S. Application Number: 16175239

Confirmation Number: 1061

E-mail Address: lian.ouyang@novartis.com

Phone Number: +1 6178713880

Proposed Time of Interview: 1-23-2020 11:00 AM ET

Alternative Proposed Time(s) of Interview: 1-24-2020 10:30 AM ET

Alternative Proposed Time(s) of Interview: 1-24-2020 11:00 AM ET

Prefered Interview Type: Telephonic

I am the applicant or applicant's representative for this application.

Topic for Discussion: 103 rejection and cited references



Doc Code: DIST.E.FILE Document Description: Electro	nic Terminal Disclaimer - Filed	PTO/SB/25 U.S. Patent and Trademark Office Department of Commerce	
Electronic Petition Request	A service of the serv	D OBVIATE A PROVISIONAL DOUBLE PATENTING NG "REFERENCE" APPLICATION	
Application Number	16175239		
Filing Date	30-Oct-2018		
First Named Inventor	Francesco de Palo		
Attorney Docket Number	PAT058197-US-CNT02		
Title of Invention	Stable, concentrated radio	nuclide complex solutions	
Office Action	does not obviate requirement for claimer is not being used for a Joir	r response under 37 CFR 1.111 to outstanding nt Research Agreement.	
Owner		Percent Interest	
Advanced Accelerator Applicatio	ns (Italy) Srl	100%	
part of the statutory term of any p		I tion hereby disclaims, except as provided below, the terminal lication which would extend beyond the expiration date of the plication Number(s)	
16175261 filed on 10/30/2018	1		
16140962 filed on 09/25/2018	n		
16045484 filed on 07/25/2018			
grant of any patent on the pendir application shall be enforceable o	ng reference application. The own only for and during such period th	ey be shortened by any terminal disclaimer filed prior to the her hereby agrees that any patent so granted on the instant hat it and any patent granted on the reference application are n the instant application and is binding upon the grantee, its	
that would extend to the expirati	on date of the full statutory term o	erminal part of any patent granted on the instant application of any patent granted on said reference application, "as the hortened by any terminal disclaimer filed prior to the grant of	

any patent on the pending reference application," in the event that any such patent granted on the pending reference application: expires for failure to pay a maintenance fee, is held unenforceable, is found invalid by a court of competent jurisdiction, is statutorily disclaimed in whole or terminally disclaimed under 37 CFR 1.321, has all claims canceled by a reexamination certificate, is reissued, or is in any manner terminated prior to the expiration of its full statutory term as shortened by any terminal disclaimer filed prior to its grant.

۲	Terminal disclaimer fe	ee under 37 CFR 1.20(d) is included with Electronic Terminal Disclaimer request.
0		e with 37 CFR 1.4(d)(4), that the terminal disclaimer fee under 37 CFR 1.20(d) inal disclaimer has already been paid in the above-identified application.
Арр	licant claims the follow	ing fee status:
0	Small Entity	
0	Micro Entity	
۲	Regular Undiscounted	
belie the l	ef are believed to be tru ike so made are punish	ements made herein of my own knowledge are true and that all statements made on information and e; and further that these statements were made with the knowledge that willful false statements and able by fine or imprisonment, or both, under Section 1001 of Title 18 of the United States Code and nents may jeopardize the validity of the application or any patent issued thereon.
TH	IS PORTION MUST BE CO	OMPLETED BY THE SIGNATORY OR SIGNATORIES
l ce	ertify, in accordance wit	h 37 CFR 1.4(d)(4) that I am:
•	An attorney or agent r this application	egistered to practice before the Patent and Trademark Office who is of record in
	Registration Numbe	er <u>69254</u>
0	A sole inventor	
0	A joint inventor; I cert power of attorney in t	ify that I am authorized to sign this submission on behalf of all of the inventors as evidenced by the he application
0	A joint inventor; all of	whom are signing this request
Sig	nature	/Lian Ouyang/
Na	me	Lian Ouyang

*Statement under 37 CFR 3.73(b) is required if terminal disclaimer is signed by the assignee (owner). Form PTO/SB/96 may be used for making this certification. See MPEP § 324.

Electronic Pater	nt Application	on Fee	e Transmit	tal	
Application Number:	16175239				
Filing Date:	30-Oct-2018				
Title of Invention:	Stable, conc	entrated r	adionuclide com	plex solutions	
First Named Inventor/Applicant Name:	Francesco de	e Palo			_
Filer:	Lian Ouyang/Susan Dillon				
Attorney Docket Number:	PAT058197-US-CNT02				
Filed as Large Entity					
iling Fees for Utility under 35 USC 111(a)	-		-		-
Description	Fee	Code	Quantity	Amount	Sub-Total ir USD(\$)
Basic Filing:					
STATUTORY OR TERMINAL DISCLAIMER	1	814	111	160	160
Pages:					
Claims:					
Miscellaneous-Filing:					
Petition:					
Patent-Appeals-and-Interference:					
Carlo a de Carlo de C					

	Description	Fee Code	Quantity	Amount	Sub-Total ir USD(\$)
Extension-of-Time:					
Miscellaneous:					
N.C. CAUNCH IN					

Doc Code: DISQ.E.FILE Document Description: Electronic Terminal Disclaimer – Approved

Application No.: 16175239

Filing Date: 30-Oct-2018

Applicant/Patent under Reexamination: de Palo

Electronic Terminal Disclaimer filed on January 28, 2020

APPROVED

This patent is subject to a terminal disclaimer

DISAPPROVED

Approved/Disapproved by: Electronic Terminal Disclaimer automatically approved by EFS-Web

U.S. Patent and Trademark Office

Electronic Acknowledgement Receipt					
EFS ID:	38420031				
Application Number:	16175239				
International Application Number:					
Confirmation Number:	1061				
Title of Invention:	Stable, concentrated radionuclide complex solutions				
First Named Inventor/Applicant Name:	Francesco: de Palo				
Customer Number:	1095				
Filer:	Lian Ouyang/Susan Dillon				
Filer Authorized By:	Lian Ouyang				
Attorney Docket Number:	PAT058197-US-CNT02				
Receipt Date:	28-JAN-2020				
Filing Date:	30-OCT-2018				
Time Stamp:	15:03:35				
Application Type:	Utility under 35 USC 111(a)				

Payment information:

	yes
Payment Type	DA
Payment was successfully received in RAM	\$160
RAM confirmation Number	E20201RF03333029
Deposit Account	504409
Authorized User	Susan Dillon

37 CFR 1.19 (Document supply fees)

37 CFR 1.20 (Post Issuance fees)

37 CFR 1.21 (Miscellaneous fees and charges)

Number	Document Description	File Name	File Size(Bytes)/ Message Digest	Multi Part /.zip	Pages (if appl.
			35181	1	
T)	Terminal Disclaimer-Filed (Electronic)	eTerminal-Disclaimer.pdf	19896ca25817e9c261830abfa78751cee52 961f7	no	2
Warnings:					
Information:			-		
		1000	30497	-	-
2	Fee Worksheet (SB06)	fee-info.pdf	fatxe685a8e95155bt17abe7e910a124440ee ac2	no	2
Warnings:					
Information:	1.0.				
dia interiore		Total Files Size (in bytes): 6	5678	
This Acknowl	edgement Receipt evidences receipt	on the noted date by the U	ISPTO of the indicated	documents	

	200 - SA	UNITED STATES DEPARTMENT OF COMMERC United States Patent and Trademark Office Address COMMISSIONER FOR PATENTS PO Box 1450 Alexandra, Vagrus 22313-1450 www.uspta.gov			
APPLICATION NUMBER	FILING OR 371(C) DATE	FIRST NAMED APPLICANT	ATTY: DOCKET NO./IITLE		
16/175,239	10/30/2018	Francesco de Palo	PAT058197-US-CNT02 CONFIRMATION NO. 1061		
1095		PUBLICA	ATION NOTICE		
NOVARTIS PHARMACEU INTELLECTUAL PROPER ONE HEALTH PLAZA 433	TY DEPARTMENT		•OC000000114333413*		

Title:Stable, concentrated radionuclide complex solutions

Publication No.US-2020-0030467-A1 Publication Date:01/30/2020

NOTICE OF PUBLICATION OF APPLICATION

The above-identified application will be electronically published as a patent application publication pursuant to 37 CFR 1.211, et seq. The patent application publication number and publication date are set forth above.

The publication may be accessed through the USPTO's publically available Searchable Databases via the Internet at www.uspto.gov. The direct link to access the publication is currently http://www.uspto.gov/patft/.

The publication process established by the Office does not provide for mailing a copy of the publication to applicant. A copy of the publication may be obtained from the Office upon payment of the appropriate fee set forth in 37 CFR 1.19(a)(1). Orders for copies of patent application publications are handled by the USPTO's Public Records Division. The Public Records Division can be reached by telephone at (571) 272-3150 or (800) 972-6382, by facsimile at (571) 273-3250, by mail addressed to the United States Patent and Trademark Office, Public Records Division, Alexandria, VA 22313-1450 or via the Internet.

In addition, information on the status of the application, including the mailing date of Office actions and the dates of receipt of correspondence filed in the Office, may also be accessed via the Internet through the Patent Electronic Business Center at www.uspto.gov using the public side of the Patent Application Information and Retrieval (PAIR) system. The direct link to access this status information is currently https://portal.uspto.gov/pair/PublicPair. Prior to publication, such status information is confidential and may only be obtained by applicant using the private side of PAIR.

Further assistance in electronically accessing the publication, or about PAIR, is available by calling the Patent Electronic Business Center at 1-866-217-9197.

Office of Data Managment, Application Assistance Unit (571) 272-4000, or (571) 272-4200, or 1-888-786-0101

UNITED STATES PATENT AND TRADEMARK OFFICE



UNITED STATES DEPARTMENT OF COMMERCE United States Patent and Trademark Office Address: COMMISSIONER FOR PATENTS P.O. Box (1450 Alexandra, Virguna 22313-1450 www.uspto.gov

NOTICE OF ALLOWANCE AND FEE(S) DUE

EXAMINER		
PERREIRA, MELISSA JEAN		
T UNIT	PAPER NUMBER	
1618		
LED: 02/05/2020	ð	
	.ED: 02/05/2020	

APPLICATION NO.	FILING DATE	FIRST NAMED INVENTOR	ATTORNEY DOCKET NO.	CONFIRMATION NO.
16/175,239	10/30/2018	Francesco de Palo	PAT058197-US-CNT02	1061

TITLE OF INVENTION: Stable, concentrated radionuclide complex solutions

APPLN. TYPE	ENTITY STATUS	ISSUE FEE DUE	PUBLICATION FEE DUE	PREV. PAID ISSUE FEE	TOTAL FEE(S) DUE	DATE DUE
nonprovisional	UNDISCOUNTED	\$1000	\$0.00	\$0.00	\$1000	05/05/2020

THE APPLICATION IDENTIFIED ABOVE HAS BEEN EXAMINED AND IS ALLOWED FOR ISSUANCE AS A PATENT. <u>PROSECUTION ON THE MERITS IS CLOSED</u>. THIS NOTICE OF ALLOWANCE IS NOT A GRANT OF PATENT RIGHTS. THIS APPLICATION IS SUBJECT TO WITHDRAWAL FROM ISSUE AT THE INITIATIVE OF THE OFFICE OR UPON PETITION BY THE APPLICANT. SEE 37 CFR 1.313 AND MPEP 1308.

THE ISSUE FEE AND PUBLICATION FEE (IF REQUIRED) MUST BE PAID WITHIN THREE MONTHS FROM THE MAILING DATE OF THIS NOTICE OR THIS APPLICATION SHALL BE REGARDED AS ABANDONED. THIS STATUTORY PERIOD CANNOT BE EXTENDED. SEE 35 U.S.C. 151. THE ISSUE FEE DUE INDICATED ABOVE DOES NOT REFLECT A CREDIT FOR ANY PREVIOUSLY PAID ISSUE FEE IN THIS APPLICATION. IF AN ISSUE FEE HAS PREVIOUSLY BEEN PAID IN THIS APPLICATION (AS SHOWN ABOVE), THE RETURN OF PART B OF THIS FORM WILL BE CONSIDERED A REQUEST TO REAPPLY THE PREVIOUSLY PAID ISSUE FEE TOWARD THE ISSUE FEE NOW DUE.

HOW TO REPLY TO THIS NOTICE:

I. Review the ENTITY STATUS shown above. If the ENTITY STATUS is shown as SMALL or MICRO, verify whether entitlement to that entity status still applies.

If the ENTITY STATUS is the same as shown above, pay the TOTAL FEE(S) DUE shown above.

If the ENTITY STATUS is changed from that shown above, on PART B - FEE(S) TRANSMITTAL, complete section number 5 titled "Change in Entity Status (from status indicated above)".

For purposes of this notice, small entity fees are 1/2 the amount of undiscounted fees, and micro entity fees are 1/2 the amount of small entity fees.

II. PART B - FEE(S) TRANSMITTAL, or its equivalent, must be completed and returned to the United States Patent and Trademark Office (USPTO) with your ISSUE FEE and PUBLICATION FEE (if required). If you are charging the fee(s) to your deposit account, section "4b" of Part B - Fee(s) Transmittal should be completed and an extra copy of the form should be submitted. If an equivalent of Part B is filed, a request to reapply a previously paid issue fee must be clearly made, and delays in processing may occur due to the difficulty in recognizing the paper as an equivalent of Part B.

III. All communications regarding this application must give the application number. Please direct all communications prior to issuance to Mail Stop ISSUE FEE unless advised to the contrary.

IMPORTANT REMINDER: Maintenance fees are due in utility patents issuing on applications filed on or after Dec. 12, 1980. It is patentee's responsibility to ensure timely payment of maintenance fees when due. More information is available at www.uspto.gov/PatentMaintenanceFees.

PART B - FEE(S) TRANSMITTAL

Complete and send this form, together with applicable fee(s), by mail or fax, or via EFS-Web.

By mail, send to: Mail Stop ISSUE FEE Commissioner for Patents P.O. Box 1450 Alexandria, Virginia 22313-1450

INSTRUCTIONS: This form should be used for transmitting the ISSUE FEE and PUBLICATION FEE (if required). Blocks 1 through 5 should be completed where appropriate. All further correspondence including the Patent, advance orders and notification of maintenance fees will be mailed to the current correspondence address as indicated unless corrected below or directed otherwise in Block 1, by (a) specifying a new correspondence address; and/or (b) indicating a separate "FEE ADDRESS" for maintenance fee notifications.

CURRENT CORRESPONDENCE ADDRESS (Note: Use Block 1 for my change of address)

1095 7590 02/05/2020 NOVARTIS PHARMACEUTICAL CORPORATION INTELLECTUAL PROPERTY DEPARTMENT ONE HEALTH PLAZA 433/2 EAST HANOVER, NJ 07936-1080 Note: A certificate of mailing can only be used for domestic mailings of the Fee(s) Transmittal. This certificate cannot be used for any other accompanying papers. Each additional paper, such as an assignment or formal drawing, must have its own certificate of mailing or transmission.

Certificate of Mailing or Transmission

I hereby certify that this Fec(s) Transmittal is being deposited with the United States Postal Service with sufficient postage for first class mail in an envelope addressed to the Mail Stop ISSUE FEE address above, or being transmitted to the USPTO via EFS-Web or by facsimile to (571) 273-2885, on the date below.

(Typed or printed name)	
(Signature)	
(Date)	

APPLICATION NO.	FILING DATE	FIRST NAMED INVENTOR	ATTORNEY DOCKET NO.	CONFIRMATION NO.
16/175,239	10/30/2018	Francesco de Palo	PAT058197-US-CNT02	1061

TITLE OF INVENTION: Stable, concentrated radionuclide complex solutions

APPLN, TYPE	ENTITY STATUS	ISSUE FEE DUE	PUBLICATION FEE DUE	PREV, PAID ISSUE FEE	TOTAL FEE(S) DUE	DATE DUE
nonprovisional	UNDISCOUNTED	\$1000	\$0.00	\$0.00	\$1000	05/05/2020

EXAMINER	ART UNIT	CLASS-SUBCLASS	
PERREIRA, MELISSA JEAN	1618	424-001690	
Change of correspondence address or indicatio FR 1.363). Change of correspondence address (or Cha Address form PTO/SB/122) attached. Fee Address indication (or "Fee Address SB/47; Rev 03-09 or more recent) attached. UN Number is required.	ange of Correspondence	 For printing on the patent front page, lis The names of up to 3 registered paten or agents OR, alternatively. The name of a single firm (having as a registered attorney or agent) and the nam 2 registered patent attorneys or agents. If listed, no name will be printed. 	a member a tes of up to 2

3. ASSIGNEE NAME AND RESIDENCE DATA TO BE PRINTED ON THE PATENT (print or type)

PLEASE NOTE: Unless an assignee is identified below, no assignee data will appear on the patent. If an assignee is identified below, the document must have been previously recorded, or filed for recordation, as set forth in 37 CFR 3.11 and 37 CFR 3.81(a). Completion of this form is NOT a substitute for filing an assignment. (A) NAME OF ASSIGNEE (B) RESIDENCE: (CITY and STATE OR COUNTRY)

4a. Fees submitted: 🛛 Issue Fee	Publication Fee (if required)	
4b. Method of Payment: (Please first reapply	ly any previously paid fee shown above)	
Electronic Payment via EFS-Web	Enclosed check Non-electronic payment by credit card (Attach form PTO-2038)	
The Director is hereby authorized to c	charge the required fee(s), any deficiency, or credit any overpayment to Deposit Account No.	
Applicant certifying micro entity statu Applicant asserting small entity status Applicant changing to regular undisco	 is. See 37 CFR 1.27 is. See 37 CFR 1.27<	king this box will be taken
NOTE: This form must be signed in accorda	ance with 37 CFR 1.31 and 1.33. See 37 CFR 1.4 for signature requirements and certifications.	
Authorized Signature	Date	
Typed or printed name	Registration No.	

PTOL-85 Part B (08-18) Approved for use through 01/31/2020

Page 2 of 3 OMB 0651-0033

U.S. Patent and Trademark Office; U.S. DEPARTMENT OF COMMERCE

UNIT	ED STATES PATENT A	U	NITED STATES DEPARTMENT OF COMP inited States Patent and Trademark Off ddress: COMMISSIONER FOR PATENTS P.O. Box 1450 Alexandria, Virginia 22313-1450 www.aspto.gov	
APPLICATION NO.	FILING DATE	FIRST NAMED INVENTOR	ATTORNEY DOCKET NO.	CONFIRMATION NO.
16/175.239	10/30/2018	Francesco de Palo	PAT058197-US-CNT02	1061
1095 759	02/05/2020		EXAM	INER
	RMACEUTICAL COR	PORATION	PERREIRA, MI	ELISSA JEAN
INTELLECTUAL I ONE HEALTH PL	PROPERTY DEPARTME	NT	ART UNIT	PAPER NUMBER
EAST HANOVER,	10000 0000 000 000 000 00000		1618	_
			DATE MAILED: 02/05/2020)

Determination of Patent Term Adjustment under 35 U.S.C. 154 (b) (Applications filed on or after May 29, 2000)

The Office has discontinued providing a Patent Term Adjustment (PTA) calculation with the Notice of Allowance.

Section 1(h)(2) of the AIA Technical Corrections Act amended 35 U.S.C. 154(b)(3)(B)(i) to eliminate the requirement that the Office provide a patent term adjustment determination with the notice of allowance. See Revisions to Patent Term Adjustment, 78 Fed. Reg. 19416, 19417 (Apr. 1, 2013). Therefore, the Office is no longer providing an initial patent term adjustment determination with the notice of allowance. The Office will continue to provide a patent term adjustment determination Letter that is mailed to applicant approximately three weeks prior to the issue date of the patent, and will include the patent term adjustment on the patent. Any request for reconsideration of the patent term adjustment determination (or reinstatement of patent term adjustment) should follow the process outlined in 37 CFR 1.705.

Any questions regarding the Patent Term Extension or Adjustment determination should be directed to the Office of Patent Legal Administration at (571)-272-7702. Questions relating to issue and publication fee payments should be directed to the Customer Service Center of the Office of Patent Publication at 1-(888)-786-0101 or (571)-272-4200.

OMB Clearance and PRA Burden Statement for PTOL-85 Part B

The Paperwork Reduction Act (PRA) of 1995 requires Federal agencies to obtain Office of Management and Budget approval before requesting most types of information from the public. When OMB approves an agency request to collect information from the public, OMB (i) provides a valid OMB Control Number and expiration date for the agency to display on the instrument that will be used to collect the information and (ii) requires the agency to inform the public about the OMB Control Number's legal significance in accordance with 5 CFR 1320.5(b).

The information collected by PTOL-85 Part B is required by 37 CFR 1.311. The information is required to obtain or retain a benefit by the public which is to file (and by the USPTO to process) an application. Confidentiality is governed by 35 U.S.C. 122 and 37 CFR 1.14. This collection is estimated to take 30 minutes to complete, including gathering, preparing, and submitting the completed application form to the USPTO. Time will vary depending upon the individual case. Any comments on the amount of time you require to complete this form and/or suggestions for reducing this burden, should be sent to the Chief Information Officer, U.S. Patent and Trademark Office, U.S. Department of Commerce, P.O. Box 1450, Alexandria, Virginia 22313-1450. DO NOT SEND FEES OR COMPLETED FORMS TO THIS ADDRESS. SEND TO: Commissioner for Patents, P.O. Box 1450, Alexandria, Virginia 22313-1450. Under the Paperwork Reduction Act of 1995, no persons are required to respond to a collection of information unless it displays a valid OMB control number.

Privacy Act Statement

The Privacy Act of 1974 (P.L. 93-579) requires that you be given certain information in connection with your submission of the attached form related to a patent application or patent. Accordingly, pursuant to the requirements of the Act, please be advised that: (1) the general authority for the collection of this information is 35 U.S.C. 2(b) (2); (2) furnishing of the information solicited is voluntary; and (3) the principal purpose for which the information is used by the U.S. Patent and Trademark Office is to process and/or examine your submission related to a patent application or patent. If you do not furnish the requested information, the U.S. Patent and Trademark Office may not be able to process and/or examine your submission, which may result in termination of proceedings or abandonment of the application or expiration of the patent.

The information provided by you in this form will be subject to the following routine uses:

- The information on this form will be treated confidentially to the extent allowed under the Freedom of Information Act (5 U.S.C. 552) and the Privacy Act (5 U.S.C 552a). Records from this system of records may be disclosed to the Department of Justice to determine whether disclosure of these records is required by the Freedom of Information Act.
- A record from this system of records may be disclosed, as a routine use, in the course of presenting evidence to a court, magistrate, or administrative tribunal, including disclosures to opposing counsel in the course of settlement negotiations.
- 3. A record in this system of records may be disclosed, as a routine use, to a Member of Congress submitting a request involving an individual, to whom the record pertains, when the individual has requested assistance from the Member with respect to the subject matter of the record.
- 4. A record in this system of records may be disclosed, as a routine use, to a contractor of the Agency having need for the information in order to perform a contract. Recipients of information shall be required to comply with the requirements of the Privacy Act of 1974, as amended, pursuant to 5 U.S.C. 552a(m).
- A record related to an International Application filed under the Patent Cooperation Treaty in this system of records may be disclosed, as a routine use, to the International Bureau of the World Intellectual Property Organization, pursuant to the Patent Cooperation Treaty.
- A record in this system of records may be disclosed, as a routine use, to another federal agency for purposes of National Security review (35 U.S.C. 181) and for review pursuant to the Atomic Energy Act (42 U.S.C. 218(c)).
- 7. A record from this system of records may be disclosed, as a routine use, to the Administrator, General Services, or his/her designee, during an inspection of records conducted by GSA as part of that agency's responsibility to recommend improvements in records management practices and programs, under authority of 44 U.S.C. 2904 and 2906. Such disclosure shall be made in accordance with the GSA regulations governing inspection of records for this purpose, and any other relevant (i.e., GSA or Commerce) directive. Such disclosure shall not be used to make determinations about individuals.
- 8. A record from this system of records may be disclosed, as a routine use, to the public after either publication of the application pursuant to 35 U.S.C. 122(b) or issuance of a patent pursuant to 35 U.S.C. 151. Further, a record may be disclosed, subject to the limitations of 37 CFR 1.14, as a routine use, to the public if the record was filed in an application which became abandoned or in which the proceedings were terminated and which application is referenced by either a published application, an application open to public inspection or an issued patent.
- A record from this system of records may be disclosed, as a routine use, to a Federal, State, or local law
 enforcement agency, if the USPTO becomes aware of a violation or potential violation of law or regulation.

16/175,239 Examiner MELISSA J PERREIRA ars on the cover sheet with t OR REMAINS) CLOSED in thi or other appropriate communic GHTS. This application is subje and MPEP 1308. were filed on riction requirement set forth du	s application. If no ation will be maile	AIA (FITF) Status Yes nce address ot included d in due course. THIS
OR REMAINS) CLOSED in thi or other appropriate communic GHTS. This application is subje and MPEP 1308. were filed on riction requirement set forth du	s application. If no ation will be maile	t included d in due course. THIS
riction requirement set forth du		
riction requirement set forth du		
into this action.	ring the interview	on; the
I property office for the corresp	onding applicatio	n. For more information
r 35 U.S.C. § 119(a)-(d) or (f).		
e been received. e been received in Application I	No	
cuments have been received in	n this national stag	ge application from the
of this communication to file a ENT of this application.	reply complying v	vith the requirements
be submitted. Amendment / Comment or in t	he Office action o	f
		nt (not the back) of each
IOLOGICAL MATERIAL must OR THE DEPOSIT OF BIOLO	be submitted. Not GICAL MATERIA	e the L.
5. 🗹 Examiner's A	mendment/Comm	ent
6. 🗹 Examiner's S	tatement of Reaso	ons for Allowance
7. 🗌 Other		
	into this action. lowed claim(s), you may be elig property office for the corresp oh/index.jsp or send an inquiry or 35 U.S.C. § 119(a)-(d) or (f). e been received. been received in Application I cuments have been received in of this communication to file a ENT of this application. be submitted. Amendment / Comment or in the ader according to 37 CFR 1.121(office) IOLOGICAL MATERIAL must OR THE DEPOSIT OF BIOLO 5. Im Examiner's A 6. Im Examiner's Si 7. Other	Into this action. Iowed claim(s), you may be eligible to benefit fro I property office for the corresponding applicatio oh/index.jsp or send an inquiry to PPHfeedback or 35 U.S.C. § 119(a)-(d) or (f). be been received. been received in Application No

Notice of Pre-AIA or AIA Status

The present application, filed on or after March 16, 2013, is being examined under the first

inventor to file provisions of the AIA.

EXAMINER'S AMENDMENT

An examiner's amendment to the record appears below. Should the changes and/or additions

be unacceptable to applicant, an amendment may be filed as provided by 37 CFR 1.312. To ensure

consideration of such an amendment, it MUST be submitted no later than the payment of the issue fee.

Authorization for this examiner's amendment was given in an interview with Lian Ouyang on

1/28/2020.

The application has been amended as follows:

IN THE CLAIMS:

- In line 12 of claim 1, please delete "is substantially free of" and insert "has less than 1%" in its place.
- 2.) Please cancel claim 2
- 3.) In line 12 of claim 21, please delete "is substantially free of" and insert "has less than 1%" in

its place.

Reasons for Allowance

The following is an examiner's statement of reasons for allowance: the prior art does not teach of the combination of gentisic acid, ascorbic acid and less than 1% ethanol to provide stabilization of the 177 Lu-somatostatin complex wherein the gentisic acid and ascorbic acid are in low concentrations but the complex maintains a radiochemical purity (RCP) of \geq 95% for at least 72h.

Any comments considered necessary by applicant must be submitted no later than the payment of the issue fee and, to avoid processing delays, should preferably accompany the issue fee. Such

submissions should be clearly labeled "Comments on Statement of Reasons for Allowance."

Page 2

Conclusion

Any inquiry concerning this communication or earlier communications from the examiner should be directed to MELISSA JEAN PERREIRA whose telephone number is (571)272-1354. The examiner can normally be reached on M9-2, T9-3, W9-3, Th9-3, F9-2.

Examiner interviews are available via telephone, in-person, and video conferencing using a USPTO supplied web-based collaboration tool. To schedule an interview, applicant is encouraged to use the USPTO Automated Interview Request (AIR) at http://www.uspto.gov/interviewpractice.

If attempts to reach the examiner by telephone are unsuccessful, the examiner's supervisor, Michael Hartley can be reached on 517-272-0616. The fax phone number for the organization where this application or proceeding is assigned is 571-273-8300.

Information regarding the status of an application may be obtained from the Patent Application Information Retrieval (PAIR) system. Status information for published applications may be obtained from either Private PAIR or Public PAIR. Status information for unpublished applications is available through Private PAIR only. For more information about the PAIR system, see https://ppairmy.uspto.gov/pair/PrivatePair. Should you have questions on access to the Private PAIR system, contact the Electronic Business Center (EBC) at 866-217-9197 (toll-free). If you would like assistance from a USPTO Customer Service Representative or access to the automated information system, call 800-786-9199 (IN USA OR CANADA) or 571-272-1000.

/MELISSA J PERREIRA/ Examiner, Art Unit 1618

/Michael G. Hartley/ Supervisory Patent Examiner, Art Unit 1618

	Application No. 16/175,239		Applicant(s) de Palo et al.	
Applicant-Initiated Interview Summary	Examiner MELISSA J PERREIRA	Art Unit 1618	AIA (First Inventor to File) Status Yes	Page 1 of 2
All participants (applicant, applicants representative,	PTO personne	I):		
1. MELISSA J PERREIRA (Examiner); Telephonic	2. Lian Ouy	ang (Att	orney of Record); Te	lephonic
Date of Interview: 24 January 2020				
Claims Discussed: Claims 1,2 and 21				
Prior Art Discussed: The prior art does not teach o than 1% ethanol to provide stabilization of the 177Lu- ascorbic acid are in low concentrations but the compl least 72h.	-somatostatin d	complex	wherein the gentisic	acid and
Amendment proposed: Applicant suggested amen	ding the claims	to recite	"less than 1% ethar	nol."
Brief Description of the main topic(s) of discussion claims to recite "less than %1 ethanol." The instant of formulation constituent, such as solvent, etc. SPE Mike Hartley agreed with the amendment for allo	laim 2 is cance			
claims to recite "less than %1 ethanol." The instant cl formulation constituent, such as solvent, etc. SPE Mike Hartley agreed with the amendment for allo	laim 2 is cance			

	/MELISSA J PERREIRA/ Examiner, Art Unit 1618	
the application file. It is the applicants	written statement as to the substance of the inte responsibility to provide the written statement, u indicated that a written summary will be provide	inless the interview was initiated
37 CFR § 1.2 Business to be transacted in wri	ting	
U.S. Patent and Trademark Office PTOL-413/413b (Rev. 01/01/2015)	Interview Summary	Paper No. 2020012

Applicant recordation instructions: The formal written reply to the last Office action must include the substance of the interview. (See MPEP section 713.04). If a reply to the last Office action has already been filed, applicant is given a non-extendable period of the longer of one month or thirty days from this interview date, or the mailing date of this interview summary form, whichever is later, to file a statement of the substance of the interview.

Examiner recordation instructions: Examiners must summarize the substance of any interview of record. A complete and proper recordation of the substance of an interview should include the items listed in MPEP 713.04 for complete and proper recordation including the identification of the general thrust of each argument or issue discussed, a general indication of any other pertinent matters discussed regarding patentability and the general results or outcome of the interview, to include an indication as to whether or not agreement was reached on the issues raised.

Search Notes	Application/Control No. 16/175,239	Applicant(s)/Patent Under Reexamination de Palo et al.
	Examiner MELISSA J PERREIRA	Art Unit 1618

CPC - Searched*		
Symbol	Date	Examiner
The second se		the second second

CPC Combination Sets - Searched*		
Date	Examiner	
	Date	

	1	
ass Subclass	Date	Examiner
00001055	Date	LAdin

* See search history printout included with this form or the SEARCH NOTES box below to determine the scope of the search.

Search Notes		
Search Notes	Date	Examiner
EAST	01/18/2019	MP
google scholar	01/18/2019	MP
inventor search	01/18/2019	MP
copending application search	01/18/2019	MP
EAST	05/30/2019	MP
google scholar	05/29/2019	MP
EAST	10/25/2019	MP
EAST	01/28/2020	MP
Allowability conference (SPE Mike Hartley)	01/27/2020	MP

	/MELISSA J PERREIF Examiner, Art Unit 161	
J.S. Patent and Trademark Office	Page 1 of 2	Part of Paper No.: 20200128

302 of 324

Search Notes	Application/Control No. 16/175,239	Applicant(s)/Patent Under Reexamination de Palo et al.
	Examiner	Art Unit
	MELISSA J PERREIRA	1618

Interference Search			
US Class/CPC Symbol	US Subclass/CPC Group	Date	Examiner
A61K	51/08	01/28/2020	MP

	/MELISSA J PERREIRA Examiner, Art Unit 1618	
U.S. Patent and Trademark Office	Page 2 of 2	Part of Paper No.: 20200128

Issue Classification	Application/Control No. 16/175,239	Applicant(s)/Patent Under Reexamination de Palo et al.
	Examiner MELISSA J PERREIRA	Art Unit 1618

CPC					
Symbol			Туре	Version	
A61K	51	083		2013-01-01	
A61K	47	/ 12	. D	2013-01-01	
A61K	47	/ 22	-1 E_F	2013-01-01	
A61K	47	18	1	2013-01-01	
A61K	51	/ 121	I.	2013-01-01	
A61K	/ 51	08	A	2013-01-01	

CPC Combination Sets	 			· · · · · · · · · · · · · · · · · · ·
Symbol	Туре	Set	Ranking	Version

/MELISSA J PERREIRA/ Examiner, Art Unit 1618	28 January 2020	Total Claim	s Allowed:
(Assistant Examiner)	(Date)	2	5
/Michael G, Hartley/ Supervisory Patent Examiner, Art Unit 1618	29 January 2020	O.G. Print Claim(s)	O.G. Print Figure
(Primary Examiner)	(Date)	1	none
LIS Patent and Trademark Office		Da	at of Paper No : 20200129

Part of Paper No.: 20200128

Issue Classification	Application/Control No. 16/175,239	Applicant(s)/Patent Under Reexamination de Palo et al.
	Examiner MELISSA J PERREIRA	Art Unit 1618

INTERNATIONAL CLASS	IFICATION	
CLAIMED		
A61K	/ 51	/ 00
A61M	36	14
NON-CLAIMED		

A61K	/ 51		/ 00	
A61M	36		/ 14	
NON-CLAIMED				
US ORIGINAL CLASSIFIC	ATION			
Sec. 24000000 Briteric Briterio	ATION LASS		SUBCLASS	
Sec. 24000000 Briteric Briterio		1.69	SUBCLASS	
424	LASS	1.69	SUBCLASS	
CI	LASS	1.69 SUBCLASS (ONE SUBC		

/MELISSA J PERREIRA/ Examiner, Art Unit 1618	28 January 2020	Total Claim	s Allowed:
(Assistant Examiner)	(Date)	2	5
/Michael G. Hartley/ Supervisory Patent Examiner, Art Unit 1618	29 January 2020	O,G. Print Claim(s)	O.G. Print Figure
(Primary Examiner)	(Date)	1	none
U.S. Patent and Trademark Office		Pa	art of Paper No.: 20200128
	Page 2 of 3		
	Page 2 of 3		

Issue Classification	Application/Control No. 16/175,239	Applicant(s)/Patent Under Reexamination de Palo et al.
	Examiner MELISSA J PERREIRA	Art Unit 1618

CLAIN	IS	1.1	1.1				· · · · · · ·		100 A	1.11	1.1				
Final	Original	Final	Original	Final	Original	Final	Original	Final	Original	Final	Original	Final	Original	Final	Origina
1	1	9	10	18	19	1		1.00	1.000	1.00			10 ···· [1.000
10.00	2	10	11	19	20	1				1.1		0.000	11-11	5.00	
2	3	11	12	20	21	· · · · · ·				1000	12.2.3			, II	1
3	4	12	13	21	22	1	1111	110.00			1.1.1.1.1.1	1	i 1	5	1.0.0
4	5	13	14	22	23				1		1	1	1 = 1	2	1
5	6	14	15	23	24				1	1.1111	112 2 2			1	1
6	7	15	16	24	25			-		1000		÷	10	-	
7	8	16	17	25	26					1.000				-	
8	9	17	18	1.00						1	1.1.1.1.1.1	· · · · · ·	10	_	

/MELISSA J PERREIRA/ Examiner, Art Unit 1618	28 January 2020	Total Claims Allowed:	
(Assistant Examiner)	(Date)	25	5
/Michael G. Hartley/ Supervisory Patent Examiner, Art Unit 1618	29 January 2020	O.G. Print Claim(s)	O.G. Print Figure
(Primary Examiner)	(Date)	1	none
(Primary Examiner) J.S. Patent and Trademark Office	(Dale)	Pa	art of Paper No.: 20

EAST Search History

EAST Search History (Interference)

Ref #	ef Hits Search Query Image: Provide state of the system DOTA same 17 229 DOTA same somatostatin Somatostatin		DBs	Default Operator	Plurals	Time Stamp
S17			US-PGPUB; USPAT	OR	ON	2020/01/28 12:59
S18	289	sup?177 adj Lu	US-PGPUB; USPAT	OR	ON	2020/01/28 13:00
S19	6	S17 and S18	US-PGPUB; USPAT	OR	ON	2020/01/28 13:00
S20	834	A61K51/08.cpc.	US-PGPUB; USPAT	OR	ON	2020/01/28 13:04
S21			US-PGPUB; USPAT	OR	ON	2020/01/28 13:04
S22	1 S19 and S20 US-PGPU USPAT		USPAT		ON	2020/01/28 13:05

1/28/2020 2:14:38 PM

C:\ Users\ mperreira\ Documents\ EAST\ Workspaces\ 16175239.wsp

Bibliographic Data

Application No: 16/175,2	39		
Foreign Priority claimed:	OYes	No	
35 USC 119 (a-d) conditions met:	Yes	No	Met After Allowance
Verified and Acknowledged:	/MELISSA	J PERREIRA/	
	Examiner's S	Signature	Initials
Title:	Stable, conc	centrated radionuclid	de complex solutions

FILING or 371(c) DATE	CLASS	GROUP ART UNIT	ATTORNEY DOCKET NO.
10/30/2018	424	1618	PAT058197-US-CNT02
RULE	1.1.2		and the second second

APPLICANTS

Advanced Accelerator Applications (Italy) Srl. Pozzilli, ITALY

INVENTORS

Francesco de Palo Ivrea, ITALY

Lorenza Fugazza Ivrea, ITALY

Donato Barbato Ivrea, ITALY

Maurizio Mariani Ivrea, ITALY

Daniela Chicco Albiano d'Ivrea, ITALY

Giovanni Tesoriere Noicattaro, ITALY

Clementia Brambati Torino, ITALY

CONTINUING DATA

This application is a CON of 16140962 09/25/2018

16140962 is a CIP of 16045484 07/25/2018

FOREIGN APPLICATIONS

PCT/IB2018/055575 07/25/2018

PCT/IB2018/057415 09/25/2018

IF REQUIRED, FOREIGN LICENSE GRANTED**

STATE OR COUNTRY

ITALY

ADDRESS

NOVARTIS PHARMACEUTICAL CORPORATION INTELLECTUAL PROPERTY DEPARTMENT ONE HEALTH PLAZA 433/2 EAST HANOVER, NJ 07936-1080

UNITED STATES

FILING FEE RECEIVED \$6,060

Evergeen Ex. 1004 309 of 324

IN THE UNITED STATES PATENT AND TRADEMARK OFFICE

IN RE APPLICATION OFArt Unit: 10Francesco de Palo et al.Examiner: FAPPLICATION NO: 16/175239Conf. No.: 10FILED: October 30, 2018FOR: Stable, Concentrated radionuclide complex solutions

Art Unit: 1618 Examiner: Perreira, Melissa Jean Conf. No.: 1061

VIA EFS Commissioner for Patents PO Box 1450 Alexandría, VA 22313-1450

INTERVIEW SUMARY, COMMENTS ON STATEMENT OF REASONS FOR ALLOWANCE, AND REPLY TO NOTICE OF ALLOWANCE

Applicant thanks Examiner Perreira for the Notice of Allowance mailed on February 5, 2020.

Interview Summary

Applicant's representative thanks Examiner Perreira for the courtesy of telephonic interviews conducted on January 24, 2020 and then on January 28, 2020. During the January 24, 2020 interview, claims 1, 2, and 21 as well as prior art cited for the 103 rejection were discussed. Applicant proposed claim amendments. During the January 28, 2020 interview, Applicant authorized the Examiner's amendments described on page 2 of the Notice of Allowance.

Comments on Statement of Reasons for Allowance

It is recognized that in accordance with M.P.E.P. § 1302.14, the Examiner's statement of reasons for allowance is not intended to necessarily state all the reasons for allowance or all the details why claims are allowed. In the application referenced above, it is not conceded that the Examiner's stated reasons for allowance are the only reasons for which the claims are allowable. The Examiner's reasons for allowance indicate that particular claim elements are not disclosed or suggested by the prior art of record, yet the claims may be patentable for other reasons as well, including the inventive combination of all of the recited claim elements. It is not conceded

that the specific limitations identified by the Examiner are necessary to distinguish the art of record or to satisfy the requirements of 35 U.S.C. § 112. Moreover, the Examiner does not assert, and it would not be conceded, that the Examiner's reasons have any bearing on the patentability of claims in any other applications directed to the disclosed subject matter.

In addition, each dependent claim stands on its own and may be allowable on its own merits. In particular, each dependent claim may be allowable on the basis of a combination of some of the features recited in the dependent claim and its base claim(s), which combination of features may not include all of the limitations identified in the Examiner's reasons for allowance.

In response to the Notice of Allowance, enclosed is a completed Part B- Fee(s) Transmittal. The issue fee in the amount of \$1,000 is being paid with this reply on the Electronic Filing System. Apply those fees and any other necessary charges or credits to Deposit Account No. 50-4409, referencing the above docket number.

Dated: February 10, 2020

Respectfully submitted,

Electronic signature: / Lian Ouyang / Lian Ouyang Registration No.: 69254 Novartis Institutes for Biomedical Research, Inc. 700 Main Street Cambridge, Massachusetts 02139 (617) 871-3880 Attorney For Applicant

Electronic Pat	ent App	lication Fee	Transmit	tal	
Application Number:	161	75239			
Filing Date:	30-	Oct-2018			
Title of Invention:	Sta	ble, concentrated r	adionuclide com	nplex solutions	
First Named Inventor/Applicant Name:	Fra	ncesco de Palo			
Filer:	Lia	n Ouyang/Susan Di	llon		
Attorney Docket Number:	PA	058197-US-CNT02			
Filed as Large Entity					
iling Fees for Utility under 35 USC 111(a)		_	-		-
Description		Fee Code	Quantity	Amount	Sub-Total ir USD(\$)
Basic Filing:					
Basic Filing: Pages:					
Pages:					
Pages: Claims:					
Pages: Claims: Miscellaneous-Filing:					
Pages: Claims: Miscellaneous-Filing: Petition:					

	Description	Fee Code	Quantity	Amount	Sub-Total in USD(\$)
Extension-of-Time:					
Miscellaneous:					

Electronic A	cknowledgement Receipt
EFS ID:	38547248
Application Number:	16175239
International Application Number:	
Confirmation Number:	1061
Title of Invention:	Stable, concentrated radionuclide complex solutions
First Named Inventor/Applicant Name:	Francesco: de Palo
Customer Number:	1095
Filer:	Lian Ouyang/Susan Dillon
Filer Authorized By:	Lian Ouyang
Attorney Docket Number:	PAT058197-US-CNT02
Receipt Date:	10-FEB-2020
Filing Date:	30-OCT-2018
Time Stamp:	22:29:42

Payment information:

Submitted with Payment	yes
Payment Type	DA
Payment was successfully received in RAM	\$1000
RAM confirmation Number	E202020M31094480
Deposit Account	504409
Authorized User	Susan Dillon

37 CFR 1.19 (Document supply fees)

37 CFR 1.20 (Post Issuance fees)

37 CFR 1.21 (Miscellaneous fees and charges)

File Listing	j:				
Document Number	Document Description	File Name	File Size(Bytes)/ Message Digest	Multi Part /.zip	Pages (if appl.)
	1 N 1 1		289101		1.000
1	Issue Fee Payment (PTO-85B)	PAT058197-US-CNT02_IF.pdf	- 91668bbaef59c53c59430504c3c51192b977 10d4	no	2
Warnings:					
Information:					
1.5.1	Applicant summary of intentions with	PAT058197-US-	154942		\mathbb{Z}_{2}
2	Applicant summary of interview with examiner	CNT02_response_interview_su mmary.pdf	16706ab44086ad75c5be37ab2b93af80840c 77060	no	2
Warnings:			1		
Information:	1.0				
1.1			30100		
3	Fee Worksheet (SB06)	fee-info.pdf	Ofe1cdebeneee%c886eec8046df71fcd6eed 3e06	no	2
Warnings:			1		
Information:	1				
		Total Files Size (in bytes)	47	4143	
characterized Post Card, as <u>New Applicat</u> If a new appli 1.53(b)-(d) an Acknowledge <u>National Stag</u> If a timely sub U.S.C. 371 and national stage <u>New International Stage</u> If a new internation and of the Int	edgement Receipt evidences receip by the applicant, and including pag described in MPEP 503. <u>ions Under 35 U.S.C. 111</u> cation is being filed and the applica d MPEP 506), a Filing Receipt (37 CF ment Receipt will establish the filin <u>te of an International Application un</u> omission to enter the national stage d other applicable requirements a F e submission under 35 U.S.C. 371 wi ional Application Filed with the USP national application is being filed ar nal filing date (see PCT Article 11 an ernational Filing Date (Form PCT/RC rity, and the date shown on this Ack on.	tion includes the necessary of R 1.54) will be issued in due g date of the application. <u>Ider 35 U.S.C. 371</u> of an international application orm PCT/DO/EO/903 indication ill be issued in addition to the <u>TO as a Receiving Office</u> and the international application d MPEP 1810), a Notification D/105) will be issued in due of	It serves as evidence components for a filin course and the date s ion is compliant with f ing acceptance of the e Filing Receipt, in du ion includes the nece of the International <i>I</i> course, subject to pres	of receipt si g date (see hown on th the condition application course. Ssary comp Application criptions co	amilar to a 37 CFR is ons of 35 as a onents for Number oncerning

Complete and send this form, together with the By mail, send to: Mail Stop ISSUE FEE Commissioner for Pat P.O. Box 1450 Alexandria, VA 2231	E	ax, or via EFS		By fax, send to:	(571) 273-288
INSTRUCTIONS: This form should be used for transmi All further correspondence including the Patent, advam corrected below or directed otherwise in Block 1, by (notifications.	itting the ISSUE FEE and PUBLICA ce orders and notification of mainte	nance fees will l	be miled to the curre	ent correspondence add	fress as indicated unk
1095 7590 02/05, NOVARTIS PHARMACEUTICAI INTELLECTUAL PROPERTY DI ONE HEALTH PLAZA 433/2	/2020 L CORPORATION	Fee(s) Trans papers, Each have its own I hereby cen States Posta addressed to	nittal. This certificat additional paper, su certificate of mailing Certificate of i§ that this Fee(s) 1 Service with suffici the Mail Stop ISSUI	an only be used for di e cannot be used for a tech as an assignment of or transmission. Mailing or Transmis ransmittal is being de ent postage for first cl. EFEE addressabove, o nile to (571) 273-288:	my other accompany i or formal drawing, nu ssion posited with the Unit ass unit in an envelo r being transmitted to t
EAST HANOVER, NJ 07936-10	080	1			(Typed or printed nan
		1			(Signatu
		1			(Dat
APPLICATION NO FILING DATE	FIRST NAMED INV		the second second	Y DOCKET NO	CONFIRMATION NO
16/175,239 10/30/2018	Francesco de	Palo	PAT05801	97-US-CNT02	1061
TTILE OF INVENTION:					
APPLN, TYPE ENTITY STATUS IS	SUE FEE DUE PUBLICATION	FEE DUE PRI	V. PAID ISSUE FEE	TOTAL FEE(S) DUE	DATE DUE
nonprovisional UNDISCOUNTED	\$1000 \$0.00	1	\$0.00	\$1,000	05/05/2020
		1		· · · · · · · · · · · · · · · · · · ·	
EXAMINER	ART UNIT		CLASS-SUBCLASS		
		1			
 Change of correspondence address (or Change of Correspondence Address form PTO/SB/122) atta "Fee Address" indication (or "Fee Address" Indic form PTO/SB/47; Rev 03-09 or more recent) 	ached. (2) The name of a sing a registered attorne	le firm (having a sy or agent) and	the names of		
attached. Use of a Customer Number is requir	no name is listed, n	atent attorneys o name will be p			
attached, Use of a Customer Number is requir 3. ASSIGNEE NAME AND RESIDENCE DATA TO PLEASE NOTE: Unless an assignee is identified I previously recorded, or filed for recordation, as set (A) NAME OF ASSIGNEE ADVANCED ACCELERATOR APPLICATI Please check the appropriate assignee category or catego 4a. Fees Submitted: Issue Fee Publica 4b. Method of Payment (Please first reapply any previo	red. D BE PRINTED ON THE PATENT below, no assignce data will appear forth in 37 CFR 3.11 and 37 CFR 3 (E HONS (ITALY) S.R. L. F bries (will not be printed on the patent ation Fee (if required) Adva ously patd fee shown above):	atent attorneys of to name will be p (print or type) on the patent. If (3) RESIDENCE POZZILLI (1 nt): Individu nce Order - # of	an assignce is identi ion of this form is NC : (CITY and STATE SERNIA), ITA pal Corporation Copies	DT a substitute for film or COUNTRY) LY or other private group	ng an assignment.
attached. Use of a Customer Number is requir 3. ASSIGNEE NAME AND RESIDENCE DATA TO PLEASE NOTE: Unless an assignee is identified I previously recorded, of filed for recordation, as set (A) NAME OF ASSIGNEE ADVANCED ACCELERATOR APPLICATI Please check the appropriate assignee category or catego 4a. Fees Submitted: Issue Fee Publica 4b. Method of Payment (<i>Please first reapply any previo</i> Electronic Payment via EFS-Web Enclos The Director is hereby authorized to charge the re-	red. D BE PRINTED ON THE PATENT below, no assignce data will appear forth in 37 CFR 3.11 and 37 CFR 3 (E HONS (ITALY) S.R. L. Fries (will not be printed on the patent tion Fee (ifrequired) Adva ously patd fee shown above): sed check Non-electronic p equired fee(s), any deficiency, or creater Adva above (ITALY) S.R. L.	atent attorneys of to name will be p (print or type) on the patent. If (a,81(a), Complet B) RESIDENCE POZZILLI (I nt): Individu nce Order - # of	an assignce is identi ion of this form is NC : (CITY and STATE SERNIA), ITA selver Corporation Copies	DT a substitute for film or COUNTRY) LY or other private group TO-2038)	ng an assignment.
attached. Use of a Customer Number is requir 3. ASSIGNEE NAME AND RESIDENCE DATA TO PLEASE NOTE: Unless an assignee is identified I previously recorded, or filed for recordation, as set (A) NAME OF ASSIGNEE ADVANCED ACCELERATOR APPLICATI Please check the appropriate assignee category or catego 4a. Fees Submitted: ☑Issue Fee ☑ Publica 4b. Method of Payment (<i>Please first reapply any previo</i> ☑ Electronic Payment via EFS-Web ☑Enclose	red. D BE PRINTED ON THE PATENT below, no assignce data will appear forth in 37 CFR 3.11 and 37 CFR 3 (E HONS (ITALY) S.R. L. F rises (will not be printed on the patent tion Fee (ifrequired) Adva ously path fee shown above): sed check Non-electronic p equired fee(s), any deficiency, or creation (F) CFR 1.29. NOTE: Absent avail	atent attorneys of io name will be p (print or type) on the patent. If .81(a). Complet B) RESIDENCE POZZILLI (I nt): Individu nce Order - # of payment by credit adit any overpay	an assignee is identi ion of this form is NG : (CITY and STATE SERNIA), ITA al Corporation Copies t card (Attach form F ment to Deposit Acc of Micro Entity State	DT a substitute for film or COUNTRY) LY or other private group TO-2038)	ng an assignment. entity Governm 15A and 15B), issue
attached. Use of a Customer Number is requir 3. ASSIGNEE NAME AND RESIDENCE DATA TO PLEASE NOTE: Unless an assignee is identified I previously recorded, or filed for recordation, as set (A) NAME OF ASSIGNEE ADVANCED ACCELERATOR APPLICATI Please check the appropriate assignee category or catego 4a. Fees Submitted: Issue Fee Publica 4b. Method of Payment (<i>Please first reapply any previo</i> Electronic Payment via EFS-Web Enclos The Director is hereby authorized to charge the re 5. Change of Entity Status (formstatus indicated above	red. D BE PRINTED ON THE PATENT below, no assignce data will appear forth in 37 CFR 3.11 and 37 CFR 3 (E HONS (ITALY) S.R. L. F rises (will not be printed on the patent tion Fee (ifrequired) ☐ Adva ously patd fee shown above): sed check ☐ Non-electronic p equired fee(s), any deficiency, or cre c) CFR 1.29. NOTE: Absent a val payment in the nicro FR 1.27. NOTE: If the applic	atent attorneys of to name will be p (print or type) on the patent. If .81(a). Complet B) RESIDENCE POZZILLI (I nt): Individu nce Order - # of payment by credit adit any overpay	an assignce is identition of this form is N(con of this form is N(control this form is N(correction), ITA al	OT a substitute for film or COUNTRY) LY or other private group TO-2038) ount No is (see forms PTO/SB/I at the risk of applicatio ity status, checking thi	ng an assignment. entity Governm 15A and 15B), issue i n abandonment.
attached. Use of a Customer Number is requir 3. ASSIGNEE NAME AND RESIDENCE DATA TO PLEASE NOTE: Unless an assignee is identified I previously recorded, or filed for recordation, as set (A) NAME OF ASSIGNEE ADVANCED ACCELERATOR APPLICATI Please check the appropriate assignee category or catego 4a. Fees Submitted: Issue Fee Publica 4b. Method of Payment (<i>Please first reapply any previo</i> Electronic Payment via EFS-Web Enclos The Director is hereby authorized to charge the re 5. Change of Entity Status (from status indicated above Applicant certifying micro entity status. Sec 37 O	red. D BE PRINTED ON THE PATENT below, no assignce data will appear forth in 37 CFR 3.11 and 37 CFR 3 (E HONS (ITALY) S.R. L. F bries (will not be printed on the patent tion Fee (if required) ☐ Adva ously patd fee shown above): sed check ☐ Non-electronic p equired fee(s), any deficiency, or creating (FR 1.29. NOTE: Absent a val payment in the micro FR 1.27. NOTE: If the applic a notification of loss	atent attorneys of io name will be p (print or type) on the patent. If .81(a). Complet B) RESIDENCE POZZILLI (I nt):] Individu nce Order - # of payment by credit adit any overpay id Certification o entity amount of ation was previo of entitlement to is box will be ta	an assignee is identi ion of this form is NG : (CITY and STATE SERNIA), ITA SERNIA), ITA al Corporation Copies t card (Attach form P ment to Deposit Acc of Micro Entity Statu vill not be accepted io ously under micro enti- pusty under micro enti-	OT a substitute for film or COUNTRY) LY or other private group TO-2038) ount No is (see forms PTO/SB/I at the risk of applicatio ity status, checking thi	ng an assignment. entity Governm 15A and 15B), issue 1 in abandonment is box will be taken a
attached. Use of a Customer Number is requir 3. ASSIGNEE NAME AND RESIDENCE DATA TO PLEASE NOTE: Unless an assignee is identified I previously recorded, or filed for recordation, as set (A) NAME OF ASSIGNEE ADVANCED ACCELERATOR APPLICATI Please check the appropriate assignee category or catego 4a. Fees Submitted: Issue Fee Publica 4b. Method of Payment (<i>Please first reapply any previo</i> Electronic Payment via EFS-Web Enclos The Director is hereby authorized to charge the re 5. Change of Entity Status (from status indicated above Applicant certifying micro entity status. See 37 CF	red. D BE PRINTED ON THE PATENT below, no assignce data will appear forth in 37 CFR 3.11 and 37 CFR 3 (E HONS (ITALY) S.R. L. F bries (will not be printed on the patent ation Fee (if required) ☐ Adva ously patd fee shown above): sed check ☐ Non-electronic p equired fee(s), any deficiency, or creation (F) CFR 1.29. NOTE: Absent a val payment in the micro FR 1.27. NOTE: If the applic a notification of loss tatus. NOTE: Checking th status, as applicable.	atent attorneys of io name will be p (print or type) on the patent. If .81(a). Complet B) RESIDENCE POZZILLI (I nt):] Individu nce Order - # of payment by credit dit any overpay (id Certification o entity amount v ation was previe of entitlement to is box will be ta	an assignce is identi ion of this form is NC : (CITY and STATE SERNIA), ITA al Corporation Copies t card (Attach form P ment to Deposit Acc of Micro Entity Statu vill not be accepted a ously under micro ent o micro entity status ken as a notification	OT a substitute for film or COUNTRY) LY or other private group TO-2038) ount No is (see forms PTO/SB/) at the risk of applicatio ity status, checking thi ofloss of entitlement to	ng an assignment. entity Governm 15A and 15B), issue 1 in abandonment is box will be taken a
attached. Use of a Customer Number is requir 3. ASSIGNEE NAME AND RESIDENCE DATA TO PLEASE NOTE: Unless an assignee is identified I previously recorded, or filed for recordation, as set (A) NAME OF ASSIGNEE ADVANCED ACCELERATOR APPLICATI Please check the appropriate assignee category or catego 4a. Fees Submitted: Issue Fee Publica 4b. Method of Payment (Please first reapply any previo Electronic Payment via EFS-Web Enclos The Director is hereby authorized to charge the re 5. Change of Entity Status (fromstatus indicated above Applicant certifying micro entity status. See 37 CF Applicant cating smill entity status. See 37 CF Applicant changing to regular undiscounted fee s NOTE: This form must be signed in accordance with 3	red. D BE PRINTED ON THE PATENT below, no assignce data will appear forth in 37 CFR 3.11 and 37 CFR 3 (E HONS (ITALY) S.R. L. F bries (will not be printed on the patent ation Fee (if required) ☐ Adva ously patd fee shown above): sed check ☐ Non-electronic p equired fee(s), any deficiency, or creation (F) CFR 1.29. NOTE: Absent a val payment in the micro FR 1.27. NOTE: If the applic a notification of loss tatus. NOTE: Checking th status, as applicable.	atent attorneys of onane will be p (print or type) on the patent. If .81(a). Complet 3) RESIDENCE POZZILLI (I nt):] Individu nce Order - # of easyment by credit edit any overpay (id Certification o entity amount of ation was previe of entitlement (i is box will be tak 1.4 for signature	an assignce is identi- ion of this form is N(: (CTTY and STATE SERNIA), ITA sal @ Corporation Copies t card (Attach form P ment to Deposit Acc of Micro Entity State vill not be accepted a pushy under micro ent o micro entity status ken as a notification requirements and cen	DT a substitute for film or COUNTRY) LY orother private group TO-2038) ount No is (see forms PTO/SB/I at the risk of applicatio ity status, checking thi of loss of entitlement to tifications.	ng an assignment. entity Governm 15A and 15B), issue 1 in abandonment is box will be taken a
attached. Use of a Customer Number is requir 3. ASSIGNEE NAME AND RESIDENCE DATA TO PLEASE NOTE: Unless an assignee is identified I previously recorded, or filed for recordation, as set (A) NAME OF ASSIGNEE ADVANCED ACCELERATOR APPLICATI Please check the appropriate assignee category or catego 4a. Fees Submitted: Issue Fee Publica 4b. Method of Payment (<i>Please first reapply only previo</i> Electronic Payment via EFS-Web Enclos The Director is hereby authorized to charge the re 5. Change of Entity Status (from status indicated above Applicant certifying micro entity status. See 37 CF Applicant changing to regular undiscounted fee s	red. D BE PRINTED ON THE PATENT below, no assignce data will appear forth in 37 CFR 3.11 and 37 CFR 3 (E HONS (ITALY) S.R. L. F bries (will not be printed on the patent ation Fee (if required) ☐ Adva ously patd fee shown above): sed check ☐ Non-electronic p equired fee(s), any deficiency, or creation (F) CFR 1.29. NOTE: Absent a val payment in the micro FR 1.27. NOTE: If the applic a notification of loss tatus. NOTE: Checking th status, as applicable.	atent attorneys of to name will be p (print or type) on the patent. If .81(a). Complet B) RESIDENCE POZZILLI (I nt):] Individu nce Order - # of easyment by credi edit any overpay (id Certification o entity amount) ation was previa of entitlement to is box will be ta	an assignce is identi ion of this form is NC : (CITY and STATE SERNIA), ITA al Corporation Copies t card (Attach form P ment to Deposit Acc of Micro Entity Statu vill not be accepted a ously under micro ent o micro entity status ken as a notification	DT a substitute for film or COUNTRY) LY or other private group TO-2038) ount No is (see forms PTO/SB/) at the risk of applicatio ity status, checking thi of loss of entitlement to tifications. D20	ng an assignment. entity Governm 15A and 15B), issue in abandonment is box will be taken a

OMB Clearance and PRA Burden Statement for PTOL-85 Part B

The Paperwork Reduction Act (PRA) of 1995 requires Federal agencies to obtain Office of Management and Budget approval before requesting most types of information from the public. When OMB approves an agency request to collect information from the public, OMB (i) provides a valid OMB Control Number and expiration date for the agency to display on the instrument that will be used to collect the information and (ii) requires the agency to inform the public about the OMB Control Number's legal significance in accordance with 5 CFR 1320.5(b).

The information collected by PTOL-85 Part B is required by 37 CFR 1.311. The information is required to obtain or retaina benefit by the public which is to file (and by the USPTO to process) an application. Confidentiality is governed by 35 U.S.C. 122 and 37 CFR 1.14. This collection is estimated to take 30 minutes to complete, including gathering, preparing, and submitting the completed application form to the USPTO. Time will vary depending upon the individual case. Any comments on the amount of time you require to complete this form and/or suggestions for reducing this burden, should be sent to the Chief Information Officer, U.S. Patent and Trademark Office, U.S. Department of Commerce, P.O. Box 1450, Alexandria, Virginia 22313-1450. DO NOT SEND FEES OR COMPLETED FORMS TO THIS ADDRESS. SEND TO: Commissioner for Patents, P.O. Box 1450, Alexandria, Virginia 22313-1450. Under the Paperwork Reduction Act of 1995, no persons are required to respond to a collection of information unless it displays a valid OMB control number.

Privacy Act Statement

The **Privacy Act of 1974 (P.L. 93-579)** requires that you be given certain information in connection with your submission of the attached form related to a patent application or patent. Accordingly, pursuant to the requirements of the Act, please be advised that: (1) the general authority for the collection of this information is 35 U.S.C. 2(b)(2); (2) furnishing of the information solicited is voluntary; and (3) the principal purpose for which the information is used by the U.S. Patent and Trademark Office is to process and/or examine your submission related to a patent application or patent. If you do not furnish the requested information, the U.S. Patent and Trademark Office may not be able to process and/or examine your submission, which may result in termination of proceedings or abandonment of the application or expiration of the patent.

The information provided by you in this form will be subject to the following routine uses:

- The information on this form will be treated confidentially to the extent allowed under the Freedom of Information Act (5 U.S.C. 552) and the Privacy Act (5 U.S.C 552a). Records from this system of records may be disclosed to the Department of Justice to determine whether disclosure of these records is required by the Freedom of Information Act.
- 2. A record from this system of records may be disclosed, as a routine use, in the course of presenting evidence to a court, magistrate, or administrative tribunal, including disclosures to opposing counsel in the course of settlement negotiations.
- A record in this system of records may be disclosed, as a routine use, to a Member of Congress submitting a request involving an individual, to whom the record pertains, when the individual has requested assistance from the Member with respect to the subject matter of the record.
- 4. A record in this system of records may be disclosed, as a routine use, to a contractor of the Agency having need for the information in order to perform a contract. Recipients of information shall be required to comply with the requirements of the Privacy Act of 1974, as amended, pursuant to 5 U.S.C. 552a(m).
- 5. A record related to an International Application filed under the Patent Cooperation Treaty in this system of records may be disclosed, as a routine use, to the International Bureau of the World Intellectual Property Organization, pursuant to the Patent Cooperation Treaty.
- 6. A record in this system of records may be disclosed, as a routine use, to another federal agency for purposes of National Security review (35 U.S.C. 181) and for review pursuant to the Atomic Energy Act (42 U.S.C. 218(c)).
- 7. A record from this system of records may be disclosed, as a routine use, to the Administrator, General Services, or his/her designee, during an inspection of records conducted by GSA as part of that agency's responsibility to recommend improvements in records management practices and programs, under authority of 44 U.S.C. 2904 and 2906. Such disclosure shall be made in accordance with the GSA regulations governing inspection of records for this purpose, and any other relevant (i.e., GSA or Commerce) directive. Such disclosure shall not be used to make determinations about individuals.
- 8. A record from this system of records may be disclosed, as a routine use, to the public after either publication of the application pursuant to 35 U.S.C. 122(b) or issuance of a patent pursuant to 35 U.S.C. 151. Further, a record may be disclosed, subject to the limitations of 37 CFR 1.14, as a routine use, to the public if the record was filed in an application which became abandoned or in which the proceedings were terminated and which application is referenced by either a published application, an application open to public inspection or an issued patent.
- 9. A record from this system of records may be disclosed, as a routine use, to a Federal, State, or local law enforcement agency, if the USPTO becomes aware of a violation or potential violation of law or regulation.

APPLICATION NUMBER	FILING or 371(c) DATE	GRP ART UNIT	FIL FEE REC'D	ATTY.DOCKET.NO	TOT CLAIMS IND CLAIMS
16/175.239	10/30/2018	1618	2480	PAT058197-US-CNT02	22 2
				CO	NFIRMATION NO. 106
095				CORRECTED	FILING RECEIPT
	HARMACEUTI			THE WAY THE REAL PROPERTY OF THE REAL PROPERTY OF THE	
	AL PROPERTY	DEPARTI	MENT		00000114656882
ONE HEALTH	I PLAZA 433/2	-1080			

Receipt is acknowledged of this non-provisional utility patent application. The application will be taken up for examination in due course. Applicant will be notified as to the results of the examination. Any correspondence concerning the application must include the following identification information: the U.S. APPLICATION NUMBER, FILING DATE, NAME OF FIRST INVENTOR, and TITLE OF INVENTION. Fees transmitted by check or draft are subject to collection.

Please verify the accuracy of the data presented on this receipt. If an error is noted on this Filing Receipt, please submit a written request for a corrected Filing Receipt, including a properly marked-up ADS showing the changes with strike-through for deletions and underlining for additions. If you received a "Notice to File Missing Parts" or other Notice requiring a response for this application, please submit any request for correction to this Filing Receipt with your reply to the Notice. When the USPTO processes the reply to the Notice, the USPTO will generate another Filing Receipt incorporating the requested corrections provided that the request is grantable.

Inventor(s)

Francesco de Palo, Ivrea, ITALY; Lorenza Fugazza, Ivrea, ITALY; Donato Barbato, Ivrea, ITALY; Maurizio Mariani, Ivrea, ITALY; Daniela Chicco, Albiano d'Ivrea, ITALY; Giovanni Tesoriere, Noicattaro, ITALY; Clementina Brambati, Torino, ITALY;

Applicant(s)

Advanced Accelerator Applications (Italy) Srl, Pozzilli, ITALY;

Power of Attorney: The patent practitioners associated with Customer Number 01095

Domestic Priority data as claimed by applicant

This application is a CON of 16/140,962 09/25/2018 which is a CIP of 16/045,484 07/25/2018

Foreign Applications (You may be eligible to benefit from the Patent Prosecution Highway program at the USPTO. Please see http://www.uspto.gov for more information.) INTERNATIONAL BUREAU OF THE WORLD INTELL PCT/IB2018/057415 09/25/2018 No Access Code Provided INTERNATIONAL BUREAU OF THE WORLD INTELL PCT/IB2018/055575 07/25/2018 No Access Code Provided

Permission to Access Application via Priority Document Exchange: Yes

Permission to Access Search Results: Yes

Applicant may provide or rescind an authorization for access using Form PTO/SB/39 or Form PTO/SB/69 as appropriate.

If Required, Foreign Filing License Granted: 02/11/2020

The country code and number of your priority application, to be used for filing abroad under the Paris Convention, is **US 16/175,239**

Projected Publication Date: Not Applicable

Non-Publication Request: No

Early Publication Request: No Title

Stable, concentrated radionuclide complex solutions

Preliminary Class

424

Statement under 37 CFR 1.55 or 1.78 for AIA (First Inventor to File) Transition Applications: No

PROTECTING YOUR INVENTION OUTSIDE THE UNITED STATES

Since the rights granted by a U.S. patent extend only throughout the territory of the United States and have no effect in a foreign country, an inventor who wishes patent protection in another country must apply for a patent in a specific country or in regional patent offices. Applicants may wish to consider the filing of an international application under the Patent Cooperation Treaty (PCT). An international (PCT) application generally has the same effect as a regular national patent application in each PCT-member country. The PCT process **simplifies** the filing of patent applications on the same invention in member countries, but **does not result** in a grant of "an international patent" and does not eliminate the need of applicants to file additional documents and fees in countries where patent protection is desired.

Almost every country has its own patent law, and a person desiring a patent in a particular country must make an application for patent in that country in accordance with its particular laws. Since the laws of many countries differ in various respects from the patent law of the United States, applicants are advised to seek guidance from specific foreign countries to ensure that patent rights are not lost prematurely.

Applicants also are advised that in the case of inventions made in the United States, the Director of the USPTO must issue a license before applicants can apply for a patent in a foreign country. The filing of a U.S. patent application serves as a request for a foreign filing license. The application's filing receipt contains further information and guidance as to the status of applicant's license for foreign filing.

Applicants may wish to consult the USPTO booklet, "General Information Concerning Patents" (specifically, the section entitled "Treaties and Foreign Patents") for more information on timeframes and deadlines for filing foreign patent applications. The guide is available either by contacting the USPTO Contact Center at 800-786-9199, or it can be viewed on the USPTO website at http://www.uspto.gov/web/offices/pac/doc/general/index.html.

page 2 of 4

For information on preventing theft of your intellectual property (patents, trademarks and copyrights), you may wish to consult the U.S. Government website, http://www.stopfakes.gov. Part of a Department of Commerce initiative, this website includes self-help "toolkits" giving innovators guidance on how to protect intellectual property in specific countries such as China, Korea and Mexico. For questions regarding patent enforcement issues, applicants may call the U.S. Government hotline at 1-866-999-HALT (1-866-999-4258).

LICENSE FOR FOREIGN FILING UNDER

Title 35, United States Code, Section 184

Title 37, Code of Federal Regulations, 5.11 & 5.15

GRANTED

The applicant has been granted a license under 35 U.S.C. 184, if the phrase "IF REQUIRED, FOREIGN FILING LICENSE GRANTED" followed by a date appears on this form. Such licenses are issued in all applications where the conditions for issuance of a license have been met, regardless of whether or not a license may be required as set forth in 37 CFR 5.15. The scope and limitations of this license are set forth in 37 CFR 5.15(a) unless an earlier license has been issued under 37 CFR 5.15(b). The license is subject to revocation upon written notification. The date indicated is the effective date of the license, unless an earlier license of similar scope has been granted under 37 CFR 5.13 or 5.14.

This license is to be retained by the licensee and may be used at any time on or after the effective date thereof unless it is revoked. This license is automatically transferred to any related applications(s) filed under 37 CFR 1.53(d). This license is not retroactive.

The grant of a license does not in any way lessen the responsibility of a licensee for the security of the subject matter as imposed by any Government contract or the provisions of existing laws relating to espionage and the national security or the export of technical data. Licensees should apprise themselves of current regulations especially with respect to certain countries, of other agencies, particularly the Office of Defense Trade Controls, Department of State (with respect to Arms, Munitions and Implements of War (22 CFR 121-128)); the Bureau of Industry and Security, Department of Commerce (15 CFR parts 730-774); the Office of Foreign AssetsControl, Department of Treasury (31 CFR Parts 500+) and the Department of Energy.

NOT GRANTED

No license under 35 U.S.C. 184 has been granted at this time, if the phrase "IF REQUIRED, FOREIGN FILING LICENSE GRANTED" DOES NOT appear on this form. Applicant may still petition for a license under 37 CFR 5.12, if a license is desired before the expiration of 6 months from the filing date of the application. If 6 months has lapsed from the filing date of this application and the licensee has not received any indication of a secrecy order under 35 U.S.C. 181, the licensee may foreign file the application pursuant to 37 CFR 5.15(b).

SelectUSA

The United States represents the largest, most dynamic marketplace in the world and is an unparalleled location for business investment, innovation, and commercialization of new technologies. The U.S. offers tremendous resources and advantages for those who invest and manufacture goods here. Through SelectUSA, our nation works to promote and facilitate business investment. SelectUSA provides information assistance to the international investor

page 3 of 4

community; serves as an ombudsman for existing and potential investors; advocates on behalf of U.S. cities, states, and regions competing for global investment; and counsels U.S. economic development organizations on investment attraction best practices. To learn more about why the United States is the best country in the world to develop technology, manufacture products, deliver services, and grow your business, visit <u>http://www.SelectUSA.gov</u> or call +1-202-482-6800.

Notice of Pre-AIA or AIA Status

The present application, filed on or after March 16, 2013, is being examined under the first

inventor to file provisions of the AIA.

EXAMINER'S AMENDMENT

An examiner's amendment to the record appears below. Should the changes and/or additions

be unacceptable to applicant, an amendment may be filed as provided by 37 CFR 1.312. To ensure

consideration of such an amendment, it MUST be submitted no later than the payment of the issue fee.

Authorization for this examiner's amendment was given in an interview with Lian Ouyang on

1/28/2020.

The application has been amended as follows:

IN THE CLAIMS:

1.) In line 12 of claim 1, please delete "is substantially free of" and insert "has less than 1%" in

its place.

- 2.) Please cancel claim 2
- 3.) In line 12 of claim 21, please delete "is substantially free of" and insert "has less than 1%" in

its place.

Change(s) applied to document, /L.R./ 2/11/2020 ____

Reasons for Allowance

The following is an examiner's statement of reasons for allowance: the prior art does not teach of the combination of gentisic acid, ascorbic acid and less than 1% ethanol to provide stabilization of the ¹⁷⁷Lu-somatostatin complex wherein the gentisic acid and ascorbic acid are in low concentrations but

the complex maintains a radiochemical purity (RCP) of \geq 95% for at least 72h.

Any comments considered necessary by applicant must be submitted no later than the payment

of the issue fee and, to avoid processing delays, should preferably accompany the issue fee. Such

submissions should be clearly labeled "Comments on Statement of Reasons for Allowance."

Receipt date: 11/01/2018

Doc code: IDS

Doc description: Information Disclosure Statement (IDS) Filed

16/175,239 - GAU: 1618

PTO/SB/08a (02-18) Approved for use through 11/30/2020. OMB 0651-0031

Thation Disclosure Statement (IDS) Filed U.S. Patent and Trademark Office; U.S. DEPARTMENT OF COMMERCE Under the Paperwork Reduction Act of 1995, no persons are required to respond to a collection of information unless it contains a valid OMB control number.

-	Application Number	16175239
	Filing Date	2018-10-30
INFORMATION DISCLOSURE	First Named Inventor de I	Palo, Francesco
STATEMENT BY APPLICANT (Not for submission under 37 CFR 1.99)	Art Unit	1629
(Not for submission under 37 OFK 1.39)	Examiner Name	
	Attorney Docket Number	PAT058197-US-CNT02

	1			U.S	PATENTS	Remove
Examiner Initial* ange(s) ap	No	Patent Number	Kind Code ¹	Issue Date	Name of Patentee or Applicant of cited Document	Pages,Columns,Lines where Relevant Passages or Relevan Figures Appear
document, E/ 3/2020	1	5804157		1998-09-08	Mallinckrodt Medical, Inc. Srinivasan et al.	
	2	5830431	P	1998-11-03	Mallinokrodt Medical, Ins. Srinivasan et al.	
	3	5776894		1998-07-07	Novariis AO Albert et al.	11
3	4	5753627		1998-05-19	Novarlis AC Albert et al.	
	5	6183721	B1	2001-02-06	Novarlis AC Albert et al.	
	6	6277356	B1	2001-08-21	Novartic AC Albert et al.	
1	7	6123916		2000-09-26	Novartis AG. Krenning et al.	
If you wis	h to add	additional U.S. Pate			please click the Add button.	Add
1			U.S.P	ATENT APPL	ICATION PUBLICATIONS	Remove

EFS Web 2.1.18

ALL REFERENCES CONSIDERED EXCEPT WHERE LINED THROUGH. /M.J.P/

			UNITED STATES DEPARTMI United States Patent and Tr Address: COMMISSIONER FO P.O. Box 1450 Alexandria, Virginia 22313 www.aspto.gov	rademark Office OR PATENTS
AT OF CO.				
APPLICATION NO.	ISSUE DATE	PATENT NO.	ATTORNEY DOCKET NO.	CONFIRMATION NO

NOVARTIS PHARMACEUTICAL CORPORATION INTELLECTUAL PROPERTY DEPARTMENT ONE HEALTH PLAZA 433/2 EAST HANOVER, NJ 07936-1080

ISSUE NOTIFICATION

The projected patent number and issue date are specified above.

Determination of Patent Term Adjustment under 35 U.S.C. 154 (b)

(application filed on or after May 29, 2000)

The Patent Term Adjustment is 0 day(s). Any patent to issue from the above-identified application will include an indication of the adjustment on the front page.

If a Continued Prosecution Application (CPA) was filed in the above-identified application, the filing date that determines Patent Term Adjustment is the filing date of the most recent CPA.

Applicant will be able to obtain more detailed information by accessing the Patent Application Information Retrieval (PAIR) WEB site (http://pair.uspto.gov).

Any questions regarding the Patent Term Extension or Adjustment determination should be directed to the Office of Patent Legal Administration at (571)-272-7702. Questions relating to issue and publication fee payments should be directed to the Application Assistance Unit (AAU) of the Office of Data Management (ODM) at (571)-272-4200.

APPLICANT(s) (Please see PAIR WEB site http://pair.uspto.gov for additional applicants):

Francesco de Palo, Ivrea, ITALY; Advanced Accelerator Applications (Italy) Srl, Pozzilli, ITALY; Lorenza Fugazza, Ivrea, ITALY; Donato Barbato, Ivrea, ITALY; Maurizio Mariani, Ivrea, ITALY; Daniela Chicco, Albiano d'Ivrea, ITALY; Giovanni Tesoriere, Noicattaro, ITALY; Clementina Brambati, Torino, ITALY;

The United States represents the largest, most dynamic marketplace in the world and is an unparalleled location for business investment, innovation, and commercialization of new technologies. The USA offers tremendous resources and advantages for those who invest and manufacture goods here. Through SelectUSA, our nation works to encourage and facilitate business investment. To learn more about why the USA is the best country in the world to develop technology, manufacture products, and grow your business, visit <u>SelectUSA.gov</u>. IR103 (Rev. 10/09)