FLASH-DRAM HYBRID MEMORY MODULE

PRIORITY CLAIM

[0001] This application is a continuation of U.S. Patent Application No. 13/559,476, filed July 26, 2012, titled, "FLASH-DRAM HYBRID MEMORY MODULE" which claims the benefit of provisional patent application serial no. 61/512,871, filed July 28, 2011, and is a continuation-in-part of US patent application serial no. 12/240,916, filed September 29, 2008 which is a continuation of U.S. patent application serial no. 12/131,873, filed June 2, 2008, which claims the benefit of U.S. provisional patent application serial no. 60/941,586, filed June 1, 2007, the contents of all of which are incorporated herein by reference in their entirety.

[0002] This application may also be considered to be related to co-pending U.S. patent application serial no. 13/536,173, filed on June 28, 2012, and commonly owned herewith.

TECHNICAL FIELD

[0003] The present disclosure relates generally to computer memory devices, and more particularly, to devices that employ different types of memory devices such as combinations of Flash and random access memories.

1

BACKGROUND

[0004] As technology advances and the usage of portable computing devices, such as tablet notebook computers, increases, more data needs to be transferred among data centers and to/from end users. In many cases, data centers are built by clustering multiple servers that are networked to increase performance.

applications envisioned, the basic concept is generally to increase server performance by dynamically allocating computing and storage resources. In recent years, server technology has evolved to be specific to particular applications such as 'finance transactions' (for example, point-of-service, inter-bank transaction, stock market transaction), 'scientific computation' (for example, fluid dynamic for automobile and ship design, weather prediction, oil and gas expeditions), 'medical diagnostics' (for example, diagnostics based on the fuzzy logic, medical data processing), 'simple information sharing and searching' (for example, web search, retail store website, company home page), 'email' (information distribution and archive), 'security service', 'entertainment' (for example, video-on-demand), and so on. However, all of these applications suffer from the same information transfer bottleneck due to the inability of a high speed CPU (central processing unit) to efficiently transfer data in and out of relatively slower speed storage or memory subsystems, particularly since data transfers typically pass through the CPU input/output (I/O) channels.

[0006] The data transfer limitations by the CPU are exemplified by the arrangement shown in FIG. 1, and apply to data transfers between main storage (for example the hard disk (HD) or

solid state drive (SSD) and the memory subsystems (for example DRAM DIMM (Dynamic Random Access Memory Dual In-line Memory Module) connected to the front side bus (FSB)). In arrangements such as that of FIG. 1, the SSD/HD and DRAM DIMM of a conventional memory arrangement are connected to the CPU via separate memory control ports (not shown). FIG. 1 specifically shows, through the double-headed arrow, the data flow path between the computer or server main storage (SSD/HD) to the DRAM DIMMs. Since the SSD/HD data I/O and the DRAM DIMM data I/O are controlled by the CPU, the CPU needs to allocate its process cycles to control these I/Os, which may include the IRQ (Interrupt Request) service which the CPU performs periodically. As will be appreciated, the more time a CPU allocates to controlling the data transfer traffic, the less time the CPU has to perform other tasks. Therefore, the overall performance of a server will deteriorate with the increased amount of time the CPU has to expend in performing data transfer.

[0007] There have been various approaches to increase the data transfer throughput rates from/to the main storage, such as SSD/HD, to local storage, such as DRAM DIMM. In one example as illustrated in FIG. 2, EcoRAMTM developed by Spansion provides a storage SSD based system that assumes a physical form factor of a DIMM. The EcoRAMTM is populated with Flash memories and a relatively small memory capacity using DRAMs which serve as a data buffer. This arrangement is capable of delivering higher throughput rate than a standard SSD based system since the EcoRAMTM is connected to the CPU (central processing unit) via a high speed interface, such as the HT (Hyper Transport) interface, while an SSD/HD is typically connected via SATA (serial AT attachment), USB (universal serial bus), or PCI Express (peripheral component interface express). For example, the read random access throughput rate of EcoRAMTM is near 3GB/s compared with 400MB/s for a NAND SSD memory subsystem

using the standard PCI Express-based. This is a 7.5X performance improvement. However, the performance improvement for write random access throughput rate is less than 2X (197MBs for the EcoRAM vs. 104MBs for NAND SSD). This is mainly due to the fact that the write speed is cannot be faster than the NAND Flash write access time. Figure 2 is an example of EcoRAMTM using SSD with the form factor of a standard DIMM such that it can be connected to the FSB (front side bus). However, due to the interface protocol difference between DRAM and Flash, an interface device, EcoRAM AcceleratorTM), which occupies one of the server's CPU sockets is used, and hence further reducing server's performance by reducing the number of available CPU sockets available, and in turn reducing the overall computation efficiency. The server's performance will further suffer due to the limited utilization of the CPU bus due to the large difference in the data transfer throughput rate between read and write operations.

[0008] The EcoRAMTM architecture enables the CPU to view the Flash DIMM controller chip as another processor with a large size of memory available for CPU access.

[0009] In general, the access speed of a Flash based system is limited by four items: the read/write speed of the Flash memory, the CPU's FSB bus speed and efficiency, the Flash DIMM controller's inherent latency, and the HT interconnect speed and efficiency which is dependent on the HT interface controller in the CPU and Flash DIMM controller chip.

[0010] The published results indicate that these shortcomings are evident in that the maximum throughput rate is 1.56 GBs for the read operation and 104 MBs for the write operation. These access rates are 25% of the DRAM read access speed, and 1.7% of the DRAM access speed at 400MHz operation. The disparity in the access speed (15 to 1) between the read

operation and write operation highlight a major disadvantage of this architecture. The discrepancy of the access speed between this type of architecture and JEDEC standard DRAM DIMM is expected to grow wider as the DRAM memory technology advances much faster than the Flash memory.

OVERVIEW

[0011] Described herein is a memory module couplable to a memory controller of a host system. The memory module includes a non-volatile memory subsystem, a data manager coupled to the non-volatile memory subsystem, a volatile memory subsystem coupled to the data manager and operable to exchange data with the non-volatile memory subsystem by way of the data manager, and a controller operable to receive commands from the memory controller and to direct (i) operation of the non-volatile memory subsystem, (ii) operation of the volatile memory subsystem, and (iii) transfer of data between any two or more of the memory controller, the volatile memory subsystem, and the non-volatile memory subsystem based on at least one received command from the memory controller.

[0012] Also described herein is a method for managing a memory module by a memory controller, the memory module including volatile and non-volatile memory subsystems. The method includes receiving control information from the memory controller, wherein the control information is received using a protocol of the volatile memory subsystem. The method further includes identifying a data path to be used for transferring data to or from the memory module using the received control information, and using a data manager and a controller of the memory module to transfer data between any two or more of the memory controller, the volatile memory

subsystem, and the non-volatile memory subsystem based on at least one of the received control

information and the identified data path.

[0013] Also described herein is a memory module wherein the data manager is operable to

control one or more of data flow rate, data transfer size, data buffer size, data error monitoring,

and data error correction in response to receiving at least one of a control signal and control

information from the controller.

[0014] Also described herein is a memory module wherein the data manager controls data

traffic between any two or more of the memory controller, the volatile memory subsystem, and

the non-volatile memory subsystem based on instructions received from the controller.

[0015] Also described herein is a memory module wherein data traffic control relates to any

one or more of data flow rate, data transfer size, data buffer size, data transfer bit width,

formatting information, direction of data flow, and the starting time of data transfer.

[0016] Also described herein is a memory module wherein the controller configures at least

one of a first memory address space of the volatile memory subsystem and a second memory

address space of the non-volatile memory subsystem in response to at least one of a received

command from the memory controller and memory address space initialization information of

the memory module.

6

[0017] Also described herein is a memory module wherein the data manager is configured as a bi-directional data transfer fabric having two or more sets of data ports coupled to any one of the volatile and non-volatile memory subsystems.

[0018] Also described herein is a memory module wherein at least one of the volatile and non-volatile memory subsystems comprises one or more memory segments.

[0019] Also described herein is a memory module wherein each memory segment comprises at least one memory circuit, memory device, or memory die.

[0020] Also described herein is a memory module wherein the volatile memory subsystem comprises DRAM memory.

[0021] Also described herein is a memory module wherein the non-volatile memory subsystem comprises flash memory.

[0022] Also described herein is a memory module wherein at least one set of data ports is operated by the data manager to independently and/or concurrently transfer data to or from one or more memory segments of the volatile or non-volatile memory subsystems.

[0023] Also described herein is a memory module wherein the data manager and controller are configured to effect data transfer between the memory controller and the non-volatile memory subsystem in response to memory access commands received by the controller from the memory controller.

[0024] Also described herein is a memory module wherein the volatile memory subsystem is operable as a buffer for the data transfer between the memory controller and non-volatile memory.

[0025] Also described herein is a memory module wherein the data manager further includes a data format module configured to format data to be transferred between any two or more of the memory controller, the volatile memory subsystem, and the non-volatile memory subsystem based on control information received from the controller.

[0026] Also described herein is a memory module wherein the data manager further includes a data buffer for buffering data delivered to or from the non-volatile memory subsystem.

[0027] Also described herein is a memory module wherein the controller is operable to perform one or more of memory address translation, memory address mapping, address domain conversion, memory access control, data error correction, and data width modulation between the volatile and non-volatile memory subsystems.

[0028] Also described herein is a memory module wherein the controller is configured to effect operation with the host system in accordance with a prescribed protocol.

[0029] Also described herein is a memory module wherein the prescribed protocol is selected from one or more of DDR, DDR2, DDR3, and DDR4 protocols.

[0030] Also described herein is a memory module wherein the controller is operable to configure memory space in the memory module based on at least one of a command received from the memory controller, a programmable value written into a register, a value corresponding to a first portion of the volatile memory subsystem, a value corresponding to a first portion of the non-volatile memory subsystem, and a timing value.

[0031] Also described herein is a memory module wherein the controller configures the memory space of the memory module using at least a first portion of the volatile memory subsystem and a first portion of the non-volatile memory subsystem, and the controller presents a unified memory space to the memory controller.

[0032] Also described herein is a memory module wherein the controller configures the memory space in the memory module using partitioning instructions that are application-specific.

[0033] Also described herein is a memory module wherein the controller is operable to copy booting information from the non-volatile to the volatile memory subsystem during power up.

[0034] Also described herein is a memory module wherein the controller includes a volatile memory control module, a non-volatile memory control module, data manager control module, a command interpreter module, and a scheduler module.

[0035] Also described herein is a memory module wherein commands from the volatile memory control module to the volatile memory subsystem are subordinated to commands from the memory controller to the controller.

[0036] Also described herein is a memory module wherein the controller effects pre-fetching of data from the non-volatile to the volatile memory.

[0037] Also described herein is a memory module wherein the pre-fetching is initiated by the memory controller writing an address of requested data into a register of the controller.

[0038] Also described herein is a memory module wherein the controller is operable to initiate a copy operation of data of a closed block in the volatile memory subsystem to a target block in the non-volatile memory subsystem.

[0039] Also described herein is a memory module wherein, if the closed block is re-opened, the controller is operable to abort the copy operation and to erase the target block from the non-volatile memory subsystem.

[0040] Also described herein is a method for managing a memory module wherein the transfer of data includes a bidirectional transfer of data between the non-volatile and the volatile memory subsystems.

[0041] Also described herein is a method for managing a memory module further comprising operating the data manager to control one or more of data flow rate, data transfer size, data width size, data buffer size, data error monitoring, data error correction, and the starting time of the transfer of data.

[0042] Also described herein is a method for managing a memory module further comprising operating the data manager to control data traffic between the memory controller and at least one of the volatile and non-volatile memory subsystems.

[0043] Also described herein is a method for managing a memory module wherein data traffic control relates to any one or more of data transfer size, formatting information, direction of data flow, and the starting time of the transfer of data.

[0044] Also described herein is a method for managing a memory module wherein data traffic control by the data manager is based on instructions received from the controller.

[0045] Also described herein is a method for managing a memory module further comprising operating the data manager as a bi-directional data transfer fabric with two or more sets of data ports coupled to any one of the volatile and non-volatile memory subsystems.

[0046] Also described herein is a method for managing a memory module wherein at least one of the volatile and non-volatile memory subsystems comprises one or more memory segments.

[0047] Also described herein is a method for managing a memory module wherein each memory segment comprises at least one memory circuit, memory device, or memory die.

[0048] Also described herein is a method for managing a memory module wherein the volatile memory subsystem comprises DRAM memory.

[0049] Also described herein is a method for managing a memory module wherein the non-volatile memory subsystem comprises Flash memory.

[0050] Also described herein is a method for managing a memory module further comprising operating the data ports to independently and/or concurrently transfer data to or from one or more memory segments of the volatile or non-volatile memory subsystems.

[0051] Also described herein is a method for managing a memory module further comprising directing transfer of data bi-directionally between the volatile and non-volatile memory subsystems using the data manager and in response to memory access commands received by the controller from the memory controller.

[0052] Also described herein is a method for managing a memory module further comprising buffering the data transferred between the memory controller and non-volatile memory subsystem using the volatile memory subsystem.

[0053] Also described herein is a method for managing a memory module further comprising using the controller to perform one or more of memory address translation, memory address mapping, address domain conversion, memory access control, data error correction, and data width modulation between the volatile and non-volatile memory subsystems.

[0054] Also described herein is a method for managing a memory module further comprising using the controller to effect communication with a host system by the volatile memory subsystem in accordance with a prescribed protocol.

[0055] Also described herein is a method for managing a memory module wherein the prescribed protocol is selected from one or more of DDR, DDR2, DDR3, and DDR4 protocols.

[0056] Also described herein is a method for managing a memory module further comprising using the controller to configure memory space in the memory module based on at least one of a command received from the memory controller, a programmable value written into a register, a value corresponding to a first portion of the volatile memory subsystem, a value corresponding to a first portion of the non-volatile memory subsystem, and a timing value.

[0057] Also described herein is a method for managing a memory module wherein the controller configures the memory space of the memory module using at least a first portion of the volatile memory subsystem and a first portion of the non-volatile memory subsystem, and the controller presents a unified memory space to the memory controller.

[0058] Also described herein is a method for managing a memory module wherein the controller configures the memory space in the memory module using partitioning instructions that are application-specific.

[0059] Also described herein is a method for managing a memory module further comprising using the controller to copy booting information from the non-volatile to the volatile memory subsystem during power up.

[0060] Also described herein is a method for managing a memory module wherein the controller includes a volatile memory control module, the method further comprising generating

commands by the volatile memory control module in response to commands from the memory controller, and transmitting the generated commands to the volatile memory subsystem.

[0061] Also described herein is a method for managing a memory module further comprising pre-fetching of data from the non-volatile memory subsystem to the volatile memory subsystem.

[0062] Also described herein is a method for managing a memory module wherein the prefetching is initiated by the memory controller writing an address of requested data into a register of the controller.

[0063] Also described herein is a method for managing a memory module further comprising initiating a copy operation of data of a closed block in the volatile memory subsystem to a target block in the non-volatile memory subsystem.

[0064] Also described herein is a method for managing a memory module further comprising aborting the copy operation when the closed block of the volatile memory subsystem is reopened, and erasing the target block in the non-volatile memory subsystem.

BRIEF DESCRIPTION OF THE DRAWINGS

[0065] The accompanying drawings, which are incorporated into and constitute a part of this specification, illustrate one or more examples of embodiments and, together with the description of example embodiments, serve to explain the principles and implementations of the embodiments.

[0066] In the drawings:

FIG. 1 is a block diagram illustrating the path of data transfer, via a CPU, of a conventional memory arrangement;

FIG. 2 is a block diagram of a known EcoRAM™ architecture;

FIGS. 3A and 3B are block diagrams of a non-volatile memory DIMM or

NVDIMM;

FIGS. 4A and 4B are block diagrams of a Flash-DRAM hybrid DIMM or FDHDIMM;

FIG. 5A is a block diagram of a memory module 500 in accordance with certain embodiments described herein;

FIG. 5B is a block diagram showing some functionality of a memory module such as that shown in FIG. 5A;

FIG. 6 is a block diagram showing some details of the data manager (DMgr);

FIG. 7 is a functional block diagram of the on-module controller (CDC);

FIG. 8A is a block diagram showing more details of the prior art Flash-DRAM hybrid DIMM (FDHDIMM) of FIGS. 4A and 4B;

FIG. 8B is a block diagram of a Flash-DRAM hybrid DIMM (FDHDIMM) in accordance with certain embodiments disclosed herein;

FIG. 9 is a flow diagram directed to the transfer of data from Flash memory to DRAM memory and vice versa in an exemplary FDHDIMM;

FIG. 10 is a block diagram showing an example of mapping of DRAM address space to Flash memory address space; and

FIG. 11 is a table showing estimates of the maximum allowed closed blocks in a queue to be written back to Flash memory for different DRAM densities using various average block use time.

DESCRIPTION OF EXAMPLE EMBODIMENTS

[0067] Example embodiments are described herein in the context of a system of computers, servers, controllers, memory modules, hard disk drives and software. Those of ordinary skill in the art will realize that the following description is illustrative only and is not intended to be in any way limiting. Other embodiments will readily suggest themselves to such skilled persons having the benefit of this disclosure. Reference will now be made in detail to implementations of the example embodiments as illustrated in the accompanying drawings. The same reference indicators will be used to the extent possible throughout the drawings and the following description to refer to the same or like items.

[0068] In the interest of clarity, not all of the routine features of the implementations described herein are shown and described. It will, of course, be appreciated that in the development of any such actual implementation, numerous implementation-specific decisions must be made in order to achieve the developer's specific goals, such as compliance with application- and business-related constraints, and that these specific goals will vary from one implementation to another and from one developer to another. Moreover, it will be appreciated that such a development effort might be complex and time-consuming, but would nevertheless be

a routine undertaking of engineering for those of ordinary skill in the art having the benefit of this disclosure.

In accordance with this disclosure, the components, process steps, and/or data structures described herein may be implemented using various types of operating systems, computing platforms, computer programs, and/or general purpose machines. In addition, those of ordinary skill in the art will recognize that devices of a less general purpose nature, such as hardwired devices, field programmable gate arrays (FPGAs), application specific integrated circuits (ASICs), or the like, may also be used without departing from the scope and spirit of the inventive concepts disclosed herein. Where a method comprising a series of process steps is implemented by a computer or a machine and those process steps can be stored as a series of instructions readable by the machine, they may be stored on a tangible medium such as a computer memory device (e.g., ROM (Read Only Memory), PROM (Programmable Read Only Memory), EEPROM (Electrically Eraseable Programmable Read Only Memory), Flash memory, Jump Drive, and the like), magnetic storage medium (e.g., tape, magnetic disk drive, and the like), optical storage medium (e.g., CD-ROM, DVD-ROM, paper card, paper tape and the like) and other types of program memory.

[0070] The term "exemplary" where used herein is intended to mean "serving as an example, instance or illustration." Any embodiment described herein as "exemplary" is not necessarily to be construed as preferred or advantageous over other embodiments.

[0071] Disclosed herein are arrangements for improving memory access rates and addressing the high disparity (15 to 1 ratio) between the read and write data throughput rates. In one

arrangement, a Flash-DRAM-hybrid DIMM (FDHDIMM) with integrated Flash and DRAM is used. Methods for controlling such an arrangement are described.

[0072] In certain embodiments, the actual memory density (size or capacity) of the DIMM and/or the ratio of DRAM memory to Flash memory are configurable for optimal use with a particular application (for example, POS, inter-bank transaction, stock market transaction, scientific computation such as fluid dynamics for automobile and ship design, weather prediction, oil and gas expeditions, medical diagnostics such as diagnostics based on the fuzzy logic, medical data processing, simple information sharing and searching such as web search, retail store website, company home page, email or information distribution and archive, security service, and entertainment such as video-on-demand).

[0073] In certain embodiments, the device contains a high density Flash memory with a low density DRAM, wherein the DRAM is used as a data buffer for read/write operation. The Flash serves as the main memory. Certain embodiments described herein overcome the needs of having a long separation period between an Activate command (may be referred to as RAS) and a corresponding read or write command (may be referred to as first CAS command).

[0074] In accordance with one embodiment, described with reference to FIGS. 3A and 3B, a memory system 300 includes a non-volatile (for example Flash) memory subsystem 302 and a volatile (for example DRAM) memory subsystem 304. The examples of FIGS. 3A and 3B are directed to architectures of a non-volatile DIMM (NVDIMM) NVDIMM system that may use a power subsystem (not shown) that can include a battery or a capacitor as a means for energy storage to copy DRAM memory data into Flash memory when power loss occurs, is detected, or

is anticipated to occur during operation. When normal power is restored, a restore NVDIMM operation is initiated and the data stored in the Flash memory is properly restored to the DRAM memory. In this architecture, the density of the Flash is about the same as the DRAM memory size or within a few multiples, although in some applications it may be higher. This type of architecture may also be used to provide non-volatile storage that is connected to the FSB (front side bus) to support RAID (Redundant Array of Independent Disks) based systems or other type of operations. An NVDIMM controller 306 receives and interprets commands from the system memory controller hub (MCH). The NVDIMM controller 306 control the NVDIMM DRAM and Flash memory operations. In FIG. 3A, the DRAM 304 communicates data with the MCH, while an internal bus 308 is used for data transfer between the DRAM and Flash memory subsystems. In FIG. 3B, the NVDIMM controller 306' of NVDIMM 300' monitors events or commands and enables data transfer to occur in a first mode between the DRAM 304' and Flash 302' or in a second mode between the DRAM and the MCH.

[0075] In accordance with one embodiment, a general architecture for a Flash and DRAM hybrid DIMM (FDHDIMM) system 400 is shown in FIG. 4A. The FDHDIMM interfaces with an MCH (memory controller hub) to operate and behave as a high density DIMM, wherein the MCH interfaces with the non-volatile memory subsystem (for example Flash) 402 is controlled by an FDHDIMM controller 404. Although the MCH interfaces with the Flash via the FDHDIMM controller, the FDHDIMM overall performance is governed by the Flash access time. The volatile memory subsystem (for example DRAM) 406 is primarily used as a data buffer or a temporary storage location such that data from the Flash memory 402 is transferred to the DRAM 406 at the Flash access speed, and buffered or collected into the DRAM 406, which then transfers the buffered data to the MCH based on the access time of DRAM. Similarly,

when the MCH transfers data to the DRAM 406, the FDHDIMM controller 404 manages the data transfer from the DRAM 406 to the Flash 402. Since the Flash memory access speed (both read and write) is relatively slower than DRAM, (e.g. for example a few hundred microseconds for read access), the average data throughput rate of FDHDIMM 400 is limited by the Flash access speed. The DRAM 406 serves as a data buffer stage that buffers the MCH read or write data. Thus, the DRAM 406 serves as a temporary storage for the data to be transferred from/to the Flash 402. Furthermore, in accordance with one embodiment, the MCH recognizes the physical density of an FDHDIMM operating as a high density DIMM as the density of Flash alone.

[0076] In accordance with one embodiment, a read operation can be performed by the MCH by sending an activate command (may be simply referred to as RAS, or row address strobe) to the FDHDIMM 400 to conduct a pre-fetch read data operation from the Flash 402 to the DRAM 406, with the pre-fetch data size being for example a page (1KB or 2KB, or may be programmable to any size). The MCH then sends a read command (may be simply referred to as CAS, or column address strobe) to read the data out input of the DRAM. In this embodiment, the data transfer from Flash to DRAM occurs at Flash access speed rates, while data transfer from DRAM to MCH occurs at DRAM access speed rates. In this example, data latency and throughput rates are the same as any DRAM operation as long as the read operations are executed onto the pages that were opened with the activate command previously sent to pre-fetch data from the Flash to DRAM. Thus, a longer separation time period between the RAS (e.g. Activate command) and the first CAS (column address strobe e.g. read or write command) is required to account for the time it takes to pre-fetch data from the Flash to DRAM.

[0077] An example of FDHDIMM operating as a DDR DIMM with SSD is shown in FIG. 4B, wherein the FDHDIMM 400'supports two different interface interpretations to the MCH. In the first interface interpretation, the MCH views the FDHDIMM 400' as a combination of DRAM DIMM and SSD (not illustrated). In this mode the MCH needs to manage two address spaces, one for the DRAMs 402' and one for the Flash 404'. The MCH is coupled to, and controls, both of the DRAM and Flash memory subsystems. One advantage of this mode is that the CPU does not need to be in the data path when data is moved from DRAM to Flash or from Flash to DRAM. In the second interface interpretation, the MCH views the FDHDIMM 400' as an on-DIMM Flash with the SSD in an extended memory space that is behind the DRAM space. Thus, in this mode, the MCH physically fetches data from the SSD to the DDR DRAM and then the DRAM sends the data to the MCH. Since all data movement occurs on the FDHDIMM, this mode will provide better performance than if the data were to be moved through or via the CPU.

[0078] In accordance with one embodiment and as shown in FIG. 4B, the FDHDIMM 400' receives control signals 408 from the MCH, where the control signals may include one or more control signals specifically for the DRAM 402' operation and one or more control signals specifically for the Flash 404' operation. In this embodiment, the MCH or CPU is coupled to the FDHDIMM via a single data bus interface 410 which couples the MCH to the DRAM.

[0079] FIGS. 5A and 5B are block diagrams of a memory module 500 that is couplable to a host system (not shown). The host system may be a server or any other system comprising a memory system controller or an MCH for providing and controlling the read/write access to one or more memory systems, wherein each memory system may include a plurality of memory subsystems, a plurality of memory devices, or at least one memory module. The term

"read/write access" means the ability of the MCH to interface with a memory system or subsystem in order to write data into it or read data from it, depending on the particular requirement at a particular time.

[0080] In certain embodiments, memory module 500 is a Flash-DRAM hybrid memory subsystem which may be integrated with other components of a host system. In certain embodiments, memory module 500 is a Flash-DRAM hybrid memory module that has the DIMM (dual-inline memory module) form factor, and may be referred to as a FDHDIMM, although it is to be understood that in both structure and operation it may be different from the FDHDIMM discussed above and described with reference to FIGS. 4A and 4B. Memory module 500 includes two on-module intermediary components: a controller and a data manager. These on-module intermediary components may be physically separate components, circuits, or modules, or they may be integrated onto a single integrated circuit or device, or integrated with other memory devices, for example in a three dimensional stack, or in any one of several other possible expedients for integration known to those skilled in the art to achieve a specific design, application, or economic goal. In the case of a DIMM, these on-module intermediary components are an on-DIMM Controller (CDC) 502 and an on-DIMM data manager (DMgr) 504. While the DIMM form factor will predominate the discussion herein, it should be understood that this is for illustrative purposes only and memory systems using other form factors are contemplated as well. CDC 502 and data manager DMgr 504 are operative to manage the interface between a non-volatile memory subsystem such as a Flash 506, a volatile memory subsystem such as a DRAM 508, and a host system represented by MCH 510.

[0081]In certain embodiments, CDC 502 controls the read/write access to/from Flash memory 506 from/to DRAM memory 508, and to/from DRAM memory from/to MCH 510. Read/write access between DRAM 508, Flash 506 and MCH 510 may be referred to herein generally as communication, wherein control and address information C/A 560 is sent from MCH 510 to CDC 502, and possible data transfers follow as indicated by Data 550, Data 555, and/or Data 556. In certain embodiments, the CDC 502 performs specific functions for memory address transformation, such as address translation, mapping, or address domain conversion, Flash access control, data error correction, manipulation of data width or data formatting or data modulation between the Flash memory and DRAM, and so on. In certain embodiments, the CDC 502 ensures that memory module 500 provides transparent operation to the MCH in accordance with certain industry standards, such as DDR, DDR2, DDR3, DDR4 protocols. In the arrangement shown in FIGS. 5A and 5B, there is no direct access from the MCH 510 to the Flash 506 memory subsystem. Thus in accordance with certain embodiments, the Flash access speed has minimal impact on the overall FDHDIMM access speed. In the schematic illustration of FIG. 5B and in accordance with one embodiment, the CDC controller 502 receives standard DDR commands from the MCH, interprets, and produces commands and/or control signals to control the operation of the Data manager (DMgr), the Flash memory and the DRAM memory. The DMgr controls the data path routing amongst DRAMs, Flash and MCH, as detailed below. The data path routing control signals are independently operated without any exclusivity.

[0082] An exemplary role of DMgr 504 is described with reference to FIG. 6. In certain embodiments and in response to communication from CDC 502, DMgr 504 provides a variety of functions to control data flow rate, data transfer size, data buffer size, data error monitoring or data error correction. For example, these functions or operations can be performed on-the-fly

(while data is being transferred via the DMgr 504) or performed on buffered or stored data in DRAM or a buffer. In addition, one role of DMgr 504 is to provide interoperability among various memory subsystems or components and/or MCH 510.

In one embodiment, an exemplary host system operation begins with initialization. The CDC 502 receives a first command from the MCH 510 to initialize FDHDIMM 500 using a certain memory space. The memory space as would be controlled by MCH 510 can be configured or programmed during initialization or after initialization has completed. The MCH 510 can partition or parse the memory space in various ways that are optimized for a particular application that the host system needs to run or execute. In one embodiment, the CDC 502 maps the actual physical Flash 506 and DRAM 508 memory space using the information sent by MCH 510 via the first command. In one embodiment, the CDC 502 maps the memory address space of any one of the Flash 506 and DRAM 508 memory subsystems using memory address space information that is received from the host system, stored in a register within FDHDIMM 500, or stored in a memory location of a non-volatile memory subsystem, for example a portion of Flash 506 or a separate non-volatile memory subsystem. In one embodiment, the memory address space information corresponds to a portion of initialization information of the FDHDIMM 500.

[0084] In one embodiment, MCH 510 may send a command to restore a certain amount of data information from Flash 506 to DRAM 508. The CDC 502 provides control information to DMgr 504 to appropriately copy the necessary information from Flash 506 to the DRAM 508. This operation can provide support for various host system booting operations and/or a special host system power up operation.

[0085] In one embodiment, MCH 510 sends a command which may include various fields comprising control information regarding data transfer size, data format options, and/or startup time. CDC 502 receives and interprets the command and provides control signals to DMgr 504 to control the data traffic between the Flash 506, the DRAM 508, and the MCH 510. For example, DMgr 504 receives the data transfer size, formatting information, direction of data flow (via one or more multiplexers such as 611, 612, 621, 622 as detailed below), and the starting time of the actual data transfer from CDC 502. DMgr 504 may also receive additional control information from the CDC 502 to establish a data flow path and/or to correctly establish the data transfer fabric. In certain embodiments, DMgr 504 also functions as a bi-directional data transfer fabric. For example, DMgr 504 may have more than 2 sets of data ports facing the Flash 506 and the DRAM 508. Multiplexers 611 and 612 provide controllable data paths from any one of the DRAMs 508(1) and 508(2) (DRAM-A and DRAM-B) to any one of the MCH 510 and the Flash 506. Similarly multiplexers 621 and 622 provide controllable data paths from any one of the MCH and the Flash memory to any one of the DRAMs 508(1) and 508(2) (DRAM-A and DRAM-B). In one embodiment, DRAM 508(1) is a segment of DRAM 508, while in other embodiments, DRAM 508(1) is a separate DRAM memory subsystem. It will be understood that each memory segment can comprise one or more memory circuits, a memory devices, and/or memory integrated circuits. Of course other configurations for DRAM 508 are possible, and other data transfer fabrics using complex data paths and suitable types of multiplexing logic are contemplated.

[0086] In accordance with one embodiment, the two sets of multiplexors 611, 612 and 621, 622 allow independent data transfer to Flash 506 from DRAM-A 508(1) and DRAM-B 508(2). For example, in response to one or more control signals or a command from CDC 502, DMgr

504 can transfer data from DRAM-A 508(1) to MCH 510, via multiplexer 611, at the same time as from DRAM-B 508(2) to the Flash 506, via multiplexer 612; or data is transferred from DRAM-B 508(2) to MCH 510, via multiplexer 611, and simultaneously data is transferred from the Flash 506 to DRAM-A 508(1), via multiplexer 621. Further, in the same way that data can be transferred to or from the DRAM in both device-wide or segment-by-segment fashion, data can be transferred to or from the flash memory in device-wide or segment-by-segment fashion, and the flash memory can be addressed and accessed accordingly.

[0087] In accordance with one embodiment the illustrated arrangement of data transfer fabric of DMgr 504 also allows the CDC 502 to control data transfer from the Flash memory to the MCH by buffering the data from the Flash 506 using a buffer 602, and matching the data rate and/or data format of MCH 510. The buffer 602 is shown in FIG. 6 as a portion of a data format module 604; however, buffer 602 may also be a distributed buffer such that one buffer is used for each one of the set of multiplexer logic elements shown as multiplexers 611, 612, 621, and 622. Various buffer arrangements may be used, such as a programmable size buffer to meet the requirement of a given system design requirement, for example the disparity between read/write access time; or overall system performance, for example latency. In certain embodiments, the buffer 604 may introduce one or more clock cycle delays into a data communication path between MCH 510, DRAM 508, and Flash 506.

[0088] In certain embodiments, data format module 604 contains a data formatting subsystem (not shown) to enable DMgr 504 to format and perform data transfer in accordance with control information received from CDC502. Data buffer 604 of data format module 602, discussed above, also supports a wide data bus 606 coupled to the Flash memory 506 operating

at a first frequency, while receiving data from DRAM 508 using a relatively smaller width data bus 608 operating at a second frequency, the second frequency being larger than the first frequency in certain embodiments. The buffer 602 is designed to match the data flow rate between the DRAM 508 and the Flash 506.

[0089] A register 690 provides the ability to register commands received from MCH 510 via C/A 560 (FIG. 5A). The register 690 may communicate these commands to CDC 502 and/or to the DRAM 508 and/or Flash 506. The register 690 communicates these registered commands to CDC 502 for processing. The register 690 may also include multiple registers (not shown), such that it can provide the ability to register multiple commands, a sequence of commands, or provide a pipeline delay stage for buffering and providing a controlled execution of certain commands received form MCH 510.

[0090] In certain embodiments, the register 690 may register commands from MCH 510 and transmit the registered commands to DRAM 508 and/or Flash 506 memory subsystems. In certain embodiments, the CDC 502 monitors commands received from MCH 510, via control and address bus C/A 560, and provides appropriate control information to DMgr 504, DRAM 508, or Flash 506 to execute these commands and perform data transfer operations between MCH 510 and FDHDIMM 500 via MCH data bus 610.

[0091] FIG. 7 illustrates a functional block diagram of the CDC 502. In certain embodiments, the major functional blocks of the CDC 502 are a DRAM control block DRAMCtrl 702, Flash control block FlashCtrl 704, MCH command interpreter CmdInt 706, DRAM-Flash interface scheduler Scheduler 708, and DMgr control block (DMgrCtrl) 710.

[0092] In accordance with one embodiment, DRAMCtrl 702 generates DRAM commands that are independent from the commands issued by the MCH 510. In accordance with one embodiment, when the MCH 510 initiates a read/write operation from/to the same DRAM 508 that is currently executing a command from the DRAMCtrl 702, then the CDC 502 may choose to instruct DRAMCtrl 702 to abort its operation in order to execute the operation initiated by the MCH. However, the CDC 502 may also pipeline the operation so that it causes DRAMCtrl 702 to either halt or complete its current operation prior to executing that of the MCH. The CDC 502 may also instruct DRAMCtrl 702 to resume its operation once the command from MCH 510 is completed.

[0093] In accordance with one embodiment, the FlashCtrl 704 generates appropriate Flash commands for the proper read/write operations. The CmdInt 706 intercepts commands received from MCH 510 and generates the appropriate control information and control signals and transmit them to the appropriate FDHDIMM functional block. For example, CmdInt 706 issues an interrupt signal to the DRAMCtrl 702 when the MCH issues a command that collides (conflicts) with the currently executing or pending commands that DRAMCtrl 702 has initiated independently from MCH 510, thus subordinating these commands to those from the MCH. The Scheduler 708 schedules the Flash–DRAM interface operation such that there is no resource conflict in the DMgr 504. In accordance with one embodiment, the Scheduler 708 assigns time slots for the DRAMCtrl 702 and FlashCtrl 704 operation based on the current status and the pending command received or to be received from the MCH. The DMgrCtrl 710 generates and sends appropriate control information and control signals for the proper operation and control of the data transfer fabric to enable or disable data paths between Flash 506, DRAM 508, and the MCH 510.

[0094] FIG. 8A is a block diagram showing a Flash-DRAM hybrid DIMM (FDHDIMM) 801. As seen from FIG. 8A, this Flash-DRAM hybrid DIMM requires two separate and independent address buses to separately control the address spaces: one for the Flash memory Flash 803 and the other for the DRAM memory DRAM 805. The MCH 810 treats the DRAM 805 and Flash 803 as separate memory subsystems, for example DRAM and SSD/HD memory subsystems. The memory in each address space is controlled directly by the MCH. However, the on-DIMM data path 807 between Flash 803 and DRAM 805 allows for direct data transfer to occur between the Flash 803 and the DRAM 805 in response to control information from Ctrl 830. In this embodiment, this data transfer mechanism provides direct support for executing commands from the MCH without having the MCH directly controlling the data transfer, and thus improving data transfer performance from Flash 803 to the DRAM 805. However, the MCH needs to manage two address spaces and two different memory protocols simultaneously. Moreover, the MCH needs to map the DRAM memory space into the Flash memory space, and the data interface time suffers due to the difference in the data access time between the Flash memory and the DRAM memory.

[0095] In accordance with one embodiment, a memory space mapping of a Flash-DRAM hybrid DIMM is shown in FIG. 8B. A memory controller of a host system (not shown) controls both of the DRAM 508 address space and the Flash 506 address space using a single unified address space. The CDC 502 receives memory access commands from the MCH and generates control information for appropriate mapping and data transfer between Flash and DRAM memory subsystem to properly carry out the memory access commands. In one embodiment, the memory controller of the host system views the large Flash memory space as a DRAM memory space, and accesses this unified memory space with a standard DDR (double data rate)

protocol used for accessing DRAM. The unified memory space in this case can exhibit overlapping memory address space between the Flash 506 and the DRAM 508. The overlapping memory address space may be used as a temporary storage or buffer for data transfer between the Flash 506 and the DRAM 508. For example, the DRAM memory space may hold a copy of data from the selected Flash memory space such that the MCH can access this data normally via DDR memory access commands. The CDC 502 controls the operation of the Flash 506 and DRAM 508 memory subsystems in response to commands received from a memory controller of a host system.

[0096] In one embodiment, the unified memory space corresponds to a contiguous address space comprising a first portion of the address space of the Flash 506 and a first portion of the address space of the DRAM 508. The first portion of the address space of the Flash 506 can be determined via a first programmable register holding a first value corresponding to the desired Flash memory size to be used. Similarly, the first portion of the address space of the DRAM 508 can be determined via a second programmable register holding a second value corresponding to the desired DRAM memory size to be used. In one embodiment, any one of the first portion of the address space of the Flash 506 and the first portion of the address space of the DRAM 508 is determined via a first value corresponding to a desired performance or memory size, the first value being received by the CDC 502 via a command sent by memory controller of the host system.

[0097] In accordance with one embodiment, a flow diagram directed to the transfer of data from Flash memory to DRAM memory and vice versa in an exemplary FDHDIMM is shown in Fig. 9. In certain embodiments, data transfer from the Flash 506 to the DRAM 508 occurs in

accordance with memory access commands which the CDC 502 receives from the memory controller of the host system. In certain embodiments, the CDC 502 controls the data transfer from the DRAM 508 to the Flash 506 so as to avoid conflict with any memory operation that is currently being executed. For example, when all the pages in a particular DRAM memory block are closed. The CDC 502 partitions the DRAM memory space into a number of blocks for the purpose of optimally supporting the desired application. The controller can configure memory space in the memory module based on at least one of one or more commands received from the MCH, instructions received from the MCH, a programmable value written into a register, a value corresponding to a first portion of the volatile memory subsystem, a value corresponding to a first portion of the non-volatile memory subsystem, and a timing value. Furthermore, the block size can be configurable by the memory controller of the host system, such that the number pages in a block can be optimized to support a particular application or a task. Furthermore, the block size may be configured on-the-fly, e.g. CDC 502 can receive instruction regarding a desired block size from the memory controller via a memory command, or via a programmable value.

[0098] In certain embodiments, a memory controller can access the memory module using a standard access protocol, such as JEDEC's DDR DRAM, by sending a memory access command to the CDC 502 which in turn determines what type of a data transfer operation it is and the corresponding target address where the data information is stored, e.g. data information is stored in the DRAM 508 or Flash 506 memory subsystems. In response to a read operation, if the CDC 502 determines that data information, e.g. a page (or block), does not reside in the DRAM 508 but resides in Flash 506, then the CDC 502 initiates and controls all necessary data transfer operations from Flash 506 to DRAM 508 and subsequently to the memory controller. In one

embodiment, once the CDC 502 completes the data transfer operation of the requested data information from the Flash 506 to the DRAM 508, the CDC 502 alerts the memory controller to retrieve the data information from the DRAM 508. In on embodiment, the memory controller initiates the copying of data information from Flash 506 to DRAM 508 by writing, into a register in the CDC 502, the target Flash address along with a valid block size. The CDC 502 in turn, executes appropriate operations and generates control information to copy the data information to the DRAM 508. Consequently, the memory controller can access or retrieve the data information using standard memory access commands or protocol.

[0099] An exemplary flow chart is shown in FIG. 9, a starting step or power up 902, is followed by an initialization step 904, the memory controller initiates, at step 906, a data move from the Flash 506 to the DRAM 508 by writing target address and size, to a control register in the CDC 502, which then copies, at 908, data information from the Flash 506 to the DRAM 508 and erases the block in the Flash. Erasing the data information from Flash may be accomplished independently from (or concurrently with) other steps that CDC 502 performs in this flow chart, i.e. other steps can be executed concurrently with the Erase the Flash block step. Once the data information or a block of data information is thus moved to the DRAM 508, the memory controller can operate on this data block using standard memory access protocol or commands at 910. The CDC 502 checks, at 912, if any of the DRAM 508 blocks, or copied blocks, are closed. If the memory controller closed any open blocks in DRAM 508, then the CDC 502 initiate a Flash write to write the closed block from the DRAM 508 to the Flash 506, at 914. In addition, the memory controller, at 916, reopens the closed block that is currently being written into the Flash 506, then the CDC 502 stops the Flash write operation and erases the Flash block which

was being written to, as shown at 918. Otherwise, the CDC 502 continues and completes the writing operation to the Flash at 920.

[00100] The dashed lines in FIG. 9 indicate independent or parallel activities that can be performed by the CDC 502. At any time the CDC 502 receives a DRAM load command from a memory controller which writes a Flash target address and/or block size information into the RC register(s) at 922, as described above, then the CDC 502 executes a load DRAM w/RC step 906 and initiates another branch (or a thread) of activities that includes steps 908 – 922. In one embodiment, the CDC 502 controls the data transfer operations between DRAM 508 and Flash 506 such that the Flash 506 is completely hidden from the memory controller. The CDC 502 monitors all memory access commands sent by the memory controller using standard DRAM protocol and appropriately configures and manipulate both Flash 506 and DRAM 508 memory subsystems to perform the requested memory access operation and thus achieve the desired results. The memory controller does not interface directly with the Flash memory subsystem. Instead, the memory controller interfaces with the CDC 502 and/or DMgr 504 as shown in Fig. 5 and Fig. 6. Moreover, the memory controller may use one or more protocol, such as DDR, DDR2, DDR3, DDR4 protocols or the like.

[00101] In accordance with one embodiment, an example of mapping a DRAM address space to Flash memory address space is shown in FIG. 10. Two sets (1002, 1004) of address bits AD6 to AD17, forming a 24 bit extended memory page address, are allocated for the block address. For example, assuming a Block size of 256K Bytes, then a 24-bit block address space (using the two sets of AD6 to AD17 1002 and 1004) would enable access to 4TB of Flash memory storage space. If a memory module has 1GB of DRAM storage capacity, then it can hold approximately

4K Blocks of data in the DRAM memory, each Block comprise 256 K Bytes of data. The DRAM address space, corresponding to the 4K blocks, can be assigned to different virtual ranks and banks, where the number of virtual ranks and banks is configurable and can be manipulated to meet a specific design or performance needs. For example, if a 1G Bytes memory module is configured to comprise two ranks with eight banks per rank, then each bank would hold two hundred fifty (250) blocks or the equivalent of 62 M Bytes or 62K pages, where each page correspond to a 1K Bytes. Other configurations using different page, block, banks, or ranks numbers may also be used. Furthermore, an exemplary mapping of 24-bit DDR DIMM block address to Flash memory address, using Block addressing as described above, is shown in Fig. 10. The 24-bit can be decomposed into fields, such as a logical unit number LUN address 1060 field, a Block address 1050 field, a Plane address 1040, a Page address 1030, and a group of least significant address bits A₀A₁ 1020. The Plane address 1040 is a sub address of the block address, and it may be used to support multiple page IO so as to improve Flash memory subsystem operation. In this example, it is understood that different number of bits may be allocated to each field of the 24-bit

[00102] The CDC 502 manages the block write-back operation by queuing the blocks that are ready to be written back to the Flash memory. As described above, if any page in a queued block for a write operation is reopened, then the CDC 502 will stop the queued block write operation, and remove the block from the queue. Once all the pages in a block are closed, then the CDC 502 restarts the write-back operation and queue the block for a write operation.

[00103] In accordance with one embodiment, an exemplary read operation from Flash 506 to DRAM 508 can be performed in approximately 400µs, while a write operation from DRAM 508

to Flash 506 can be performed in approximately 22ms resulting in a read to write ratio of 55 to 1. Therefore, if the average time a host system's memory controller spends accessing data information in a Block of DRAM is about 22ms (that is the duration that a Block comprises one or more pages that are open), then the block write-back operation from DRAM to Flash would not impact performance and hence the disparity between read and write access may be completely hidden from the memory controller. If the block usage time is 11ms instead of 22ms, then the CDC 502 control the data transfer operation between DRAM 508 and Flash 506 such that there are no more than 9 closed blocks in the queue to be written-back to the Flash memory, hence approximately an average of 100ms can be maintained for a standard DDR DRAM operation. Moreover, the number of closed Blocks in the queue to be written-back to the Flash memory subsystem varies with the average block usage time and the desired performance for a specific host system or for a specific application running using the host system resources.

[00104] Consequently, the maximum number of closed Blocks to be written-back to Flash can be approximated to be

((#of blocks per bank)/(ratio of 'Flash_block_write_time' to 'Flash_read_time'))*(
(Block usage time)/('Flash_block_write_time'))

[00105] In order to maintain less than 100ms time period for queued write-back Blocks, then using a Flash memory subsystem having 22ms write access time per Block would results in a maximum number of four Blocks to be queued for write operation to Flash 506. Therefore, on average approximately 88ms (= 22ms * 4) for blocks means that each bank should not have more than four Blocks that need to be written back to the Flash 506.

[00106] The above equation also indicates that bigger DRAM memory space can support shorter block usage times. For example, 2GB of DRAM memory allows the 8 closed blocks to be written-back to Flash. The table in FIG. 11 provides an estimation of the maximum allowed closed blocks in the queue to be written back to the Flash memory for different DRAM density using various average block use time.

[00107] While embodiments and applications have been shown and described, it would be apparent to those skilled in the art having the benefit of this disclosure that many more modifications than mentioned above are possible without departing from the inventive concepts disclosed herein. The invention, therefore, is not to be restricted except in the spirit of the appended claims.

Docket No.: 062453-032

<u>CLAIMS</u>

What is claimed is:

1. A memory module couplable to a memory controller of a host system, comprising:

a non-volatile memory subsystem;

a data manager coupled to the non-volatile memory subsystem;

a volatile memory subsystem coupled to the data manager and operable to exchange data

with the non-volatile memory subsystem by way of the data manager; and

a controller operable to receive commands from the memory controller and to direct (i)

operation of the non-volatile memory subsystem, (ii) operation of the volatile memory

subsystem, and (iii) transfer of data between any two or more of the memory controller, the

volatile memory subsystem, and the non-volatile memory subsystem based on at least one

received command from the memory controller, wherein:

at least one of the volatile and non-volatile memory subsystems comprises one or more

memory segments, each memory segment comprising at least one memory circuit, memory

device, or memory die, and

the data manager is configured as a bi-directional data transfer fabric having two or more sets of

data ports, a first set of data ports of the two or more sets of data ports is coupled to the volatile

memory subsystem, a second set of data ports of the two or more sets of data ports is coupled to

the non-volatile memory subsystem, the two or more sets of data ports being operable by the data

manager to transfer data to or from one or more memory segments of the volatile or non-volatile

memory subsystems, the data manager further including a data buffer for buffering data

delivered to or from the non-volatile memory subsystem, and a data format module configured to

format data to be transferred between any two or more of the memory controller, the volatile

37

Docket No.: 062453-032

memory subsystem, and the non-volatile memory subsystem based on control information received from the controller.

Docket No.: 062453-032

ABSTRACT

A memory module that is couplable to a memory controller hub (MCH) of a host system includes a non-volatile memory subsystem, a data manager coupled to the non-volatile memory subsystem, a volatile memory subsystem coupled to the data manager and operable to exchange data with the non-volatile memory subsystem by way of the data manager, and a controller operable to receive read/write commands from the MCH and to direct transfer of data between any two or more of the MCH, the volatile memory subsystem, and the non-volatile memory subsystem based on the commands.

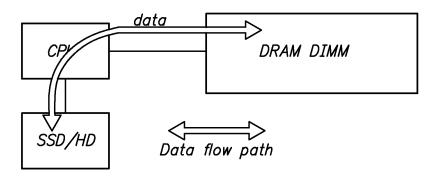


FIG. 1 (PRIOR ART)

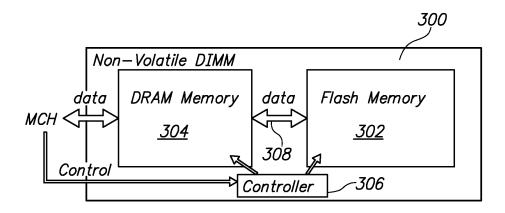
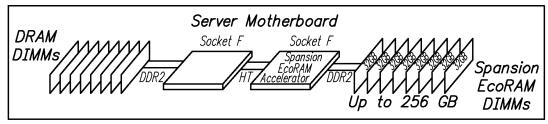


FIG. 3A

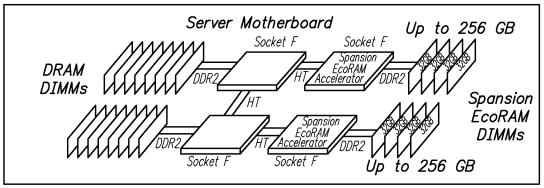
Spansion EcoRAM Configurations _

256GB Spansion EcoRAM Solution - Single Accelerator



256GB Single Accelerator Spansion EcoRAM Solution

256GB Spansion EcoRAM Solution - Dual Accelerator



256GB Single Accelerator Spansion EcoRAM Solution

FIG. 2 (PRIOR ART)

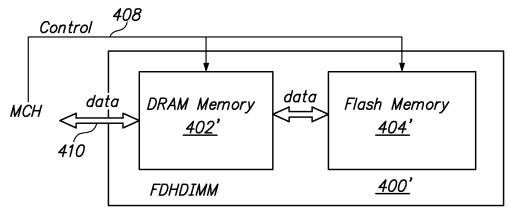
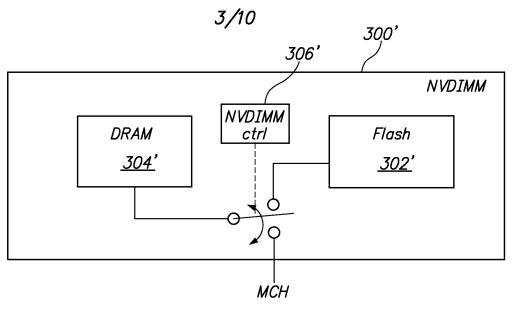
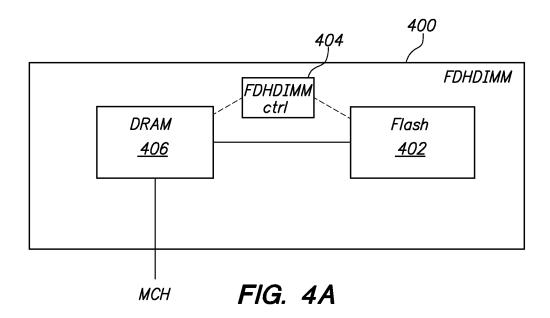


FIG. 4B







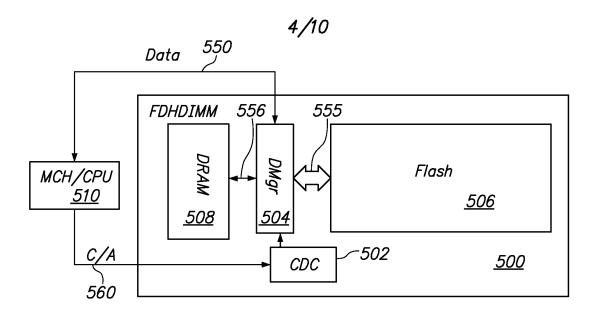


FIG. 5A

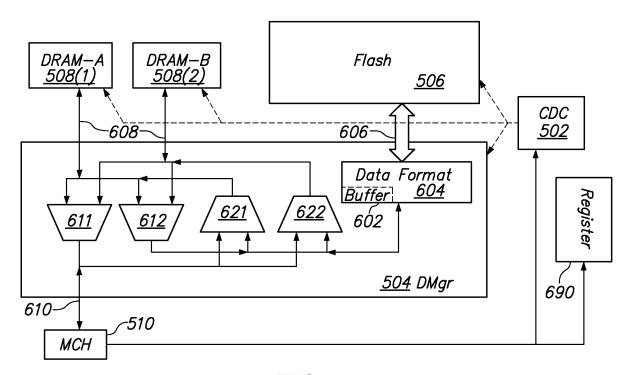


FIG. 6

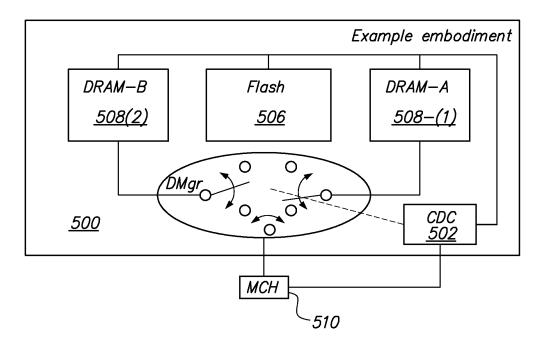
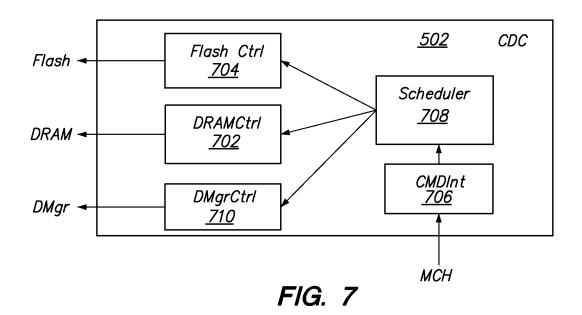


FIG. 5B



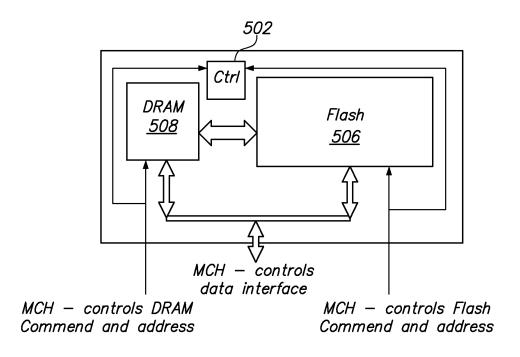


FIG. 8A

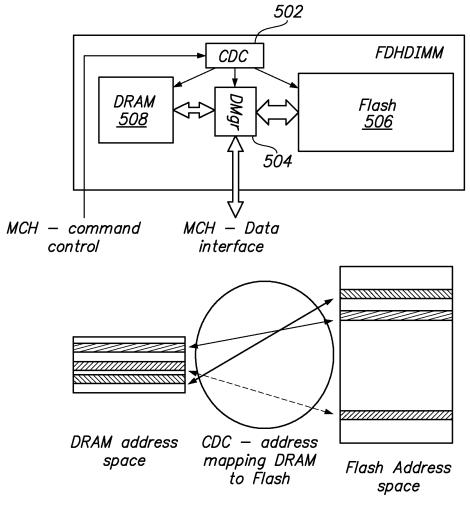


FIG. 8B

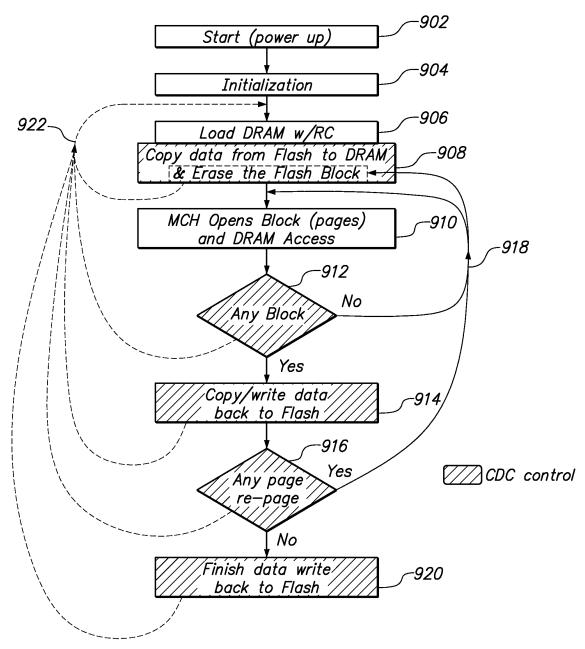


FIG. 9

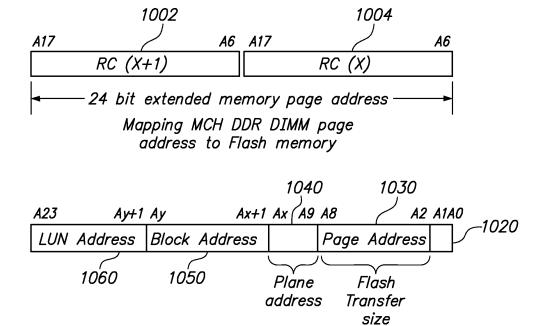


FIG. 10

DRAM density (GB)	# of blocks per bank	Flash wr-time to rd-time ratio	Avg block use time (sec)	Flash write time (sec)	Max allowed Closed Blk in queue to be written back to Flash
1	250	55	1.00E- 03	2.00E-02	0
1	250	<i>55</i>	1.00E- 02 2.00E-	2.00E-02	2
1	250	<i>55</i>	02	2.00E-02	5
1	250	55	5.00E- 02 1.00E-	2.00E-02	11
2	500	55	0.3	2.00E-02	0
2	500	55	1.00E- 02 2.00E-	2.00E-02	5
2	500	<i>55</i>	02	2.00E-02	9
2	500	<i>55</i>	5.00E- 02 1.00E-	2.00E-02	23
4	1000	<i>55</i>	03	2.00E-02	1
4	1000	<i>55</i>	1.00E- 02 2.00E-	2.00E-02	9
4	1000	<i>55</i>	02	2.00E-02	18
4	1000	55	5.00E- 02	2.00E-02	4 5

FIG. 11

					1			_			
Application Data Sheet 37 CFR 1.3			1.76	Attorney I	Dock	et Number	062453-	032			
, .pp					Application	n Nu	mber				
Title of	f Inver	ition FLASI	H-DRAM HYBR	ID MEN	ORY MODU	LE					
bibliogra This do	aphic da cument	ta arranged in a may be completed	format specified b	y the Un and sub	nited States Patemitted to the 0	tent an	d Trademark	Office as out	lined in 37	following form contains CFR 1.76. Inic Filing System (EF	
Secre	есу (Order 37 (CFR 5.2								
										Secrecy Order pur electronically.)	suant to
Inven	tor l	nformati	on:								
Invent	tor '	1							Re	emove	
Legal I	Name										
Prefix	Give	n Name		М	iddle Name)		Family	Name		Suffix
	Hyur	1						Lee			
Resid	lence	Information	(Select One)	⊙ us	Residency	0	Non US Re	esidency	O Activ	e US Military Servic	e
City	Lade	ra Ranch		State	/Province	CA	Count	ry of Res	idence ⁱ	US	
							l .			1	
Mailing	Addr	ess of Invent	tor:								
Addre	ss 1		21 Thalia Stre	et							
Addre			21 mana da d								
City		Ladera Ranc	h				State/Pro	vince	CA		
Postal	l Code		92694			Cou	intry	US	1		
									□ R	emove	
Invent Legal I		2								omere	
								T =			T 0 55
Prefix		n Name		M	iddle Name	•		Family	Name		Suffix
	Chi-8		(0.1.4.0.)	<u> </u>				Chen	<u> </u>	LIO MITTI	
	ı		(Select One)			\bigcup_{α}	Non US Re			e US Military Servic	<u> </u>
City	Waln	ut		State	Province	CA	Count	ry of Res	idence	US	
Mailing	Addr	ess of Invent	tor:								
Addre	ss 1		944 Crystal W	ater La	ne						
Addre	ss 2										
City		Walnut					State/Pro	vince	CA		
Postal	Code	<u> </u>	91789			Cou	intry	US	-1		
Invent	or '	3			-				Re	emove	
Legal		<i>,</i>							<u> </u>		
Prefix	Give	n Name		М	iddle Name	<u> </u>		Family	Name		Suffix
	Jeffre			- C.				Solomor			+ = = = = = = = = = = = = = = = = = = =
Resid			(Select One)		Residency	$\overline{}$	Non US Re			e US Military Servic	 e

PTO/AIA/14 (08-12)
Approved for use through 01/31/2014. OMB 0651-0032
U.S. Patent and Trademark Office; U.S. DEPARTMENT OF COMMERCE
Under the Paperwork Reduction Act of 1995, no persons are required to respond to a collection of information unless it contains a valid OMB control number.

Application Data Sheet 37 CFR 1.76 Attorney Docket Number 062453-032											
Application Bata officer of CTR 1.				1.70	Application Number						
Title o	Title of Invention FLASH-DRAM HYBRID MEMORY MODULE										
City	Irvin	e		State	/Province	CA	Country	y of Resid	dence i	US	
Mailing	, Addı	ess of Inve	ntor:								
Addre	 ess 1		6 Silver Fir								
Addre	ess 2										
City		Irvine	1				State/Prov	ince	CA		
Posta	l Cod	e	92604			Cou	ntry	US			
Invent	tor	4	· ·		'				Re	emove	
Legal		_								<u> </u>	
Prefix	Giv	en Name		М	iddle Name	•		Family I	Name		Suffix
	Scot	t		Н.				Milton			
Resid	dence	Information	(Select One)	● US	Residency	0	Non US Res	sidency (Active	e US Military Service	:
City	Irvin	е		State	Province	CA	Countr	y of Resid	dence i	US	
Mailing	Addı	ess of Inve	ntor:								
Addre			49 Statehous	se Place							
Addre	ess 2	<u> </u>									
City		Irvine					State/Prov		CA		
Posta	l Cod	e 	92602			Cou	ntry	CA			
Invent Legal		5							Re	move	
Prefix	Giv	en Name		М	Middle Name			Family Name			Suffix
	Jaye	esh						Bhakta			
Resid	dence	Information	(Select One)	① US	Residency	0	Non US Res	sidency (Active	e US Military Service	
City	Cerr	itos		State	Province	CA	Country	y of Resid	dence i	US	
Mailing	· Δddı	ess of Inve	ntor:	•					•		
			_	Ctroot							
Addre	Address 1 12220 Rose Street										
7 (44.0	ess 2	(1) W									
Citv	ess 2	Cerritos					State/Prov	ince	CA		
City Posta		Cerritos	90703			Cou	State/Prov	vince US	CA		
Posta All Inv	I Cod	e s Must Be	90703 Listed - Addin by selecting				ntry	US	CA	Add	
Posta All Inv	I Cod ventor ated w	e s Must Be vithin this form	 Listed - Addi	the Add			ntry	US	CA	Add	
Posta All Inv genera Corre	I Cod ventor ated w	s Must Be within this form	Listed - Addin by selecting Information	the Add on: mplete	button.	ormati	ntry I	US may be			
Posta All Inv genera Corre Enter For fu	I Codventor ventor ated w Spo either	s Must Be within this form ndence Customer information	Listed - Addi m by selecting	the Add On: mplete 1.33(a).	the Corres	pond	on blocks i	US may be nation sec	ction be	low.	

			1						
Application Data Sheet 37 CFR 1.		et 37 CFR 1 76	Attorney D	ocket Number	062453-032				
Application Bo			Application Number						
Title of Invention	FLASH	I-DRAM HYBRID MEN	ORY MODUL	.E					
Customer Numbe	er	46188							
Email Address						Ad	d Email	R€	emove Email
Application I	nform	ation:							
Title of the Invent	ion	FLASH-DRAM HYB	RID MEMORY	MODULE					
Attorney Docket I	Number	062453-032		Small En	tity Statu	s Claiı	ned 🛭	X	
Application Type		Nonprovisional							
Subject Matter		Utility							
Suggested Class	• • •			Sub	Class (if	any)			
Suggested Techn	ology C	Genter (if any)							
Total Number of I	Drawing	Sheets (if any)	10	Suggeste	ed Figure	for Pu	ıblicatio	on (if ar	ıy)
Publication I	nforn	nation:							•
Request Early	/ Publica	ation (Fee required a	t time of Rec	uest 37 CFR 1.	219)				
subject of an a publication at	applicati eightee	certify that the inve on filed in another c n months after filing.							
this information in the Either enter Custom	mation see Applica	ormation: should be provided for tion Data Sheet does let or complete the Representative Informa	not constitute a presentative N	a power of attorne Name section belo	y in the app	plication	n (see 37	CFR 1.3	32).
Please Select One	: (Customer Number	r Us	Patent Practition	er 🔘	Limite	d Recogi	nition (37	7 CFR 11.9)
Customer Number		46188							
This section allows National Stage ent	Domestic Benefit/National Stage Information: This section allows for the applicant to either claim benefit under 35 U.S.C. 119(e), 120, 121, or 365(c) or indicate National Stage entry from a PCT application. Providing this information in the application data sheet constitutes the								
specific reference required by 35 U.S.C. 119(e			<i>j</i> or 120, and	137 0110 1.70.	3/ CFR 1./8.				
Application Nur		Continuity	Type	Prior Applicat	ion Numb	er			YY-MM-DD)
, spinoadon Hai		Continuation of	. , , , ,	13559476		_	112-07-26		
Prior Application	Status	Expired						emove	
L ''		<u> </u>		1					

Application Da	sta Shoot 37 CED 1 76	Attorney Docket Number	062453-032		
Application Data Sheet 37 CFR 1.76		Application Number			
Title of Invention	FLASH-DRAM HYBRID MEM	FLASH-DRAM HYBRID MEMORY MODULE			

Application Number Continuity Type		Prior Application Number Filing Date (te (YYYY-MM-DD)			
13559476 non provisional of		61512871		2011-07-28			
Prior Application Status Patented		Remove					
Application Number	·· CONTINUITY LYNE		Prior Application Number	Filing Date (YYYY-MM-DD)	I Patent Nillmher		Issue Date (YYYY-MM-DD)
13559476	Continua	tion in part of	12240916	2008-09-29	8301833		2012-10-30
Prior Applicati	Prior Application Status Abandoned			Remove			
Application N	lumber	Conti	inuity Type	Prior Application Number Filing Date (YYYY-MM-DD)			te (YYYY-MM-DD)
12240916		Continuation of	of	12131873 2008-06-02			
Prior Applicati	on Status	Expired		Remove			
Application N	lumber	Conti	inuity Type	Prior Application Number Filing Date (YYYY-M		te (YYYY-MM-DD)	
12131873 non provisional of		60941586 2007-06-01					
	Additional Domestic Benefit/National Stage Data may be g by selecting the Add button.				1	A	\dd

Foreign Priority Information:

	• • • • • • • • • • • • • • • • • • • •	ity and to identify any prior foreign application to constitutes the claim for priority as required	. ,	
		Re	emove	
Application Number	Country i	Filing Date (YYYY-MM-DD)	Priority Claimed	
			○ Yes ○ No	
Additional Foreign Priority Data may be generated within this form by selecting the Add button.				

Authorization to Permit Access:

 	Authorization to Permit Access to the Instant Application by the Participating Offices
15	

Application Data Sheet 37 CFR 1.76		Attorney Docket Number	062453-032			
		Application Number				
Title of Invention	lle of Invention FLASH-DRAM HYBRID MEMORY MODULE					
the Japan Patent Offic and any other intellect is filed access to the ir does not wish the EPC	checked, the undersigned hereby grants the USPTO authority to provide the European Patent Office (EPO), the Japan Patent Office (JPO), the Korean Intellectual Property Office (KIPO), the World Intellectual Property Office (WIPO), and any other intellectual property offices in which a foreign application claiming priority to the instant patent application is filed access to the instant patent application. See 37 CFR 1.14(c) and (h). This box should not be checked if the applicant loses not wish the EPO, JPO, KIPO, WIPO, or other intellectual property office in which a foreign application claiming priority to the instant patent application is filed to have access to the instant patent application.					
to: 1) the instant paten claims priority under 3	n accordance with 37 CFR 1.14(h)(3), access will be provided to a copy of the instant patent application with respect of 1) the instant patent application-as-filed; 2) any foreign application to which the instant patent application slaims priority under 35 U.S.C. 119(a)-(d) if a copy of the foreign application that satisfies the certified copy requirement of 37 CFR 1.55 has been filed in the instant patent application; and 3) any U.S. application-as-filed from which benefit is					

In accordance with 37 CFR 1.14(c), access may be provided to information concerning the date of filing this Authorization.

Applicant Information:

sought in the instant patent application.

Providing assignment information in this section does not substitute for compliance with any requirement of part 3 of Title 37 of CFR to have an assignment recorded by the Office.						
Applicant 1						
The information to be provid 1.43; or the name and addre who otherwise shows suffici applicant under 37 CFR 1.46	ed in this section is ess of the assignee ent proprietary inte 6 (assignee, persor	s the name and address , person to whom the in rest in the matter who is n to whom the inventor i	s of the legal representat eventor is under an obliga s the applicant under 37 is obligated to assign, or	this section should not be completed. ive who is the applicant under 37 CFR ation to assign the invention, or person CFR 1.46. If the applicant is an person who otherwise shows sufficient rs who are also the applicant should be		
Assignee	Assignee Legal Representative under 35 U.S.C. 117					
Person to whom the	e inventor is obliga	ted to assign.	Person who sho	ows sufficient proprietary interest		
If applicant is the legal re	oresentative, indi	cate the authority to f	ile the patent applicat	ion, the inventor is:		
Name of the Deceased o	r Legally Incapac	citated Inventor :				
If the Assignee is an Org	ganization check	here.				
Organization Name	Netlist, Inc.					
Mailing Address Inform	nation:					
Address 1	175 Technolo	gy Drive				
Address 2	Suite 150					
City	Irvine		State/Province	CA		
Country US			Postal Code	92618		
Phone Number Fax Number						

Application Data Sheet 37 CFR 1.76		Attorney Docket Number	062453-032			
		Application Number				
Title of Inven	Title of Invention FLASH-DRAM HYBRID MEMORY MODULE					
Email Addres	SS					
Additional App	licant Data ma	y be generated within	this form by selecting the Ado	button.	Add	
Signature	:			R	emove	
NOTE: This certifications	form must be	signed in accordance	e with 37 CFR 1.33. See 37	CFR 1.4 for signature re	quirements and	
Signature	Signature /Khaled Shami/ Date (YYYY-MM-DD) 2014-09-17			2014-09-17		
First Name	First Name Khaled Last Name Shami Registration Number 38745					
Additional Si	Additional Signature may be generated within this form by selecting the Add button. Add					

This collection of information is required by 37 CFR 1.76. The information is required to obtain or retain a benefit by the public which is to file (and by the USPTO to process) an application. Confidentiality is governed by 35 U.S.C. 122 and 37 CFR 1.14. This collection is estimated to take 23 minutes to complete, including gathering, preparing, and submitting the completed application data sheet form to the USPTO. Time will vary depending upon the individual case. Any comments on the amount of time you require to complete this form and/or suggestions for reducing this burden, should be sent to the Chief Information Officer, U.S. Patent and Trademark Office, U.S. Department of Commerce, P.O. Box 1450, Alexandria, VA 22313-1450. DO NOT SEND FEES OR COMPLETED FORMS TO THIS ADDRESS. SEND TO: Commissioner for Patents, P.O. Box 1450, Alexandria, VA 22313-1450.

Privacy Act Statement

The Privacy Act of 1974 (P.L. 93-579) requires that you be given certain information in connection with your submission of the attached form related to a patent application or patent. Accordingly, pursuant to the requirements of the Act, please be advised that: (1) the general authority for the collection of this information is 35 U.S.C. 2(b)(2); (2) furnishing of the information solicited is voluntary; and (3) the principal purpose for which the information is used by the U.S. Patent and Trademark Office is to process and/or examine your submission related to a patent application or patent. If you do not furnish the requested information, the U.S. Patent and Trademark Office may not be able to process and/or examine your submission, which may result in termination of proceedings or abandonment of the application or expiration of the patent.

The information provided by you in this form will be subject to the following routine uses:

- The information on this form will be treated confidentially to the extent allowed under the Freedom of Information Act (5 U.S.C. 552)
 and the Privacy Act (5 U.S.C. 552a). Records from this system of records may be disclosed to the Department of Justice to determine
 whether the Freedom of Information Act requires disclosure of these records.
- A record from this system of records may be disclosed, as a routine use, in the course of presenting evidence to a court, magistrate, or administrative tribunal, including disclosures to opposing counsel in the course of settlement negotiations.
- A record in this system of records may be disclosed, as a routine use, to a Member of Congress submitting a request involving an
 individual, to whom the record pertains, when the individual has requested assistance from the Member with respect to the subject matter of
 the record.
- 4. A record in this system of records may be disclosed, as a routine use, to a contractor of the Agency having need for the information in order to perform a contract. Recipients of information shall be required to comply with the requirements of the Privacy Act of 1974, as amended, pursuant to 5 U.S.C. 552a(m).
- 5. A record related to an International Application filed under the Patent Cooperation Treaty in this system of records may be disclosed, as a routine use, to the International Bureau of the World Intellectual Property Organization, pursuant to the Patent Cooperation Treaty.
- 6. A record in this system of records may be disclosed, as a routine use, to another federal agency for purposes of National Security review (35 U.S.C. 181) and for review pursuant to the Atomic Energy Act (42 U.S.C. 218(c)).
- 7. A record from this system of records may be disclosed, as a routine use, to the Administrator, General Services, or his/her designee, during an inspection of records conducted by GSA as part of that agency's responsibility to recommend improvements in records management practices and programs, under authority of 44 U.S.C. 2904 and 2906. Such disclosure shall be made in accordance with the GSA regulations governing inspection of records for this purpose, and any other relevant (i.e., GSA or Commerce) directive. Such disclosure shall not be used to make determinations about individuals.
- 8. A record from this system of records may be disclosed, as a routine use, to the public after either publication of the application pursuant to 35 U.S.C. 122(b) or issuance of a patent pursuant to 35 U.S.C. 151. Further, a record may be disclosed, subject to the limitations of 37 CFR 1.14, as a routine use, to the public if the record was filed in an application which became abandoned or in which the proceedings were terminated and which application is referenced by either a published application, an application open to public inspections or an issued patent.
- 9. A record from this system of records may be disclosed, as a routine use, to a Federal, State, or local law enforcement agency, if the USPTO becomes aware of a violation or potential violation of law or regulation.

Electronic Ack	knowledgement Receipt
EFS ID:	20170114
Application Number:	14489269
International Application Number:	
Confirmation Number:	1077
Title of Invention:	Flash-Dram Hybrid Memory Module
First Named Inventor/Applicant Name:	Hyun Lee
Customer Number:	46188
Filer:	Khaled Shami/Pamela Wilson
Filer Authorized By:	Khaled Shami
Attorney Docket Number:	062453-032
Receipt Date:	17-SEP-2014
Filing Date:	
Time Stamp:	18:37:35
Application Type:	Utility under 35 USC 111(a)

Payment information:

Submitted wi	th Payment	no	no				
File Listin	g:						
Document Number	Document Description	File Name	File Size(Bytes)/ Message Digest	Multi Part /.zip	Pages (if appl.)		
1		062453-032_Specification.pdf	179926	yes	39		
			55ae34c0d798357d30619643fcba04d1a75 789cd	5			

	Multipart Description/PDF files in .zip description						
	Document Des	Start	End				
	Specificati	1	36				
	Claims	37	38				
	Abstrac	39	39				
Warnings:							
Information:							
2	Drawings-only black and white line	032_Drawings.pdf	193289	no	10		
-	drawings	00 1 _0.ago.pa.	69585bc7e182e94597beb0985bb7cea387 1856cf				
Warnings:					•		
Information:							
3	Application Data Sheet	062453-032_ADS.pdf	999310 no		7		
	Application Bata street		ce9bb22282542386ec7b650185b12422cab f6492		•		
Warnings:							
Information:							
		Total Files Size (in byte:	s): 137	'2525			

This Acknowledgement Receipt evidences receipt on the noted date by the USPTO of the indicated documents, characterized by the applicant, and including page counts, where applicable. It serves as evidence of receipt similar to a Post Card, as described in MPEP 503.

New Applications Under 35 U.S.C. 111

If a new application is being filed and the application includes the necessary components for a filing date (see 37 CFR 1.53(b)-(d) and MPEP 506), a Filing Receipt (37 CFR 1.54) will be issued in due course and the date shown on this Acknowledgement Receipt will establish the filing date of the application.

National Stage of an International Application under 35 U.S.C. 371

If a timely submission to enter the national stage of an international application is compliant with the conditions of 35 U.S.C. 371 and other applicable requirements a Form PCT/DO/EO/903 indicating acceptance of the application as a national stage submission under 35 U.S.C. 371 will be issued in addition to the Filing Receipt, in due course.

New International Application Filed with the USPTO as a Receiving Office

If a new international application is being filed and the international application includes the necessary components for an international filing date (see PCT Article 11 and MPEP 1810), a Notification of the International Application Number and of the International Filing Date (Form PCT/RO/105) will be issued in due course, subject to prescriptions concerning national security, and the date shown on this Acknowledgement Receipt will establish the international filing date of the application.

PATENT APPLICATION FEE DETERMINATION RECORD Substitute for Form PTO-875								Application or Docket Number 14/489,269			
APPLICATION AS FILED - PART I (Column 1) (Column 2)						SMALL ENTITY		OR	OTHER THAN SMALL ENTITY		
FOR NUMBER FILED NUMBER		R EXTRA		RATE(\$)	FEE(\$)		RATE(\$)	FEE(\$)			
	IC FEE FR 1.16(a), (b), or (c))	N	/ A	١	N/A		N/A	70	1	N/A	
SEA	RCH FEE FR 1.16(k), (i), or (m))	_	/A	N	N/A		N/A	300	1	N/A	
EXAMINATION FEE		N	/A	١	N/A		N/A	360	1	N/A	
(37 CFR 1.16(o), (p), or (q)) TOTAL CLAIMS		1	minus	20= *			x 40 =	0.00	OR		
(37 CFR 1.16(i)) INDEPENDENT CLAIMS (37 CFR 1.16(h))		MS 1	minus	3 = *	. *		× 210 =	0.00	1		
APPLICATION SIZE FEE (37 CFR 1.16(s)) If the specification and drawings exceed 100 sheets of paper, the application size fee due is \$310 (\$155 for small entity) for each additional 50 sheets or fraction thereof. See 35 U.S.C. 41(a)(1)(G) and 37 CFR 1.16(s).					0.00	1					
MUI	TIPLE DEPENDI	ENT CLAIM PRE	SENT (3	7 CFR 1.16(j))				0.00	1		
* If t	he difference in c	olumn 1 is less th	an zero,	enter "0" in colur	mn 2.		TOTAL	730	1	TOTAL	
	APPLICATION AS AMENDED - PART II OTHER THAN							R THAN ENTITY			
		(Column 1) CLAIMS		(Column 2) HIGHEST	(Column 3)	1	SIVIALL	ENTITY	OR]	SIVIALL	
A T		REMAINING AFTER AMENDMENT		NUMBER PREVIOUSLY PAID FOR	PRESENT EXTRA		RATE(\$)	ADDITIONAL FEE(\$)		RATE(\$)	ADDITIONAL FEE(\$)
AMENDMENT	Total (37 CFR 1.16(i))	*	Minus	**	=		x =		OR	x =	
	Independent (37 CFR 1.16(h))	*	Minus	***	=		x =		OR	x =	
Α	Application Size Fee (37 CFR 1.16(s))										
FIRST PRESENTATION OF MULTIPLE DEPENDENT CLAIM (37 CFR 1.16(j))								OR			
TOTAL ADD'L FEE OR TOTAL ADD'L FEE											
(Column 1) (Column 2) (Column 3)											
B B F		CLAIMS REMAINING AFTER AMENDMENT		HIGHEST NUMBER PREVIOUSLY PAID FOR	PRESENT EXTRA		RATE(\$)	ADDITIONAL FEE(\$)		RATE(\$)	ADDITIONAL FEE(\$)
ME	Total (37 CFR 1.16(i))	*	Minus	**	=	1	X =		OR	x =	
AMENDMENT	Independent (37 CFR 1.16(h))	*	Minus	***	=	1	x =		OR	x =	
Application Size Fee (37 CFR 1.16(s))						1			1		
FIRST PRESENTATION OF MULTIPLE DEPENDENT CLAIM (37 CFR 1.16(j))								OR			
	TOTAL ADD'L FEE OR TOTAL ADD'L FEE										
*	* If the entry in column 1 is less than the entry in column 2, write "0" in column 3. ** If the "Highest Number Previously Paid For" IN THIS SPACE is less than 20, enter "20". *** If the "Highest Number Previously Paid For" IN THIS SPACE is less than 3, enter "3". The "Highest Number Previously Paid For" (Total or Independent) is the highest found in the appropriate box in column 1.										



United States Patent and Trademark Office

UNITED STATES DEPARTMENT OF COMMERCE UNITED STATES DEFARIMENT OF COMMUNICATION OF COMMUNICATION OF COMMUNICATION OF PATENTS
Alexandria, Virginia 22313-1450
www.uspto.gov

APPLICATION NUMBER 14/489,269

FILING OR 371(C) DATE 09/17/2014

FIRST NAMED APPLICANT Hyun Lee

ATTY. DOCKET NO./TITLE 062453-032

CONFIRMATION NO. 1077

FORMALITIES LETTER

Date Mailed: 09/24/2014

46188 Nixon Peabody LLP P.O. Box 60610 Palo Alto, CA 94306

NOTICE TO FILE MISSING PARTS OF NONPROVISIONAL APPLICATION

FILED UNDER 37 CFR 1.53(b)

Filing Date Granted

Items Required To Avoid Abandonment:

An application number and filing date have been accorded to this application. The item(s) indicated below, however, are missing. Applicant is given TWO MONTHS from the date of this Notice within which to file all required items below to avoid abandonment. Extensions of time may be obtained by filing a petition accompanied by the extension fee under the provisions of 37 CFR 1.136(a).

- The statutory basic filing fee is missing.
- The application search fee must be submitted.
- The application examination fee must be submitted.
- Surcharge as set forth in 37 CFR 1.16(f) must be submitted.

The surcharge is due for any one of:

- late submission of the basic filing fee, search fee, or examination fee,
- late submission of inventor's oath or declaration.
- filing an application that does not contain at least one claim on filing, or
- submission of an application filed by reference to a previously filed application.

SUMMARY OF FEES DUE:

The fee(s) required within TWO MONTHS from the date of this Notice to avoid abandonment is/are itemized below. Small entity discount is in effect. If applicant is qualified for micro entity status, an acceptable Certification of Micro Entity Status must be submitted to establish micro entity status. (See 37 CFR 1.29 and forms PTO/SB/15A and 15B.)

- \$ 70 basic filing fee.
- •\$ 70 surcharge.
- \$ 300 search fee.
- \$ 360 examination fee.
- \$(0) previous unapplied payment amount.
- \$ 800 TOTAL FEE BALANCE DUE.

Items Required To Avoid Processing Delays:

Applicant is notified that the above-identified application contains the deficiencies noted below. No period for reply is set forth in this notice for correction of these deficiencies. However, if a deficiency relates to the inventor's page 1 of 2

oath or declaration, the applicant must file an oath or declaration in compliance with 37 CFR 1.63, or a substitute statement in compliance with 37 CFR 1.64, executed by or with respect to each actual inventor no later than the expiration of the time period set in the "Notice of Allowability" to avoid abandonment. See 37 CFR 1.53(f).

• A properly executed inventor's oath or declaration has not been received for the following inventor(s):

Hyun Lee Chi-She Chen Jeffrey C. Solomon Scott H. Milton Jayesh Bhakta

Replies must be received in the USPTO within the set time period or must include a proper Certificate of Mailing or Transmission under 37 CFR 1.8 with a mailing or transmission date within the set time period. For more information and a suggested format, see Form PTO/SB/92 and MPEP 512.

Replies should be mailed to:

Mail Stop Missing Parts Commissioner for Patents P.O. Box 1450 Alexandria VA 22313-1450

Registered users of EFS-Web may alternatively submit their reply to this notice via EFS-Web, including a copy of this Notice and selecting the document description "Applicant response to Pre-Exam Formalities Notice". https://sportal.uspto.gov/authenticate/AuthenticateUserLocalEPF.html

For more information about EFS-Web please call the USPTO Electronic Business Center at **1-866-217-9197** or visit our website at http://www.uspto.gov/ebc.

If you are not using EFS-Web to submit your reply, you must include a copy of this notice.

/tmekuria/		
Office of Data Management, Application A	ssistance Unit (571) 272-4000 or (571) 272-4200 or 1-888-786-01	10-



United States Patent and Trademark Office

UNITED STATES DEPARTMENT OF COMMERCE UNITED STATES DEPARTMENT OF COMM United States Patent and Trademark Office Address: COMMISSIONER FOR PATENTS Alexandria, Virginia 22313-1450 www.uspto.gov

FILING RECEIPT

FILING or GRP ART 371(c) DATE FIL FEE REC'D ATTY.DOCKET.NO TOT CLAIMS IND CLAIMS NUMBER UNIT 14/489,269 09/17/2014 2189 0.00 062453-032

CONFIRMATION NO. 1077

46188 Nixon Peabody LLP P.O. Box 60610 Palo Alto, CA 94306

Date Mailed: 09/24/2014

Receipt is acknowledged of this non-provisional patent application. The application will be taken up for examination in due course. Applicant will be notified as to the results of the examination. Any correspondence concerning the application must include the following identification information: the U.S. APPLICATION NUMBER, FILING DATE, NAME OF APPLICANT, and TITLE OF INVENTION. Fees transmitted by check or draft are subject to collection. Please verify the accuracy of the data presented on this receipt. If an error is noted on this Filing Receipt, please submit a written request for a Filing Receipt Correction. Please provide a copy of this Filing Receipt with the changes noted thereon. If you received a "Notice to File Missing Parts" for this application, please submit any corrections to this Filing Receipt with your reply to the Notice. When the USPTO processes the reply to the Notice, the USPTO will generate another Filing Receipt incorporating the requested corrections

Inventor(s)

Hyun Lee, Ladera Ranch, CA; Chi-She Chen, Walnut, CA; Jeffrey C. Solomon, Irvine, CA; Scott H. Milton, Irvine, CA; Jayesh Bhakta, Cerritos, CA;

Applicant(s)

Netlist, Inc., Irvine, CA

Power of Attorney: None

Domestic Priority data as claimed by applicant

This application is a CON of 13/559.476 07/26/2012 which claims benefit of 61/512.871 07/28/2011 and is a CIP of 12/240,916 09/29/2008 PAT 8301833 which is a CON of 12/131,873 06/02/2008 ABN which claims benefit of 60/941,586 06/01/2007

Foreign Applications for which priority is claimed (You may be eligible to benefit from the Patent Prosecution **Highway** program at the USPTO. Please see http://www.uspto.gov for more information.) - None. Foreign application information must be provided in an Application Data Sheet in order to constitute a claim to foreign priority. See 37 CFR 1.55 and 1.76.

Permission to Access - A proper Authorization to Permit Access to Application by Participating Offices (PTO/SB/39 or its equivalent) has been received by the USPTO.

page 1 of 3

If Required, Foreign Filing License Granted: 09/23/2014

The country code and number of your priority application, to be used for filing abroad under the Paris Convention, is **US 14/489.269**

Projected Publication Date: To Be Determined - pending completion of Missing Parts

Non-Publication Request: No
Early Publication Request: No
** SMALL ENTITY **

FLASH-DRAM HYBRID MEMORY MODULE

Preliminary Class

Title

711

Statement under 37 CFR 1.55 or 1.78 for AIA (First Inventor to File) Transition Applications: No

PROTECTING YOUR INVENTION OUTSIDE THE UNITED STATES

Since the rights granted by a U.S. patent extend only throughout the territory of the United States and have no effect in a foreign country, an inventor who wishes patent protection in another country must apply for a patent in a specific country or in regional patent offices. Applicants may wish to consider the filing of an international application under the Patent Cooperation Treaty (PCT). An international (PCT) application generally has the same effect as a regular national patent application in each PCT-member country. The PCT process **simplifies** the filing of patent applications on the same invention in member countries, but **does not result** in a grant of "an international patent" and does not eliminate the need of applicants to file additional documents and fees in countries where patent protection is desired.

Almost every country has its own patent law, and a person desiring a patent in a particular country must make an application for patent in that country in accordance with its particular laws. Since the laws of many countries differ in various respects from the patent law of the United States, applicants are advised to seek guidance from specific foreign countries to ensure that patent rights are not lost prematurely.

Applicants also are advised that in the case of inventions made in the United States, the Director of the USPTO must issue a license before applicants can apply for a patent in a foreign country. The filing of a U.S. patent application serves as a request for a foreign filing license. The application's filing receipt contains further information and guidance as to the status of applicant's license for foreign filing.

Applicants may wish to consult the USPTO booklet, "General Information Concerning Patents" (specifically, the section entitled "Treaties and Foreign Patents") for more information on timeframes and deadlines for filing foreign patent applications. The guide is available either by contacting the USPTO Contact Center at 800-786-9199, or it can be viewed on the USPTO website at http://www.uspto.gov/web/offices/pac/doc/general/index.html.

For information on preventing theft of your intellectual property (patents, trademarks and copyrights), you may wish to consult the U.S. Government website, http://www.stopfakes.gov. Part of a Department of Commerce initiative, this website includes self-help "toolkits" giving innovators guidance on how to protect intellectual property in specific countries such as China, Korea and Mexico. For questions regarding patent enforcement issues, applicants may call the U.S. Government hotline at 1-866-999-HALT (1-866-999-4258).

page 2 of 3

LICENSE FOR FOREIGN FILING UNDER

Title 35, United States Code, Section 184

Title 37, Code of Federal Regulations, 5.11 & 5.15

GRANTED

The applicant has been granted a license under 35 U.S.C. 184, if the phrase "IF REQUIRED, FOREIGN FILING LICENSE GRANTED" followed by a date appears on this form. Such licenses are issued in all applications where the conditions for issuance of a license have been met, regardless of whether or not a license may be required as set forth in 37 CFR 5.15. The scope and limitations of this license are set forth in 37 CFR 5.15(a) unless an earlier license has been issued under 37 CFR 5.15(b). The license is subject to revocation upon written notification. The date indicated is the effective date of the license, unless an earlier license of similar scope has been granted under 37 CFR 5.13 or 5.14.

This license is to be retained by the licensee and may be used at any time on or after the effective date thereof unless it is revoked. This license is automatically transferred to any related applications(s) filed under 37 CFR 1.53(d). This license is not retroactive.

The grant of a license does not in any way lessen the responsibility of a licensee for the security of the subject matter as imposed by any Government contract or the provisions of existing laws relating to espionage and the national security or the export of technical data. Licensees should apprise themselves of current regulations especially with respect to certain countries, of other agencies, particularly the Office of Defense Trade Controls, Department of State (with respect to Arms, Munitions and Implements of War (22 CFR 121-128)); the Bureau of Industry and Security, Department of Commerce (15 CFR parts 730-774); the Office of Foreign AssetsControl, Department of Treasury (31 CFR Parts 500+) and the Department of Energy.

NOT GRANTED

No license under 35 U.S.C. 184 has been granted at this time, if the phrase "IF REQUIRED, FOREIGN FILING LICENSE GRANTED" DOES NOT appear on this form. Applicant may still petition for a license under 37 CFR 5.12, if a license is desired before the expiration of 6 months from the filing date of the application. If 6 months has lapsed from the filing date of this application and the licensee has not received any indication of a secrecy order under 35 U.S.C. 181, the licensee may foreign file the application pursuant to 37 CFR 5.15(b).

SelectUSA

The United States represents the largest, most dynamic marketplace in the world and is an unparalleled location for business investment, innovation, and commercialization of new technologies. The U.S. offers tremendous resources and advantages for those who invest and manufacture goods here. Through SelectUSA, our nation works to promote and facilitate business investment. SelectUSA provides information assistance to the international investor community; serves as an ombudsman for existing and potential investors; advocates on behalf of U.S. cities, states, and regions competing for global investment; and counsels U.S. economic development organizations on investment attraction best practices. To learn more about why the United States is the best country in the world to develop technology, manufacture products, deliver services, and grow your business, visit http://www.SelectUSA.gov or call +1-202-482-6800.

POWER OF ATTORNEY TO PROSECUTE APPLICATIONS BEFORE THE USPTO I hereby revoke all previous powers of attorney given in the application identified in the attached statement under I hereby appoint: Practitioners associated with the Customer Number: 46188 Practitioner(s) named below (if more than ten patent practitioners are to be named, then a customer number must be used): Name Registration Name Registration Number as attorney(s) or agent(s) to represent the undersigned before the United States Patent and Trademark Office (USPTO) in connection with any and all patent applications assigned only to the undersigned according to the USPTO assignment records or assignment documents attached to this form in accordance with 37 CFR 3.73(b) Please change the correspondence address for the application identified in the attached statement under 37 CFR 3.73(b) to: 46188 The address associated with Customer Number: ORFirm or Individual Name Address Zip City State Country Email Telephone Assignee Name and Address: Netlist, Inc. 51 Discovery, Suite 150 Irvine, CA 92618 A copy of this form, together with a statement under 37 CFR 3.73(b) (Form PTO/SB/96 or equivalent) is required to be filed in each application in which this form is used. The statement under 37 CFR 3.73(b) may be completed by one of the practitioners appointed in this form if the appointed practitioner is authorized to act on behalf of the assignee, and must identify the application in which this Power of Attorney is to be filed. SIGNATURE of Assignee of Record The individual whose signature and title is supplied below is authorized to act on behalf of the assignee Date Signature 949-435-0025 Gall Sasak Telephone Title Vice President and Chief Financial Officer

This collection of information is required by 37 CFR 1.31, 1.32 and 1.33. The information is required to obtain or retain a benefit by the public which is to file (and by the USPTO to process) an application. Confidentiality is governed by 35 U.S.C. 122 and 37 CFR 1.11 and 1.14. This collection is estimated to take 3 minutes to complete, including gathering, preparing, and submitting the completed application form to the USPTO. Time will vary depending upon the individual case. Any comments on the amount of time you require to complete this form and/or suggestions for reducing this burden, should be sent to the Chief Information Officer, U.S. Patent and Trademark Office, U.S. Department of Commerce, P.O. Box 1450, Alexandria, VA 22313-1450. DO NOT SEND FEES OR COMPLETED FORMS TO THIS ADDRESS. SEND TO: Commissioner for Patents, P.O. Box 1450, Alexandria, VA 22313-1450.

If you need assistance in completing the form, call 1-800-PTO-9199 and select option 2.

ASSIGNMENT

WHEREAS, we, Hyun Lee, a citizen of the United States, residing at Ladera Ranch, California, Chi-She Chen, a citizen of Taiwan, residing at Walnut, California, Jeffrey C Solomon, a citizen of the United States, residing at Irvine, California, Scott H. Milton, a citizen of the United States, residing at Irvine, California, and Jayesh Bhakta, a citizen of the United States, residing at Cerritos, California, have invented a "FLASH-DRAM HYBRID MEMORY MODULE" for which we have executed application papers for a U.S. patent thereon, which was filed on July 26, 2012, Application No.13/559,476; and

WHEREAS, ASSIGNEE., Netlist, Inc., a Delaware corporation, having a place of business located at 51 Discovery, Suite 150, Irvine, California 92618, is desirous of acquiring the exclusive right, title and interest in and to said invention and in and to the Letters Patent to be granted and issued therefor in the United States of America and its territories and possessions, and all countries foreign thereto;

NOW, THEREFORE, for a valuable consideration, the receipt of which is hereby acknowledged, we, Hyun Lee, Chi-She Chen, Jeffrey C Solomon, Scott H. Milton, and Jayesh Bhakta, do sell, assign, transfer and set over unto the said Assignee, its successors and assigns, the full and exclusive right, title and interest in and to said invention, and in and to any and all Letters Patent to be granted and issued therefor, not only for, to and in the United States of America, its territories and possessions, but also for, to and in all other countries including all priority rights under the International Convention, in any or all continuation, continuation-in-part, divisional and/or converted utility and design patent applications and

[ASSIGNMENT CONTINUATION]

Re: U.S. Patent Application entitled: FLASH-DRAM HYBRID MEMORY MODULE resulting Letters Patents; and we hereby authorize and request the Commissioner of Patents and Trademarks to issue said Letters Patent to said ASSIGNEE Netlist, Inc., its successors and assigns, in accordance with this Assignment.

The undersigned hereby grants the firm of Nixon Peabody LLP, 2 Palo Alto Square, 3000 El Camino Real, Suite 500, Palo Alto, CA 94306 the power to insert on this assignment any further identification, including the application number and filing date, which may be necessary or desirable in order to comply with the rules of the United States Patent and Trademark Office for recordation of this document.

Hvun Lee

2/,9/2013 DATE

State of California, County of Orange
On Facility 19,23 before me, Juditowenthal, Notary Public,
Personally appeared
who proved to me on the basis of collificationy avidence to be the personally
whose namely issues subscilled to the within instrument and acknowledged
to the last height-filter rate cultud the same in higher/fieth outhorized copacitylies,
and that by harmorited agranulated on the instrument the personal, or the entity
upon behalf of which the personally acted, exacuted the instrument
certify under FRIALATY OF ERBURY under they are a first state of cyllionia
that the foragoing paragraph is true and cyrrect.
WINESS my hand and official seat.

JUDI LOWENTHAL COMM. # 1919325 OF COMM. # 1919325 OF COMM. # 1919325 OF COMM. Exp. Jan. 25, 2015

[ASSIGNMENT CONTINUATION]

Re: U.S. Patent Application entitled: FLASH-DRAM HYBRID MEMORY MODULE resulting Letters Patents; and we hereby authorize and request the Commissioner of Patents and Trademarks to issue said Letters Patent to said ASSIGNEE Netlist, Inc., its successors and assigns, in accordance with this Assignment.

The undersigned hereby grants the firm of Nixon Peabody LLP, 2 Palo Alto Square, 3000 El Camino Real, Suite 500, Palo Alto, CA 94306 the power to insert on this assignment any further identification, including the application number and filing date, which may be necessary or desirable in order to comply with the rules of the United States Patent and Trademark Office for recordation of this document.

Chi-Shi-Chen

Chi-She Chen

02-19-2013 DATE

State of California, County of Orange
On Learning to before me, Judi Lowenthal, Notary Public,
Personally appeared Learning to the personal who proved to me on the basis of schistactory avidance to be the personal whose namely states subscitized to the which instrument and acknowledged to me that height subscitized to the which in higher their authorited capacity and that by his/septible signature) on the instrument the personal, at the entity upon behalf of which the personal acted, associated the instrument. Learning are the controlled that the large and paragraph is true and correct.

WINESS my hand and official seat.



[ASSIGNMENT CONTINUATION]

Re: U.S. Patent Application entitled: FLASH-DRAM HYBRID MEMORY MODULE resulting Letters Patents; and we hereby authorize and request the Commissioner of Patents and Trademarks to issue said Letters Patent to said ASSIGNEE Netlist, Inc., its successors and assigns, in accordance with this Assignment.

The undersigned hereby grants the firm of Nixon Peabody LLP, 2 Palo Alto Square, 3000 El Camino Real, Suite 500, Palo Alto, CA 94306 the power to insert on this assignment any further identification, including the application number and filing date, which may be necessary or desirable in order to comply with the rules of the United States Patent and Trademark Office for recordation of this document.

Jeffrey C. Solomon

02-19-2013 DATE

State of California, Country of Orange
On State of California, Country of Orange
Discovering Special State of S



[ASSIGNMENT CONTINUATION]

resulting Letters Patents; and we hereby authorize and request the Commissioner of Patents and Trademarks to issue said Letters Patent to said ASSIGNEE Netlist, Inc., its successors and

Re: U.S. Patent Application entitled: FLASH-DRAM HYBRID MEMORY MODULE

The undersigned hereby grants the firm of Nixon Peabody LLP, 2 Palo Alto Square, 3000 El Camino Real, Suite 500, Palo Alto, CA 94306 the power to insert on this assignment any further identification, including the application number and filing date, which may be necessary or desirable in order to comply with the rules of the United States Patent and Trademark Office for recordation of this document.

Scott Milton 02/19/2013
DATE

State of Colifornia, County of Orange
On County of Orange
Defore me, Juditowenihol, Notary Public,
Personally appeared
Section Me on the basis of setstactory evidence to be the personal
who proved to me on the basis of setstactory evidence to be the personal
whose namelal size sunscribed to the within instrument and acknowledged
to me that help state year-cuted the same in his/help/heli radiotined copacity(lest),
and that by his/help/heli spoorlurging in the inturnment the passonals, of the acknowledged
upon behalf of which the person(s) acted, executed the instrument,
I certify under PERALIY OF PERALIY under the force of the Stop of Colifornia
that the large of the granging its true, and controlled.
Wilness my hand and official sept.

assigns, in accordance with this Assignment.



[ASSIGNMENT CONTINUATION]

Re: U.S. Patent Application entitled: FLASH-DRAM HYBRID MEMORY MODULE resulting Letters Patents; and we hereby authorize and request the Commissioner of Patents and Trademarks to issue said Letters Patent to said ASSIGNEE Netlist, Inc., its successors and assigns, in accordance with this Assignment.

The undersigned hereby grants the firm of Nixon Peabody LLP, 2 Palo Alto Square, 3000 El Camino Real, Suite 500, Palo Alto, CA 94306 the power to insert on this assignment any further identification, including the application number and filing date, which may be necessary or desirable in order to comply with the rules of the United States Patent and Trademark Office for recordation of this document.

Jayesh Bhakta

2-19-20/3 DATE

State of California, County of Orange State of California, County of Clonge On California, County of Clonge On California, County of Clonge On California State of C



	<u>STATEME</u>	ENT UNDER 37 CFR 3.73(c)
Applicant/Patent Owner: N	etlist, Inc.	
Application No./Patent No.:	14/489,269	Filed/Issue Date:
Titled: Flash-Dram Hybri	id Memory Module	
Netlist, Inc.	, ;	a Delaware Corporation
(Name of Assignee)		(Type of Assignee, e.g., corporation, partnership, university, government agency, etc.)
states that, for the patent app	olication/patent identified	above, it is (choose one of options 1, 2, 3 or 4 below):
1. The assignee of the	entire right, title, and inte	rest.
2. An assignee of less t	han the entire right, title,	and interest (check applicable box):
The extent (by per holding the balance of	rcentage) of its ownership of the interest <u>must be su</u>	o interest is%. Additional Statement(s) by the owners ubmitted to account for 100% of the ownership interest.
There are unspecting tight, title and interest		nership. The other parties, including inventors, who together own the entire
Additional Statem		olding the balance of the interest <u>must be submitted</u> to account for the entire
		entirety (a complete assignment from one of the joint inventors was made). wn the entire right, title, and interest are:
Additional Stateme right, title, and intere		ding the balance of the interest must be submitted to account for the entire
		e (<i>e.g.</i> , bankruptcy, probate), of an undivided interest in the entirety (a Fhe certified document(s) showing the transfer is attached.
The interest identified in option	on 1, 2 or 3 above (not o	ption 4) is evidenced by either (choose one of options A or B below):
A. An assignment from the United States Pathereof is attached.	the inventor(s) of the pat- tent and Trademark Offic	ent application/patent identified above. The assignment was recorded in the at Reel034531, Frame0385, or for which a copy
B. A chain of title from t	he inventor(s), of the pate	ent application/patent identified above, to the current assignee as follows:
1. From:		To:
The docum	nent was recorded in the	United States Patent and Trademark Office at
Reel	, Frame	or for which a copy thereof is attached.
2. From:		To:
The docum	nent was recorded in the	United States Patent and Trademark Office at
Reel	, Frame	, or for which a copy thereof is attached.

[Page 1 of 2]
This collection of information is required by37 CFR3.73(b). The information is required toobtain or retain a benefit by the public which is to file (and by the USPTO to process) an application. Confidentiality gathering, preparing, and submittingthe completed application form to the USPTO. Time will vary depending upon the individual case. Any comments on the amount of time you require to complete this form and/or suggestions for reducing this burden, should be sent to the Chief Information Officer, U.S. Patent and Trademark Office, U.S. Department of Commerce, P.O. Box 1450, Alexandria, VA 22313-1450. DO NOT SEND FEES OR COMPLETED FORMS TO THIS ADDRESS. SEND TO: Commissioner for Patents, P.O. Box 1450, Alexandria, VA 22313-1450

If you need assistance in completing the form, call 1-800-PTO-9199 and select option 2.

PTO/AIA/96 (08-12)
Approved for use through 01/31/2013. OMB 0651-0031
U.S. Patent and Trademark Office; U.S. DEPARTMENT OF COMMERCE
Under the Paperwork Reduction Act of 1995, no persons are required to respond to a collection of information unless it displays a valid OMB control number.

		<u>STATEME</u>	ENT UNDER 37 CFR 3.73	<u>(c)</u>		
3. From:			To:			
			United States Patent and Trade			
	Reel	, Frame	, or for which a copy th	ereof is attached.		
4. From:			To:			
			United States Patent and Trade			
	Reel	, Frame	, or for which a copy th	ereof is attached.		
5. From:			To:			
	The docum	ent was recorded in the	United States Patent and Trade	emark Office at		
	Reel	, Frame	, or for which a copy th	ereof is attached.		
6. From:			To:			
	The docum	ent was recorded in the	United States Patent and Trade	emark Office at		
	Reel	, Frame	, or for which a copy th	ereof is attached.		
☐ Ad	ditional documer	nts in the chain of title ar	re listed on a supplemental shee	et(s).		
			umentary evidence of the chain o litted for recordation pursuant to	of title from the original owner to the 37 CFR 3.11.		
				nt(s)) must be submitted to Assignment ecords of the USPTO. See MPEP 302.08]		
5,010	.5.1 4300144110	o, o, i, i air o, ic		3. 4.0 00. 10. 000 181 2. 002.00]		
The under-		is supplied below? !				
/Khaled S	•	is supplied below) is au	thorized to act on behalf of the a	ŭ		
) a			April 24, 2015 Date		
Signature	Shami					
	Khaled Shami 38,745					
Printed or Typed Name Title or Registration Number						

[Page 2 of 2]

Electronic Patent Application Fee Transmittal							
Application Number:		489269					
Filing Date:	17-	-Sep-2014					
Title of Invention:		FLASH-DRAM HYBRID MEMORY MODULE					
First Named Inventor/Applicant Name:	Ну	un Lee					
Filer:	Kh	aled Shami/Susan T	⁻ amada				
Attorney Docket Number:	062453-032						
Filed as Small Entity							
Filing Fees for Utility under 35 USC 111(a)							
Description		Fee Code	Quantity	Amount	Sub-Total in USD(\$)		
Basic Filing:							
Utility filing Fee (Electronic filing)		4011	1	70	70		
Utility Search Fee		2111	1	300	300		
Utility Examination Fee		2311	1	360	360		
Pages:							
Claims:							
Miscellaneous-Filing:							
Late Filing Fee for Oath or Declaration		2051	1	70	70		
Petition:							

Description	Fee Code	Quantity	Amount	Sub-Total in USD(\$)		
Patent-Appeals-and-Interference:						
Post-Allowance-and-Post-Issuance:						
Extension-of-Time:						
Extension - 5 months with \$0 paid	2255	1	1500	1500		
Miscellaneous:						
	Tot	al in USD	(\$)	2300		

Electronic Acknowledgement Receipt				
EFS ID:	22163642			
Application Number:	14489269			
International Application Number:				
Confirmation Number:	1077			
Title of Invention:	FLASH-DRAM HYBRID MEMORY MODULE			
First Named Inventor/Applicant Name:	Hyun Lee			
Customer Number:	46188			
Filer:	Khaled Shami/Susan Tamada			
Filer Authorized By:	Khaled Shami			
Attorney Docket Number:	062453-032			
Receipt Date:	24-APR-2015			
Filing Date:	17-SEP-2014			
Time Stamp:	15:34:24			
Application Type:	Utility under 35 USC 111(a)			

Payment information:

Submitted with Payment	yes
Payment Type	Deposit Account
Payment was successfully received in RAM	\$2300
RAM confirmation Number	2034
Deposit Account	503557
Authorized User	

The Director of the USPTO is hereby authorized to charge indicated fees and credit any overpayment as follows:

Charge any Additional Fees required under 37 C.F.R. Section 1.21 (Miscellaneous fees and charges)

File Listing:						
Document Number	Document Description	File Name	File Size(Bytes)/ Message Digest	Multi Part /.zip	Pages (if appl.)	
1	Authorization for Extension of Time all	062453_032_FeeTrans_sb0017.	256219		2	
1	replies	pdf	ea1e6bc0b9505b0ec5640ba8603efd80ba4 079f7	no		
Warnings:						
Information:						
2	Oath or Declaration filed	062453_032_Declarations.pdf	1575040	no	5	
2	Cath of Declaration filed	002403_032_Declarations.pdf	03c2465164e5b57a9eecd8f058665658ae1 19fc3	110	5	
Warnings:						
	n the PDF is too large. The pages should be pper and may affect subsequent processing		tted, the pages will be re	sized upon er	ntry into the	
Information						
3	Transmittal Letter	Transmittal_for_POA_aia0082.	156997	no	1	
J	Tanania Este	pdf	bf1624c19a2eb5b0c3dcb6d9a9a0ea15a99 b0d33	,,,,	· 	
Warnings:						
Information						
4	Power of Attorney	063452_032_POA.pdf	285565	no	7	
·			5bd8dabff8c877a854d584c49e092b84cca5 c374			
Warnings:						
Information:						
5	Assignee showing of ownership per 37	062453_032_373c_Statement.	97017	no	2	
	CFR 3.73	pdf	c79841400ac5b8d61672ee629e25d4175cd 35fc3	110	-	
Warnings:						
Information:						
6	Fee Worksheet (SB06)	fee-info.pdf	38713	no	2	
	ree worksheet (SD00)	rec morpai	a0288e0bda05fd583f3e7209d230ec5019bf 45f0	110	_	
Warnings:						
Information:						
		Total Files Size (in bytes)	24	09551		

This Acknowledgement Receipt evidences receipt on the noted date by the USPTO of the indicated documents, characterized by the applicant, and including page counts, where applicable. It serves as evidence of receipt similar to a Post Card, as described in MPEP 503.

New Applications Under 35 U.S.C. 111

If a new application is being filed and the application includes the necessary components for a filing date (see 37 CFR 1.53(b)-(d) and MPEP 506), a Filing Receipt (37 CFR 1.54) will be issued in due course and the date shown on this Acknowledgement Receipt will establish the filing date of the application.

National Stage of an International Application under 35 U.S.C. 371

If a timely submission to enter the national stage of an international application is compliant with the conditions of 35 U.S.C. 371 and other applicable requirements a Form PCT/DO/EO/903 indicating acceptance of the application as a national stage submission under 35 U.S.C. 371 will be issued in addition to the Filing Receipt, in due course.

New International Application Filed with the USPTO as a Receiving Office

If a new international application is being filed and the international application includes the necessary components for an international filing date (see PCT Article 11 and MPEP 1810), a Notification of the International Application Number and of the International Filing Date (Form PCT/RO/105) will be issued in due course, subject to prescriptions concerning national security, and the date shown on this Acknowledgement Receipt will establish the international filing date of the application.

PTO/SB/17 (03-13)
Approved for use through 01/31/2014. OMB 0651-0032
U.S. Patent and Trademark Office; U.S. DEPARTMENT OF COMMERCE

Under the Pape	rwork Redu	ction Act of 1	.995 no perso	ns are require	d to respond	to a collection					OMB control number
FEE TRANSMITTAL						Complete if known					
						lication Num g Date	ber		/489,269		
	Applicant asserts small entity status. See 37 CFR 1.27.							Septem		7, 2014	
						: Named Inve	ntor	Hyun Ll			
Applicant certifies micro entity status. See 37 CFR 1.29. Form PTO/SB/15A or B or equivalent must either be enclosed or have						Examiner Name Not yet assigned					
been submitted p	reviously.				Art I			2189			
TOTAL AMOUNT OF	PAYMENT	(\$) 80	0.00		Prac	titioner Dock	et No.	062453	-032		
METHOD OF PAYME Check Crec	NT (check a	all that app Money C		None 0	ther (pleas	e identify): _					
Deposit Account Deposit Account Number: 50-3557 Deposit Account Name: Nixon Peabody LLP						<u>_P</u>					
For the above-io	dentified de	eposit acco	unt, the Dire	ector is herel	by authoriz	ed to (check	all that ap	ply):			
✓ Charge fo	ee(s) indica	ted below			Cha	rge fee(s) ind	icated be	low, exce	pt for	the filing	fee
	ny addition CFR 1.16 a		underpaym	ent of fee(s)	∠ Cred	dit any overp	ayment o	f fee(s)			
WARNING: Information and auth			-	olic. Credit ca	ard informa	tion should n	ot be incl	uded on	this fo	rm. Provid	le credit card
information and auth	iorization c)II PTO-203	δ.								
1. BASIC FILING, SEA	ARCH. AND	EXAMINA	ION FEES (I	J = undiscou	inted fee: S	= small entit	tv fee: M	= micro e	ntity 1	fee)	
		ILING FEES			EARCH FEE			XAMINA			
Application Type	<u>U (\$)</u>	<u>s (\$)</u>	<u>M (\$)</u>	<u>U (\$)</u>	<u>s (\$)</u>	M (\$)	<u>U (\$)</u>	_	(\$)	M (\$)	Fees Paid (\$)
Utility Design	280 180	140* 90	70 45	600 120	300 60	150 30	720 460		60 30	180 115	730.00
Plant	180	90	45	380	190	95	580		90	145	
Reissue	280	140	70	600	300	150	2,160		080	540	
Provisional * The \$140 small entity	260	130	65 ty application	0	0 ucod to \$70 f	0 for a small entit	0 ty status ar		0 o filos	0	ion via EES Web
2. EXCESS CLAIM FE	_	ree for a utili	ty application	i is iui tilei reu	uceu to 570 i	or a sinan enti	ty status ap	plicalit wi	io illes	ше аррпсат	IIIII VIA EI 3-WEB.
Fee Description					Und	discounted Fe	ee (\$)	Small En	tity Fe	e (\$) N	licro Entity Fee (\$)
Each claim over 20 (i	_					80			40		20
Each independent cla Multiple dependent		(including F	(eissues)			420 780			10 190		105 195
Total Claims		1	Extra Claims	<u>Fee</u>	<u>: (\$)</u>	Fee Pa	id (\$)				
HP = highest number	-20 or HP	-	r if greater	X		=		_	<u>/lultip</u> e (\$)	le Depend	ent Claims Fee Paid (\$)
Indep. Claims	OI total cia	-	Extra Claims		: (\$)	Fee Pa	id (\$)	<u>re</u>	<u>e (3)</u>	_	ree Palu (\$)
	-3 or HP =			x		=					
HP = highest number		ndent claim	s paid for, if	r greater thai	n 3.						
3. APPLICATION SIZE		s avecard 10	O chaats of	nanor (ovelu	iding alactr	onically filed	coguenco	or comp	utor li	ctings und	or 27 CEP 1 E2(a))
the application size f	U				Ū	,	•			•	. ,,,,
41(a)(1)(G) and 37 Cl	٠,						_	_			
<u>Total Sheets</u> - 100 =	<u>Extra Sh</u>	<u>neets</u> / 50 =	Number	or caerraaa	itional 50 c	or fraction the ble number)	<u>ereot</u> x	<u>Fee</u>	(\$)	=	Fee Paid (\$)
4. OTHER FEE(S)				(, o a.i.a. ,		,	^				Fees Paid (\$)
Non-English specifica	ition, \$130	fee (no sm	all or micro	entity discou	unt)						
Non-electronic filing fee under 37 CFR 1.16(t) for a utility application, \$400 fee (\$200 small or micro entity) Other (e.g., late filing surcharge): Surcharge for late filing 70.00											
	g surcharge): Surchar	ge for late fil	ing							70.00
SUBMITTED BY					Donista	ation No		1			
Signature /Khaled Shami/ Registration No. (Attorney/Agent) 38,745 Tel			Tele	phone 65	0-320-7749						
Name (Print/Type)	Khaled	d Sham	i						Date	April 2	24, 2015
This collection of inform	nation is requ	ired by 37 C	FR 1.136. The	information is	required to	obtain or retai	n a benefit	by the pul	olic whi	ich is to file	(and by the USPTO to

process) an application. Confidentiality is governed by 35 U.S.C. 122 and 37 CFR 1.14. This collection is estimated to take 30 minutes to complete, including gathering, preparing, and submitting the completed application form to the USPTO. Time will vary depending upon the individual case. Any comments on the amount of time you require to complete this form and/or suggestions for reducing this burden, should be sent to the Chief Information Officer, U.S. Patent and Trademark Office, U.S. Department of Commerce, P.O. Box 1450, Alexandria, VA 22313-1450. DO NOT SEND FEES OR COMPLETED FORMS TO THIS ADDRESS. SEND TO: Commissioner for Patents, P.O. Box 1450, Alexandria, VA 22313-1450.

Privacy Act Statement

The **Privacy Act of 1974 (P.L. 93-579)** requires that you be given certain information in connection with your submission of the attached form related to a patent application or patent. Accordingly, pursuant to the requirements of the Act, please be advised that: (1) the general authority for the collection of this information is 35 U.S.C. 2(b)(2); (2) furnishing of the information solicited is voluntary; and (3) the principal purpose for which the information is used by the U.S. Patent and Trademark Office is to process and/or examine your submission related to a patent application or patent. If you do not furnish the requested information, the U.S. Patent and Trademark Office may not be able to process and/or examine your submission, which may result in termination of proceedings or abandonment of the application or expiration of the patent.

The information provided by you in this form will be subject to the following routine uses:

- The information on this form will be treated confidentially to the extent allowed under the Freedom of Information Act (5 U.S.C. 552) and the Privacy Act (5 U.S.C 552a). Records from this system of records may be disclosed to the Department of Justice to determine whether disclosure of these records is required by the Freedom of Information Act.
- 2. A record from this system of records may be disclosed, as a routine use, in the course of presenting evidence to a court, magistrate, or administrative tribunal, including disclosures to opposing counsel in the course of settlement negotiations.
- 3. A record in this system of records may be disclosed, as a routine use, to a Member of Congress submitting a request involving an individual, to whom the record pertains, when the individual has requested assistance from the Member with respect to the subject matter of the record.
- 4. A record in this system of records may be disclosed, as a routine use, to a contractor of the Agency having need for the information in order to perform a contract. Recipients of information shall be required to comply with the requirements of the Privacy Act of 1974, as amended, pursuant to 5 U.S.C. 552a(m).
- 5. A record related to an International Application filed under the Patent Cooperation Treaty in this system of records may be disclosed, as a routine use, to the International Bureau of the World Intellectual Property Organization, pursuant to the Patent Cooperation Treaty.
- 6. A record in this system of records may be disclosed, as a routine use, to another federal agency for purposes of National Security review (35 U.S.C. 181) and for review pursuant to the Atomic Energy Act (42 U.S.C. 218(c)).
- 7. A record from this system of records may be disclosed, as a routine use, to the Administrator, General Services, or his/her designee, during an inspection of records conducted by GSA as part of that agency's responsibility to recommend improvements in records management practices and programs, under authority of 44 U.S.C. 2904 and 2906. Such disclosure shall be made in accordance with the GSA regulations governing inspection of records for this purpose, and any other relevant (*i.e.*, GSA or Commerce) directive. Such disclosure shall not be used to make determinations about individuals.
- 8. A record from this system of records may be disclosed, as a routine use, to the public after either publication of the application pursuant to 35 U.S.C. 122(b) or issuance of a patent pursuant to 35 U.S.C. 151. Further, a record may be disclosed, subject to the limitations of 37 CFR 1.14, as a routine use, to the public if the record was filed in an application which became abandoned or in which the proceedings were terminated and which application is referenced by either a published application, an application open to public inspection or an issued patent.
- A record from this system of records may be disclosed, as a routine use, to a Federal, State, or local law enforcement agency, if the USPTO becomes aware of a violation or potential violation of law or regulation.

DECLARATION (37 CFR 1.63) FOR UTILITY OR DESIGN APPLICATION USING AN **APPLICATION DATA SHEET (37 CFR 1.76)**

Title of Invention	FLASH-DRAM HYBRID MEMORY MODULE
As the belo	w named inventor, I hereby declare that:
This declar	o: Ine attached application, or
	United States application or PCT international application number 14/489269 filed on September 17, 2014
The above-i	dentified application was made or authorized to be made by me.
I believe tha	I am the original inventor or an original joint inventor of a claimed invention in the application.
	nowledge that any willful false statement made in this declaration is punishable under 18 U.S.C. 1001 prisonment of not more than five (5) years, or both.
	WARNING:
contribute to (other than a to support a petitioners/apusPTO. Pet application (upatent. Furthreferenced in	olicant is cautioned to avoid submitting personal information in documents filed in a patent application that may identity theft. Personal information such as social security numbers, bank account numbers, or credit card numbers check or credit card authorization form PTO-2038 submitted for payment purposes) is never required by the USPTO petition or an application. If this type of personal information is included in documents submitted to the USPTO, eplicants should consider redacting such personal information from the documents before submitting them to the itioner/applicant is advised that the record of a patent application from the public after publication of the nless a non-publication request in compliance with 37 CFR 1.213(a) is made in the application) or issuance of a ermore, the record from an abandoned application may also be available to the public if the application is a published application or an issued patent (see 37 CFR 1.14). Checks and credit card authorization forms bmitted for payment purposes are not retained in the application file and therefore are not publicly available.
LEGAL NA	ME OF INVENTOR
Inventor:	effrey C. Solomon Date (Optional):
Note: An applic been previously	ation data sheet (PTO/SB/14 or equivalent), including naming the entire inventive entity, must accompany this form or must have rilled. Use an additional PTO/AIA/01 form for each additional inventor.

This collection of information is required by 35 U.S.C. 115 and 37 CFR 1.63. The information is required to obtain or retain a benefit by the public which is to file (and by the USPTO to process) an application. Confidentiality is governed by 35 U.S.C. 122 and 37 CFR 1.11 and 1.14. This collection is estimated to take 1 minute to complete, including gathering, preparing, and submitting the completed application form to the USPTO. Time will vary depending upon the individual case. Any comments on the amount of time you require to complete this form and/or suggestions for reducing this burden, should be sent to the Chief Information Officer, U.S. Patent and Trademark Office, U.S. Department of Commerce, P.O. Box 1450, Alexandria, VA 22313-1450. DO NOT SEND FEES OR COMPLETED FORMS TO THIS ADDRESS SEND TO: Commissioner for Patents, P.O. Box 1450, Alexandria, VA 22313-1450.

DECLARATION (37 CFR 1.63) FOR UTILITY OR DESIGN APPLICATION USING AN **APPLICATION DATA SHEET (37 CFR 1.76)**

Title of Invention	FLASH-DRAM HYBRID MEMORY MODULE
As the belo	w named inventor, I hereby declare that:
This decland is directed t	() be adacoed applicable or
The above-i	dentified application was made or authorized to be made by me.
I believe that	t I am the original inventor or an original joint inventor of a claimed invention in the application.
	nowledge that any willful false statement made in this declaration is punishable under 18 U.S.C. 1001 prisonment of not more than five (5) years, or both.
	WARNING:
contribute to (other than a to support a p petitioners/ap USPTO. Pet application (u patent. Furth referenced in	plicant is cautioned to avoid submitting personal information in documents filed in a patent application that may identify theft. Personal information such as social security numbers, bank account numbers, or credit card numbers check or credit card authorization form PTO-2038 submitted for payment purposes) is never required by the USPTO petition or an application. If this type of personal information is included in documents submitted to the USPTO, applicants should consider reducting such personal information from the documents before submitting them to the interpretation is advised that the record of a patent application is available to the public after publication of the interpretation in the interpretation of the interpretation in the interpretation of the interpretation in a publication of a publication may also be available to the public if the application is a published application or an issued patent (see 37 CFR 1.14). Checks and credit card, authorization forms bmitted for payment purposes are not retained in the application file and therefore are not publicly available.
LEGAL NAI	ME OF INVENTOR
Inventor: Signature:	Cott H. Milton Date (Optional): 10/17/2014 Date (Optional): 10/17/2014
Vote: An applic	ation data sheet (PTO/SB/14 or equivalent), including naming the entire inventive entity, must accompany this form or must have filed. Use an additional PTO/AIA/01 form for each additional inventor.

This collection of information is required by 35 U.S.C. 115 and 37 CFR 1.63. The information is required to obtain or retain a benefit by the public which is to file (and by the USPTO to process) an application. Confidentiality is governed by 35 U.S.C. 122 and 37 CFR 1.11 and 1.14. This collection is estimated to take 1 minute to complete, including gathering, preparing, and submitting the completed application form to the USPTO. Time will vary depending upon the individual case. Any comments on the amount of time you require to complete this form and/or suggestions for reducing this burden, should be sent to the Chief Information Officer, U.S. Patent and Trademark Office, U.S. Department of Commerce, P.O. Box 1450, Alexandria, VA 22313-1450. DO NOT SEND FEES OR COMPLETED FORMS TO THIS ADDRESS. SEND TO: Commissioner for Patents, P.O. Box 1450, Alexandria, VA 22313-1450,

Approved for use through 01/31/2014. OMB 0651-0032 U.S. Patent and Trademark Office; U.S. DEPARTMENT OF COMMERCE Under the Paperwork Reduction Act of 1995, no persons are required to respond to a collection of information unless it displays a valid OMB control number.

DECLARATION (37 CFR 1.63) FOR UTILITY OR DESIGN APPLICATION USING AN **APPLICATION DATA SHEET (37 CFR 1.76)**

Title of Invention	FLASH-DRAM HYBRID MEMORY MODULE
As the belo	w named inventor, I hereby declare that:
This declara	I I The attached application of
The above-i	dentified application was made or authorized to be made by me.
I believe tha	t I am the original inventor or an original joint inventor of a claimed invention in the application.
	nowledge that any willful false statement made in this declaration is punishable under 18 U.S.C. 1001 prisonment of not more than five (5) years, or both.
	WARNING:
contribute to (other than a to support a petitioners/ap USPTO. Pet application (u patent. Furth referenced in	plicant is cautioned to avoid submitting personal information in documents filed in a patent application that may identity theft. Personal information such as social security numbers, bank account numbers, or credit card numbers check or credit card authorization form PTO-2038 submitted for payment purposes) is never required by the USPTO petition or an application. If this type of personal information is included in documents submitted to the USPTO, oplicants should consider redacting such personal information from the documents before submitting them to the intioner/applicant is advised that the record of a patent application from the public after publication of the unless a non-publication request in compliance with 37 CFR 1.213(a) is made in the application) or issuance of a nermore, the record from an abandoned application may also be available to the public if the application is a published application or an issued patent (see 37 CFR 1.14). Checks and credit card authorization forms ubmitted for payment purposes are not retained in the application file and therefore are not publicly available.
LEGAL NA	ME OF INVENTOR
Inventor: F	Hyun Lee Date (Optional):
Note: An applic	cation data sheet (PTO/SB/14 or equivalent), including naming the entire inventive entity, must accompany this form or must have y filed. Use an additional PTO/AIA/01 form for each additional inventor.

This collection of information is required by 35 U.S.C. 115 and 37 CFR 1.63. The information is required to obtain or retain a benefit by the public which is to file (and by the USPTO to process) an application. Confidentiality is governed by 35 U.S.C. 122 and 37 CFR 1.11 and 1.14. This collection is estimated to take 1 minute to complete, including gathering, preparing, and submitting the completed application form to the USPTO. Time will vary depending upon the individual case. Any comments on the amount of time you require to complete his form and/or suggestions for reducing this burden, should be sent to the Chief Information Officer, U.S.

Patent and Trademark Office, U.S. Department of Commerce, P.O. Box 1450, Alexandria, VA 22313-1450. DO NOT SEND FEES OR COMPLETED FORMS TO THIS ADDRESS. SEND TO: Commissioner for Patents, P.O. Box 1450, Alexandria, VA 22313-1450.

Under the Paperwork Reduction Act of 1995, no persons are required to respond to a collection of information unless it displays a valid OMB control number.

DECLARATION (37 CFR 1.63) FOR UTILITY OR DESIGN APPLICATION USING AN **APPLICATION DATA SHEET (37 CFR 1.76)**

Title of Invention	FLASH-DRAM HYBRID MEMORY MODULE
As the below	w named inventor, I hereby declare that:
This declard is directed t	The suscined subjection of
The above-i	dentified application was made or authorized to be made by me.
I believe that	I am the original inventor or an original joint inventor of a claimed invention in the application.
	nowledge that any willful false statement made in this declaration is punishable under 18 U.S.C. 1001 prisonment of not more than five (5) years, or both.
	WARNING:
contribute to (other than a to support a petitioners/apetitioners/apetitioners/application (upatent. Furthreferenced in	olicant is cautioned to avoid submitting personal information in documents filed in a patent application that may identity theft. Personal information such as social security numbers, bank account numbers, or credit card numbers check or credit card authorization form PTO-2038 submitted for payment purposes) is never required by the USPTO petition or an application. If this type of personal information is included in documents submitted to the USPTO, epition or an application. If this type of personal information from the documents before submitting them to the plicants should consider redacting such personal information from the documents before submitting them to the tioner/applicant is advised that the record of a patent application is available to the public after publication of the nless a non-publication request in compliance with 37 CFR 1.213(a) is made in the application) or issuance of a ermore, the record from an abandoned application may also be available to the public if the application is a published application or an issued patent (see 37 CFR 1.14). Checks and credit card authorization forms bmitted for payment purposes are not retained in the application file and therefore are not publicly available.
LEGAL NA	ME OF INVENTOR
Inventor: U	ayesh Bhakta Date (Optional): 9-17-2014 Aayalla Chaelle
ر) Vote: An applic neen previously	ation data sheet (PTO/SB/14 or equivalent), including naming the entire inventive entity, must accompany this form or must have filled. Use an additional PTO/AIA/01 form for each additional inventor.

This collection of information is required by 35 U.S.C. 115 and 37 CFR 1.63. The information is required to obtain or retain a benefit by the public which is to file (and by the USPTO to process) an application. Confidentiality is governed by 35 U.S.C. 122 and 37 CFR 1.11 and 1.14. This collection is estimated to take 1 minute to complete, including gathering, preparing, and submitting the completed application form to the USPTO. Time will vary depending upon the individual case. Any comments on the amount of time you require to complete this form and/or suggestions for reducing this burden, should be sent to the Chief Information Officer, U.S. Patent and Trademark Office, U.S. Department of Commerce, P.O. Box 1450, Alexandria, VA 22313-1450, DO NOT SEND FEES OR COMPLETED FORMS TO THIS ADDRESS, SEND TO: Commissioner for Patents, P.O. Box 1450, Alexandria, VA 22313-1450,

Under the Paperwork Reduction Act of 1995, no persons are required to respond to a collection of information unless it displays a valid OMB control number.

DECLARATION (37 CFR 1.63) FOR UTILITY OR DESIGN APPLICATION USING AN **APPLICATION DATA SHEET (37 CFR 1.76)**

Title of Invention	FLASH-DRAM HYBRID MEMORY MODULE
As the belo	w named inventor, I hereby declare that:
This declar is directed t	
	filed on September 17, 2014
The above-i	dentified application was made or authorized to be made by me.
I believe that	I am the original inventor or an original joint inventor of a claimed invention in the application.
	nowledge that any willful false statement made in this declaration is punishable under 18 U.S.C. 1001 prisonment of not more than five (5) years, or both.
	WARNING:
contribute to (other than a to support a petitioners/apetitioners/apetitioners/application (upatent. Furthreferenced in	olicant is cautioned to avoid submitting personal information in documents filed in a patent application that may identity theft. Personal information such as social security numbers, bank account numbers, or credit card numbers check or credit card authorization form PTO-2038 submitted for payment purposes) is never required by the USPTO petition or an application. If this type of personal information is included in documents submitted to the USPTO, uplicants should consider redacting such personal information from the documents before submitting them to the itioner/applicant is advised that the record of a patent application is available to the public after publication of the nless a non-publication request in compliance with 37 CFR 1.213(a) is made in the application) or issuance of a ermore, the record from an abandoned application may also be available to the public if the application is a published application or an issued patent (see 37 CFR 1.14). Checks and credit card authorization forms bmitted for payment purposes are not retained in the application file and therefore are not publicly available.
LEGAL NA	ME OF INVENTOR
Inventor: _C	Chi-She Chen Date (Optional): Oct-17-2014
Note: An applic	ation data sheet (PTO/SB/14 or equivalent), including naming the entire inventive entity, must accompany this form or must have

This collection of information is required by 35 U.S.C. 115 and 37 CFR 1.63. The information is required to obtain or retain a benefit by the public which is to file (and by the USPTO to process) an application. Confidentiality is governed by 35 U.S.C. 122 and 37 CFR 1.11 and 1.14. This collection is estimated to take 1 minute to complete, including gathering, preparing, and submitting the completed application form to the USPTO. Time will vary depending upon the individual case. Any comments on the amount of time you require to complete his form and/or suggestions for reducing this burden, should be sent to the Chief Information Officer, U.S. Patent and Trademark Office, U.S. Department of Commerce, P.O. Box 1450, Alexandria, VA 22313-1450. DO NOT SEND FEES OR COMPLETED FORMS TO THIS ADDRESS. SEND TO: Commissioner for Patents, P.O. Box 1450, Alexandria, VA 22313-1450.

Document Description: Power of Attorney

PTO/AIA/82A (07-13)
Approved for use through 11/30/2014. OMB 0651-0051
U.S. Patent and Trademark Office; U.S. DEPARTMENT OF COMMERCE

Under the Paperwork Reduction Act of 1995, no persons are required to respond to a collection of information unless it displays a valid OMB control number.

TRANSMITTAL FOR POWER OF ATTORNEY TO ONE OR MORE REGISTERED PRACTITIONERS

NOTE: This form is to be submitted with the Power of Attorney by Applicant form (PTO/AIA/82B) to identify the application to which the Power of Attorney is directed, in accordance with 37 CFR 1.5, unless the application number and filing date are identified in the Power of Attorney by Applicant form. If neither form PTO/AIA/82A nor form PTO/AIA/82B identifies the application to which the Power of Attorney is						
	-	not be recognized in the application.				
Application Numb	er	14/489,269				
Filing Date		September 17, 2015				
First Named Inver	ntor	Hyun LEE				
Title		FLASH-DRAM HYBRID MEMORY MODULE				
Art Unit		2189				
Examiner Name		Not yet assigned				
Attorney Docket N	Number	062453-032				
SIGNATU	IRE of A	oplicant or Patent Practitioner				
Signature	/Khal	ed Shami/	Date (Optional)	April 24, 2015		
Name	Khaled S	Shami	Registration Number	38,745		
Title (if Applicant is a juristic entity)						
Applicant Name (if Applicant is a juristic entity)						
NOTE: This form must be signed in accordance with 37 CFR 1.33. See 37 CFR 1.4(d) for signature requirements and certifications. If more than one applicant, use multiple forms.						

This collection of information is required by 37 CFR 1.131, 1.32, and 1.33. The information is required to obtain or retain a benefit by the public which is to file (and by the USPTO to process) an application. Confidentiality is governed by 35 U.S.C. 122 and 37 CFR 1.11 and 1.14. This collection is estimated to take 3 minutes to complete, including gathering, preparing, and submitting the completed application form to the USPTO. Time will vary depending upon the individual case. Any comments on the amount of time you require to complete this form and/or suggestions for reducing this burden, should be sent to the Chief Information Officer, U.S. Patent and Trademark Office, U.S. Department of Commerce, P.O. Box 1450, Alexandria, VA 22313-1450. DO NOT SEND FEES OR COMPLETED FORMS TO THIS ADDRESS. **SEND TO: Commissioner for Patents, P.O. Box 1450, Alexandria, VA 22313-1450.**

IN THE UNITED STATES PATENT AND TRADEMARK OFFICE

APPLICANT: Hyun Lee SERIAL NO.: 14/489,269

FILING DATE: September 17, 2014 CONFIRMATION NO.: 1077

TITLE: Flash-Dram Hybrid Memory Module

EXAMINER: not assigned

ART UNIT: 2189

Mail Stop AMENDMENT Commissioner for Patents P.O. Box 1450 Alexandria, VA 22313-1450

PRELIMINARY AMENDMENT

Dear Sir:

Prior to the examination of the Subject Application, please amend the application as follows.

Amendments to the Claims, if any, are reflected in the Listing of Claims beginning on page 2.

Remarks begin on page 7.

In the Claims

The following Listing of Claims replaces all prior versions in the application:

LISTING OF CLAIMS

- 1. (Canceled)
- 2. (New) A memory module comprising:
- a first plurality of data signal lines forming a first data bus;
- a second plurality of data signal lines forming a second data bus;
- a third plurality of data signal lines forming a data bus;
- a data manager coupled to the data bus, the first data bus, and the second data bus, wherein the memory module is couplable to a memory controller of a host system using the data bus, a control bus, and an address bus;
- a non-volatile memory subsystem coupled to the data manager using the first data bus, the non-volatile memory subsystem operable to communicate data signals with the data manager by way of the first data bus;
- a volatile memory subsystem coupled to the data manager using the second data bus, the volatile memory subsystem operable to communicate data signals with the data manager by way of the second data bus; and
- a controller operable to receive one or more memory access commands from the memory controller of the host system by way of the control bus and the address bus, the controller operable to generate at least one of a first, second and third plurality of signals in response to the one or more memory access commands received from the memory controller of the host system, the controller operable to direct (i) operation of the non-volatile memory subsystem using the first plurality of signals, (ii) operation of the volatile memory subsystem using the second plurality of signals, and (iii) operation of the data manager using the third plurality of signals.
- 3. (New) The memory module of claim 2, wherein, in response to the first plurality of signals, data signals are communicated between the non-volatile memory subsystem and the data manager by way of the first data bus.

2

4837-8787-0752.1

- 4. (New) The memory module of claim 2, wherein, in response to the second plurality of signals, data signals are communicated between the volatile memory subsystem and the data manager by way of the second data bus.
- 5. (New) The memory module of claim 2, wherein, in response to the third plurality of signals, data signals are communicated between the data manager and at least one of (i) the memory controller of the host system by way of the data bus, (ii) the non-volatile memory subsystem by way of the first data bus, and (iii) the volatile memory subsystem by way of the second data bus.
- 6. (New) The memory module of claim 2, wherein each of the data bus, the first data bus, and the second data bus includes bi-directional data signal lines.
- 7. (New) The memory module of claim 2, wherein the data manager further comprises a data formatting subsystem operable, based on control information received from the controller, to format data to be transferred between any two or more of the memory controller of the host system, the volatile memory subsystem, and the non-volatile memory subsystem.
- 8. (New) The memory module of claim 7, wherein the data manager further comprises a data formatting subsystem operable, in response to the third plurality of signals received from the controller, to format data to be transferred between any two or more of the memory controller of the host system, the volatile memory subsystem, and the non-volatile memory subsystem.
- 9. (New) The memory module of claim 2, wherein the controller is operable to receive the one or more memory access commands from the memory controller of the host system using a protocol of the volatile memory subsystem.
- 10. (New) The memory module of claim 6, wherein the protocol of the volatile memory subsystem is a JEDEC standard double data rate (DDR) protocol.

- 11. (New) The memory module of claim 10, wherein the volatile memory subsystem includes at least one memory circuit, memory device, or memory die, and the controller communicates with the volatile memory subsystem using the protocol of the volatile memory subsystem.
- 12. (New) The memory module of claim 10, wherein the controller communicates with the non-volatile memory subsystem using a protocol of the non-volatile memory subsystem.
- 13. (New) The memory module of claim 12, wherein the protocol of the non-volatile memory subsystem is different from the protocol of the volatile memory subsystem.
- 14. (New) The memory module of claim 2, wherein the memory module is in communication with the memory controller of the host system by way of a JEDEC standard double data rate (DDR) protocol.
- 15. (New) The memory module of claim 2, wherein the controller is operable to configure a unified memory space of the memory module using at least a first portion of the volatile memory subsystem and a first portion of the non-volatile memory subsystem, the controller operable to present the unified memory space as a volatile memory space to the memory controller of the host system.
- 16. (New) The memory module of claim 15, wherein the memory controller of the host system accesses the unified memory space using a standard protocol of the volatile memory subsystem.
- 17. (New) The memory module of claim 16, wherein the standard protocol of the volatile memory subsystem is a JEDEC standard double data rate (DDR) protocol used for accessing standard DDR DRAM.
 - 18. (New) A memory module comprising:

a data manager couplable to a memory controller of a host system using a data bus, the data manager operable to communicate data signals with the memory controller of the host system by way of the data bus using a first protocol;

a non-volatile memory subsystem coupled to the data manager using a first data bus, the non-volatile memory subsystem operable to communicate data signals with the data manager by way of the first data bus using a second protocol;

a volatile memory subsystem coupled to the data manager using a second data bus, the volatile memory subsystem operable to communicate data signals with the data manager by way of the second data bus using the first protocol; and

a controller operable to receive one or more commands from the memory controller of the host system via a control bus and an address bus using the first protocol, and in response to the one or more commands from the memory controller of the host system, the controller is operable to direct (i) operation of the non-volatile memory subsystem using a first plurality of signals, (ii) operation of the volatile memory subsystem using a second plurality of signals, and (iii) operation of the data manager using a third plurality of signals,

wherein in response to any one or more of the first, second, and third plurality of signals the data manager communicates data signals with at least one of the memory controller of the host system, the volatile memory subsystem, and the non-volatile memory subsystem.

- 19. (New) The memory module of claim 18, wherein the first, second and third plurality of signals are generated by the controller in response to the one or more commands from the memory controller of the host system.
- 20. (New) The memory module of claim 18, wherein the first protocol is a JEDEC standard double data rate (DDR) protocol, and wherein the second protocol is different from the first protocol.
- 21. (New) The memory module of claim 18, wherein, based on instructions received from the controller using the third plurality of signals, the data manager is operable to control data traffic between any two or more of the memory controller, the volatile memory subsystem, and the non-volatile memory subsystem.

- 22. (New) The memory module of claim 18, wherein, in response to the third plurality of signals received from the controller, the data manager is operable to control data traffic between any two or more of the memory controller, the volatile memory subsystem, and the non-volatile memory subsystem.
- 23. (New) The memory module of claim 21, wherein the data traffic control relates to any one or more of data flow rate, data transfer size, data buffer size, data transfer bit width, formatting information, direction of data flow, and a starting time of a data transfer.
- 24. (New) The memory module of claim 18, wherein the data manager is configured as a bi-directional data transfer fabric having two or more sets of data ports coupled to any one or more of the memory controller of the host system, the volatile memory subsystem, and the non-volatile memory subsystem.
- 25. (New) The memory module of claim 24, wherein at least one set of data ports is operated by the data manager to independently or concurrently transfer data to or from one or more memory segments of the volatile or non-volatile memory subsystems.

6

4837-8787-0752.1

REMARKS

In this Amendment, claim 1 has been cancelled and claims 2-25 have been added. Entry and consideration of this Amendment are respectfully requested.

The USPTO is directed and authorized to charge all required fees, except for the Issue Fee and the Publication Fee, to Deposit Account No. 50-3557. Please also credit any overpayments to said Deposit Account.

Respectfully submitted,

Dated: _____May 15, 2015 ____/Khaled Shami/____

Khaled Shami Reg. No. 38,745

Nixon Peabody LLP P.O. Box 60610 Palo Alto, CA 94306 Tel. (650) 320-7700

Fax. (650) 320-7701

Electronic Patent Application Fee Transmittal								
Application Number:	14	489269						
Filing Date:	17-	-Sep-2014						
Title of Invention:	FL	ASH-DRAM HYBRID	MEMORY MOD	ULE				
First Named Inventor/Applicant Name:	Hyun Lee							
Filer:	Khaled Shami/Sherri Hale							
Attorney Docket Number:	06:	2453-032						
Filed as Small Entity								
Filing Fees for Utility under 35 USC 111(a)								
Description		Fee Code	Quantity	Amount	Sub-Total in USD(\$)			
Basic Filing:								
Pages:								
Claims:								
Claims in excess of 20		2202	4	40	160			
Miscellaneous-Filing:								
Petition:								
Patent-Appeals-and-Interference:								
Post-Allowance-and-Post-Issuance:								

Description	Fee Code	Quantity	Amount	Sub-Total in USD(\$)
Extension-of-Time:				
Miscellaneous:				
	Tot	al in USD	(\$)	160

Electronic Acknowledgement Receipt					
EFS ID:	22360318				
Application Number:	14489269				
International Application Number:					
Confirmation Number:	1077				
Title of Invention:	FLASH-DRAM HYBRID MEMORY MODULE				
First Named Inventor/Applicant Name:	Hyun Lee				
Customer Number:	46188				
Filer:	Khaled Shami/Sherri Hale				
Filer Authorized By:	Khaled Shami				
Attorney Docket Number:	062453-032				
Receipt Date:	15-MAY-2015				
Filing Date:	17-SEP-2014				
Time Stamp:	14:39:47				
Application Type:	Utility under 35 USC 111(a)				

Payment information:

Submitted with Payment	yes
Payment Type	Deposit Account
Payment was successfully received in RAM	\$160
RAM confirmation Number	867
Deposit Account	503557
Authorized User	SHAMI, KHALED

The Director of the USPTO is hereby authorized to charge indicated fees and credit any overpayment as follows:

Charge any Additional Fees required under 37 C.F.R. Section 1.16 (National application filing, search, and examination fees)

Charge any Additional Fees required under 37 C.F.R. Section 1.17 (Patent application and reexamination processing fees)

Charge any Additional Fees required under 37 C.F.R. Section 1.19 (Document supply fees)

Charge any Additional Fees required under 37 C.F.R. Section 1.21 (Miscellaneous fees and charges)

File Listing:

Document Number	Document Description	File Name	File Size(Bytes)/ Message Digest	Multi Part /.zip	Pages (if appl.)	
1		062453-032-Preliminary- Amendment-as-filed-	82723	yes	7	
'			f869f66e7f07efa5dfabf8bf86a1b5251aa4e3 8d	yes	,	
	Multip	oart Description/PDF files in .	zip description			
	Document Description Start					
	Preliminary Am	1	1			
	Claims	2	6			
	Applicant Arguments/Remarks	Made in an Amendment	7 7		7	
Warnings:						
Information:						
2	Fee Worksheet (SB06)	fee-info.pdf	30331	no	2	
_			23a5f2e91de629916ed01bebad19930a58e 096ef			
Warnings:						
Information:						
		Total Files Size (in bytes)	11	3054		

This Acknowledgement Receipt evidences receipt on the noted date by the USPTO of the indicated documents, characterized by the applicant, and including page counts, where applicable. It serves as evidence of receipt similar to a Post Card, as described in MPEP 503.

New Applications Under 35 U.S.C. 111

If a new application is being filed and the application includes the necessary components for a filing date (see 37 CFR 1.53(b)-(d) and MPEP 506), a Filing Receipt (37 CFR 1.54) will be issued in due course and the date shown on this Acknowledgement Receipt will establish the filing date of the application.

National Stage of an International Application under 35 U.S.C. 371

If a timely submission to enter the national stage of an international application is compliant with the conditions of 35 U.S.C. 371 and other applicable requirements a Form PCT/DO/EO/903 indicating acceptance of the application as a national stage submission under 35 U.S.C. 371 will be issued in addition to the Filing Receipt, in due course.

New International Application Filed with the USPTO as a Receiving Office

If a new international application is being filed and the international application includes the necessary components for an international filing date (see PCT Article 11 and MPEP 1810), a Notification of the International Application Number and of the International Filing Date (Form PCT/RO/105) will be issued in due course, subject to prescriptions concerning national security, and the date shown on this Acknowledgement Receipt will establish the international filing date of the application.

I ATENT AT LIGATION TEL DETERMINATION TIEGOTID						1 ''	Application or Docket Number 14/489,269				
	APPL	ICATION A			umn 2)		SMALL	ENTITY	OR	OTHEF SMALL	
	FOR		R FILED		R EXTRA	1	RATE(\$)	FEE(\$)	1	RATE(\$)	FEE(\$)
	IC FEE FR 1.16(a), (b), or (c))	N	/A		I/A		N/A	70	1	N/A	
	RCH FEE FR 1.16(k), (i), or (m))	N	/ A	١	I/A	1	N/A	300	1	N/A	
EXA	MINATION FEE FR 1.16(o), (p), or (q))	N	/A	١	I/A		N/A	360	1	N/A	
	AL CLAIMS FR 1.16(i))	24	minus 2	20 = *	4		x 40 =	160	OR		
	EPENDENT CLAIM FR 1.16(h))	S 2	minus 3	3 = *			× 210 =	0.00	1		
APPLICATION SIZE FEE (37 CFR 1.16(s)) If the specification and drawings exceed 100 sheets of paper, the application size fee due is \$310 (\$155 for small entity) for each additional 50 sheets or fraction thereof. See 35 U.S.C. 41(a)(1)(G) and 37 CFR 1.16(s).					0.00						
MUI	TIPLE DEPENDE	NT CLAIM PRE	SENT (37	CFR 1.16(j))				0.00	1		
* If t	ne difference in col	umn 1 is less th	an zero, e	enter "0" in colur	nn 2.		TOTAL	890	1	TOTAL	
	APPLIC.	(Column 1)	MEND	ED - PART I	(Column 3)	-	SMALL	ENTITY	OR	OTHEF SMALL	
ΑĻ		CLAIMS REMAINING AFTER AMENDMENT		HIGHEST NUMBER PREVIOUSLY PAID FOR	PRESENT EXTRA		RATE(\$)	ADDITIONAL FEE(\$)		RATE(\$)	ADDITIONAL FEE(\$)
ME	Total (37 CFR 1.16(i))	*	Minus	**	=		x =		OR	x =	
AMENDMENT	Independent (37 CFR 1.16(h))	*	Minus	***	=		x =		OR	x =	
AM	Application Size Fee	(37 CFR 1.16(s))			•						
	FIRST PRESENTAT	ION OF MULTIPI	E DEPEN	DENT CLAIM (37 C	FR 1.16(j))				OR		
						-	TOTAL ADD'L FEE		OR	TOTAL ADD'L FEE	
		(Column 1)		(Column 2)	(Column 3)				_		
A F		CLAIMS REMAINING AFTER AMENDMENT		HIGHEST NUMBER PREVIOUSLY PAID FOR	PRESENT EXTRA		RATE(\$)	ADDITIONAL FEE(\$)		RATE(\$)	ADDITIONAL FEE(\$)
₩ W	Total (37 CFR 1.16(i))	*	Minus	**	=		х =		OR	x =	
ENDMENT	Independent (37 CFR 1.16(h))	*	Minus	***	=		x =		OR	x =	
AME				1			1				
	FIRST PRESENTAT	ION OF MULTIPI	E DEPENI	DENT CLAIM (37 C	FR 1.16(j))				OR		
							TOTAL ADD'L FEE		OR	TOTAL ADD'L FEE	
*	* If the entry in column 1 is less than the entry in column 2, write "0" in column 3. ** If the "Highest Number Previously Paid For" IN THIS SPACE is less than 20, enter "20". *** If the "Highest Number Previously Paid For" IN THIS SPACE is less than 3, enter "3". The "Highest Number Previously Paid For" (Total or Independent) is the highest found in the appropriate box in column 1.										



United States Patent and Trademark Office

UNITED STATES DEPARTMENT OF COMMERCE United States Patent and Trademark Office Address: COMMISSIONER FOR PATENTS Palexandria, Virginia 22313-1450 www.uspto.gov

FILING or GRP ART 371(c) DATE FIL FEE REC'D ATTY.DOCKET.NO TOT CLAIMS IND CLAIMS NUMBER UNIT 14/489,269 09/17/2014 2189 960 062453-032

46188 Nixon Peabody LLP P.O. Box 60610 Palo Alto, CA 94306

CONFIRMATION NO. 1077 UPDATED FILING RECEIPT



Date Mailed: 05/20/2015

Receipt is acknowledged of this non-provisional patent application. The application will be taken up for examination in due course. Applicant will be notified as to the results of the examination. Any correspondence concerning the application must include the following identification information: the U.S. APPLICATION NUMBER, FILING DATE, NAME OF APPLICANT, and TITLE OF INVENTION. Fees transmitted by check or draft are subject to collection. Please verify the accuracy of the data presented on this receipt. If an error is noted on this Filing Receipt, please submit a written request for a Filing Receipt Correction. Please provide a copy of this Filing Receipt with the changes noted thereon. If you received a "Notice to File Missing Parts" for this application, please submit any corrections to this Filing Receipt with your reply to the Notice. When the USPTO processes the reply to the Notice, the USPTO will generate another Filing Receipt incorporating the requested corrections

Inventor(s)

Hyun Lee, Ladera Ranch, CA; Chi-She Chen, Walnut, CA; Jeffrey C. Solomon, Irvine, CA; Scott H. Milton, Irvine, CA; Jayesh Bhakta, Cerritos, CA;

Applicant(s)

Netlist, Inc., Irvine, CA;

Power of Attorney: The patent practitioners associated with Customer Number 46188

Domestic Priority data as claimed by applicant

This application is a CON of 13/559.476 07/26/2012 PAT 8874831 which claims benefit of 61/512.871 07/28/2011 and is a CIP of 12/240,916 09/29/2008 PAT 8301833 which is a CON of 12/131,873 06/02/2008 ABN which claims benefit of 60/941,586 06/01/2007

Foreign Applications for which priority is claimed (You may be eligible to benefit from the Patent Prosecution **Highway** program at the USPTO. Please see http://www.uspto.gov for more information.) - None. Foreign application information must be provided in an Application Data Sheet in order to constitute a claim to foreign priority. See 37 CFR 1.55 and 1.76.

Permission to Access - A proper Authorization to Permit Access to Application by Participating Offices (PTO/SB/39 or its equivalent) has been received by the USPTO.

page 1 of 3

If Required, Foreign Filing License Granted: 09/23/2014

The country code and number of your priority application, to be used for filing abroad under the Paris Convention, is **US 14/489.269**

Projected Publication Date: 08/27/2015

Non-Publication Request: No
Early Publication Request: No
** SMALL ENTITY **

Title

FLASH-DRAM HYBRID MEMORY MODULE

Preliminary Class

711

Statement under 37 CFR 1.55 or 1.78 for AIA (First Inventor to File) Transition Applications: No

PROTECTING YOUR INVENTION OUTSIDE THE UNITED STATES

Since the rights granted by a U.S. patent extend only throughout the territory of the United States and have no effect in a foreign country, an inventor who wishes patent protection in another country must apply for a patent in a specific country or in regional patent offices. Applicants may wish to consider the filing of an international application under the Patent Cooperation Treaty (PCT). An international (PCT) application generally has the same effect as a regular national patent application in each PCT-member country. The PCT process **simplifies** the filing of patent applications on the same invention in member countries, but **does not result** in a grant of "an international patent" and does not eliminate the need of applicants to file additional documents and fees in countries where patent protection is desired.

Almost every country has its own patent law, and a person desiring a patent in a particular country must make an application for patent in that country in accordance with its particular laws. Since the laws of many countries differ in various respects from the patent law of the United States, applicants are advised to seek guidance from specific foreign countries to ensure that patent rights are not lost prematurely.

Applicants also are advised that in the case of inventions made in the United States, the Director of the USPTO must issue a license before applicants can apply for a patent in a foreign country. The filing of a U.S. patent application serves as a request for a foreign filing license. The application's filing receipt contains further information and guidance as to the status of applicant's license for foreign filing.

Applicants may wish to consult the USPTO booklet, "General Information Concerning Patents" (specifically, the section entitled "Treaties and Foreign Patents") for more information on timeframes and deadlines for filing foreign patent applications. The guide is available either by contacting the USPTO Contact Center at 800-786-9199, or it can be viewed on the USPTO website at http://www.uspto.gov/web/offices/pac/doc/general/index.html.

For information on preventing theft of your intellectual property (patents, trademarks and copyrights), you may wish to consult the U.S. Government website, http://www.stopfakes.gov. Part of a Department of Commerce initiative, this website includes self-help "toolkits" giving innovators guidance on how to protect intellectual property in specific countries such as China, Korea and Mexico. For questions regarding patent enforcement issues, applicants may call the U.S. Government hotline at 1-866-999-HALT (1-866-999-4258).

page 2 of 3

LICENSE FOR FOREIGN FILING UNDER

Title 35, United States Code, Section 184

Title 37, Code of Federal Regulations, 5.11 & 5.15

GRANTED

The applicant has been granted a license under 35 U.S.C. 184, if the phrase "IF REQUIRED, FOREIGN FILING LICENSE GRANTED" followed by a date appears on this form. Such licenses are issued in all applications where the conditions for issuance of a license have been met, regardless of whether or not a license may be required as set forth in 37 CFR 5.15. The scope and limitations of this license are set forth in 37 CFR 5.15(a) unless an earlier license has been issued under 37 CFR 5.15(b). The license is subject to revocation upon written notification. The date indicated is the effective date of the license, unless an earlier license of similar scope has been granted under 37 CFR 5.13 or 5.14.

This license is to be retained by the licensee and may be used at any time on or after the effective date thereof unless it is revoked. This license is automatically transferred to any related applications(s) filed under 37 CFR 1.53(d). This license is not retroactive.

The grant of a license does not in any way lessen the responsibility of a licensee for the security of the subject matter as imposed by any Government contract or the provisions of existing laws relating to espionage and the national security or the export of technical data. Licensees should apprise themselves of current regulations especially with respect to certain countries, of other agencies, particularly the Office of Defense Trade Controls, Department of State (with respect to Arms, Munitions and Implements of War (22 CFR 121-128)); the Bureau of Industry and Security, Department of Commerce (15 CFR parts 730-774); the Office of Foreign AssetsControl, Department of Treasury (31 CFR Parts 500+) and the Department of Energy.

NOT GRANTED

No license under 35 U.S.C. 184 has been granted at this time, if the phrase "IF REQUIRED, FOREIGN FILING LICENSE GRANTED" DOES NOT appear on this form. Applicant may still petition for a license under 37 CFR 5.12, if a license is desired before the expiration of 6 months from the filing date of the application. If 6 months has lapsed from the filing date of this application and the licensee has not received any indication of a secrecy order under 35 U.S.C. 181, the licensee may foreign file the application pursuant to 37 CFR 5.15(b).

SelectUSA

The United States represents the largest, most dynamic marketplace in the world and is an unparalleled location for business investment, innovation, and commercialization of new technologies. The U.S. offers tremendous resources and advantages for those who invest and manufacture goods here. Through SelectUSA, our nation works to promote and facilitate business investment. SelectUSA provides information assistance to the international investor community; serves as an ombudsman for existing and potential investors; advocates on behalf of U.S. cities, states, and regions competing for global investment; and counsels U.S. economic development organizations on investment attraction best practices. To learn more about why the United States is the best country in the world to develop technology, manufacture products, deliver services, and grow your business, visit http://www.SelectUSA.gov or call +1-202-482-6800.



46188

United States Patent and Trademark Office

UNITED STATES DEPARTMENT OF COMMERCE UNITED STATES DEPARTMENT OF A COMMUNICATION OF A COMMUNICATION OF PATENTS PARENTS PARE

APPLICATION NUMBER 14/489,269

Nixon Peabody LLP

P.O. Box 60610 Palo Alto, CA 94306 FILING OR 371(C) DATE 09/17/2014

FIRST NAMED APPLICANT Hyun Lee

ATTY. DOCKET NO./TITLE 062453-032 **CONFIRMATION NO. 1077**

POA ACCEPTANCE LETTER

Date Mailed: 05/20/2015

NOTICE OF ACCEPTANCE OF POWER OF ATTORNEY

This is in response to the Power of Attorney filed 04/24/2015.

The Power of Attorney in this application is accepted. Correspondence in this application will be mailed to the above address as provided by 37 CFR 1.33.

> Questions about the contents of this notice and the requirements it sets forth should be directed to the Office of Data Management, Application Assistance Unit, at (571) 272-4000 or (571) 272-4200 or 1-888-786-0101.

/ylueng/		

UNITED STATES DEPARTMENT OF COMMERCE United States Patent and Trademark Office Address: COMMISSIONER FOR PATENTS P.O. Box 1450 Alexandria, Virginia 22313-1450 www.uspto.gov

NOTICE OF ALLOWANCE AND FEE(S) DUE

46188 7590 Nixon Peabody LLP P.O. Box 60610 Palo Alto, CA 94306 07/08/2015

EXAMINER

ELMORE, STEPHEN C

ART UNIT

PAPER NUMBER

2138

DATE MAILED: 07/08/2015

APPLICATION NO.	FILING DATE	FIRST NAMED INVENTOR	ATTORNEY DOCKET NO.	CONFIRMATION NO.
14/489,269	09/17/2014	Hyun Lee	062453-032	1077

TITLE OF INVENTION: FLASH-DRAM HYBRID MEMORY MODULE

APPLN. TYPE	ENTITY STATUS	ISSUE FEE DUE	PUBLICATION FEE DUE	PREV. PAID ISSUE FEE	TOTAL FEE(S) DUE	DATE DUE
nonprovisional	SMALL	\$480	\$0	\$0	\$480	10/08/2015

THE APPLICATION IDENTIFIED ABOVE HAS BEEN EXAMINED AND IS ALLOWED FOR ISSUANCE AS A PATENT. PROSECUTION ON THE MERITS IS CLOSED. THIS NOTICE OF ALLOWANCE IS NOT A GRANT OF PATENT RIGHTS. THIS APPLICATION IS SUBJECT TO WITHDRAWAL FROM ISSUE AT THE INITIATIVE OF THE OFFICE OR UPON PETITION BY THE APPLICANT. SEE 37 CFR 1.313 AND MPEP 1308.

THE ISSUE FEE AND PUBLICATION FEE (IF REQUIRED) MUST BE PAID WITHIN THREE MONTHS FROM THE MAILING DATE OF THIS NOTICE OR THIS APPLICATION SHALL BE REGARDED AS ABANDONED. THIS STATUTORY PERIOD CANNOT BE EXTENDED. SEE 35 U.S.C. 151. THE ISSUE FEE DUE INDICATED ABOVE DOES NOT REFLECT A CREDIT FOR ANY PREVIOUSLY PAID ISSUE FEE IN THIS APPLICATION. IF AN ISSUE FEE HAS PREVIOUSLY BEEN PAID IN THIS APPLICATION (AS SHOWN ABOVE), THE RETURN OF PART B OF THIS FORM WILL BE CONSIDERED A REQUEST TO REAPPLY THE PREVIOUSLY PAID ISSUE FEE TOWARD THE ISSUE FEE NOW DUE.

HOW TO REPLY TO THIS NOTICE:

I. Review the ENTITY STATUS shown above. If the ENTITY STATUS is shown as SMALL or MICRO, verify whether entitlement to that entity status still applies.

If the ENTITY STATUS is the same as shown above, pay the TOTAL FEE(S) DUE shown above.

If the ENTITY STATUS is changed from that shown above, on PART B - FEE(S) TRANSMITTAL, complete section number 5 titled "Change in Entity Status (from status indicated above)".

For purposes of this notice, small entity fees are 1/2 the amount of undiscounted fees, and micro entity fees are 1/2 the amount of small entity fees.

II. PART B - FEE(S) TRANSMITTAL, or its equivalent, must be completed and returned to the United States Patent and Trademark Office (USPTO) with your ISSUE FEE and PUBLICATION FEE (if required). If you are charging the fee(s) to your deposit account, section "4b" of Part B - Fee(s) Transmittal should be completed and an extra copy of the form should be submitted. If an equivalent of Part B is filed, a request to reapply a previously paid issue fee must be clearly made, and delays in processing may occur due to the difficulty in recognizing the paper as an equivalent of Part B.

III. All communications regarding this application must give the application number. Please direct all communications prior to issuance to Mail Stop ISSUE FEE unless advised to the contrary.

IMPORTANT REMINDER: Utility patents issuing on applications filed on or after Dec. 12, 1980 may require payment of maintenance fees. It is patentee's responsibility to ensure timely payment of maintenance fees when due.

Page 1 of 3

PART B - FEE(S) TRANSMITTAL

Complete and send this form, together with applicable fee(s), to: Mail Mail Stop ISSUE FEE

Mail Stop ISSUE FEE Commissioner for Patents P.O. Box 1450 Alexandria, Virginia 22313-1450 (571) 273 2885

or <u>Fax</u> (571)-273-2885

INSTRUCTIONS: This form should be used for transmitting the ISSUE FEE and PUBLICATION FEE (if required). Blocks 1 through 5 should be completed where appropriate. All further correspondence including the Patent, advance orders and notification of maintenance fees will be mailed to the current correspondence address as indicated unless corrected below or directed otherwise in Block 1, by (a) specifying a new correspondence address; and/or (b) indicating a separate "FEE ADDRESS" for maintenance fee notifications.

Note: A certificate of mailing can only be used for domestic mailings of the Fee(s) Transmittal. This certificate cannot be used for any other accompanying papers. Each additional paper, such as an assignment or formal drawing, must have its own certificate of mailing or transmission. CURRENT CORRESPONDENCE ADDRESS (Note: Use Block 1 for any change of address) Certificate of Mailing or Transmission 46188 7590 07/08/2015 I hereby certify that this Fee(s) Transmittal is being deposited with the United States Postal Service with sufficient postage for first class mail in an envelope addressed to the Mail Stop ISSUE FEE address above, or being facsimile transmitted to the USPTO (571) 273-2885, on the date indicated below. Nixon Peabody LLP P.O. Box 60610 Palo Alto, CA 94306 (Depositor's name (Signature FIRST NAMED INVENTOR APPLICATION NO. FILING DATE ATTORNEY DOCKET NO. CONFIRMATION NO 14/489,269 09/17/2014 062453-032 1077 Hyun Lee TITLE OF INVENTION: FLASH-DRAM HYBRID MEMORY MODULE APPLN. TYPE ENTITY STATUS ISSUE FEE DUE PUBLICATION FEE DUE PREV. PAID ISSUE FEE TOTAL FEE(S) DUE DATE DUE 10/08/2015 nonprovisional SMALL. \$480 \$0 \$0 \$480 EXAMINER CLASS-SUBCLASS ART UNIT ELMORE, STEPHEN C 711-103000 1. Change of correspondence address or indication of "Fee Address" (37 CFR 1.363). 2. For printing on the patent front page, list (1) The names of up to 3 registered patent attorneys ☐ Change of correspondence address (or Change of Correspondence Address form PTO/SB/122) attached. or agents OR, alternatively, (2) The name of a single firm (having as a member a registered attorney or agent) and the names of up to 2 registered patent attorneys or agents. If no name is listed, no name will be printed. Tee Address" indication (or "Fee Address" Indication form PTO/SB/47; Rev 03-02 or more recent) attached. Use of a Customer Number is required. 3. ASSIGNEE NAME AND RESIDENCE DATA TO BE PRINTED ON THE PATENT (print or type) PLEASE NOTE: Unless an assignee is identified below, no assignee data will appear on the patent. If an assignee is identified below, the document has been filed for recordation as set forth in 37 CFR 3.11. Completion of this form is NOT a substitute for filing an assignment. (A) NAME OF ASSIGNEE (B) RESIDENCE: (CITY and STATE OR COUNTRY) Please check the appropriate assignee category or categories (will not be printed on the patent): 🗖 Individual 📮 Corporation or other private group entity 📮 Government 4a. The following fee(s) are submitted: 4b. Payment of Fee(s): (Please first reapply any previously paid issue fee shown above) ☐ Issue Fee A check is enclosed. ☐ Publication Fee (No small entity discount permitted) Payment by credit card. Form PTO-2038 is attached. The director is hereby authorized to charge the required fee(s), any deficiency, or credits any Advance Order - # of Copies _ overpayment, to Deposit Account Number (enclose an extra copy of this form). 5. Change in Entity Status (from status indicated above) NOTE: Absent a valid certification of Micro Entity Status (see forms PTO/SB/15A and 15B), issue fee payment in the micro entity amount will not be accepted at the risk of application abandonment. ☐ Applicant certifying micro entity status. See 37 CFR 1.29 ☐ Applicant asserting small entity status. See 37 CFR 1.27 <u>NOTE:</u> If the application was previously under micro entity status, checking this box will be taken to be a notification of loss of entitlement to micro entity status. Applicant changing to regular undiscounted fee status. <u>NOTE:</u> Checking this box will be taken to be a notification of loss of entitlement to small or micro entity status, as applicable. NOTE: This form must be signed in accordance with 37 CFR 1.31 and 1.33. See 37 CFR 1.4 for signature requirements and certifications.

Page 2 of 3

Date

Registration No.

PTOL-85 Part B (10-13) Approved for use through 10/31/2013.

Authorized Signature

Typed or printed name

OMB 0651-0033

U.S. Patent and Trademark Office; U.S. DEPARTMENT OF COMMERCE



UNITED STATES PATENT AND TRADEMARK OFFICE

UNITED STATES DEPARTMENT OF COMMERCE United States Patent and Trademark Office Address: COMMISSIONER FOR PATENTS P.O. Box 1450 Alexandria, Virginia 22313-1450 www.uspto.gov

APPLICATION NO.	FILING DATE	FIRST NAMED INVENTOR	ATTORNEY DOCKET NO.	CONFIRMATION NO.	
14/489,269	09/17/2014	09/17/2014 Hyun Lee		1077	
46188 75	90 07/08/2015		EXAM	INER	
Nixon Peabody L	LP		ELMORE, STEPHEN C		
P.O. Box 60610 Palo Alto, CA 9430	06		ART UNIT	PAPER NUMBER	
			2138		
			DATE MAILED: 07/08/201	5	

Determination of Patent Term Adjustment under 35 U.S.C. 154 (b)

(Applications filed on or after May 29, 2000)

The Office has discontinued providing a Patent Term Adjustment (PTA) calculation with the Notice of Allowance.

Section 1(h)(2) of the AIA Technical Corrections Act amended 35 U.S.C. 154(b)(3)(B)(i) to eliminate the requirement that the Office provide a patent term adjustment determination with the notice of allowance. See Revisions to Patent Term Adjustment, 78 Fed. Reg. 19416, 19417 (Apr. 1, 2013). Therefore, the Office is no longer providing an initial patent term adjustment determination with the notice of allowance. The Office will continue to provide a patent term adjustment determination with the Issue Notification Letter that is mailed to applicant approximately three weeks prior to the issue date of the patent, and will include the patent term adjustment on the patent. Any request for reconsideration of the patent term adjustment determination (or reinstatement of patent term adjustment) should follow the process outlined in 37 CFR 1.705.

Any questions regarding the Patent Term Extension or Adjustment determination should be directed to the Office of Patent Legal Administration at (571)-272-7702. Questions relating to issue and publication fee payments should be directed to the Customer Service Center of the Office of Patent Publication at 1-(888)-786-0101 or (571)-272-4200.

OMB Clearance and PRA Burden Statement for PTOL-85 Part B

The Paperwork Reduction Act (PRA) of 1995 requires Federal agencies to obtain Office of Management and Budget approval before requesting most types of information from the public. When OMB approves an agency request to collect information from the public, OMB (i) provides a valid OMB Control Number and expiration date for the agency to display on the instrument that will be used to collect the information and (ii) requires the agency to inform the public about the OMB Control Number's legal significance in accordance with 5 CFR 1320.5(b).

The information collected by PTOL-85 Part B is required by 37 CFR 1.311. The information is required to obtain or retain a benefit by the public which is to file (and by the USPTO to process) an application. Confidentiality is governed by 35 U.S.C. 122 and 37 CFR 1.14. This collection is estimated to take 12 minutes to complete, including gathering, preparing, and submitting the completed application form to the USPTO. Time will vary depending upon the individual case. Any comments on the amount of time you require to complete this form and/or suggestions for reducing this burden, should be sent to the Chief Information Officer, U.S. Patent and Trademark Office, U.S. Department of Commerce, P.O. Box 1450, Alexandria, Virginia 22313-1450. DO NOT SEND FEES OR COMPLETED FORMS TO THIS ADDRESS. SEND TO: Commissioner for Patents, P.O. Box 1450, Alexandria, Virginia 22313-1450. Under the Paperwork Reduction Act of 1995, no persons are required to respond to a collection of information unless it displays a valid OMB control number.

Privacy Act Statement

The Privacy Act of 1974 (P.L. 93-579) requires that you be given certain information in connection with your submission of the attached form related to a patent application or patent. Accordingly, pursuant to the requirements of the Act, please be advised that: (1) the general authority for the collection of this information is 35 U.S.C. 2(b)(2); (2) furnishing of the information solicited is voluntary; and (3) the principal purpose for which the information is used by the U.S. Patent and Trademark Office is to process and/or examine your submission related to a patent application or patent. If you do not furnish the requested information, the U.S. Patent and Trademark Office may not be able to process and/or examine your submission, which may result in termination of proceedings or abandonment of the application or expiration of the patent.

The information provided by you in this form will be subject to the following routine uses:

- 1. The information on this form will be treated confidentially to the extent allowed under the Freedom of Information Act (5 U.S.C. 552) and the Privacy Act (5 U.S.C 552a). Records from this system of records may be disclosed to the Department of Justice to determine whether disclosure of these records is required by the Freedom of Information Act.
- A record from this system of records may be disclosed, as a routine use, in the course of presenting evidence to a court, magistrate, or administrative tribunal, including disclosures to opposing counsel in the course of settlement negotiations.
- 3. A record in this system of records may be disclosed, as a routine use, to a Member of Congress submitting a request involving an individual, to whom the record pertains, when the individual has requested assistance from the Member with respect to the subject matter of the record.
- 4. A record in this system of records may be disclosed, as a routine use, to a contractor of the Agency having need for the information in order to perform a contract. Recipients of information shall be required to comply with the requirements of the Privacy Act of 1974, as amended, pursuant to 5 U.S.C. 552a(m).
- A record related to an International Application filed under the Patent Cooperation Treaty in this system of records may be disclosed, as a routine use, to the International Bureau of the World Intellectual Property Organization, pursuant to the Patent Cooperation Treaty.
- 6. A record in this system of records may be disclosed, as a routine use, to another federal agency for purposes of National Security review (35 U.S.C. 181) and for review pursuant to the Atomic Energy Act (42 U.S.C. 218(c)).
- 7. A record from this system of records may be disclosed, as a routine use, to the Administrator, General Services, or his/her designee, during an inspection of records conducted by GSA as part of that agency's responsibility to recommend improvements in records management practices and programs, under authority of 44 U.S.C. 2904 and 2906. Such disclosure shall be made in accordance with the GSA regulations governing inspection of records for this purpose, and any other relevant (i.e., GSA or Commerce) directive. Such disclosure shall not be used to make determinations about individuals.
- 8. A record from this system of records may be disclosed, as a routine use, to the public after either publication of the application pursuant to 35 U.S.C. 122(b) or issuance of a patent pursuant to 35 U.S.C. 151. Further, a record may be disclosed, subject to the limitations of 37 CFR 1.14, as a routine use, to the public if the record was filed in an application which became abandoned or in which the proceedings were terminated and which application is referenced by either a published application, an application open to public inspection or an issued patent.
- 9. A record from this system of records may be disclosed, as a routine use, to a Federal, State, or local law enforcement agency, if the USPTO becomes aware of a violation or potential violation of law or regulation.

	Application No.	Applicant(: LEE ET AL	
Notice of Allowability	Examiner	Art Unit	AIA (First Inventor to
Notice of Allowability	STEPHEN ELMORE	2138	File) Status
			No
The MAILING DATE of this communication appear All claims being allowable, PROSECUTION ON THE MERITS IS (herewith (or previously mailed), a Notice of Allowance (PTOL-85) NOTICE OF ALLOWABILITY IS NOT A GRANT OF PATENT RIGOT (of the Office or upon petition by the applicant. See 37 CFR 1.313	OR REMAINS) CLOSED in this or other appropriate communica GHTS. This application is subjection	s application. If no ation will be mailed	ot included d in due course. THIS
1. A This communication is responsive to the Continuation Application	ation filed 9/17/2014 .		
A declaration(s)/affidavit(s) under 37 CFR 1.130(b) was/	were filed on		
2. \square An election was made by the applicant in response to a restrequirement and election have been incorporated into this ac		ing the interview o	n; the restriction
3. The allowed claim(s) is/are <u>2-25</u> . As a result of the allowed c Highway program at a participating intellectual property offic http://www.uspto.gov/patents/init_events/pph/index.jsp or set	e for the corresponding applica	tion. For more info	
4. \square Acknowledgment is made of a claim for foreign priority under	35 U.S.C. § 119(a)-(d) or (f).		
Certified copies:			
a) ☐ All b) ☐ Some *c) ☐ None of the:			
 Certified copies of the priority documents have 	been received.		
2. Certified copies of the priority documents have	• •		
Copies of the certified copies of the priority doc	uments have been received in	this national stage	application from the
International Bureau (PCT Rule 17.2(a)).			
* Certified copies not received:			
Applicant has THREE MONTHS FROM THE "MAILING DATE" on noted below. Failure to timely comply will result in ABANDONMI THIS THREE-MONTH PERIOD IS NOT EXTENDABLE.		eply complying wit	h the requirements
5. CORRECTED DRAWINGS (as "replacement sheets") must	be submitted.		
including changes required by the attached Examiner's Paper No./Mail Date	Amendment / Comment or in t	he Office action of	
Identifying indicia such as the application number (see 37 CFR 1.4 each sheet. Replacement sheet(s) should be labeled as such in the			(not the back) of
 DEPOSIT OF and/or INFORMATION about the deposit of BI attached Examiner's comment regarding REQUIREMENT FO 			the
Attachment(s)			
1. ☑ Notice of References Cited (PTO-892)	5. 🛛 Examiner's Am		
 Information Disclosure Statements (PTO/SB/08), Paper No./Mail Date 	6. 🛛 Examiner's Sta	itement of Reason	s for Allowance
3. Examiner's Comment Regarding Requirement for Deposit	7. 🔲 Other		
of Biological Material 4. ☐ Interview Summary (PTO-413), Paper No./Mail Date			
/STEPHEN ELMORE/			
Primary Examiner, Art Unit 2138			
	ı		

Notice of Allowability

U.S. Patent and Trademark Office PTOL-37 (Rev. 08-13)

Samsung Electronics Co., Ltd. Ex. 1010, p. 107

Part of Paper No./Mail Date 20150628

Application/Control Number: 14/489,269 Page 2

Art Unit: 2138

The present application is being examined under the pre-AIA first to invent provisions.

EXAMINER'S COMMENT and AMENDMENT, and REASONS FOR ALLOWANCE **Priority**

Applicant claims Domestic Benefit to the following parent patent applications based upon the following continuity claim dependencies:

- Continuation of prior application 13/559,476 filed 7/26/2012; a.
- b. Non-provisional 61/512,871 filed 7/28/2011;
- Continuation-in-part of 12/240,916 filed 6/2/2008; c.
- d. Continuation-in-part of 12/131,873 filed June 2, 2008;
- e. Non-provisional 60/941,586 filed 6/1/2007.

Applicant's claim for the benefit of a prior-filed application under 35 U.S.C. 119(e) or under 35 U.S.C. 120, 121, 365(c), or 386(c) is acknowledged. However, Applicant has not complied with one or more conditions for receiving the benefit of an earlier filing date under 35 U.S.C. 120 as follows:

The later-filed application must be an application for a patent for an invention which is also disclosed in the prior application (the parent or original non-provisional application or provisional application). The disclosure of the invention in the parent application and in the laterfiled application must be sufficient to comply with the requirements of 35 U.S.C. 112(a) or the first paragraph of pre-AIA 35 U.S.C. 112, except for the best mode requirement. See Transco Products, Inc. v. Performance Contracting, Inc., 38 F.3d 551, 32 USPO2d 1077 (Fed. Cir. 1994).

The disclosures of the prior-filed applications, (c)-(e), i.e., Continuation-in-part of 12/240,916, Continuation-in-part of 12/131,873, and Non-provisional 60/941,586, fail to provide adequate support or enablement in the manner provided by 35 U.S.C. 112(a) or pre-AIA 35 U.S.C. 112, first paragraph for one or more claims of this application.

Application/Control Number: 14/489,269

Art Unit: 2138

Specifically, Claims 1-25 of the present application recite the claimed feature "data manager" which lacks proper antecedent basis or clear support under 35 U.S.C. 112(a) or pre-AIA 35 U.S.C. 112, first paragraph in the above identified parent applications (c)-(e).

The effective priority date that the present claims are entitled to therefore becomes 7/28/2011 based upon the earliest priority claim to Non-provisional 61/512,871.

EXAMINER'S AMENDMENT

An examiner's amendment to the record appears below. Should the changes and/or additions be unacceptable to applicant, an amendment may be filed as provided by 37 CFR 1.312. To ensure consideration of such an amendment, it MUST be submitted no later than the payment of the issue fee.

The application has been amended as follows to update the current status of the parent applications identified in the Specification:

IN THE SPECIFICATION

```
At page 1, paragraph [0001], line 2, after "July 26, 2012," insert

-- now U.S. Patent 8,874,831, --;

At page 1, paragraph [0001], line 2, replace "titled," with -- titled, --;

At page 1, paragraph [0001], line 4, after "September 29, 2008" insert

-- now U.S. Patent 8,301,833, --;

At page 1, paragraph [0001], line 5, after "June 2, 2008," insert

-- now abandoned, --.
```

Page 3

Application/Control Number: 14/489,269 Page 4

Art Unit: 2138

REASONS FOR ALLOWANCE

The following is an examiner's statement of reasons for allowance:

In independent claims 2 and 18 the following features taken **in combination with** the remaining limitations of the independent claim are not found in and/or are not obvious in view of the closest prior art of record, <u>Song et al.</u>, U.S. Patent 8,102,614, giving the feature "data manager" the scope of meaning disclosed in the specification, page 26, paragraph [0088], which identifies the feature "data manager" additionally as element **DMgr 504**,

Claim 2,

"a data manager coupled to the data bus, the first data bus, and the second data bus, wherein the memory module is couplable to a memory controller of a host system using the data bus, a control bus, and an address bus; a non-volatile memory subsystem coupled to the data manager using the first data bus, the non-volatile memory subsystem operable to communicate data signals with the data manager by way of the first data bus; a volatile memory subsystem coupled to the data manager using the second data bus, the volatile memory subsystem operable to communicate data signals with the data manager by way of the second data bus" and "a controller operable to receive one or more memory access commands from the memory controller of the host system by way of the control bus and the address bus, the controller operable to generate at least one of a first, second and third plurality of signals in response to the one or more memory access commands received from the memory controller of the host system, the controller operable to direct (i) operation of the non-volatile memory subsystem using the first plurality of signals, (ii) operation of the volatile memory subsystem using the

Application/Control Number: 14/489,269 Page 5

Art Unit: 2138

second plurality of signals, and (iii) operation of the data manager using the third plurality of signals";

Claim 18,

"a data manager couplable to a memory controller of a host system using a data bus" and "a non-volatile memory subsystem coupled to the data manager using a first data bus, the non-volatile memory subsystem operable to communicate data signals with the data manager by way of the first data bus using a second protocol; a volatile memory subsystem coupled to the data manager using a second data bus, the volatile memory subsystem operable to communicate data signals with the data manager by way of the second data bus using the first protocol; and a controller operable to receive one or more commands from the memory controller of the host system via a control bus and an address bus using the first protocol, and in response to the one or more commands from the memory controller of the host system, the controller is operable to direct (i) operation of the non-volatile memory subsystem using a first plurality of signals, (ii) operation of the data manager using a third plurality of signals, wherein in response to any one or more of the first, second, and third plurality of signals the data manager communicates data signals with at least one of the memory controller of the host system, the volatile memory subsystem, and the non-volatile memory subsystem".

Any comments considered necessary by applicant must be submitted no later than the payment of the issue fee and, to avoid processing delays, should preferably accompany the issue fee. Such submissions should be clearly labeled "Comments on Statement of Reasons for Allowance."

Application/Control Number: 14/489,269 Page 6

Art Unit: 2138

Any inquiry concerning this communication or earlier communications from the examiner should be directed to STEPHEN ELMORE whose telephone number is (571)272-4436. The examiner can normally be reached on Mon-Fri from 9:30-5:00.

If attempts to reach the examiner by telephone are unsuccessful, the examiner's supervisor, Mano Padmanabhan can be reached on (571) 272-4210. The fax phone number for the organization where this application or proceeding is assigned is 571-273-8300.

Information regarding the status of an application may be obtained from the Patent Application Information Retrieval (PAIR) system. Status information for published applications may be obtained from either Private PAIR or Public PAIR. Status information for unpublished applications is available through Private PAIR only. For more information about the PAIR system, see http://pair-direct.uspto.gov. Should you have questions on access to the Private PAIR system, contact the Electronic Business Center (EBC) at 866-217-9197 (toll-free). If you would like assistance from a USPTO Customer Service Representative or access to the automated information system, call 800-786-9199 (IN USA OR CANADA) or 571-272-1000.

/STEPHEN ELMORE/ Primary Examiner, Art Unit 2138

June 28, 2015

Applicant(s)/Patent Under Reexamination Application/Control No. 14/489,269 LEE ET AL. Notice of References Cited Art Unit Examiner Page 1 of 7 STEPHEN ELMORE 2138 U.S. PATENT DOCUMENTS

*		Document Number Country Code-Number-Kind Code	Date MM-YYYY	Name	Classification
*	Α	US-2,043,099 A	06-1936	HANNA WILLIAM M	361/62
*	В	US-3,562,555 A	02-1971	Ahrons, Richard W.	365/229
*	С	US-3,916,390 A	10-1975	Chang et al.	365/183
*	D	US-4,234,920 A	11-1980	Van Ness et al.	714/22
*	Е	US-4,420,821 A	12-1983	Hoffman, Charles R.	365/185.08
*	F	US-4,449,205 A	05-1984	Hoffman, Charles R.	365/185.08
*	G	US-4,965,828 A	10-1990	Ergott et al.	713/193
*	Н	US-5,430,742 A	07-1995	Jeddeloh et al.	714/764
*	I	US-5,519,663 A	05-1996	Harper et al.	365/229
*	J	US-5,519,831 A	05-1996	Holzhammer, Gerald S.	714/22
*	K	US-5,563,839 A	10-1996	Herdt et al.	365/227
*	L	US-5,577,213 A	11-1996	Avery et al.	710/100
*	М	US-5,619,644 A	04-1997	Crockett et al.	714/45

FOREIGN PATENT DOCUMENTS

*		Document Number Country Code-Number-Kind Code	Date MM-YYYY	Country	Name	Classification
	N					
	0					
	Р					
	Q					
	R					
	s					
	Т					

NON-PATENT DOCUMENTS

*		Include as applicable: Author, Title Date, Publisher, Edition or Volume, Pertinent Pages)
	U	
	٧	
	w	
	х	

*A copy of this reference is not being furnished with this Office action. (See MPEP § 707.05(a).) Dates in MM-YYYY format are publication dates. Classifications may be US or foreign.

U.S. Patent and Trademark Office PTO-892 (Rev. 01-2001)

Notice of References Cited

Notice of References Cited Application/Control No. 14/489,269 Examiner STEPHEN ELMORE Applicant(s)/Patent Under Reexamination LEE ET AL. Page 2 of 7

U.S. PATENT DOCUMENTS

*		Document Number Country Code-Number-Kind Code	Date MM-YYYY	Name	Classification
*	Α	US-5,675,725 A	10-1997	Malcolm, Peter B.	714/6.12
*	В	US-5,870,350 A	02-1999	Bertin et al.	365/233.11
*	O	US-5,874,995 A	02-1999	Naimpally et al.	375/240.25
*	D	US-5,890,192 A	03-1999	Lee et al.	711/103
*	Е	US-5,953,215 A	09-1999	Karabatsos, Chris	361/767
*	F	US-6,023,421 A	02-2000	Clinton et al.	365/63
*	G	US-6,112,310 A	08-2000	Jun et al.	713/501
*	Н	US-6,145,068 A	11-2000	Lewis, Timothy	711/170
*	Ι	US-6,158,015 A	12-2000	Klein, Dean A.	714/2
*	J	US-6,199,142 B1	03-2001	Saulsbury et al.	711/118
*	K	US-6,216,247 B1	04-2001	Creta et al.	714/763
*	L	US-6,269,382 B1	07-2001	Cabrera et al.	1/1
*	М	US-6,336,174 B1	01-2002	Li et al.	711/162

FOREIGN PATENT DOCUMENTS

*		Document Number Country Code-Number-Kind Code	Date MM-YYYY	Country	Name	Classification
	N					
	0					
	Р					
	Ø					
	R					
	S					
	Т					

NON-PATENT DOCUMENTS

*		Include as applicable: Author, Title Date, Publisher, Edition or Volume, Pertinent Pages)
	C	
	V	
	W	
	x	

U.S. Patent and Trademark Office PTO-892 (Rev. 01-2001)

Notice of References Cited

A copy of this reference is not being furnished with this Office action. (See MPEP § 707.05(a).) Dates in MM-YYYY format are publication dates. Classifications may be US or foreign.

Applicant(s)/Patent Under Reexamination Application/Control No. 14/489,269 LEE ET AL. Notice of References Cited Art Unit Examiner Page 3 of 7 STEPHEN ELMORE 2138

U.S. PATENT DOCUMENTS

*		Document Number Country Code-Number-Kind Code	Date MM-YYYY	Name	Classification
*	Α	US-6,336,176 B1	01-2002	Leyda et al.	711/170
*	В	US-2002/0083368 A1	06-2002	Abe et al.	714/24
*	С	US-6,421,279 B1	07-2002	Tobita et al.	365/189.011
*	D	US-6,459,647 B1	10-2002	Kengeri, Subramani	365/230.03
*	Е	US-6,487,102 B1	11-2002	Halbert et al.	365/51
*	F	US-6,487,623 B1	11-2002	Emerson et al.	710/302
*	G	US-2003/0158995 A1	08-2003	Lee et al.	711/105
*	Н	US-6,658,507 B1	12-2003	Chan, Wan-Kan	710/100
*	ı	US-6,691,209 B1	02-2004	O'Connell, Mark Andrew	711/114
*	J	US-6,769,081 B1	07-2004	Parulkar, Ishwardutt	714/733
*	K	US-2004/0163027 A1	08-2004	MacLaren et al.	714/764
*	L	US-2004/0190210 A1	09-2004	Leete, Brian A.	361/090
*	М	US-6,799,241 B2	09-2004	Kahn et al.	711/105

FOREIGN PATENT DOCUMENTS

*		Document Number Country Code-Number-Kind Code	Date MM-YYYY	Country	Name	Classification
	N					
	0					
	Р					
	Q					
	R					
	s					
	Т					

NON-PATENT DOCUMENTS

*		Include as applicable: Author, Title Date, Publisher, Edition or Volume, Pertinent Pages)
	U	
	V	
	w	
	х	

U.S. Patent and Trademark Office PTO-892 (Rev. 01-2001)

Notice of References Cited

A copy of this reference is not being furnished with this Office action. (See MPEP § 707.05(a).) Dates in MM-YYYY format are publication dates. Classifications may be US or foreign.

Applicant(s)/Patent Under Reexamination Application/Control No. 14/489,269 LEE ET AL. Notice of References Cited Art Unit Examiner Page 4 of 7 STEPHEN ELMORE 2138 **U.S. PATENT DOCUMENTS**

*		Document Number Country Code-Number-Kind Code	Date MM-YYYY	Name	Classification
*	Α	US-6,799,244 B2	09-2004	Tanaka et al.	711/113
*	В	US-2005/0044302 A1	02-2005	Pauley et al.	711/001
*	O	US-2005/0060488 A1	03-2005	Poechmueller, Peter	711/106
*	D	US-2005/0132250 A1	06-2005	Hansen et al.	714/005
*	Е	US-2005/0141273 A1	06-2005	Park et al.	365/185.12
*	F	US-6,944,042 B2	09-2005	Komatsuzaki, Katsuo	365/145
*	G	US-6,948,029 B2	09-2005	Yano, Masatoshi	711/106
*	I	US-6,952,368 B2	10-2005	Miura et al.	365/185.11
*	Ι	US-2006/0039197 A1	02-2006	Khouri et al.	365/185.12
*	J	US-2006/0069896 A1	03-2006	Sanders, Richard	711/168
*	K	US-2006/0080515 A1	04-2006	Spiers et al.	711/162
*	L	US-7,053,470 B1	05-2006	Sellers et al.	257/678
*	М	US-7,062,618 B2	06-2006	Tsunoda et al.	711/154

FOREIGN PATENT DOCUMENTS

*		Document Number Country Code-Number-Kind Code	Date MM-YYYY	Country	Name	Classification
	N					
	0					
	Р					
	Q					
	R					
	s					
	Т					

NON-PATENT DOCUMENTS

*		Include as applicable: Author, Title Date, Publisher, Edition or Volume, Pertinent Pages)
	U	
	V	
	w	
	х	

U.S. Patent and Trademark Office PTO-892 (Rev. 01-2001)

Notice of References Cited

A copy of this reference is not being furnished with this Office action. (See MPEP § 707.05(a).) Dates in MM-YYYY format are publication dates. Classifications may be US or foreign.

Applicant(s)/Patent Under Reexamination Application/Control No. 14/489,269 LEE ET AL. Notice of References Cited Art Unit Examiner Page 5 of 7 STEPHEN ELMORE 2138

U.S. PATENT DOCUMENTS

*		Document Number Country Code-Number-Kind Code	Date MM-YYYY	Name	Classification
*	Α	US-7,089,412 B2	08-2006	Chen, Kong-Chen	713/2
*	В	US-7,102,391 B1	09-2006	Sun et al.	327/10
*	O	US-7,111,142 B2	09-2006	Spencer et al.	711/170
*	D	US-7,155,627 B2	12-2006	Matsui, Yoshinori	713/401
*	Е	US-2006/0294295 A1	12-2006	Fukuzo, Yukio	711/105
*	F	US-7,200,021 B2	04-2007	Raghuram, Siva	365/51
*	G	US-7,234,099 B2	06-2007	Gower et al.	714/767
*	Н	US-2007/0136523 A1	06-2007	Bonella et al.	711/113
*	Ι	US-2007/0192627 A1	08-2007	Oshikiri, Takashi	713/191
*	J	US-2008/0104344 A1	05-2008	Shimozono et al.	711/162
*	K	US-7,409,491 B2	08-2008	Doblar et al.	711/103
*	L	US-7,409,590 B2	08-2008	Moshayedi et al.	714/20
*	М	US-7,411,859 B2	08-2008	Sohn et al.	365/230.05

FOREIGN PATENT DOCUMENTS

*		Document Number Country Code-Number-Kind Code	Date MM-YYYY	Country	Name	Classification
	N					
	0					
	Р					
	Ø					
	R					
	S					
	Т					

NON-PATENT DOCUMENTS

*		Include as applicable: Author, Title Date, Publisher, Edition or Volume, Pertinent Pages)
	U	
	V	
	w	
	x	

U.S. Patent and Trademark Office PTO-892 (Rev. 01-2001)

Notice of References Cited

A copy of this reference is not being furnished with this Office action. (See MPEP § 707.05(a).) Dates in MM-YYYY format are publication dates. Classifications may be US or foreign.

Notice of References Cited Application/Control No. 14/489,269 Examiner STEPHEN ELMORE Applicant(s)/Patent Under Reexamination LEE ET AL. Page 6 of 7

U.S. PATENT DOCUMENTS

*		Document Number Country Code-Number-Kind Code	Date MM-YYYY	Name	Classification
*	Α	US-2008/0195806 A1	08-2008	Cope, Bryan	711/111
*	В	US-7,421,552 B2	09-2008	Long, Matthew	711/162
*	O	US-7,467,251 B2	12-2008	Park et al.	710/307
*	D	US-2009/0031099 A1	01-2009	Sartore, Ronald H.	711/162
*	Е	US-7,600,142 B2	10-2009	Ichikawa, Takeshi	713/322
*	F	US-7,716,411 B2	05-2010	Panabaker et al.	711/101
*	G	US-7,818,488 B2	10-2010	Park et al.	711/5
*	Н	US-2010/0274953 A1	10-2010	LEE et al.	711/103
*	Ι	US-8,086,955 B2	12-2011	Zhou et al.	715/234
*	J	US-2011/0320804 A1	12-2011	Chan et al.	713/150
*	K	US-8,102,614 B2	01-2012	Song et al.	360/31
*	L	US-8,233,303 B2	07-2012	Best et al.	365/51
*	М	US-2012/0204079 A1	08-2012	Takefman et al.	714/758

FOREIGN PATENT DOCUMENTS

*		Document Number Country Code-Number-Kind Code	Date MM-YYYY	Country	Name	Classification
	N					
	0					
	Р					
	Ø					
	R					
	S					
	Т					

NON-PATENT DOCUMENTS

*		Include as applicable: Author, Title Date, Publisher, Edition or Volume, Pertinent Pages)
	C	
	V	
	W	
	x	

U.S. Patent and Trademark Office PTO-892 (Rev. 01-2001)

Notice of References Cited

A copy of this reference is not being furnished with this Office action. (See MPEP § 707.05(a).) Dates in MM-YYYY format are publication dates. Classifications may be US or foreign.

Applicant(s)/Patent Under Application/Control No. Reexamination 14/489,269 LEE ET AL. Notice of References Cited Examiner Art Unit Page 7 of 7 STEPHEN ELMORE 2138 **U.S. PATENT DOCUMENTS** Document Number Date Name Classification Country Code-Number-Kind Code MM-YYYY US-8,301,833 B1 10-2012 Chen et al. 711/104 * US-8,412,879 B2 04-2013 Chang et al. 711/103 В С US-2014/0059170 A1 02-2014 Gasparakis et al. 709/217 US-8,874,831 B2 10-2014 Lee et al. 711/103 D US-Ε US-F US-G US-Н US-US-J US-Κ US-US-М FOREIGN PATENT DOCUMENTS Document Number Date Country Name Classification MM-YYYY Country Code-Number-Kind Code Ν 0 Ρ Q R s Т **NON-PATENT DOCUMENTS** Include as applicable: Author, Title Date, Publisher, Edition or Volume, Pertinent Pages) W

A copy of this reference is not being furnished with this Office action. (See MPEP § 707.05(a).) Dates in MM-YYYY format are publication dates. Classifications may be US or foreign.

U.S. Patent and Trademark Office PTO-892 (Rev. 01-2001)

Χ

Notice of References Cited

Search Notes



Application/Control No.	Applicant(s)/Patent Under Reexamination
	l

14489269 LEE ET AL.

Examiner Art Unit

STEPHEN ELMORE 2138

CPC- SEARCHED		
Symbol	Date	Examiner
G06F 12/0638; G06F 12/0246; G06F 13/4243;	6/28/2015	SE
G11C 7/1072: G11C 14/0018;	6/28/2015	SE

CPC COMBINATION SETS - SEARC	CHED	
Symbol	Date	Examiner

US CLASSIFICATION SEARCHED							
Class	Subclass	Date	Examiner				
711	103, 111, 112, 114, 154, 156	6/28/2015	SE				
365	185.33	6/28/2015	SE				

SEARCH NOTES		
Search Notes	Date	Examiner
EAST	6/28/2015	SE
Inventor Name Search for DP	6/28/2015	SE

	INTERFERENCE SEARCH								
US Class/ CPC Symbol	US Subcl	ass / CPC Group	Date	Examiner					
711	103		6/28/2015	SE					
G06F	12/0638		6/28/2015	SE					
PGPUB Searched			6/28/2015	SE					

U.S. Patent and Trademark Office Part of Paper No.: 20150628



UNITED STATES PATENT AND TRADEMARK OFFICE

UNITED STATES DEPARTMENT OF COMMERCE United States Patent and Trademark Office Address: COMMISSIONER FOR PATENTS P.O. Box 1450 Alexandria, Virginia 22313-1450 www.uspto.gov

BIB DATA SHEET

CONFIRMATION NO. 1077

SERIAL NUMBE	R FILING O		(CLASS	GR	OUP ART	UNIT	ATTO	RNEY DOCKET
14/489,269	09/17/2	_		711		2138		(062453-032
	RUL	E.							
APPLICANTS Netlist, Inc., I	rvine, CA;								
Chi-She Che Jeffrey C. So Scott H. Milto	adera Ranch, CA n, Walnut, CA; lomon, Irvine, Ca on, Irvine, CA; ta, Cerritos, CA;	A;							
** CONTINUING DATA ******************************* This application is a CON of 13/559,476 07/26/2012 PAT 8874831 which claims benefit of 61/512,871 07/28/2011 and is a CIP of 12/240,916 09/29/2008 PAT 8301833 which is a CON of 12/131,873 06/02/2008 ABN which claims benefit of 60/941,586 06/01/2007 ** FOREIGN APPLICATIONS ************************************									
Foreign Priority claimed 35 USC 119(a-d) condition		☐ Met aft Allowa	ter ince	STATE OR COUNTRY		HEETS WINGS	TOT CLAI		INDEPENDENT CLAIMS
ELMO	PHEN C PRE/ iner's Signature	Initials		CA		10	24	ļ.	2
ADDRESS	<u> </u>								
Nixon Peabo P.O. Box 606 Palo Alto, CA UNITED STA	810 N 94306								
TITLE									
FLASH-DRA	M HYBRID MEN	IORY MOD	DULE						
						☐ All Fee			
FILING FEE	ES: Authority has	s been give	en in Pa	per		☐ 1.16 F			
RECEIVED No.	to	charge/cre	edit DEF	•	NT		<u> </u>		ng Ext. of time)
960 No for following:					sue)				
			☐ Other						
	☐ Credit								- 11

BIB (Rev. 05/07).

EAST Search History

EAST Search History (Prior Art)

Ref #	Hits	Search Query	DBs	Default Operator	Plurals	Time Stamp
L1	10570	711/103.ccls.	US- PGPUB; USPAT; USOCR; FPRS; EPO; JPO; IBM_TDB	OR	ON	2015/06/28 18:17
L2	2787	365/185.33.ccls.	US- PGPUB; USPAT; USOCR; FPRS; EPO; JPO; IBM_TDB	OR	ON	2015/06/28 18:17
L3	20672	711/111,112,114,154,156.cds.	US- PGPUB; USPAT; USOCR; FPRS; EPO; JPO; IBM_TDB	OR	ON	2015/06/28 18:17
L4	31875	L1 or L2 or L3	US- PGPUB; USPAT; USOCR; FPRS; EPO; JPO; IBM_TDB	OR	ON	2015/06/28 18:17
L5	5435	hybrid near3 memory	US- PGPUB; USPAT; USOCR; FPRS; EPO; JPO; IBM_TDB	OR	ON	2015/06/28 18:17
L6	604	data adj manager and controller and memory adj controller	US- PGPUB; USPAT; USOCR; FPRS; EPO; JPO; IBM_TDB	OR	ON	2015/06/28 18:17
L7	12	L5 and L6	US- PGPUB; USPAT;	OR	ON	2015/06/28 18:17

			USOCR; FPRS; EPO; JPO; IBM_TDB			
L8	3	L7 and ((@pd or @ad)<"20120726")	US- PGPUB; USPAT; USOCR; FPRS; EPO; JPO; IBM_TDB	OR	ON	2015/06/28 18:17
L9	2	(US-20070136523-\$).did. or (US- 8412879-\$).did.	US- PGPUB; USPAT	OR	ON	2015/06/28 18:17
L10	173369	(format\$3 near3 data) with (transfer or transferred or transferring or move or moved or moving or transmitted or transmission or write or written or writing or store or stored or storing)	US- PGPUB; USPAT; USOCR; FPRS; EPO; JPO; IBM_TDB	OR	ON	2015/06/28 18:17
L11	90	L6 and L10	US- PGPUB; USPAT; USOCR; FPRS; EPO; JPO; IBM_TDB	OR	ON	2015/06/28 18:17
L12	2	L5 and L11	US- PGPUB; USPAT; USOCR; FPRS; EPO; JPO; IBM_TDB	OR	ON	2015/06/28 18:17
L13	4	L4 and L11	US- PGPUB; USPAT; USOCR; FPRS; EPO; JPO; IBM_TDB	OR	ON	2015/06/28 18:17
L14	356	(bi-direction or bi-directional) near3 fabric	US- PGPUB; USPAT; USOCR; FPRS; EPO; JPO; IBM_TDB	OR	ON	2015/06/28 18:17
L15	2	L14 with (data adj manager)	US- PGPUB; USPAT; USOCR; FPRS;	OR	ON	2015/06/28 18:17

			EPO; JPO; IBM_TDB			
L16	20	(data near3 (port or input-output or I/O or IO)) and L11	US- PGPUB; USPAT; USOCR; FPRS; EPO; JPO; IBM_TDB	OR	ON	2015/06/28 18:17
L17	2	L5 and L16	US- PGPUB; USPAT; USOCR; FPRS; EPO; JPO; IBM_TDB	OR	ON	2015/06/28 18:17
L18	15	L16 and ((@pd or @ad)<"20120726")	US- PGPUB; USPAT; USOCR; FPRS; EPO; JPO; IBM_TDB	OR	ON	2015/06/28 18:17
L19	0	L4 and L18	US- PGPUB; USPAT; USOCR; FPRS; EPO; JPO; IBM_TDB	OR	ON	2015/06/28 18:17
L20	15	L6 and L18	US- PGPUB; USPAT; USOCR; FPRS; EPO; JPO; IBM_TDB	OR	ON	2015/06/28 18:17
L21	0	L14 and L20	US- PGPUB; USPAT; USOCR; FPRS; EPO; JPO; IBM_TDB	OR	ON	2015/06/28 18:17
L22	0	L5 and L20	US- PGPUB; USPAT; USOCR; FPRS; EPO; JPO; IBM_TDB	OR	ON	2015/06/28 18:17
L23	31939	(control adj information or control adj data or control adj meta-data or control	US- PGPUB;	OR	ON	2015/06/28 18:17

		adj metadata) near3 controller	USPAT; USOCR; FPRS; EPO; JPO; IBM_TDB			
L24	2	((control adj information or control adj data or control adj meta-data or control adj metadata) near3 controller) and L16	US- PGPUB; USPAT; USOCR; FPRS; EPO; JPO; IBM_TDB	OR	ON	2015/06/28 18:17
L25	2	L6 and L23 and L10 and L4	US- PGPUB; USPAT; USOCR; FPRS; EPO; JPO; IBM_TDB	OR	ON	2015/06/28 18:17
L26	2	L6 and L23 and L10	US- PGPUB; USPAT; USOCR; FPRS; EPO; JPO; IBM_TDB	OR	ON	2015/06/28 18:17
L27	8	L6 and L23	US- PGPUB; USPAT; USOCR; FPRS; EPO; JPO; IBM_TDB	OR	ON	2015/06/28 18:17
L28	6304	((Hyun) near2 (Lee)).INV.	US- PGPUB; USPAT; USOCR	OR	ON	2015/06/28 18:17
L29	19	((Chi-She) near2 (Chen)).INV.	US- PGPUB; USPAT; USOCR	OR	ON	2015/06/28 18:17
L30	101	((Jeffrey) near2 (Solomon)).INV.	US- PGPUB; USPAT; USOCR	OR	ON	2015/06/28 18:17
L31	165	((Scott) near2 (Milton)).INV.	US- PGPUB; USPAT; USOCR	OR	ON	2015/06/28 18:17
L32	90	((Jayesh) near2 (Bhakta)).INV.	US- PGPUB; USPAT; USOCR	OR	ON	2015/06/28 18:17
L33	2	(data adj manager same controller same memory adj controller) and L5 and (L10	US- PGPUB;	OR	ON	2015/06/28 18:17

		or L14)	USPAT; USOCR; FPRS; EPO; JPO; IBM_TDB			
L34	624	(hybrid near3 memory).ti.	US- PGPUB; USPAT; USOCR; FPRS; EPO; JPO; IBM_TDB	OR	ON	2015/06/28 18:17
L35	7	L6 and L34	US- PGPUB; USPAT; USOCR; FPRS; EPO; JPO; IBM_TDB	OR	ON	2015/06/28 18:17
L36	0	L35 and ((@pd or @ad)<"20120726")	US- PGPUB; USPAT; USOCR; FPRS; EPO; JPO; IBM_TDB	OR	ON	2015/06/28 18:17
L37	7	(data adj manager and memory adj controller) and L34	US- PGPUB; USPAT; USOCR; FPRS; EPO; JPO; IBM_TDB	OR	ON	2015/06/28 18:17
L38	0	L37 and ((@pd or @ad)<"20120726")	US- PGPUB; USPAT; USOCR; FPRS; EPO; JPO; IBM_TDB	OR	ON	2015/06/28 18:17
L39	2	(data adj manager) and L34 and ((@pd or @ad)<"20120726")	US- PGPUB; USPAT; USOCR; FPRS; EPO; JPO; IBM_TDB	OR	ON	2015/06/28 18:17
L40	37	("20080195806" "6658507" "5675725" "20040190210" "6336176" "7409590" "20100274953" "6336174" "5519663" "6487623" "20080104344" "4420821" "6799244" "20020083368" "4449205" "8301833" "7111142" "20070192627" "6158015" "20120204079").PN.	USPAT; USOCR; FPRS;	OR	ON	2015/06/28 18:17

L41	1	L6 and L40	US- PGPUB; USPAT; USOCR; FPRS; EPO; JPO;	OR	ON	2015/06/28 18:17
L42	110	("2043099" "20030158995" "20040163027" "20050044302" "20050060488" "20050132250" "20050141273" "20060039197" "20060069896" "20060080515" "20060294295" "20090031099" "3562555" "3916390" "4234920" "4965828" "5430742" "5519831" "5563839" "5870350" "5874995" "5890192" "5953215" "6023421" "6112310" "6145068" "6199142" "6216247" "6421279" "6459647" "6487102" "6769081" "6799241" "6944042" "6948029" "6952368" "7053470" "7062618" "7089412" "7102391" "7155627" "7200021" "7234099" "7409491" "7411859" "7421552" "7467251" "7600142" "7716411" "7818488" "8233303").PN.	US- PGPUB; USPAT; USOCR; FPRS; EPO; JPO; IBM_TDB	OR	ON	2015/06/28 18:17
L43	0	L14 and L42	US- PGPUB; USPAT; USOCR; FPRS; EPO; JPO; IBM TDB	OR	ON	2015/06/28 18:17
L44	0	L16 and L42	US- PGPUB; USPAT; USOCR; FPRS; EPO; JPO; IBM_TDB	OR	ON	2015/06/28 18:17
L45	0	L6 and L42	US- PGPUB; USPAT; USOCR; FPRS; EPO; JPO; IBM_TDB	OR	ON	2015/06/28 18:17
L46	1	"8874831".pn.	US- PGPUB; USPAT; USOCR; FPRS; EPO; JPO; IBM_TDB	OR	ON	2015/06/28 18:17
L47	8	"8301833".pn.	US- PGPUB; USPAT;	OR	ON	2015/06/28 18:17

			USOCR; FPRS; EPO; JPO; IBM_TDB			
L48	1	(US-8301833-\$).did.	USPAT	OR	ON	2015/06/28 18:17
L60	3	7 and ((@pd or @ad)<"20110728")	US- PGPUB; USPAT; USOCR; FPRS; EPO; JPO; IBM_TDB	OR	ON	2015/06/28 18:20
L61	1	"8874831".pn.	US- PGPUB; USPAT; USOCR; FPRS; EPO; JPO; IBM_TDB	OR	ON	2015/06/28 18:22
L62	82	("20020083368" "20030158995" "20040163027" "20040190210" "20050044302" "20050060488" "20050132250" "20050141273" "20060039197" "20060069896" "20060080515" "20060294295" "20070136523" "20070192627" "20080104344" "20080195806" "20090031099" "20100274953" "20110320804" "20120204079" "20140059170" "2043099" "3562555" "3916390" "4234920" "4420821" "4449205" "4965828" "5430742" "5519663" "5519831" "5563839" "5577213" "5619644" "5675725" "5870350" "5874995" "5890192" "6145068" "6158015" "6199142" "6216247" "6269382" "6336174" "6487102" "6487623" "6658507" "6691209" "6769081" "6799241" "6799244" "6944042" "6948029" "6952368" "7053470" "7062618" "7089412" "7102391" "7111142" "7155627" "7200021" "7234099" "7409491" "7409590" "7411859" "7421552" "7467251" "7600142" "7716411" "7818488" "8086955" "8102614" "8233303" "8301833" "8412879").PN.	US- PGPUB; USPAT; USOCR	OR	ON	2015/06/28 18:22
L63	8	"8301833".pn.	US- PGPUB; USPAT; USOCR; FPRS; EPO; JPO; JBM_TDB	OR	ON	2015/06/28 18:24

L64	1	(US-8301833-\$).did.	USPAT	OR	ON	2015/06/28 18:24
L65	1	(US-8102614-\$).did.	USPAT	OR	ON	2015/06/28 18:26
L66	181	(format\$3 near3 data) with (transfer or transferred or transferring or move or moved or moving or transmitted or transmission or write or written or writing or store or stored or storing) same (data adj manager)	US- PGPUB; USPAT; USOCR; FPRS; EPO; JPO; IBM_TDB	OR	ON	2015/06/28 18:29
L67	1	((first adj3 signals) and (second adj3 signals) and (third adj3 signals)) and 66	US- PGPUB; USPAT; USOCR; FPRS; EPO; JPO; IBM_TDB	OR	ON	2015/06/28 18:31
L68	9	((first adj3 signals) and (second adj3 signals) and (third adj3 signals)) and 34	US- PGPUB; USPAT; USOCR; FPRS; EPO; JPO; IBM_TDB	OR	ON	2015/06/28 18:32
L69	8	68 and ((@pd or @ad)<"20110728")	US- PGPUB; USPAT; USOCR; FPRS; EPO; JPO; IBM_TDB	OR	ON	2015/06/28 18:32
L70	0	37 and ((@pd or @ad)<"20110728")	US- PGPUB; USPAT; USOCR; FPRS; EPO; JPO; IBM_TDB	OR	ON	2015/06/28 18:33
L72	1053	G06F12/0638.CPC.	US- PGPUB; USPAT; USOCR; FPRS; EPO; JPO; IBM_TDB	OR	ON	2015/06/28 18:34
L73	13038	G06F12/0246.CPC.	US- PGPUB; USPAT; USOCR; FPRS; EPO; JPO; JBM_TDB	OR	ON	2015/06/28 18:34
L74	2893	G06F13/4243.CPC.	US-	OR	ON	2015/06/28

			PGPUB; USPAT; USOCR; FPRS; EPO; JPO; IBM_TDB			18:34
L75	6209	G11C7/1072.CPC.	US- PGPUB; USPAT; USOCR; FPRS; EPO; JPO; IBM_TDB	OR	ON	2015/06/28 18:34
L76	308	G11C14/0018.CPC.	US- PGPUB; USPAT; USOCR; FPRS; EPO; JPO; IBM_TDB	OR	ON	2015/06/28 18:35
L77	23101	72 or 73 or 74 or 75 or 76	US- PGPUB; USPAT; USOCR; FPRS; EPO; JPO; IBM_TDB	OR	ON	2015/06/28 18:35
L78	2	66 and 77	US- PGPUB; USPAT; USOCR; FPRS; EPO; JPO; IBM_TDB	OR	ON	2015/06/28 18:35
L79	0	78 and ((@pd or @ad)<"20110728")	US- PGPUB; USPAT; USOCR; FPRS; EPO; JPO; IBM_TDB	OR	ON	2015/06/28 18:35
L80	9	5 and 68	US- PGPUB; USPAT; USOCR; FPRS; EPO; JPO; IBM_TDB	OR	ON	2015/06/28 18:37
	0	6 and 80	US- PGPUB; USPAT; USOCR; FPRS; EPO; JPO;	OR	ON	2015/06/28 18:38

L	L		IBM_TDB			
L82	0	(data adj manager) and 80	US- PGPUB; USPAT; USOCR; FPRS; EPO; JPO; IBM_TDB	OR	ON	2015/06/28 18:38
L88	0	68 and 77	US- PGPUB; USPAT; USOCR; FPRS; EPO; JPO; IBM_TDB	OR	ON	2015/06/28 18:41
L89	91	(data adj manager) and 77	US- PGPUB; USPAT; USOCR; FPRS; EPO; JPO; IBM_TDB	OR	ON	2015/06/28 18:41
L90	0	((first adj3 signals) and (second adj3 signals) and (third adj3 signals)) and 89	US- PGPUB; USPAT; USOCR; FPRS; EPO; JPO; IBM_TDB	OR	ON	2015/06/28 18:41

EAST Search History (Interference)

Ref #	Hits	Search Query	DBs	Default Operator	Plurals	Time Stamp
L49	20	((Chi-She) near2 (Chen)).INV.	US-PGPUB; USPAT; UPAD	OR	ON	2015/06/28 18:17
L50	101	((Jeffrey) near2 (Solomon)).INV.	US-PGPUB; USPAT; UPAD	OR	ON	2015/06/28 18:17
L51	121	((Scott) near2 (Milton)).INV.	US-PGPUB; USPAT; UPAD	OR	ON	2015/06/28 18:17
L52	91	((Jayesh) near2 (Bhakta)).INV.	US-PGPUB; USPAT; UPAD	OR	ON	2015/06/28 18:17
L53	6309	((Hyun) near2 (Lee)).INV.	US-PGPUB; USPAT; UPAD	OR	ON	2015/06/28 18:17
L54	6543	L49 or L50 or L51 or L52 or L53	US-PGPUB; USPAT; UPAD	OR	ON	2015/06/28 18:17
L55	7	(data adj manager with controller with memory adj controller).clm.	US-PGPUB; USPAT; UPAD	OR	ON	2015/06/28 18:17
L56	2	L54 and L55	US-PGPUB; USPAT; UPAD	OR	ON	2015/06/28 18:17
L57	12646	(data adj path or memory adj segment).clm.	US-PGPUB; USPAT; UPAD	OR	ON	2015/06/28 18:17
L58	43	L54 and L57	US-PGPUB; USPAT; UPAD	OR	ON	2015/06/28 18:17

L59	2	L55 and L58	US-PGPUB; USPAT; UPAD	OR	ON	2015/06/28 18:17
L71	10543	711/103.ccls.	US-PGPUB; USPAT; UPAD	OR	ON	2015/06/28 18:33
L83	1520	(data adj manager).clm.	US-PGPUB; USPAT; UPAD	OR	ON	2015/06/28 18:38
L84	468	G06F12/0638.CPC.	US-PGPUB; USPAT; UPAD	OR	ON	2015/06/28 18:38
L85	14	54 and 71	US-PGPUB; USPAT; UPAD	OR	ON	2015/06/28 18:39
L87	2	83 and 85	US-PGPUB; USPAT; UPAD	OR	ON	2015/06/28 18:39

6/28/2015 6:42:09 PM

C:\ Users\ selmore\ Documents\ EAST\ Workspaces\ 14489269.wsp

Application/Control No. 14489269 Examiner STEPHEN ELMORE Applicant(s)/Patent Under Reexamination LEE ET AL. Art Unit 2138

СРС				
Symbol			Туре	Version
G06F	12	0638	F	2013-01-01
G06F	12	0246	1	2013-01-01
G11C	14	0018	1	2013-01-01
G11C	7	1072	1	2013-01-01
G06F	13	4243	1	2013-01-01
G06F	2212	7208	A	2013-01-01
G06F	2212	205	A	2013-01-01

CPC Combination Sets				
Symbol	Туре	Set	Ranking	Version

NONE	Total Claims Allowe				
(Assistant Examiner)	(Date)	2	4		
/STEPHEN ELMORE/ Primary Examiner.Art Unit 2138	6/28/2015	O.G. Print Claim(s)	O.G. Print Figure		
(Primary Examiner)	(Date)	1	6		

U.S. Patent and Trademark Office Part of Paper No. 20150628

	Application/Control No.	Applicant(s)/Patent Under Reexamination
Issue Classification	14489269	LEE ET AL.
	Examiner	Art Unit

US ORIGINAL CLASSIFICATION										INTERNATIONAL	CLA	SSI	FICA	ATION
	CLASS SUBCLASS				3	CLAIMED						N-CLAIMED		
711	1 103				G	0	6	F	12 / 02 (2006.01.01)					
CROSS REFERENCE(S)														
CLASS	SU	BCLASS (ON	IE SUBCLAS	SS PER BLC	OCK)									
711	111	112	114	154	156									
365	185.33													
	1					ऻ_								
	1					_								

NONE	Total Clain	ns Allowed:	
(Assistant Examiner)	(Date)	2	4
/STEPHEN ELMORE/ Primary Examiner.Art Unit 2138	6/28/2015	O.G. Print Claim(s)	O.G. Print Figure
(Primary Examiner)	(Date)	1	6

U.S. Patent and Trademark Office Part of Paper No. 20150628

	Application/Control No.	Applicant(s)/Patent Under Reexamination
Issue Classification	14489269	LEE ET AL.
	Examiner	Art Unit
	4	1

										1					
Final	Original														
	2		18												
	3		19												
	4		20												
	5		21												
	6		22												
	7		23												
	8		24												
	9		25												
	10														
	11														
	12														
	13														
	14														
	15														
	16														
	17														

NONE	Total Clain	ns Allowed:	
(Assistant Examiner)	(Date)	2	4
/STEPHEN ELMORE/ Primary Examiner.Art Unit 2138	6/28/2015	O.G. Print Claim(s)	O.G. Print Figure
(Primary Examiner)	(Date)	1	6

U.S. Patent and Trademark Office Part of Paper No. 20150628

U.S. Patent and Trademark Office; U.S. DEPARTMENT OF COMMERCE Under the Paperwork Reduction Act of 1995, no persons are required to respond to a collection of information unless it displays a valid OMB control number.

CHANGE OF CORRESPONDENCE ADDRESS

Application

Address to: Commissioner for Patents P.O. Box 1450 Alexandria, VA 22313-1450

Application Number	14/489,269	<u> </u>
Filing Date	2014-09-17	
First Named Inventor	Hyun Lee	
Art Unit	2138	
Examiner Name	Stephen C. Elmore	
Attorney Docket Number	062453-032	

Please change the Correspondence	ee Address for the above-ic	dentified patent applicatio	n to:
The address associated with Customer Number:	22204		
OR			
Firm or Individual Name			
Address			
City	St	tate	Zip
Country			
Telephone		Email	
Registered practition under 37 CFR 1.34.	ustomer Number use "Requi record. Registration Numb	uest for Customer Numbe per 38,745 n transmittal papers who	
Signature/Khaled Shami/			
Typed or Printed Khaled Shami			
Date July 16, 2015	Te	elephone (202) 585-	8000
NOTE: This form must be signed in accordnace with Submit multiple forms if more than one signature is		for signature requirements and o	certifications.
*Total of forms are submitted.			

This collection of information is required by 37 CFR 1.33. The information is required to obtain or retain a benefit by the public which is to file (and by the USPTO to process) an application. Confidentiality is governed by 35 U.S.C. 122 and 37 CFR 1.11 and 1.14. This collection is estimated to take 3 minutes to complete, including gathering, preparing, and submitting the completed application form to the USPTO. Time will vary depending upon the individual case. Any comments on the amount of time you require to complete this form and/or suggestions for reducing this burden, should be sent to the Chief Information Officer, U.S. Patent and Trademark Office, U.S. Department of Commerce, P.O. Box 1450, Alexandria, VA 22313-1450. DO NOT SEND FEES OR COMPLETED FORMS TO THIS ADDRESS. SEND TO: Commissioner for Patents, P.O. Box 1450, Alexandria, VA 22313-1450.

If you need assistance in completing the form, call 1-800-PTO-9199 and select option 2.

Privacy Act Statement

The **Privacy Act of 1974 (P.L. 93-579)** requires that you be given certain information in connection with your submission of the attached form related to a patent application or patent. Accordingly, pursuant to the requirements of the Act, please be advised that: (1) the general authority for the collection of this information is 35 U.S.C. 2(b)(2); (2) furnishing of the information solicited is voluntary; and (3) the principal purpose for which the information is used by the U.S. Patent and Trademark Office is to process and/or examine your submission related to a patent application or patent. If you do not furnish the requested information, the U.S. Patent and Trademark Office may not be able to process and/or examine your submission, which may result in termination of proceedings or abandonment of the application or expiration of the patent.

The information provided by you in this form will be subject to the following routine uses:

- The information on this form will be treated confidentially to the extent allowed under the Freedom of Information Act (5 U.S.C. 552) and the Privacy Act (5 U.S.C 552a). Records from this system of records may be disclosed to the Department of Justice to determine whether disclosure of these records is required by the Freedom of Information Act.
- 2. A record from this system of records may be disclosed, as a routine use, in the course of presenting evidence to a court, magistrate, or administrative tribunal, including disclosures to opposing counsel in the course of settlement negotiations.
- A record in this system of records may be disclosed, as a routine use, to a Member of Congress submitting a request involving an individual, to whom the record pertains, when the individual has requested assistance from the Member with respect to the subject matter of the record.
- 4. A record in this system of records may be disclosed, as a routine use, to a contractor of the Agency having need for the information in order to perform a contract. Recipients of information shall be required to comply with the requirements of the Privacy Act of 1974, as amended, pursuant to 5 U.S.C. 552a(m).
- 5. A record related to an International Application filed under the Patent Cooperation Treaty in this system of records may be disclosed, as a routine use, to the International Bureau of the World Intellectual Property Organization, pursuant to the Patent Cooperation Treaty.
- 6. A record in this system of records may be disclosed, as a routine use, to another federal agency for purposes of National Security review (35 U.S.C. 181) and for review pursuant to the Atomic Energy Act (42 U.S.C. 218(c)).
- 7. A record from this system of records may be disclosed, as a routine use, to the Administrator, General Services, or his/her designee, during an inspection of records conducted by GSA as part of that agency's responsibility to recommend improvements in records management practices and programs, under authority of 44 U.S.C. 2904 and 2906. Such disclosure shall be made in accordance with the GSA regulations governing inspection of records for this purpose, and any other relevant (*i.e.*, GSA or Commerce) directive. Such disclosure shall not be used to make determinations about individuals.
- 8. A record from this system of records may be disclosed, as a routine use, to the public after either publication of the application pursuant to 35 U.S.C. 122(b) or issuance of a patent pursuant to 35 U.S.C. 151. Further, a record may be disclosed, subject to the limitations of 37 CFR 1.14, as a routine use, to the public if the record was filed in an application which became abandoned or in which the proceedings were terminated and which application is referenced by either a published application, an application open to public inspection or an issued patent.
- A record from this system of records may be disclosed, as a routine use, to a Federal, State, or local law enforcement agency, if the USPTO becomes aware of a violation or potential violation of law or regulation.

Electronic Acknowledgement Receipt				
EFS ID:	22933547			
Application Number:	14489269			
International Application Number:				
Confirmation Number:	1077			
Title of Invention:	FLASH-DRAM HYBRID MEMORY MODULE			
First Named Inventor/Applicant Name:	Hyun Lee			
Customer Number:	46188			
Filer:	Khaled Shami/George Hinton			
Filer Authorized By:	Khaled Shami			
Attorney Docket Number:	062453-032			
Receipt Date:	16-JUL-2015			
Filing Date:	17-SEP-2014			
Time Stamp:	10:31:25			
Application Type:	Utility under 35 USC 111(a)			

Payment information:

Submitted with	n Payment		no			
File Listing	:					
Document Number	Document Description		File Name	File Size(Bytes)/ Message Digest	Multi Part /.zip	Pages (if appl.)
1	Change of Address		2453-032_Change_of_Corres ndence_Address_14489269.	203324	no	2
	-	Ċ	pdf	d9a26bd56724723bc9cdffa7187fa86e3a89 d583		
Warnings:						
Information:						

This Acknowledgement Receipt evidences receipt on the noted date by the USPTO of the indicated documents, characterized by the applicant, and including page counts, where applicable. It serves as evidence of receipt similar to a Post Card, as described in MPEP 503.

New Applications Under 35 U.S.C. 111

If a new application is being filed and the application includes the necessary components for a filing date (see 37 CFR 1.53(b)-(d) and MPEP 506), a Filing Receipt (37 CFR 1.54) will be issued in due course and the date shown on this Acknowledgement Receipt will establish the filing date of the application.

National Stage of an International Application under 35 U.S.C. 371

If a timely submission to enter the national stage of an international application is compliant with the conditions of 35 U.S.C. 371 and other applicable requirements a Form PCT/DO/EO/903 indicating acceptance of the application as a national stage submission under 35 U.S.C. 371 will be issued in addition to the Filing Receipt, in due course.

New International Application Filed with the USPTO as a Receiving Office

If a new international application is being filed and the international application includes the necessary components for an international filing date (see PCT Article 11 and MPEP 1810), a Notification of the International Application Number and of the International Filing Date (Form PCT/RO/105) will be issued in due course, subject to prescriptions concerning national security, and the date shown on this Acknowledgement Receipt will establish the international filing date of the application.

PART B - FEE(S) TRANSMITTAL

Complete and send this form, together with applicable fee(s), to: Mail Mail Stop ISSUE FEE
Commissioner for Patents
P.O. Box 1450 Alexandria, Virginia 22313-1450

or Fax (571)-273-2885

INSTRUCTIONS: This form should be used for transmitting the ISSUE FEE and PUBLICATION FEE (if required). Blocks 1 through 5 should be completed where appropriate. All further correspondence including the Patent, advance orders and notification of maintenance fees will be mailed to the current correspondence address as indicated unless corrected below or directed otherwise in Block 1, by (a) specifying a new correspondence address; and/or (b) indicating a separate "FEE ADDRESS" for maintenance fee notifications.

CURRENT CORRESPONDS 461RS NIXOD Peabody P.O. Box 60610	2500 0788	iock I for any change of address) V2018	Feet pap have	(s) Transmittal, This ers, Each additional (r its own certificate c Certi	nating can only be used to certificate cannot be used if paper, such as an assignment if mailing or transmission. ficute of Mailing or Trans Fee(s) Transmittal is being th sufficient postage for fix \$50p 185UE FEE address 3 (571) 273-2885, on the de-	or any other accompanying nt or formal drawing, must mission
Palo Alto, CA 94	1306		nan	smitted to the (1974)	(3 (3/1) 2/3-2883, (98 site 9)	
						(Depositor's name)
						(Signature)
						(Esse)
APPLICATION NO.	FEERGDATE		EIRET NAMED INVENTOR		ATTORNEY DOCKET NO.	CONFIRMATION NO.
14/489,269	09/17/2014		Hyba Lee	······································	562453-632	1077
TITLE OF INVENTION	FLASH-DRAM HYBI	RID MEMORY MODUL				
AFFEN TYPS	ENTITY STATES	išķije eije ditē	PUBLICATION FEEDUE.	FREV, PAID ISSUE	PEE: TOTAL FEE(S) 1905:	DATE DUE
hammanananananananananananananananananan	SMALL:	\$480		s		40/08/2015
	MANY AND A	and the second	20 S 100 22 52 54 1 00	}		
MAX3		ARCHAET	CI.ASS-SUSCI.ASS			
ELMORE, S	TEPHEN C	2138	711-103000			
Tee Address" indi PTO/SB/47; Rev 03-0 Number is required.	ndence address (or Cha V122) attached, cation (or "Fee Address 2 or more revent) attach	nge of Correspondence Indication form ed. Use of a Customer	2. For printing on the p (1) The names of up is or agents OR, silternair (2) The name of a sing registered sittorney or 2 registered patent sits listed, no name will be	3 registered patent vely. It from thaving as a regent) and the names meys or agents. If ne printed.	attoracys 1 Khaled Bronder a 2 Soft up to	eabody LLP Shami
PLEASE NOTE: Unb recordation as set fort (A) NAME OF ASSIC NETLIST, INC	ess an assignee is ident i in 37 CFR 3,11. Comp #NEE	ified below, no assignce detion of this form is NC	THE PATENT (print or ty) data will appear on the p IT a substitute for filing an (B) RESIDENCE: (CITY Irvine, Califor	stent. If an assigner assignment. * and STATE OR CC nia	MNIKĀ)	
Please check the appropri	ste assignee category or	categories (will not be p	winted on the patent): \Box	Individual 🛎 Con	poration or other private gr	agreatity 🚨 Government
	ore submitted: o small entity discount p of Copies	permitted)	ib. Payment of Fes(s): (Ples \(\bar{Q} \) A check is enclosed. \(\bar{Q} \) Payment by credit car \(\bar{Q} \) The director is hereby overpayment, to Dope	d. Form PTO-2038 i		
5. Change in Entity Stat D Applicant restifyin	us (from status indicate g micro entity status. Se		<u>NGTE:</u> Absent a valid ce	rtification of Micro F	latity Status (see forms PTS of be accepted at the risk of)/SB/15A and 15B), issue
	; small emity status. See		• •	was previously unde	e mices entity status, check	7.7.
Applicant changing	g to regular modiscounte	d fee status.	NOTE: Clarcking this bo emity status, as applicable		a notification of loss of eati	tlement to small or micro
NOTE: This form must b	e signed in accordance t	vith 37 CFR 1.31 and 1.3	3. See 37 CFR 1.4 for sign	ature requirements ar	sd certifications.	
Authorized Signature	/Khaled Shami/			_{Date} Augu	ust 3, 2015	
Typed or printed name	Khaled Shami			Registration No	38,745	

Page 2 of 3

PTOL-85 Part B (10-13) Appeared for use through 10/31/2013.

OMB 0651-0033

U.S. Patent and Trademark Office; U.S. DEPARTMENT OF COMMERCE

Electronic Patent A	4pp	olication Fee	Transm	ittal	
Application Number:	14	489269			
Filing Date:	17-	-Sep-2014			
Title of Invention:	FL	ASH-DRAM HYBRID	MEMORY MOI	DULE	
First Named Inventor/Applicant Name:	Ну	un Lee			
Filer:	Kh	aled Shami/George	Hinton		
Attorney Docket Number:	06.	2453-032			
Filed as Small Entity					
Filing Fees for Utility under 35 USC 111(a)					
Description		Fee Code	Quantity	Amount	Sub-Total in USD(\$)
Basic Filing:					
Pages:					
Claims:					
Miscellaneous-Filing:					
Petition:					
Patent-Appeals-and-Interference:					
Post-Allowance-and-Post-Issuance:					
Utility Appl Issue Fee		2501	1	480	480

Description	Fee Code	Quantity	Amount	Sub-Total in USD(\$)
Extension-of-Time:				
Miscellaneous:				
	Total in USD (\$)		480	

Electronic Acknowledgement Receipt				
EFS ID: 23077446				
Application Number:	14489269			
International Application Number:				
Confirmation Number:	1077			
Title of Invention:	FLASH-DRAM HYBRID MEMORY MODULE			
First Named Inventor/Applicant Name:	Hyun Lee			
Customer Number:	46188			
Filer:	Khaled Shami/George Hinton			
Filer Authorized By:	Khaled Shami			
Attorney Docket Number:	062453-032			
Receipt Date:	03-AUG-2015			
Filing Date:	17-SEP-2014			
Time Stamp:	17:58:17			
Application Type:	Utility under 35 USC 111(a)			

Payment information:

Submitted with Payment	yes
Payment Type	Deposit Account
Payment was successfully received in RAM	\$480
RAM confirmation Number	5061
Deposit Account	192380
Authorized User	NIXON PEABODY LLP

The Director of the USPTO is hereby authorized to charge indicated fees and credit any overpayment as follows:

File Listing:					
Document Number	Document Description	File Name	File Size(Bytes)/ Message Digest	Multi Part /.zip	Pages (if appl.)
1	1 Issue Fee Payment (PTO-85B)	20150803_lssue_Fee_062453-0	339997	no	1
'		00032.pdf	381a77526629c8c6defc905aa896f1db7a96 c529	110	
Warnings:					
Information:					
2	Fee Worksheet (SB06)	fee-info.pdf	30350	no	2
2 Tee Worksheet (3000)	ree imo.pui	af90268355be3b77ccfce0b240b0e176aaea 041a	110		
Warnings:					
Information:					
		Total Files Size (in bytes)	37	70347	

This Acknowledgement Receipt evidences receipt on the noted date by the USPTO of the indicated documents, characterized by the applicant, and including page counts, where applicable. It serves as evidence of receipt similar to a Post Card, as described in MPEP 503.

New Applications Under 35 U.S.C. 111

If a new application is being filed and the application includes the necessary components for a filing date (see 37 CFR 1.53(b)-(d) and MPEP 506), a Filing Receipt (37 CFR 1.54) will be issued in due course and the date shown on this Acknowledgement Receipt will establish the filing date of the application.

National Stage of an International Application under 35 U.S.C. 371

If a timely submission to enter the national stage of an international application is compliant with the conditions of 35 U.S.C. 371 and other applicable requirements a Form PCT/DO/EO/903 indicating acceptance of the application as a national stage submission under 35 U.S.C. 371 will be issued in addition to the Filing Receipt, in due course.

New International Application Filed with the USPTO as a Receiving Office

If a new international application is being filed and the international application includes the necessary components for an international filing date (see PCT Article 11 and MPEP 1810), a Notification of the International Application Number and of the International Filing Date (Form PCT/RO/105) will be issued in due course, subject to prescriptions concerning national security, and the date shown on this Acknowledgement Receipt will establish the international filing date of the application.



United States Patent and Trademark Office

UNITED STATES DEPARTMENT OF COMMERCE United States Patent and Trademark Office Address: COMMISSIONER FOR PATENTS P.O. Box 1450 Alexandria, Virginia 22313-1450

CONFIRMATION NO. APPLICATION NO ISSUE DATE PATENT NO. ATTORNEY DOCKET NO 14/489,269 09/08/2015 9128830 1077

062453-032

22204

08/19/2015

NIXON PEABODY, LLP 799 Ninth Street, NW SUITE 500 WASHINGTON, DC 20001

ISSUE NOTIFICATION

The projected patent number and issue date are specified above.

Determination of Patent Term Adjustment under 35 U.S.C. 154 (b)

(application filed on or after May 29, 2000)

The Patent Term Adjustment is 0 day(s). Any patent to issue from the above-identified application will include an indication of the adjustment on the front page.

If a Continued Prosecution Application (CPA) was filed in the above-identified application, the filing date that determines Patent Term Adjustment is the filing date of the most recent CPA.

Applicant will be able to obtain more detailed information by accessing the Patent Application Information Retrieval (PAIR) WEB site (http://pair.uspto.gov).

Any questions regarding the Patent Term Extension or Adjustment determination should be directed to the Office of Patent Legal Administration at (571)-272-7702. Questions relating to issue and publication fee payments should be directed to the Application Assistance Unit (AAU) of the Office of Data Management (ODM) at (571)-272-4200.

APPLICANT(s) (Please see PAIR WEB site http://pair.uspto.gov for additional applicants):

Hyun Lee, Ladera Ranch, CA; Netlist, Inc., Irvine, CA; Chi-She Chen, Walnut, CA; Jeffrey C. Solomon, Irvine, CA; Scott H. Milton, Irvine, CA; Jayesh Bhakta, Cerritos, CA;

The United States represents the largest, most dynamic marketplace in the world and is an unparalleled location for business investment, innovation, and commercialization of new technologies. The USA offers tremendous resources and advantages for those who invest and manufacture goods here. Through SelectUSA, our nation works to encourage and facilitate business investment. To learn more about why the USA is the best country in the world to develop technology, manufacture products, and grow your business, visit <u>SelectUSA.gov</u>.

IR103 (Rev. 10/09)



United States Patent and Trademark Office

UNITED STATES DEPARTMENT OF COMMERCE
United States Patent and Trademark Office
Address: COMMISSIONER FOR PATENTS
PO. Box 1450
Alexandria, Virginia 22313-1450
www.uspto.gov

APPLICATION NUMBER

FILING OR 371(C) DATE

FIRST NAMED APPLICANT

ATTY. DOCKET NO./TITLE

14/489,269 09/17/2014

Hyun Lee

062453-032

CONFIRMATION NO. 1077
PUBLICATION NOTICE

22204 NIXON PEABODY, LLP 799 Ninth Street, NW SUITE 500 WASHINGTON, DC 20001

Title:FLASH-DRAM HYBRID MEMORY MODULE

Publication No.US-2015-0242313-A1 Publication Date:08/27/2015

NOTICE OF PUBLICATION OF APPLICATION

The above-identified application will be electronically published as a patent application publication pursuant to 37 CFR 1.211, et seq. The patent application publication number and publication date are set forth above.

The publication may be accessed through the USPTO's publically available Searchable Databases via the Internet at www.uspto.gov. The direct link to access the publication is currently http://www.uspto.gov/patft/.

The publication process established by the Office does not provide for mailing a copy of the publication to applicant. A copy of the publication may be obtained from the Office upon payment of the appropriate fee set forth in 37 CFR 1.19(a)(1). Orders for copies of patent application publications are handled by the USPTO's Office of Public Records. The Office of Public Records can be reached by telephone at (703) 308-9726 or (800) 972-6382, by facsimile at (703) 305-8759, by mail addressed to the United States Patent and Trademark Office, Office of Public Records, Alexandria, VA 22313-1450 or via the Internet.

In addition, information on the status of the application, including the mailing date of Office actions and the dates of receipt of correspondence filed in the Office, may also be accessed via the Internet through the Patent Electronic Business Center at www.uspto.gov using the public side of the Patent Application Information and Retrieval (PAIR) system. The direct link to access this status information is currently http://pair.uspto.gov/. Prior to publication, such status information is confidential and may only be obtained by applicant using the private side of PAIR.

Further assistance in electronically accessing the publication, or about PAIR, is available by calling the Patent Electronic Business Center at 1-866-217-9197.

Office of Data Managment, Application Assistance Unit (571) 272-4000, or (571) 272-4200, or 1-888-786-0101

page 1 of 1

Doc code: RCEX Doc description: Request for Continued Examination (RCE)

PTO/SB/30EFS (07-14)
Request for Continued Examination (RCE)
Approved for use through 07/31/2016. OMB 0651-0031
U.S. Patent and Trademark Office; U.S. DEPARTMENT OF COMMERCE
Under the Paperwork Reduction Act of 1995, no persons are required to respond to a collection of information unless it contains a valid OMB control number.

REQUEST FOR CONTINUED EXAMINATION(RCE)TRANSMITTAL								
			(Submitted	Only via EFS	-Web)			
Application Number	14/489,269	Filing Date	2014-09-17	Docket Number (if applicable)	062453-032	Art Unit	2138	
First Named Inventor	Hyun Lee			Examiner Name	Stephen C. Elmore			
This is a Request for Continued Examination (RCE) under 37 CFR 1.114 of the above-identified application. Request for Continued Examination (RCE) practice under 37 CFR 1.114 does not apply to any utility or plant application filed prior to June 8, 1995, to any international application that does not comply with the requirements of 35 U.S.C. 371, or to any design application. The Instruction Sheet for this form is located at WWW.USPTO.GOV.								
		s	UBMISSION REQ	UIRED UNDER 37	CFR 1.114			
in which they	were filed unless a	applicant ins		pplicant does not wi	nents enclosed with the RCE wil sh to have any previously filed u			
	y submitted. If a fir on even if this box			any amendments file	d after the final Office action ma	y be con	sidered as a	
☐ Co	nsider the argume	ents in the A	ppeal Brief or Reply	Brief previously filed	on			
Oth	ner 							
☐ An	nendment/Reply							
⋉ Info	ormation Disclosu	re Statemer	nt (IDS)					
Aff	idavit(s)/ Declarati	on(s)						
☐ Ot	her 						_	
MISCELLANEOUS								
	Suspension of action on the above-identified application is requested under 37 CFR 1.103(c) for a period of months (Period of suspension shall not exceed 3 months; Fee under 37 CFR 1.17(i) required)							
Other								
				FEES				
The RCE fee under 37 CFR 1.17(e) is required by 37 CFR 1.114 when the RCE is filed. The Director is hereby authorized to charge any underpayment of fees, or credit any overpayments, to Deposit Account No 192380								
	5	SIGNATUF	RE OF APPLICANT	Γ, ATTORNEY, OF	R AGENT REQUIRED			
→ Patent	Practitioner Signa	ature						
Applica	ant Signature							

Doc code: RCEX

Doc description: Request for Continued Examination (RCE)

Approved for use through 07/31/2016. OMB 0651-0031

U.S. Patent and Trademark Office; U.S. DEPARTMENT OF COMMERCE

Under the Paperwork Reduction Act of 1995, no persons are required to respond to a collection of information unless it contains a valid OMB control number.

	Signature of Registered U.S. Patent Practitioner					
Signature	/Khaled Shami/	Date (YYYY-MM-DD)	2015-08-31			
Name	Khaled Shami	Registration Number	38745			

This collection of information is required by 37 CFR 1.114. The information is required to obtain or retain a benefit by the public which is to file (and by the USPTO to process) an application. Confidentiality is governed by 35 U.S.C. 122 and 37 CFR 1.11 and 1.14. This collection is estimated to take 12 minutes to complete, including gathering, preparing, and submitting the completed application form to the USPTO. Time will vary depending upon the individual case. Any comments on the amount of time you require to complete this form and/or suggestions for reducing this burden, should be sent to the Chief Information Officer, U.S. Patent and Trademark Office, U.S. Department of Commerce, P.O. Box 1450, Alexandria, VA 22313-1450.

If you need assistance in completing the form, call 1-800-PTO-9199 and select option 2.

Privacy Act Statement

The Privacy Act of 1974 (P.L. 93-579) requires that you be given certain information in connection with your submission of the attached form related to a patent application or patent. Accordingly, pursuant to the requirements of the Act, please be advised that: (1) the general authority for the collection of this information is 35 U.S.C. 2(b)(2); (2) furnishing of the information solicited is voluntary; and (3) the principal purpose for which the information is used by the U.S. Patent and Trademark Office is to process and/or examine your submission related to a patent application or patent. If you do not furnish the requested information, the U.S. Patent and Trademark Office may not be able to process and/or examine your submission, which may result in termination of proceedings or abandonment of the application or expiration of the patent.

The information provided by you in this form will be subject to the following routine uses:

- 1. The information on this form will be treated confidentially to the extent allowed under the Freedom of Information Act (5 U.S.C. 552) and the Privacy Act (5 U.S.C. 552a). Records from this system of records may be disclosed to the Department of Justice to determine whether the Freedom of Information Act requires disclosure of these records.
- A record from this system of records may be disclosed, as a routine use, in the course of presenting evidence to a court, magistrate, or administrative tribunal, including disclosures to opposing counsel in the course of settlement negotiations.
- 3. A record in this system of records may be disclosed, as a routine use, to a Member of Congress submitting a request involving an individual, to whom the record pertains, when the individual has requested assistance from the Member with respect to the subject matter of the record.
- 4. A record in this system of records may be disclosed, as a routine use, to a contractor of the Agency having need for the information in order to perform a contract. Recipients of information shall be required to comply with the requirements of the Privacy Act of 1974, as amended, pursuant to 5 U.S.C. 552a(m).
- A record related to an International Application filed under the Patent Cooperation Treaty in this system of records may be disclosed, as a routine use, to the International Bureau of the World Intellectual Property Organization, pursuant to the Patent Cooperation Treaty.
- 6. A record in this system of records may be disclosed, as a routine use, to another federal agency for purposes of National Security review (35 U.S.C. 181) and for review pursuant to the Atomic Energy Act (42 U.S.C. 218(c)).
- 7. A record from this system of records may be disclosed, as a routine use, to the Administrator, General Services, or his/her designee, during an inspection of records conducted by GSA as part of that agency's responsibility to recommend improvements in records management practices and programs, under authority of 44 U.S.C. 2904 and 2906. Such disclosure shall be made in accordance with the GSA regulations governing inspection of records for this purpose, and any other relevant (i.e., GSA or Commerce) directive. Such disclosure shall not be used to make determinations about individuals.
- 8. A record from this system of records may be disclosed, as a routine use, to the public after either publication of the application pursuant to 35 U.S.C. 122(b) or issuance of a patent pursuant to 35 U.S.C. 151. Further, a record may be disclosed, subject to the limitations of 37 CFR 1.14, as a routine use, to the public if the record was filed in an application which became abandoned or in which the proceedings were terminated and which application is referenced by either a published application, an application open to public inspections or an issued patent.
- 9. A record from this system of records may be disclosed, as a routine use, to a Federal, State, or local law enforcement agency, if the USPTO becomes aware of a violation or potential violation of law or regulation.

		PTO/SB/140
Doc Code: PET.AUTO Document Description: Petition auton	natically granted by EFS-Web	U.S. Patent and Trademark Office Department of Commerce
Electronic Petition Request	PETITION TO WITHDRAW AN APPL THE ISSUE FEE UNDER 37 CFR 1.31	ICATION FROM ISSUE AFTER PAYMENT OF 3(c)
Application Number	14489269	
Filing Date	17-Sep-2014	
First Named Inventor	Hyun Lee	
Art Unit	2138	
Examiner Name	STEPHEN ELMORE	
Attorney Docket Number	062453-032	
Title	FLASH-DRAM HYBRID MEMORY MODU	LE
withdraw an application from issue,		by the applicant. To request that the Office ection including the fee set forth in § 1.17(h) and a m issue is necessary.
APPLICANT HEREBY PETITIONS TO W	ITHDRAW THIS APPLICATION FROM ISSUE	E UNDER 37 CFR 1.313(c).
are unpatentable, an amendment to claims to be patentable; (b) Consideration of a request for con	aims, which must be accompanied by an o such claim or claims, and an explanation ntinued examination in compliance with §	unequivocal statement that one or more claims as to how the amendment causes such claim or § 1.114 (for a utility or plant application only); or be in favor of a continuing application, but not a
Petition Fee		
Small Entity		
Micro Entity		
Regular Undiscounted		
Reason for withdrawal from issue		

One or more claims are unpatentable										
Consideration of a request for c	Consideration of a request for continued examination (RCE) (List of Required Documents and Fees)									
Applicant hereby expressly abandons the instant application (any attorney/agent signing for this reason must have power of attorney pursuant to 37 CFR 1.32(b)).										
RCE request, submission, and fee.										
I certify, in accordance with 37 CFR 1.4(d)(4) that: The RCE request ,submission, and fee have already been filed in the above-identified application on										
Are attached.										
THIS PORTION MUST BE COMPLETE	D BY THE SIGNATORY OR SIGNATORIES									
I certify, in accordance with 37 CFR	1.4(d)(4) that I am:									
An attorney or agent registered in this application.	to practice before the Patent and Trademark Office who has been given power of attorney									
An attorney or agent registered	to practice before the Patent and Trademark Office, acting in a representative capacity.									
A sole inventor										
A joint inventor; I certify that I am authorized to sign this submission on behalf of all of the inventors as evidenced by the power of attorney in the application										
A joint inventor; all of whom are signing this e-petition										
Signature	/Khaled Shami/									
Name Khaled Shami										
Registration Number 38745										

Electronic Patent Application Fee Transmittal						
Application Number:	14489269					
Filing Date:	17-	Sep-2014				
Title of Invention:	FLI	ASH-DRAM HYBRID	MEMORY MODU	ILE		
First Named Inventor/Applicant Name:	Ну	un Lee				
Filer:	Kha	aled Shami/George	Hinton			
Attorney Docket Number:	062453-032					
Filed as Small Entity						
Filing Fees for Utility under 35 USC 111(a)						
Description		Fee Code	Quantity	Amount	Sub-Total in USD(\$)	
Basic Filing:						
Petition Fee-37CFR 1.17(h) (Group II)		2464	1	70	70	
Request for Continued Examination		2801	1	600	600	
Pages:						
Claims:						
Miscellaneous-Filing:						
Petition:						
Patent-Appeals-and-Interference:						

Description	Fee Code	Quantity	Amount	Sub-Total in USD(\$)
Post-Allowance-and-Post-Issuance:				
Extension-of-Time:				
Miscellaneous:				
	Tot	al in USD	(\$)	670



UNITED STATES PATENT AND TRADEMARK OFFICE

Commissioner for Patents United States Patent and Trademark Office P.O. Box 1450 Alexandria, VA 22313-1450 www.uspto.gov

Decision Date: August 31, 2015

In re Application of:

DECISION ON PETITION
UNDER CFR 1.313(c)(2)

Hyun Lee

Application No : 14489269
Filed : 17-Sep-2014

Attorney Docket No: 062453-032

This is an electronic decision on the petition under 37 CFR 1.313(c)(2), filed August 31, 2015, to withdraw the above-identified application from issue after payment of the issue fee.

The petition is **GRANTED.**

The above-identified application is withdrawn from issue for consideration of a submission under 37 CFR 1.114 (request for continued examination). See 37 CFR 1.313(c)(2).

Petitioner is advised that the issue fee paid in this application cannot be refunded. If, however, this application is again allowed, petitioner may request that it be applied towards the issue fee required by the new Notice of Allowance.

Telephone inquiries concerning this decision should be directed to the Patent Electronic Business Center (EBC) at 866-217-9197.

This application file is being referred to Technology Center AU 2138 for processing of the request for continuing examination under 37 CFR 1.114.

Office of Petitions

Electronic Acknowledgement Receipt						
EFS ID:	23348298					
Application Number:	14489269					
International Application Number:						
Confirmation Number:	1077					
Title of Invention:	FLASH-DRAM HYBRID MEMORY MODULE					
First Named Inventor/Applicant Name:	Hyun Lee					
Customer Number:	22204					
Filer:	Khaled Shami/George Hinton					
Filer Authorized By:	Khaled Shami					
Attorney Docket Number:	062453-032					
Receipt Date:	31-AUG-2015					
Filing Date:	17-SEP-2014					
Time Stamp:	16:50:54					
Application Type:	Utility under 35 USC 111(a)					

Payment information:

Submitted with Payment	yes
Payment Type	Deposit Account
Payment was successfully received in RAM	\$670
RAM confirmation Number	3731
Deposit Account	192380
Authorized User	NIXON PEABODY LLP

The Director of the USPTO is hereby authorized to charge indicated fees and credit any overpayment as follows:

File Listing	g:				
Document Number	Document Description	File Name	File Size(Bytes)/ Message Digest	Multi Part /.zip	Pages (if appl.
1	Request for Continued Examination (RCE)	20150831_RCE_062453-032. pdf	1363955	no	3
		·	229f403e0cba510d08b0143d5500557fa8d 0e6b8		
Warnings:					
Information:		,	·	ı	
2	Information Disclosure Statement (IDS) Form (SB08)	20150831_IDS_062453-032.pdf	5f7306eedc4ceda528c759f5c25fd059994b	no	16
 			ba86	<u> </u>	<u>I</u>
Information:					
		2-1 6	166106		
3	Quick Path Information Disclosure Statement	20150831_QPIDS_Statement_0 62453-032.pdf	6c8974189d3e6e709c26aa1ae45a47f4dfab 961b	no	2
Warnings:				<u> </u>	
Information:					
4	Petition automatically granted by EFS	petition-request.pdf	31498	no	2
·	,	Fame	6ba94e9dab0198fe4e072b9045d023ccfefa 18d3		_
Warnings:				<u> </u>	
Information:					
_			32325		
5	5 Fee Worksheet (SB06) fee-info.pdf		021c4fd92dee92967ea038cfcc791205225f e181	no	2
Warnings:					
Information:					
	-	Total Files Size (in bytes):	22	19763	

This Acknowledgement Receipt evidences receipt on the noted date by the USPTO of the indicated documents, characterized by the applicant, and including page counts, where applicable. It serves as evidence of receipt similar to a Post Card, as described in MPEP 503.

New Applications Under 35 U.S.C. 111

If a new application is being filed and the application includes the necessary components for a filing date (see 37 CFR 1.53(b)-(d) and MPEP 506), a Filing Receipt (37 CFR 1.54) will be issued in due course and the date shown on this Acknowledgement Receipt will establish the filing date of the application.

National Stage of an International Application under 35 U.S.C. 371

If a timely submission to enter the national stage of an international application is compliant with the conditions of 35 U.S.C. 371 and other applicable requirements a Form PCT/DO/EO/903 indicating acceptance of the application as a national stage submission under 35 U.S.C. 371 will be issued in addition to the Filing Receipt, in due course.

New International Application Filed with the USPTO as a Receiving Office

If a new international application is being filed and the international application includes the necessary components for an international filing date (see PCT Article 11 and MPEP 1810), a Notification of the International Application Number and of the International Filing Date (Form PCT/RO/105) will be issued in due course, subject to prescriptions concerning national security, and the date shown on this Acknowledgement Receipt will establish the international filing date of the application.

	Application Number		14489269	
	Filing Date		2014-09-17	
	First Named Inventor Hyun		n Lee	
(Not for submission under 37 CFR 1.99)	Art Unit		2138	
	Examiner Name	Steph	en C. Elmore	
	Attorney Docket Number		062453-032	

		Remove				
Examiner Initial*	Cite No	Patent Number	Kind Code ¹	Issue Date	Name of Patentee or Applicant of cited Document	Pages,Columns,Lines where Relevant Passages or Relevant Figures Appear
	1	2043099		1936-02-02	Hanna	
	2	3562555		1971-02-09	Ahrons	
	3	3916390		1975-10-28	Chang et al.	
	4	4234920		1980-11-18	Van Ness et al.	
	5	4420821		1983-12-13	Hoffman	
	6	4449205		1984-05-15	Hoffman	
	7	4965828		1990-10-23	Ergott, Jr. et al.	
	8	5430742		1995-07-04	Jeddeloh et al.	

Application Number		14489269		
Filing Date		2014-09-17		
First Named Inventor Hyun		Lee		
Art Unit		2138		
Examiner Name Steph		en C. Elmore		
Attorney Docket Number		062453-032		

9	5519663		1996-05-21	Harper, Jr. et al.	
10	5519831	А	1996-05-21	Holzhammer	
11	5563839		1996-10-08	Herdt et al.	
12	5577213		1996-11-19	Avery et al.	
13	5619644		1997-04-08	Crockett et al.	
14	5675725		1997-10-07	Malcolm	
15	5870350		1999-02-09	Bertin et al.	
16	5874995		1999-02-23	Naimpally et al.	
17	5890192		1999-03-30	Lee et al.	
18	5953215		1999-09-14	Karabatsos	
19	6023421		2000-02-08	Clinton et al.	

Application Number		14489269		
Filing Date		2014-09-17		
First Named Inventor	Hyun	Lee		
Art Unit		2138		
Examiner Name Steph		en C. Elmore		
Attorney Docket Number		062453-032		

20	6112310		2000-08-29	Jun et al.	
21	6145068		2000-11-07	Lewis	
22	6158015		2000-12-05	Klein	
23	6199142	B1	2001-03-06	Saulsbury et al.	
24	6216247	B1	2001-04-10	Creta et al.	
25	6269382		2001-07-31	Cabrera et al.	
26	6336174		2002-01-01	Li et al.	
27	6336176		2002-01-01	Leyda et al.	
28	6421279	B1	2002-07-16	Tobita et al.	
29	6459647	B1	2002-10-01	Kengeri	
30	6487623		2002-11-26	Emerson et al.	

Application Number		14489269		
Filing Date		2014-09-17		
First Named Inventor	Hyun	Lee		
Art Unit		2138		
Examiner Name Steph		en C. Elmore		
Attorney Docket Number		062453-032		

31	6658507		2003-12-02	Chan	
32	6691209		2004-02-10	O'Connell	
33	6721860		2004-02-10	Klein	
34	6769081	B1	2004-07-27	Parulkar	
35	6799241	B2	2004-09-28	Kahn et al.	
36	6799244		2004-09-28	Tanaka et al.	
37	6816982		2004-11-09	Ravid	
38	6487102	B1	2002-11-26	Halbert et al.	
39	6944042	B2	2005-09-13	Komatsuzaki	
40	6948029	B2	2005-09-20	Yano	
41	6952368		2005-10-04	Miura et al.	

Application Number		14489269		
Filing Date		2014-09-17		
First Named Inventor	Hyun	Lee		
Art Unit		2138		
Examiner Name Steph		en C. Elmore		
Attorney Docket Number		062453-032		

	I		T	T	T
42	7053470	B1	2006-05-30	Sellers et al.	
43	7062618	B2	2006-06-13	Tsunoda et al.	
44	7089412	B2	2006-08-08	Chen	
45	7102391	B1	2006-09-05	Sun et al.	
46	7111142		2006-09-19	Spencer et al.	
47	7155627	B2	2006-12-26	Matsui	
48	7200021	B2	2007-04-03	Raghuram	
49	7234099	B2	2007-06-19	Gower et al.	
50	7353325		2008-04-01	Lofgren et al.	
51	7409491	B2	2008-12-05	Doblar et al.	
52	7409590		2008-08-05	Moshayedi et al.	

Application Number		14489269	
Filing Date		2014-09-17	
First Named Inventor	Hyun	Lee	
Art Unit		2138	
Examiner Name Steph		en C. Elmore	
Attorney Docket Number		062453-032	

53	7411859	B2	2008-08-12	Sohn et al.	
54	7421552	B2	2008-09-02	Long	
55	7467251	B2	2008-12-16	Park et al.	
56	7600142		1990-10-17	Groos	
57	7716411	B2	2010-05-11	Panabaker et al.	
58	7818488	B2	2010-10-19	Park et al.	
59	8086955		2011-12-27	Zhou et al.	
60	8102614		2012-01-24	Song et al.	
61	8233303	B2	2012-07-31	Best et al.	
62	8301833		2012-10-30	Chen et al.	
63	8407395		2013-03-26	Kim et al.	

Application Number		14489269		
Filing Date		2014-09-17		
First Named Inventor	Hyun	Lee		
Art Unit		2138		
Examiner Name Steph		en C. Elmore		
Attorney Docket Number		062453-032		

	64	8412879		2013-04-02	Chang et al.	
	65	8516187		2013-08-20	Chen et al.	
	66	8671243		2014-03-11	Chen et al.	
	67	8677060		2014-03-18	Chen et al.	
	68	8874831	B2	2014-10-28	Lee et al.	
	69	8880791	B2	2014-11-04	Chen et al.	
	70	8904098	B2	2014-12-02	Amidi et al.	
	71	8904099	B2	2014-12-02	Chen et al.	
If you wis	h to add	additional U.S. Paten			ease click the Add button.	Add
	ı		U.S.P	ATENT APPLIC	CATION PUBLICATIONS	Remove
Examiner Initial*	Cite No	Publication Number	Kind Code ¹	Publication Date	Name of Patentee or Applicant of cited Document	Pages,Columns,Lines where Relevant Passages or Relevant Figures Appear
	1	20020083368		2002-06-27	Abe et al.	

Application Number		14489269		
Filing Date		2014-09-17		
First Named Inventor	Hyun	Lee		
Art Unit		2138		
Examiner Name Steph		en C. Elmore		
Attorney Docket Number		062453-032		

2	20020199061		2002-12-26	Friedman et al.	
3	20030158995	A1	2003-08-21	Lee et al.	
4	20040088508		2004-05-06	Ballard et al.	
5	20040163027	A1	2004-08-19	MacLaren et al.	
6	20040190210		2004-09-30	Leete	
7	20050044302	A1	2005-02-25	Pauley et al.	
8	20050060488	A1	2005-03-17	Poechmueller	
9	20050132250	A1	2005-06-16	Hansen et al.	
10	20050141273	A1	2005-06-30	Park et al.	
11	20060039197	A1	2006-02-23	Khouri et al.	
12	20060069896	A1	2006-03-30	Sanders	

Application Number		14489269	
Filing Date		2014-09-17	
First Named Inventor	Hyun	Lee	
Art Unit		2138	
Examiner Name Steph		en C. Elmore	
Attorney Docket Number		062453-032	

13	20060080515	A1	2006-04-13	Spiers et al.	
14	20060294295	A1	2006-12-28	Fukuzo	
15	20070136523		2007-06-14	Bonella et al.	
16	20070192627		2007-08-16	Oshikiri	
17	20080104344		2008-05-01	Shimozono et al.	
18	20080195806		2008-08-14	Cope	
19	20090031099	A1	2009-01-29	Sartore	
20	20100274953		2010-10-28	Lee et al.	
21	20110320804		2011-12-29	Chan et al.	
22	20120204079		2012-08-09	Takefman et al.	
23	20120271990		2012-10-25	Chen et al.	

Application Number		14489269
Filing Date		2014-09-17
First Named Inventor	Hyun	Lee
Art Unit		2138
Examiner Name Steph		en C. Elmore
Attorney Docket Number		062453-032

	24		20130019076		2013-01	-17	Amidi et al.				
	25		20130086309		2013-04	I-04	Lee et al.				
	26		20130254456		2013-09	9-26	Chen et al.				
	27		20130254497		2013-09-26		Chen et al.				
	28		20140059170		2014-02-27		Gasparakis et	al.			
	29		20140156919	A1	2014-06	S-05	Chen et al.				
	30		20140156920	A1	2014-06	S-05	Chen et al.				
If you wisl	h to ad	ld a	dditional U.S. Publi	shed Ap	plication	citatio	n information p	lease click the Add	d butto	on. Add	
					FOREIG	GN PAT	ENT DOCUM	ENTS		Remove	
Examiner Initial*	Cite No			Country Code ² j		Kind Code ⁴	Publication Date	Name of Patentee Applicant of cited Document		Pages,Columns,Lines where Relevant Passages or Relevant Figures Appear	T5
	1	201	3016723	WO		A3	2013-01-31	NETLIST INC.			
	2	273	7383	EP	EP		2014-06-04	NETLIST INC.			
If you wisl	h to ad	ld a	dditional Foreign Pa	atent Do	cument	citation	information pl	ease click the Add	buttor	Add	

Application Number		14489269
Filing Date		2014-09-17
First Named Inventor	Hyun	Lee
Art Unit		2138
Examiner Name Steph		en C. Elmore
Attorney Docket Number		062453-032

		NON-PATENT LITERATURE DOCUMENTS Remove	
Examiner Initials*	Cite No	Include name of the author (in CAPITAL LETTERS), title of the article (when appropriate), title of the item (book, magazine, journal, serial, symposium, catalog, etc), date, pages(s), volume-issue number(s), publisher, city and/or country where published.	T5
	1	Office Action in U.S. Patent Application No. 12/240,916, mailed July 29, 2011.	
	2	Office Action in U.S. Patent Application No. 12/240,916, mailed February 1, 2012.	
	3	Advisory Action in U.S. Patent Application No. 12/240,916, mailed March 13, 2012.	
	4	Office Action in U.S. Patent Application No. 12/240,916, mailed April 3, 2012.	
	5	Office Action in U.S. Patent Application No. 13/536,173, mailed April 15, 2013.	
	6	Office Action in U.S. Patent Application No. 13/905,048, mailed August 1, 2013.	
	7	Notice of Allowance in U.S. Patent Application No. 13/559,476, mailed May 6, 2014.	
	8	International Search Report and Written Opinion in PCT/US12/48750, dated October 10, 2012.	
	9	International Preliminary Report on Patentability in PCT/US12/48750, mailed April 3, 2014.	

Application Number		14489269	
Filing Date		2014-09-17	
First Named Inventor	Hyun	Lee	
Art Unit		2138	
Examiner Name Steph		en C. Elmore	
Attorney Docket Numb	er	062453-032	

10	Office Action in U.S. Patent Application No. 13/625,563, mailed August 5, 2013.	
11	Office Action in U.S. Patent Application No. 13/625,563, mailed May 9, 2014.	
12	Office Action in U.S. Patent Application No. 13/905,053, mailed August 1, 2013.	
13	Office Action in U.S. Patent Application No. 14/173,219, mailed March 13, 2014.	
14	Office Action in U.S. Patent Application No. 14/173,242, mailed March 14, 2014.	
15	JEDEC Standard 21–C, "Configurations for Solid State Memories," pp. 4.5.5–1 to 4.5.5–18.	
16	Diablo Technologies, Inc.'s Invalidity Contentions, Case No. 13-CV-05889 YGR, dated June 6, 2014.	
17	Smart Storage Systems, Inc's Invalidity Contentions, Case No. 4:13-cv-05889-YGR, dated June 6, 2014.	
18	JEDEC Standard, "Configurations for Solid State Memories", JEDEC Standard 21–C, Release 9, August 1999, 114 pages.	
19	WONG, A. "The BIOS Optimization Guide", Adrian's Rojak Pot, Rev. 6.2, 1998-2001, 67 pages.	
20	American National Standard Dictionary of Electrical and Electrical Terms, IEEE, Fourth Edition, Revised, ANS/IEEE Std 100-1988, Institute of Electrical Engineers, November 3, 1988, pp. 215, 722, 964 and 1103.	

Application Number		14489269
Filing Date		2014-09-17
First Named Inventor	Hyun	Lee
Art Unit		2138
Examiner Name Steph		en C. Elmore
Attorney Docket Numb	er	062453-032

21	Webster's II New College Dictionary, Houghton Mifflin Company, Boston, MA, 2001, pp. 259, 1115.	
22	Bruce, J., "Synchronous DRAM Architectures, Organizations, and Alternate Technologies", Electrical and Computer Engineering Dept., Univ. of Maryland, December 10, 2002, 22 pages.	
23	David, H. et al., "Fully Buffered DIMM (FB-DIMM) Design Considerations", Intel Developer Forum, Intel Corp., February 18, 2004, 36 pages.	
24	Horowitz, P. et al., "The Art of Electronics", Cambridge University Press 2nd Ed. 1989, pp. 471, 495-496.	
25	Innis, J., "MPC8560 PowerQUICC III Compact Flash Interface Design", Freescale Semiconductor, Inc., 2004-2006, pp. 1-23.	
26	Jacob, B., "Memory Systems Cache, DRAM, Disk", Morgan Kaufman Publishers, Burlington, MA, 2008, Preface and Ch. 7 pp. 315-322.	
27	Jandhyala, S. et al., "Design-For-Test Analysis of a Buffered SDRAM DIMM", Semiconductor Group, Texas Instruments, Proceedings of International Workshop in Memory Technology, Design and Testing, Singapore, August 13014, 1996, 15 pages.	
28	JEDEC Standard, Double Data Rate (DDR): SDRAM Specification: JESD79C (Revision JESD79B), March 2003, pp. 1-75.	
29	JEDEC Standard, FBDIMM Specification: DDR2 SDRAM Fully Buffered DIMM (FBDIMM) Design Specification: JESD205, JEDEC SOLID STATE TECH. ASSOC., March 2007, pp. 1-129.	
30	Mutnuary, B. et al., "Analysis of Fully Buffered DIMM Interface in High-speed Server Applications", IBM Corp, xSeries eServer Development, 2006 Electronic Components and Technology Conference, pp. 203-208.	
31	Petition for Inter Partes Review of U.S. Patent No. 8,516,187 (on behalf of SanDisk, Corp.), filed June 19, 2014.	

Application Number		14489269
Filing Date		2014-09-17
First Named Inventor	Hyun	Lee
Art Unit		2138
Examiner Name Steph		en C. Elmore
Attorney Docket Number		062453-032

	32	Petition for Inter Partes Review of U.S. Patent No. 8,301,833 (on behalf of SanDisk, Corp.), filed June 20, 2014.	Petition for Inter Partes Review of U.S. Patent No. 8,301,833 (on behalf of SanDisk, Corp.	
	33	"Using Two Chip Selects to Enable Quad Rank", an IP.com Prior Art Database Technical Disclosure, IP.com Electronic Publication: December 17, 2005, 2 pages.		
	34	Petition for Inter Partes Review of U.S. Patent No. 8,516,187 (on behalf of SMART Modular Technologies, Inc.), filed August 22, 2014.		
	35	Petition for Inter Partes Review of U.S. Patent No. 8,301,833 (on behalf of SMART Modular Technologies, Inc.), filed August 22, 2014.		
	36	"Out of Stealth Mode, Start-Up MetaRAM Unveils New Technology That Quadruples DRAM Capacity", Press Release edited by Storage Newsletter on February 28, 2008 at StorageNewsLetter.com, 8 pages.		
	37	"MetaRAM Develops New Technology That Quadruples Memory Capacity of Servers and Workstations; Reduces Price by Up to 90 Percent", Press Release provided by MetaRAM and published on MarketWired.com, February 25, 2008, 3 pages.		
	38	"240pin DDR2 MetaSDRAM Registered DIMM based on 1 GB version C", Hynix Semiconductor, Product Description Rev. 0.2, September 2008, 32 pages.		
If you wisl	h to ac	d additional non-patent literature document citation information please click the Add button Add		
		EXAMINER SIGNATURE		
Examiner	Signa	ure Date Considered		
		ial if reference considered, whether or not citation is in conformance with MPEP 609. Draw line through a onformance and not considered. Include copy of this form with next communication to applicant.		
Standard ST 4 Kind of doo	Γ.3). ³ F cument	USPTO Patent Documents at <u>www.USPTO.GOV</u> or MPEP 901.04. ² Enter office that issued the document, by the two-letter code (WIPO or Japanese patent documents, the indication of the year of the reign of the Emperor must precede the serial number of the patent docume by the appropriate symbols as indicated on the document under WIPO Standard ST.16 if possible. ⁵ Applicant is to place a check mark here a salation is attached.		

(Not for submission under 37 CFR 1.99)

Application Number		14489269
Filing Date		2014-09-17
First Named Inventor Hyun		Lee
Art Unit		2138
Examiner Name	Stephen C. Elmore	
Attorney Docket Number		062453-032

		CE	RTIFICATION S	STATEMENT	
Plea	Please see 37 CFR 1.97 and 1.98 to make the appropriate selection(s):				
	That each item of information contained in the information disclosure statement was first cited in any communication from a foreign patent office in a counterpart foreign application not more than three months prior to the filing of the information disclosure statement. See 37 CFR 1.97(e)(1).				
OR	!				
	foreign patent of after making rea any individual d	ffice in a counterpart foreign a asonable inquiry, no item of inf	application, and, ormation contair	to the knowledge of the ned in the information di	cited in a communication from a ne person signing the certification isclosure statement was known to iling of the information disclosure
	See attached ce	rtification statement.			
	The fee set forth in 37 CFR 1.17 (p) has been submitted herewith.				
×	A certification statement is not submitted herewith.				
SIGNATURE A signature of the applicant or representative is required in accordance with CFR 1.33, 10.18. Please see CFR 1.4(d) for the form of the signature.					
Sigr	nature	/Khaled Shami/]	Date (YYYY-MM-DD)	2015-08-31
Nan	ne/Print	Khaled Shami	F	Registration Number	38745
		•	•		•

This collection of information is required by 37 CFR 1.97 and 1.98. The information is required to obtain or retain a benefit by the public which is to file (and by the USPTO to process) an application. Confidentiality is governed by 35 U.S.C. 122 and 37 CFR 1.14. This collection is estimated to take 1 hour to complete, including gathering, preparing and submitting the completed application form to the USPTO. Time will vary depending upon the individual case. Any comments on the amount of time you require to complete this form and/or suggestions for reducing this burden, should be sent to the Chief Information Officer, U.S. Patent and Trademark Office, U.S. Department of Commerce, P.O. Box 1450, Alexandria, VA 22313-1450. DO NOT SEND FEES OR COMPLETED FORMS TO THIS ADDRESS. **SEND TO: Commissioner for Patents, P.O. Box 1450, Alexandria, VA 22313-1450.**

Privacy Act Statement

The Privacy Act of 1974 (P.L. 93-579) requires that you be given certain information in connection with your submission of the attached form related to a patent application or patent. Accordingly, pursuant to the requirements of the Act, please be advised that: (1) the general authority for the collection of this information is 35 U.S.C. 2(b)(2); (2) furnishing of the information solicited is voluntary; and (3) the principal purpose for which the information is used by the U.S. Patent and Trademark Office is to process and/or examine your submission related to a patent application or patent. If you do not furnish the requested information, the U.S. Patent and Trademark Office may not be able to process and/or examine your submission, which may result in termination of proceedings or abandonment of the application or expiration of the patent.

The information provided by you in this form will be subject to the following routine uses:

- 1. The information on this form will be treated confidentially to the extent allowed under the Freedom of Information Act (5 U.S.C. 552) and the Privacy Act (5 U.S.C. 552a). Records from this system of records may be disclosed to the Department of Justice to determine whether the Freedom of Information Act requires disclosure of these record s.
- 2. A record from this system of records may be disclosed, as a routine use, in the course of presenting evidence to a court, magistrate, or administrative tribunal, including disclosures to opposing counsel in the course of settlement negotiations.
- 3. A record in this system of records may be disclosed, as a routine use, to a Member of Congress submitting a request involving an individual, to whom the record pertains, when the individual has requested assistance from the Member with respect to the subject matter of the record.
- 4. A record in this system of records may be disclosed, as a routine use, to a contractor of the Agency having need for the information in order to perform a contract. Recipients of information shall be required to comply with the requirements of the Privacy Act of 1974, as amended, pursuant to 5 U.S.C. 552a(m).
- 5. A record related to an International Application filed under the Patent Cooperation Treaty in this system of records may be disclosed, as a routine use, to the International Bureau of the World Intellectual Property Organization, pursuant to the Patent Cooperation Treaty.
- 6. A record in this system of records may be disclosed, as a routine use, to another federal agency for purposes of National Security review (35 U.S.C. 181) and for review pursuant to the Atomic Energy Act (42 U.S.C. 218(c)).
- 7. A record from this system of records may be disclosed, as a routine use, to the Administrator, General Services, or his/her designee, during an inspection of records conducted by GSA as part of that agency's responsibility to recommend improvements in records management practices and programs, under authority of 44 U.S.C. 2904 and 2906. Such disclosure shall be made in accordance with the GSA regulations governing inspection of records for this purpose, and any other relevant (i.e., GSA or Commerce) directive. Such disclosure shall not be used to make determinations about individuals.
- 8. A record from this system of records may be disclosed, as a routine use, to the public after either publication of the application pursuant to 35 U.S.C. 122(b) or issuance of a patent pursuant to 35 U.S.C. 151. Further, a record may be disclosed, subject to the limitations of 37 CFR 1.14, as a routine use, to the public if the record was filed in an application which became abandoned or in which the proceedings were terminated and which application is referenced by either a published application, an application open to public inspections or an issued patent.
- 9. A record from this system of records may be disclosed, as a routine use, to a Federal, State, or local law enforcement agency, if the USPTO becomes aware of a violation or potential violation of law or regulation.

Document code: WFEE

United States Patent and Trademark Office Sales Receipt for Accounting Date: 09/08/2015

SALE #00000001 Mailroom Dt: 08/31/2015 01 FC: 2806 90.00 DA MLEIGH 192380 14489269

90.00 DA

U.S. DEPARTMENT OF COMMERCE PATENT AND TRADEMARK OFFICE				
PATENT WIT	HDRAWAL NOTICE			
DATE WITHDRAWN	WITHDRAWAL NUMBER			
9/1/2015	30323			
The following application	on has been WITHDRAWN from the			
<u>9/</u>	/ <u>8/2015</u> issue.			
SERIAL NO.	PATENT NUMBER			
14489269	9128830			
TITLE				
FLASH-DRAM HYBRID MEMORY MODULE				
NAME AND ADDRESS	·			
HYUN LEE Ladera Ranch, CA				
REASON FOR WITHDRAWAL	· · · · · · · · · · · · · · · · · · ·			
Auto-petition to withdraw - Granted -				
APPROVED	·			

/Kimberly Terrell/, Manager

Patent Publication Branch Office of Data Management

FORM PTO-302 -- (REV. 05-2009)



UNITED STATES PATENT AND TRADEMARK OFFICE

UNITED STATES DEPARTMENT OF COMMERCE United States Patent and Trademark Office Address: COMMISSIONER FOR PATENTS P.O. Box 1450 Alexandria, Virginia 22313-1450 www.uspto.gov

APPLICATION NO.	FILING DATE	FIRST NAMED INVENTOR	ATTORNEY DOCKET NO.	CONFIRMATION NO.
14/489,269	09/17/2014	Hyun Lee	062453-032	1077
22204 NIXON PEAB	7590 09/15/201 ODY LLP	EXAM	IINER	
799 Ninth Stree SUITE 500	· · · · · · · · · · · · · · · · · · ·	ELMORE, STEPHEN C		
WASHINGTO!	N, DC 20001		ART UNIT	PAPER NUMBER
			2138	
			NOTIFICATION DATE	DELIVERY MODE
			09/15/2015	ELECTRONIC

Please find below and/or attached an Office communication concerning this application or proceeding.

The time period for reply, if any, is set in the attached communication.

Notice of the Office communication was sent electronically on above-indicated "Notification Date" to the following e-mail address(es):

nppatent@nixonpeabody.com

Corrected					
Notice	of	Allowability			

Application No.	Applicant(s)	
14/489,269	LEE ET AL.	
Examiner STEPHEN ELMORE	Art Unit 2138	AIA (First Inventor to File) Status No

The MAILING DATE of this communication appears on the cover sheet with the correspondence address All claims being allowable, PROSECUTION ON THE MERITS IS (OR REMAINS) CLOSED in this application. If not included nerewith (or previously mailed), a Notice of Allowance (PTOL-85) or other appropriate communication will be mailed in due course. THIS NOTICE OF ALLOWABILITY IS NOT A GRANT OF PATENT RIGHTS. This application is subject to withdrawal from issue at the initiative of the Office or upon petition by the applicant. See 37 CFR 1.313 and MPEP 1308.				
 ☑ This communication is responsive to the RCE and QPIDS Form PTO/SB/09 filed 8/31/2015. ☑ A declaration(s)/affidavit(s) under 37 CFR 1.130(b) was/were filed on 				
An election was made by the applicant in response to a restriction requirement set forth during the interview on; the restriction requirement and election have been incorporated into this action.				
B. ☑ The allowed claim(s) is/are <u>2-25</u> . As a result of the allowed claim(s), you may be eligible to benefit from the Patent Prosecution Highway program at a participating intellectual property office for the corresponding application. For more information, please see http://www.uspto.gov/patents/init_events/pph/index.jsp or send an inquiry to PPHfeedback@uspto.gov .				
4. Acknowledgment is made of a claim for foreign priority under 35 U.S.	C. § 119(a)-(d) or (f).			
Certified copies:				
a) ☐ All b) ☐ Some *c) ☐ None of the:				
 Certified copies of the priority documents have been rec 	eived.			
2. Certified copies of the priority documents have been rec	··· ——			
3. Copies of the certified copies of the priority documents h	lave been received in this national stage application from the			
International Bureau (PCT Rule 17.2(a)).				
* Certified copies not received:				
Applicant has THREE MONTHS FROM THE "MAILING DATE" of this connoted below. Failure to timely comply will result in ABANDONMENT of th				
5. CORRECTED DRAWINGS (as "replacement sheets") must be submi	itted.			
including changes required by the attached Examiner's Amendment / Comment or in the Office action of Paper No./Mail Date				
Identifying indicia such as the application number (see 37 CFR 1.84(c)) should be written on the drawings in the front (not the back) of each sheet. Replacement sheet(s) should be labeled as such in the header according to 37 CFR 1.121(d).				
 DEPOSIT OF and/or INFORMATION about the deposit of BIOLOGIC attached Examiner's comment regarding REQUIREMENT FOR THE D 				
Add all mand (a)				
Attachment(s) 1. ☐ Notice of References Cited (PTO-892)	5. X Examiner's Amendment/Comment			
2. ☑ Information Disclosure Statements (PTO/SB/08), Paper No./Mail Date 8/31/2015	6. Examiner's Statement of Reasons for Allowance			
3. Examiner's Comment Regarding Requirement for Deposit	7. Other			
of Biological Material 4. ☐ Interview Summary (PTO-413), Paper No./Mail Date				
/STEPHEN ELMORE/				
Primary Examiner, Art Unit 2138				

U.S. Patent and Trademark Office PTOL-37 (Rev. 08-13)

Notice of Allowability

Part of Paper No./Mail Date 20150906

Application/Control Number: 14/489,269 Page 2

Art Unit: 2138

The present application is being examined under the pre-AIA first to invent provisions.

EXAMINER'S COMMENT and REASONS FOR ALLOWANCE

Priority

- 1. Applicant claims Domestic Benefit to the following parent patent applications based upon the following continuity claim dependencies:
 - a. Continuation of prior application 13/559,476 filed 7/26/2012;
 - b. Non-provisional 61/512,871 filed 7/28/2011;
 - c. Continuation-in-part of 12/240,916 filed 6/2/2008;
 - d. Continuation-in-part of 12/131,873 filed June 2, 2008;
 - e. Non-provisional 60/941,586 filed 6/1/2007.

Applicant's claim for the benefit of a prior-filed application under 35 U.S.C. 119(e) or under 35 U.S.C. 120, 121, 365(c), or 386(c) is acknowledged. However, Applicant has not complied with one or more conditions for receiving the benefit of an earlier filing date under 35 U.S.C. 120 as follows:

The later-filed application must be an application for a patent for an invention which is also disclosed in the prior application (the parent or original non-provisional application or provisional application). The disclosure of the invention in the parent application and in the later-filed application must be sufficient to comply with the requirements of 35 U.S.C. 112(a) or the first paragraph of pre-AIA 35 U.S.C. 112, except for the best mode requirement. See *Transco Products, Inc. v. Performance Contracting, Inc.*, 38 F.3d 551, 32 USPQ2d 1077 (Fed. Cir. 1994).

The disclosures of the prior-filed applications, 1.(c)-(e), i.e., Continuation-in-part of 12/240,916, Continuation-in-part of 12/131,873, and Non-provisional 60/941,586, fail to provide adequate support or enablement in the manner provided by 35 U.S.C. 112(a) or pre-AIA 35 U.S.C. 112, first paragraph for one or more claims of this application.

Application/Control Number: 14/489,269

Art Unit: 2138

Specifically, Claims 2-25 of the present application recite the claimed feature "data

manager" which lacks proper antecedent basis or clear support under 35 U.S.C. 112(a) or pre-

AIA 35 U.S.C. 112, first paragraph in the above identified parent applications, specifically, items

1.(c)-(e).

The effective priority date that claims 2-25 are entitled to therefore becomes 7/28/2011

based upon the earliest proper priority claim being that to Non-provisional 61/512,871.

Request for Continuation Examination (RCE) under 37 CFR 1.114

and Certification and Request For Consideration of an Information Disclosure Statement

Filed After Payment of the Issue Fee Under the QPIDS Pilot Program

2. Applicant filed a Request for Continued Examination (RCE) of the present application

under 37 CFR 1.114 on 8/31/2015 which included Certification Form PTO/SB/09 and an

Information Disclosure Statement (IDS), also filed 8/31/2015.

3. Applicant's Certification Form PTO/SB/09 is improper because Applicant failed to check

the appropriate selection in item 2 of the form by which the Applicant certifies the status of the

information contained in the IDS as complying with one of either 37 CFR 1.97(e)(1) or 37 CFR

1.97(e)(2). Applicant must check one of the two boxes in item 2 otherwise Form PTO/SB/09,

lacking such certification, means the form is incomplete and improper.

Information Disclosure Statement

4. The information disclosure statement filed 8/31/2015 fails to comply with 37

CFR 1.97(d) because it lacks a statement as specified in 37 CFR 1.97(e), see paragraph 3 above.

Page 3

Application/Control Number: 14/489,269 Page 4

Art Unit: 2138

It has been placed in the application file, but the information referred to therein has not been considered.

REASONS FOR ALLOWANCE

The following is an examiner's statement of reasons for allowance:

In independent claims 2 and 18 the following features taken **in combination with** the remaining limitations of the independent claim are not found in and/or are not obvious in view of the closest prior art of record, <u>Song et al.</u>, U.S. Patent 8,102,614, giving the feature "data manager" the scope of meaning disclosed in the specification, page 26, paragraph [0088], which identifies the feature "data manager" additionally as element **DMgr 504**,

Claim 2,

"a data manager coupled to the data bus, the first data bus, and the second data bus, wherein the memory module is couplable to a memory controller of a host system using the data bus, a control bus, and an address bus; a non-volatile memory subsystem coupled to the data manager using the first data bus, the non-volatile memory subsystem operable to communicate data signals with the data manager by way of the first data bus; a volatile memory subsystem coupled to the data manager using the second data bus, the volatile memory subsystem operable to communicate data signals with the data manager by way of the second data bus" and "a controller operable to receive one or more memory access commands from the memory controller of the host system by way of the control bus and the address bus, the controller operable to generate at least one of a first, second and third plurality of signals in response to the one or more memory access commands received from the memory controller of the host system, the controller operable to direct (i) operation of the non-volatile memory subsystem

Application/Control Number: 14/489,269 Page 5

Art Unit: 2138

using the first plurality of signals, (ii) operation of the volatile memory subsystem using the second plurality of signals, and (iii) operation of the data manager using the third plurality of signals";

Claim 18,

"a data manager couplable to a memory controller of a host system using a data bus" and "a non-volatile memory subsystem coupled to the data manager using a first data bus, the non-volatile memory subsystem operable to communicate data signals with the data manager by way of the first data bus using a second protocol; a volatile memory subsystem coupled to the data manager using a second data bus, the volatile memory subsystem operable to communicate data signals with the data manager by way of the second data bus using the first protocol; and a controller operable to receive one or more commands from the memory controller of the host system via a control bus and an address bus using the first protocol, and in response to the one or more commands from the memory controller of the host system, the controller is operable to direct (i) operation of the non-volatile memory subsystem using a first plurality of signals, (ii) operation of the data manager using a third plurality of signals, wherein in response to any one or more of the first, second, and third plurality of signals the data manager communicates data signals with at least one of the memory controller of the host system, the volatile memory subsystem, and the non-volatile memory subsystem".

Any comments considered necessary by applicant must be submitted no later than the payment of the issue fee and, to avoid processing delays, should preferably accompany the issue

Application/Control Number: 14/489,269

Art Unit: 2138

fee. Such submissions should be clearly labeled "Comments on Statement of Reasons for Allowance."

Any inquiry concerning this communication or earlier communications from the examiner should be directed to STEPHEN ELMORE whose telephone number is (571)272-4436. The examiner can normally be reached on Mon-Fri from 9:30-5:00.

If attempts to reach the examiner by telephone are unsuccessful, the examiner's supervisor, Mano Padmanabhan can be reached on (571) 272-4210. The fax phone number for the organization where this application or proceeding is assigned is 571-273-8300.

Information regarding the status of an application may be obtained from the Patent Application Information Retrieval (PAIR) system. Status information for published applications may be obtained from either Private PAIR or Public PAIR. Status information for unpublished applications is available through Private PAIR only. For more information about the PAIR system, see http://pair-direct.uspto.gov. Should you have questions on access to the Private PAIR system, contact the Electronic Business Center (EBC) at 866-217-9197 (toll-free). If you would like assistance from a USPTO Customer Service Representative or access to the automated information system, call 800-786-9199 (IN USA OR CANADA) or 571-272-1000.

/STEPHEN ELMORE/ Primary Examiner, Art Unit 2138

Page 6

September 6, 2015

Receipt date: 08/31/2015 14489269 - GAU: 2138

Doc code: IDS Doc description: Information Disclosure Statement (IDS) Filed

PTO/SB/08a (01-10)
Approved for use through 07/31/2012. OMB 0651-031

mation Disclosure Statement (IDS) Filed
U.S. Patent and Trademark Office; U.S. DEPARTMENT OF COMMERCE

Under the Paperwork Reduction Act of 1995, no persons are required to respond to a collection of information unless it contains a valid OMB control number.

	Application Number		14489269	
	Filing Date		2014-09-17	
INFORMATION DISCLOSURE	First Named Inventor Hyun		yun Lee	
STATEMENT BY APPLICANT (Not for submission under 37 CFR 1.99)	Art Unit		2138	
(NOTION SUBMISSION UNICE 57 OF K 1.55)	Examiner Name	Steph	en C. Elmore	
	Attorney Docket Number		062453-032	

				U.S.	PATENTS	Remove
Examiner Initial*	Cite No	Patent Number	Kind Code ¹	Issue Date	Name of Patentee or Applicant of cited Document	Pages,Columns,Lines where Relevant Passages or Relevant Figures Appear
	1	2043099	•	1986-02-02	Hanna	
	2	3562555		1971-02-09	Ahron	
	3	3916390		1975-10-28	Chang et al.	
	4	4234920		1950-11-18	Van Ness et al.	
	5	4420821		1983-12-13	Hoffman	
	6	4449205		1984-05-15	Hoffman	
	7	4965828		1990-10-23	Ergott, Jr. et al.	
	8/	5430742		1995-07-04	Jeddeloh et al.	

F	Receipt	date: 08/31/2015						14489269 - GAU: 2138		
				Application Number			14489269			
WAS D		ON BIOOL COLL		Filing Date			2014-09-17			
		ON DISCLOSU T BY APPLICA		First Named	Inventor	Hyun	Lee			
		sion under 37 CFR 1.		Art Unit			2138			
(11011013			.00,	Examiner Name Steph			en C. Elmore			
	N. A.			Attorney Doc	Attorney Docket Number 062453-032					
	•									
	9	5519663		1996-05-21	Harper, Jr.	et al.				
	10	5519831	A	1996-05-21	Holzhamme	er				
	11	5563839		1996-10-08	Herdt et al.					
	12	5577213		1996-11-19	Avery et al					
	13	5619644		1997-04-08	ockett et	al.				
	14	5675725		1997-10-07	Malcolm					
	15	5870350		1999-02-09	Bertin et al.	*				
	16	5874995		1999-02-23	Naimpally e	et al.				
	17	5890192		1999-03-30	Lee et al.					
	18	5953215		1999-09-14	Karabatsos					
	19	6023421		2000-02-08	Clinton et a	I.				

Receipt date: 08/31/2015 14489269 - GAU: 2138 Application Number 14489269 Filing Date 2014-09-17 INFORMATION DISCLOSURE First Named Inventor Hyun Lee STATEMENT BY APPLICANT Art Unit 2138 (Not for submission under 37 CFR 1.99) Stephen C. Elmore **Examiner Name** Attorney Docket Number 062453-032 20 6112310 2000-08-29 Jun et al. 21 6145068 2000-11-07 Lewis 22 6158015 2000-12-05 Klein 23 6199142 В1 2001-03 06 Saulsbury of al. В1 2001-04-10 24 6216247 eta et al. 25 6269382 2001-07/31 Cabrera et 26 6336174 2002-01-01 Li et al. 27 6336176 2002-01-01 Leyda et al. 6421279 28 В1 2002-07-16 Tobita et al. 29 6459647 В1 2002-10-01 Kengeri 30 6487623 2002-11-26 Emerson et al.

Receipt date: 08/31/2015 14489269 - GAU: 2138 Application Number 14489269 Filing Date 2014-09-17 INFORMATION DISCLOSURE First Named Inventor Hyun Lee STATEMENT BY APPLICANT Art Unit 2138 (Not for submission under 37 CFR 1.99) Stephen C. Elmore **Examiner Name** Attorney Docket Number 062453-032 31 6658507 2003-12-02 Chan 6691209 32 2004-02-10 O'Connell 33 2004-02-10 6721860 Klein 34 6769081 В1 2004-07-27 Parulkar B2 35 6799241 2004-09-28 ånn et al. 2004-09/28 36 6799244 Tanaka et 8 37 6816982 2004-11-09 Ravid 38 6487102 В1 2002-11-26 Halbert et al. 39 6944042 B2 2005-09-13 Komatsuzaki 40 6948029 B2 2005-09-20 Yano 41 6952368 2005-10-04 Miura et al.

Receipt date: 08/31/2015 14489269 - GAU: 2138 Application Number 14489269 Filing Date 2014-09-17 INFORMATION DISCLOSURE First Named Inventor Hyun Lee STATEMENT BY APPLICANT Art Unit 2138 (Not for submission under 37 CFR 1.99) **Examiner Name** Stephen C. Elmore Attorney Docket Number 062453-032 42 7053470 В1 2006-05-30 Sellers et al. 43 7062618 B2 2006-06-13 Tsunoda et al. 7089412 B2 2006-08-08 Chen 44 45 7102391 В1 2006-0 **c**05 Sun et al. 2006-09-19 46 7111142 encer et al. 47 7155627 B2 2006-12/26 Matsui 48 7200021 B2 2007-04-03 Raghuram 7234099 B2 49 2007-06-19 Gower et al. 50 7353325 2008-04-01 Lofgren et al. 51 7409491 B2 2008-12-05 Doblar et al. 52 7409590 2008-08-05 Moshayedi et al.

Receipt date: 08/31/2015 14489269 - GAU: 2138 Application Number 14489269 Filing Date 2014-09-17 INFORMATION DISCLOSURE First Named Inventor Hyun Lee STATEMENT BY APPLICANT Art Unit 2138 (Not for submission under 37 CFR 1.99) Stephen C. Elmore **Examiner Name** Attorney Docket Number 062453-032 53 7411859 B2 2008-08-12 Sohn et al. 54 B2 7421552 2008-09-02 Long 55 B2 2008-12-16 7467251 Park et al. 56 7600142 1990-18,17 Groos B2 2010-05-11 57 7716411 nabaker et al. 7818488 58 B2 2010-19/19 Park et al. 59 8086955 2011-12-27 Zhou et al. 60 8102614 2012-01-24 Song et al. 8233303 61 B2 2012-07-31 Best et al. 62 8301833 2012-10-30 Chen et al. 63 8407395 2013-03-26 Kim et al.

	Receipt	date: 08/31/2015						14489269 - GAU: 2138		
	,			Application N	lumber		14489269			
				Filing Date			2014-09-17			
		ON DISCLOSU		First Named	Inventor	Hyun l	Lee			
		T BY APPLICA sion under 37 CFR 1		Art Unit	Art Unit			2138		
(1101 101	Sporms.	Sion under or or it i	.55,	Examiner Na	Examiner Name Stephen C					
	N. A.			Attorney Doc	Attorney Docket Number 062453-032					
	64	8412879		2013-04-02	Chang et a	ıl.				
	65	8516187		2013-08-20	Chen et al.					
	66	8671243		2014-03-11	Chen et al.					
	67	8677060		2014-03-18	Chen et al.					
	68	8874831	B2	2014-10-28	e et al.					
	69	8880791	B2	2014-11-04	Chen et al.					
	70	8904098	B2	2014-12-02	Amidi et al					
	71	8904099	B2	2014-12-02	Chen et al.					
If you wis	h to add	additional J.S. Pater	t citatio	n information p	lease click	the Ad	ld button.	Add		
	Г		U.S.P	ATENT APPLI	CATION P	UBLIC	ATIONS	Remove		
Examiner Initial*	Cite No	Fublication Number	Kind Code ¹	Publication Date	Name of I of cited D		ee or Applicant ent	Pages,Columns,Lines where Relevant Passages or Relevant Figures Appear		
		20020083368		2002-06-27	Abe et al.					

Receipt da	ate: 08/31/2015						14489269 - GAU: 2138	
			Application N	lumber		14489269		
			Filing Date			2014-09-17		
	N DISCLOSU		First Named	Inventor	Hyun	Lee		
	BY APPLICA		Art Unit			2138		
(NOT FOR SUDMISSI	on under 37 CFR 1	.99)	Examiner Na	me	Steph	nen C. Elmore		
			Attorney Doc	ket Numb	er	062453-032		
2	20020 99061		2002-12-26	Friedman	et al.			
3	20030158995	A1	2003-08-21	Lee et al.				
4	20040088508		2004-05-06	Ballard et	al.			
5	20040163027	A1	2004-03-19	MacLaren	al.			
6	20040190210		2004-09-30	eete				
7	20050044302	A1	2005-02-25	Pauley et a	al de la company			
8	20050060488	A1	2005-03-17	Poechmue	eller			
9	20050132250	A1	2005-06-16	Hansen et	al.			
10	20050/41273	A1	2005-06-30	Park et al.				
11	20060039197	A1	2006-02-23	Khouri et a	al.			
12	20060069896	A1	2006-03-30	Sanders				

Receipt da	ate: 08/31/2015			14489269 -					
,			Application N	umber		14489269			
	= . =		Filing Date			2014-09-17			
	ON DISCLOSU		First Named	First Named Inventor Hyun		Lee			
	BY APPLICA		Art Unit	Art Unit		2138			
(NOT IOI SUDIIISSI	on under 37 CFR 1	.55)	Examiner Na	Examiner Name Steph					
			Attorney Doc	ket Numbe	er	062453-032			
13	20060 80515	A1	2006-04-13	Spiers et a	l.				
14	20060294295	A1	2006-12-28	Fukuzo					
15	20070136523		2007-06-14	Bonella et	al.				
16	20070192627		2007-08-16	Oshikiri					
17	20080104344		2008-05-01	imozono	et al.				
18	20080195806		2008-03-14	Соре					
19	20090031099	A1	2009-01-29	Sartore	٦				
20	20100274953		2010-10-28	Lee et al.					
21	20110720804		2011-12-29	Chan et al.					
22	20120204079		2012-08-09	Takefman	et al.				
23	20120271990		2012-10-25	Chen et al.					

	Receir	ot date: 08/31/2015								14489269 - GAU: 2	138
	, , , , , , ,	V 44.5.		Applic	Application Number			14489269			
				Filing	Date			2014-09-17			
		TION DISCLO		First N	Named	Inventor	Hyun	Lee			<i>F</i>
36		NT BY APPLI		Art Ur	Art Unit		2138				
(NOT TOP S	mays	ission under 37 CF	K 1.99)	Exam	iner Na	me	Steph	nen C. Elmore			
	The state of the s			Attorn	Attorney Docket Number			062453-032			
	24	20130 19076		2013-01	I-17	Amidi et al					
	25	20130086309		2013-04	I-04	Lee et al.					
	26	20130254456		2013-09	9-26	Chen et al.					
	27	20130254497		2013-0	26	Chen et al.		,			
	28	20140059170		2014-02	2-27	asparaki	s et al				
	29	20140156919	A1	2014-06	05	Chen et al.					
	30	20140156920	A1	2014-06	6-05	Chen et al.					
If you wisl	h to ac	dd additional U.S. P	ublished Ap	plication	n citatio	n i nf ormatio	on ple	ease click the Add	butto	n. Add	
				FOREIG	GN PAT	ENT DOC	UME	NTS		Remove	
Examiner Initial*	Cite No	Foreign Document Number ³	Countr Code ²		Kind Code ⁴	Publication Date	n /	Name of Patentee Applicant of cited Document	e Service	Pages,Columns,Lines where Relevant Passages or Relevant Figures Appear	T5
	1	201/016723	WO		А3	2013-01-3	1	NETLIST INC.			
		2737383	EP		A2	2014-06-04	4 1	NETLIST INC.			
If you wish		dd additional Foreig								Add THROUGH. /S.E./	

Receipt date: 08/31/2015				14489269 - GAU: 2138
•	Application Number		14489269	
	Filing Date		2014-09-17	
MATION DISCLOSURE	First Named Inventor	Hyun	Lee	
MENT BY APPLICANT	Art I Init	•	2138	

•				<i>8</i>
	Filing Date		2014-09-17	
NFORMATION DISCLOSURE	First Named Inventor		Lee	
STATEMENT BY APPLICANT Not for Submission under 37 CFR 1.99)	Art Unit		2138	
Not for submission under 57 Of K 1.55,	Examiner Name	Steph	nen C. Elmore	
	Attorney Docket Numb	er	062453-032	

		NON-PATENT LITERATURE DOCUMENTS Remove	
Examiner Initials*	Cite No	Include name of the author (in CAPITAL LETTERS), title of the article (when appropriate), title of the item (book, magazine, journal, serial, symposium, catalog, etc), date, pages(s), volume issue number(s), publisher, city and/or country where published.	T 5
	1	Office Action in U.S. Patent Application No. 12/240,916, mailed July 29, 2011.	
	2	Office Action in U.S. Patent Application No. 12/240,916, mailed February 1, 2012.	
	3	Advisory Action in U.S. Patent Application No. 12/240,916, mailed March 13, 2012.	
	4	Office Action in U.S. Patent Application No. 12/240/915 mailed April 3, 2012.	
	5	Office Action in U.S. Patent Application No. 13/536,173, mailed April 15, 2013.	
	6	Office Action in U.S. Patent Application No. 13/905,048, mailed August 1, 2013.	
	7	Notice of Allowance in U.S. Patent Application No. 13/559,476, mailed May 6, 2014.	
	8	International Search Report and Written Opinion in PCT/US12/48750, dated October 10, 2012.	
	9	International Preliminary Report on Patentability in PCT/US12/48750, mailed April 3, 2014.	

D an and				///pagage CANI			
Hecei	pt date: 08/31/2015	Application Number		14489269 - GAU: 3	2138		
		Filing Date		2014-09-17	- AMARIAN STATE OF THE STATE OF		
3.	TION DISCLOSURE	First Named Inventor	Hyun				
	NT BY APPLICANT	Art Unit 2138					
(Not for Subm	ission under 37 CFR 1.99)	Examiner Name	Steph	en C. Elmore			
1		Attorney Docket Numb	062453-032				
10	Office Action in U.S. Patent Applic	cation No. 13/625,563, maile	ed Augu	ıst 5, 2013.			
11	Office Action in U.S. Ratent Application No. 13/625,563, mailed May 9, 2014.						
12	Office Action in U.S. Patent Application No. 13/905,053, mailed August 1 2013.						
13	Office Action in U.S. Patent Application No. 14/173,219, mailed March 13, 2014.						
14	Office Action in U.S. Patent Applic	cation No. 14/173,322, maile	ed Marc	th 14, 2014.			
15	JEDEC Standard 21–C, "Configu	rations for Solid State Mem	orles," p	op. 4.5.5–1 to 4.5.5–18.			
16	Diablo Technologies, Inc.'s Invalid	dity Contentions, Case No. 1	13-CV-0	15889 YGR, dated June 6, 2014.			
17	Smart Storage Systems, Inc's Inva	alidity Contentions, Case No	o. 4:13-	cv-05889-YGR, dated June 6, 2014.			
18	JEDEC Standard, "Configurations pages.	s for Solid State Memories",	JEDEC	Standard 21–C, Release 9, August 1999, 114			

ONG, A. "The BIOS Optimization Guide", Adrian's Rojak Pot, Rev. 6.2, 1998-2001, 67 pages.

Std 100-1988, Institute of Electrical Engineers, November 3, 1988, pp. 215, 722, 964 and 1103.

American National Standard Dictionary of Electrical and Electrical Terms, IEEE, Fourth Edition, Revised, ANS/IEE

ALL REFERENCES CONSIDERED EXCEPT WHERE LINED THROUGH. /S.E./

20

Receipt date: 08/31/2015 14489269 - GAU: 2138

INFORMATION DISCLOSURE STATEMENT BY APPLICANT

(Not for submission under 37 CFR 1.99)

			14403203 - UNU, 2100
Application Number		14489269	
Filing Date		2014-09-17	
First Named Inventor	irst Named Inventor Hyun		
Art Unit		2138	
Examiner Name Steph		en C. Elmore	
Attorney Docket Numb	er	062453-032	

21	Webster's New College Dictionary, Houghton Mifflin Company, Boston, MA, 2001, pp. 259, 1115.	
22	Bruce, J., "Synchronous DRAM Architectures, Organizations, and Alternate Technologies", Electrical and Computer Engineering Dept., Urby. of Maryland, December 10, 2002, 22 pages.	
23	David, H. et al., "Fully Buffered DIMM (FB-DIMM) Design Considerations", Intel Developer Forum, Intel Corp., February 18, 2004, 36 pages.	
24	Horowitz, P. et al., "The Art of Electronics" Cambridge University Press 2nd Ed. 1989, pp. 471, 495-496.	
25	Innis, J., "MPC8560 PowerQUICC III Compact Flash Interface Design", Freescale Semiconductor, Inc., 2004-2006, pp. 1-23.	
26	Jacob, B., "Memory Systems Cache, DRAM, Disk", Morgan Kaufman Publishers, Burlington, MA, 2008, Preface and Ch. 7 pp. 315-322.	
27	Jandhyala, S. et al., "Design-For-Vest Analysis of a Buffered SDRAM DMM", Semiconductor Group, Texas Instruments, Proceedings of International Workshop in Memory Technology, Design and Testing, Singapore, August 13014, 1996, 15 pages.	
28	JEDEC Standard, Double Data Rate (DDR): SDRAM Specification: JESD79C (Revision JESD79B), March 2003, pp. 1-75.	
29	JEDEC Standard, FBDIMM Specification: DDR2 SDRAM Fully Buffered DIMM (FBDIMM) Design Specification: JESD205/JEDEC SOLID STATE TECH. ASSOC., March 2007, pp. 1-129.	
30	Mutnuary, B. et al., "Analysis of Fully Buffered DIMM Interface in High-speed Server Applications", IBM Corp, xSeries eServer Development, 2006 Electronic Components and Technology Conference, pp. 203-208.	
31	Petition for Inter Partes Review of U.S. Patent No. 8,516,187 (on behalf of SanDisk, Corp.), filed June 19, 2014.	

Receipt date: 08/31/2015	Application Number		14489269	14489269 - GAU: 2	138
NACONATION DIOCI COURT	• • • • • • • • • • • • • • • • • • • •		2014-09-17		
NFORMATION DISCLOSURE	First Named Inventor	Hyun	Lee		,
STATEMENT BY APPLICANT Not for Submission under 37 CFR 1.99)	Art Unit		2138		
Not for Submission under 57 Of K 1.55)	Examiner Name	Steph	nen C. Elmore		
	Attorney Docket Numb	er	062453-032		
					1

3	32	Petition for Inter Partes Review of U.S. Patent No. 8,301,833 (on behalf of SanDisk, Corp.), filed June 20, 2014.	
3	33	"Using Two Chip Selects to Enable Quad Rank", an IP.com Prior Art Database Technical Disclosure, IP.com Electronic Publication: December 17, 2005, 2 pages.	
3	34	Petition for Inter Partes Review of U.S. Patent No. 8,516,187 (on behalf of MART Modular Technologies, Inc.), filed August 22, 2014.	
3	35	Petition for Inter Partes Review of U.S. Patent No. 8,301,833 (or behalf of SMART Modular Technologies, Inc.), filed August 22, 2014.	
3	36	"Out of Stealth Mode, Start-Up MetaRAM Unveils New Technology That Quadruples DRAM Capacity", Press Release edited by Storage Newsletter on February 28, 2008 at StorageNewsLetter.com, 8 pages.	
3	"MetaRAM Develops New Technology That Quadruples Memory Capacity of Servers and Workstations; Reduces Price by Up to 90 Percent", Press Release provided by MetaRAM and published on MarketWired.com, February 25, 2008, 3 pages.		
3	38	"240pin DDR2 MetaSDRAM Registered DIMM based on 1 GB version Ct. Hynix Semiconductor, Product Description Rev. 0.2, September 2008, 32 pages.	
If you wish	to ad	d additional non-patent literature document citation information please click the Add button Add	
		EXAMINER SIGNATURE	
Examiner S	Signa	ture /Stephen Elmore/ Date Considered 09/06/2015	
*EXAMINER: Initial if reference considered, whether or not citation is in conformance with MPEP 609. Draw line through a citation if not in conformance and not considered. Include copy of this form with next communication to applicant.			
Standard ST.3	3). ³ Fo	USPTO Patent Documents at <u>www.USPTO.GOV</u> or MPEP 901.04. ² Enter office that issued the document, by the two-letter code (WI or J. Documents, the indication of the year of the reign of the Emperor must precede the serial number of the patent documents, the indicated on the document under WIPO Standard ST 16 if possible. ⁵ Applicant is to place a check mark	ument.

" Kind of document by the appropriate syl English language translation is attached.

Receipt date: 08/31/2015 14489269 - GAU: 2138

INFORMATION DISCLOSURE STATEMENT BY APPLICANT

(Not for submission under 37 CFR 1.99)

		14403203 " UAU, 2100
Application Number		14489269
Filing Date		2014-09-17
First Named Inventor Hyun		Lee
Art Unit		2138
Examiner Name Steph		en C. Elmore
Attorney Docket Numb	er	062453-032

		CERTIFICATION	N STATEMENT		
Plea	ase see 37 CFR 1	.97 and 1.98 to make the appropriate select	ion(s):		
	That each item of information contained in the information disclosure statement was first cited in any communication from a foreign patent office in a counterpart foreign application not more than three months prior to the filing of the information disclosure statement. See 37 CFR 1.97(e)(1).				
OR					
	That no item of information contained in the information disclosure statement was cited in a communication from a foreign patent office in a counterpart foreign application, and, to the knowledge of the person signing the certification after making reasonable inquiry, no item of information contained in the information disclosure statement was known to any individual designated in 37 CFR 1.56(c) more than three months prior to the filing of the information disclosure statement. See 37 CFR 1.97(e)(2).				
	See attached ce	rtification statement.			
	The fee set forth	in 37 CFR 1.17 (p) has been submitted here	ewith.		
×	A certification statement is not submitted herewith.				
	SIGNATURE A signature of the applicant or representative is required in accordance with CFR 1.33, 10.18. Please see CFR 1.4(d) for the form of the signature.				
Sigr	nature	/Khaled Shami/	Date (YYYY-MM-DD)	2015-08-31	
Nan	ne/Print	Khaled Shami	Registration Number	38745	
			•	•	

This collection of information is required by 37 CFR 1.97 and 1.98. The information is required to obtain or retain a benefit by the public which is to file (and by the USPTO to process) an application. Confidentiality is governed by 35 U.S.C. 122 and 37 CFR 1.14. This collection is estimated to take 1 hour to complete, including gathering, preparing and submitting the completed application form to the USPTO. Time will vary depending upon the individual case. Any comments on the amount of time you require to complete this form and/or suggestions for reducing this burden, should be sent to the Chief Information Officer, U.S. Patent and Trademark Office, U.S. Department of Commerce, P.O. Box 1450, Alexandria, VA 22313-1450. DO NOT SEND FEES OR COMPLETED FORMS TO THIS ADDRESS. **SEND TO: Commissioner for Patents, P.O. Box 1450, Alexandria, VA 22313-1450.**

Receipt date: 08/31/2015 14489269 - GAU: 2138

Privacy Act Statement

The Privacy Act of 1974 (P.L. 93-579) requires that you be given certain information in connection with your submission of the attached form related to a patent application or patent. Accordingly, pursuant to the requirements of the Act, please be advised that: (1) the general authority for the collection of this information is 35 U.S.C. 2(b)(2); (2) furnishing of the information solicited is voluntary; and (3) the principal purpose for which the information is used by the U.S. Patent and Trademark Office is to process and/or examine your submission related to a patent application or patent. If you do not furnish the requested information, the U.S. Patent and Trademark Office may not be able to process and/or examine your submission, which may result in termination of proceedings or abandonment of the application or expiration of the patent.

The information provided by you in this form will be subject to the following routine uses:

- 1. The information on this form will be treated confidentially to the extent allowed under the Freedom of Information Act (5 U.S.C. 552) and the Privacy Act (5 U.S.C. 552a). Records from this system of records may be disclosed to the Department of Justice to determine whether the Freedom of Information Act requires disclosure of these record s.
- 2. A record from this system of records may be disclosed, as a routine use, in the course of presenting evidence to a court, magistrate, or administrative tribunal, including disclosures to opposing counsel in the course of settlement negotiations.
- A record in this system of records may be disclosed, as a routine use, to a Member of Congress submitting a
 request involving an individual, to whom the record pertains, when the individual has requested assistance from the
 Member with respect to the subject matter of the record.
- 4. A record in this system of records may be disclosed, as a routine use, to a contractor of the Agency having need for the information in order to perform a contract. Recipients of information shall be required to comply with the requirements of the Privacy Act of 1974, as amended, pursuant to 5 U.S.C. 552a(m).
- A record related to an International Application filed under the Patent Cooperation Treaty in this system of records
 may be disclosed, as a routine use, to the International Bureau of the World Intellectual Property Organization, pursuant
 to the Patent Cooperation Treaty.
- 6. A record in this system of records may be disclosed, as a routine use, to another federal agency for purposes of National Security review (35 U.S.C. 181) and for review pursuant to the Atomic Energy Act (42 U.S.C. 218(c)).
- 7. A record from this system of records may be disclosed, as a routine use, to the Administrator, General Services, or his/her designee, during an inspection of records conducted by GSA as part of that agency's responsibility to recommend improvements in records management practices and programs, under authority of 44 U.S.C. 2904 and 2906. Such disclosure shall be made in accordance with the GSA regulations governing inspection of records for this purpose, and any other relevant (i.e., GSA or Commerce) directive. Such disclosure shall not be used to make determinations about individuals.
- 8. A record from this system of records may be disclosed, as a routine use, to the public after either publication of the application pursuant to 35 U.S.C. 122(b) or issuance of a patent pursuant to 35 U.S.C. 151. Further, a record may be disclosed, subject to the limitations of 37 CFR 1.14, as a routine use, to the public if the record was filed in an application which became abandoned or in which the proceedings were terminated and which application is referenced by either a published application, an application open to public inspections or an issued patent.
- 9. A record from this system of records may be disclosed, as a routine use, to a Federal, State, or local law enforcement agency, if the USPTO becomes aware of a violation or potential violation of law or regulation.

Search Notes



Application/Control No.	Applicant(s)/Patent Under Reexamination
14489269	LEE ET AL.
Examiner	Art Unit
STEPHEN ELMORE	2138

CPC- SEARCHED		
Symbol	Date	Examiner
G06F 12/0638; G06F 12/0246; G06F 13/4243;	6/28/2015	SE
G11C 7/1072: G11C 14/0018;	6/28/2015	SE
Search Updated	9/6/2015	SE

CPC COMBINATION SETS - SEARC	CHED	
Symbol	Date	Examiner

US CLASSIFICATION SEARCHED				
Class	Subclass	Date	Examiner	
711	103, 111, 112, 114, 154, 156	6/28/2015	SE	
365	185.33	6/28/2015	SE	
Search		9/6/2015	SE	
Updated				

SEARCH NOTES		
Search Notes	Date	Examiner
EAST	6/28/2015	SE
Inventor Name Search for DP	6/28/2015	SE
Search Updated	9/6/2015	SE

	INTERFERENCE SEARCH					
US Class/ CPC Symbol	US Subclass / CPC Group	Date	Examiner			
711	103	6/28/2015	SE			
G06F	12/0638	6/28/2015	SE			
PGPUB Searched		6/28/2015	SE			

U.S. Patent and Trademark Office Part of Paper No. : 20150906

	INTERFERENCE SEARCH											
US Class/ CPC Symbol	US Subclass / CPC Group	Date	Examiner									
Search Updated		9/6/2015	SE									

l ,	
l ,	
l ,	
1	
l ,	
l ,	

U.S. Patent and Trademark Office Part of Paper No.: 20150906



UNITED STATES PATENT AND TRADEMARK OFFICE

UNITED STATES DEPARTMENT OF COMMERCE United States Patent and Trademark Office Address: COMMISSIONER FOR PATENTS P.O. Box 1450 Alexandria, Virginia 22313-1450 www.uspto.gov

BIB DATA SHEET

CONFIRMATION NO. 1077

SERIAL NUM	BER	FILING O	_371(c)	CLASS	8	GRO	OUP ART	UNIT	ATTC	RNEY DOCKET
14/489,26	9	09/17/2		711			2138		(062453-032
		RUL	E							
APPLICANTS Netlist, In	_	e, CA;								
Chi-She (Jeffrey C. Scott H. N	, Lader Chen, V Solom Milton, I	a Ranch, CA /alnut, CA; on, Irvine, CA vine, CA; Cerritos, CA;	•							
whi and whi	ication i ich clair d is a Cl ich is a ich clair PPLICA D, FOR	s a CON of 1 ns benefit of P of 12/240,4 CON of 12/1 ns benefit of TIONS ******	3/559,476 61/512,87 916 09/29/ 31,873 06/ 60/941,58	07/26/2012 P 1 07/28/2011 2008 PAT 830 02/2008 ABN 6 06/01/2007	1833		NTITY **			
E	ditions met STEPHEN ELMORE/	С	Met af Allowa	ter nce COUI	TE OR NTRY		IEETS WINGS	TOTA CLAII	MS	INDEPENDENT CLAIMS 2
Acknowledged ADDRESS	Examiner's	Signature	Initials							
NIXON PI 799 Ninth SUITE 50 WASHING UNITED 5	Street, 00 GTON,	NW DC 20001								
TITLE			0-1/1/0-							
FLASH-D	HAM H	YBRID MEM	ORY MOD	JULE		П	D			
							All Fe			
		Authority has					1.16 F			ing Ext. of time)
		to		edit DEPOSIT	ACCOU	NT	1.18 F			Ing Ext. or time)
300			101101111111111111111111111111111111111				Other			
							☐ Credit			

BIB (Rev. 05/07).

	Application/Control No.	Applicant(s)/Patent Under Reexamination
Issue Classification	14489269	LEE ET AL.
	Examiner	Art Unit
	STEPHEN ELMORE	2138

СРС				
Symbol			Туре	Version
G06F	12	7 0638	F	2013-01-01
G06F	12	0246	1	2013-01-01
G06F	13	4243	1	2013-01-01
G11C	7	1072	1	2013-01-01
G11C	14	/ 0018	1	2013-01-01
G06F	2212	/ 205	A	2013-01-01
G06F	2212	7208	A	2013-01-01

CPC Combination Sets				
Symbol	Туре	Set	Ranking	Version

NONE		Total Clain	Total Claims Allowed: 24 D.G. Print Claim(s) O.G. Print Figure				
(Assistant Examiner)	(Date)	24					
/STEPHEN ELMORE/ Primary Examiner.Art Unit 2138	9/6/2015	O.G. Print Claim(s)	O.G. Print Figure				
(Primary Examiner)	(Date)	1	6				

U.S. Patent and Trademark Office Paper No. 20150906

	Application/Control No.	Applicant(s)/Patent Under Reexamination
Issue Classification	14489269	LEE ET AL.
	Examiner	Art Unit

	US ORIGINAL CLASSIFICATION						INTERNATIONAL CLASSIFICATION								ON
	CLASS SUBCLASS					CLAIMED						NON-CLAIMED			
711	103							6	F	12 / 02 (2006.01.01)					
	CF	ROSS REFI	ERENCE(S)											
CLASS	SUE	CLASS (ON	SUBCLAS	S PER BLO	CK)										
711	111	112	114	154	156										
365	185.33														
						$ldsymbol{ldsymbol{ldsymbol{eta}}}$									

NONE		Total Claims Allowed: 24 O.G. Print Claim(s) O.G. Print Figure					
(Assistant Examiner)	(Date)	24					
/STEPHEN ELMORE/ Primary Examiner.Art Unit 2138	9/6/2015	O.G. Print Claim(s)	O.G. Print Figure				
(Primary Examiner)	(Date)	1	6				

U.S. Patent and Trademark Office Part of Paper No. 20150906

	Application/Control No.	Applicant(s)/Patent Under Reexamination
Issue Classification	14489269	LEE ET AL.
	Examiner	Art Unit

									СР	A [] T.D.		R.1.4	47	
Final	Original														
	2		18												
	3		19												
	4		20												
	5		21												
	6		22												
	7		23												
	8		24												
	9		25												
	10														
	11														
	12														
	13														
	14														
	15														
	16														
	17														

NONE			ns Allowed:	
(Assistant Examiner)	(Date)	24		
/STEPHEN ELMORE/ Primary Examiner.Art Unit 2138	9/6/2015	O.G. Print Claim(s)	O.G. Print Figure	
(Primary Examiner)	(Date)	1	6	

U.S. Patent and Trademark Office Part of Paper No. 20150906

EAST Search History

EAST Search History (Prior Art)

Ref #	Hits	Search Query	DBs	Default Operator	Plurals	Time Stamp
L1	10754	711/103.ccls.	US- PGPUB; USPAT; USOCR; FPRS; EPO; JPO; IBM_TDB	OR	ON	2015/09/06 16:11
L2	2787	365/185.33.ccls.	US- PGPUB; USPAT; USOCR; FPRS; EPO; JPO; IBM_TDB	OR	ON	2015/09/06 16:11
L3	20768	711/111,112,114,154,156.ccls.	US- PGPUB; USPAT; USOCR; FPRS; EPO; JPO; IBM_TDB	OR	ON	2015/09/06 16:11
L4	32142	L1 or L2 or L3	US- PGPUB; USPAT; USOCR; FPRS; EPO; JPO; IBM_TDB	OR	ON	2015/09/06 16:11
L5	5651	hybrid near3 memory	US- PGPUB; USPAT; USOCR; FPRS; EPO; JPO; IBM_TDB	OR	ON	2015/09/06 16:11
L6	614	data adj manager and controller and memory adj controller	US- PGPUB; USPAT; USOCR; FPRS; EPO; JPO; IBM_TDB	OR	ON	2015/09/06 16:11
L7	14	L5 and L6	US- PGPUB; USPAT;	OR	ON	2015/09/06 16:11

			USOCR; FPRS;			
			EPO; JPO; IBM_TDB			
L8	3	L7 and ((@pd or @ad)<"20120726")	US- PGPUB; USPAT; USOCR; FPRS; EPO; JPO; IBM_TDB	OR	ON	2015/09/06 16:11
L9	2	(US-20070136523-\$).did. or (US-8412879- \$).did.	US- PGPUB; USPAT	OR	ON	2015/09/06 16:11
L10	176332	(format\$3 near3 data) with (transfer or transferred or transferring or move or moved or moving or transmitted or transmission or write or written or writing or store or stored or storing)	US- PGPUB; USPAT; USOCR; FPRS; EPO; JPO; IBM_TDB	OR	ON	2015/09/06 16:11
L11	91	L6 and L10	US- PGPUB; USPAT; USOCR; FPRS; EPO; JPO; JBM_TDB	OR	ON	2015/09/06 16:11
L12	3	L5 and L11	US- PGPUB; USPAT; USOCR; FPRS; EPO; JPO; JPO;	OR	ON	2015/09/06 16:11
L13	5	L4 and L11	US- PGPUB; USPAT; USOCR; FPRS; EPO; JPO; JBM_TDB	OR	ON	2015/09/06 16:11
L14	358	(bi-direction or bi-directional) near3 fabric	US- PGPUB; USPAT; USOCR; FPRS; EPO; JPO; IBM_TDB	OR	ON	2015/09/06 16:11
L15	3	L14 with (data adj manager)	US- PGPUB; USPAT; USOCR; FPRS;	OR	ON	2015/09/06 16:11

,						
			EPO; JPO; IBM_TDB			
L16	21	(data near3 (port or input-output or I/O or IO)) and L11	US- PGPUB; USPAT; USOCR; FPRS; EPO; JPO; IBM_TDB	OR	ON	2015/09/06 16:11
L17	3	L5 and L16	US- PGPUB; USPAT; USOCR; FPRS; EPO; JPO; IBM_TDB	OR	ON	2015/09/06 16:11
L18	15	L16 and ((@pd or @ad)<"20120726")	US- PGPUB; USPAT; USOCR; FPRS; EPO; JPO; IBM_TDB	OR	ON	2015/09/06 16:11
L19	0	L4 and L18	US- PGPUB; USPAT; USOCR; FPRS; EPO; JPO; IBM_TDB	OR	ON	2015/09/06 16:11
L20	15	L6 and L18	US- PGPUB; USPAT; USOCR; FPRS; EPO; JPO; IBM_TDB	OR	ON	2015/09/06 16:11
L21	0	L14 and L20	US- PGPUB; USPAT; USOCR; FPRS; EPO; JPO; IBM_TDB	OR	ON	2015/09/06 16:11
L22	0	L5 and L20	US- PGPUB; USPAT; USOCR; FPRS; EPO; JPO; IBM_TDB	OR	ON	2015/09/06 16:11
L23	32643	(control adj information or control adj data or control adj meta-data or control adj	US- PGPUB;	OR	ON	2015/09/06 16:11

		metadata) near3 controller	USPAT; USOCR; FPRS; EPO; JPO; IBM_TDB			
L24	3	((control adj information or control adj data or control adj meta-data or control adj metadata) near3 controller) and L16	US- PGPUB; USPAT; USOCR; FPRS; EPO; JPO; IBM_TDB	OR	ON	2015/09/06 16:11
L25	3	L6 and L23 and L10 and L4	US- PGPUB; USPAT; USOCR; FPRS; EPO; JPO; IBM_TDB	OR	ON	2015/09/06 16:11
L26	3	L6 and L23 and L10	US- PGPUB; USPAT; USOCR; FPRS; EPO; JPO; IBM_TDB	OR	ΟZ	2015/09/06 16:11
L27	9	L6 and L23	US- PGPUB; USPAT; USOCR; FPRS; EPO; JPO; IBM_TDB	OR	ON	2015/09/06 16:11
L28	6500	((Hyun) near2 (Lee)).INV.	US- PGPUB; USPAT; USOCR	OR	ON	2015/09/06 16:11
L29	21	((Chi-She) near2 (Chen)).INV.	US- PGPUB; USPAT; USOCR	OR	ON	2015/09/06 16:11
L30	103	((Jeffrey) near2 (Solomon)).INV.	US- PGPUB; USPAT; USOCR	OR	ON	2015/09/06 16:11
L31	171	((Scott) near2 (Milton)).INV.	US- PGPUB; USPAT; USOCR	OR	ON	2015/09/06 16:11
L32	92	((Jayesh) near2 (Bhakta)).INV.	US- PGPUB; USPAT; USOCR	OR	ON	2015/09/06 16:11
L33	3	(data adj manager same controller same memory adj controller) and L5 and (L10	US- PGPUB;	OR	ON	2015/09/06 16:11

		or L14)	USPAT; USOCR; FPRS; EPO; JPO; IBM_TDB			
L34	655	(hybrid near3 memory).ti.	US- PGPUB; USPAT; USOCR; FPRS; EPO; JPO; IBM_TDB	OR	ON	2015/09/06 16:11
L35	9	L6 and L34	US- PGPUB; USPAT; USOCR; FPRS; EPO; JPO; IBM_TDB	OR	ON	2015/09/06 16:11
L36	0	L35 and ((@pd or @ad)<"20120726")	US- PGPUB; USPAT; USOCR; FPRS; EPO; JPO; IBM_TDB	OR	ON	2015/09/06 16:11
L37	9	(data adj manager and memory adj controller) and L34	US- PGPUB; USPAT; USOCR; FPRS; EPO; JPO; IBM_TDB	OR	ON	2015/09/06 16:11
L38	0	L37 and ((@pd or @ad)<"20120726")	US- PGPUB; USPAT; USOCR; FPRS; EPO; JPO; IBM_TDB	OR	ON	2015/09/06 16:11
L39	2	(data adj manager) and L34 and ((@pd or @ad)<"20120726")	US- PGPUB; USPAT; USOCR; FPRS; EPO; JPO; IBM_TDB	OR	ON	2015/09/06 16:11
L40	37	("20080195806" "6658507" "5675725" "20040190210" "6336176" "7409590" "20100274953" "6336174" "5519663" "6487623" "6799244" "20080104344" "4420821" "6799244" "20020083368" "4449205" "8301833" "7111142" "20070192627" "6158015" "20120204079").PN.	US- PGPUB; USPAT; USOCR; FPRS; EPO; JPO; IBM_TDB	OR	ON	2015/09/06 16:11

L41	1	L6 and L40	US-	OR	ON	2015/09/06
	1	LO and L40	PGPUB; USPAT; USOCR; FPRS; EPO; JPO; IBM_TDB			16:11
L42	110	("2043099" "20030158995" "20040163027" "20050044302" "20050060488" "20050132250" "20050141273" "20060039197" "20060069896" "20060080515" "20060294295" "20090031099" "3562555" "3916390" "4234920" "4965828" "5430742" "5519831" "5563839" "5870350" "5874995" "5890192" "5953215" "6023421" "6112310" "6145068" "6199142" "6216247" "6421279" "6459647" "6487102" "6769081" "6799241" "6944042" "6948029" "6952368" "7053470" "7062618" "7089412" "7102391" "7155627" "7200021" "7234099" "7409491" "7411859" "7421552" "7467251" "7600142" "7716411" "7818488" "8233303").PN.	US- PGPUB; USPAT; USOCR; FPRS; EPO; JPO; IBM_TDB	OR	ON	2015/09/06 16:11
L43	0	L14 and L42	US- PGPUB; USPAT; USOCR; FPRS; EPO; JPO; IBM_TDB	OR	ON	2015/09/06 16:11
L44	0	L16 and L42	US- PGPUB; USPAT; USOCR; FPRS; EPO; JPO; IBM_TDB	OR	ON	2015/09/06 16:11
L45	0	L6 and L42	US- PGPUB; USPAT; USOCR; FPRS; EPO; JPO; IBM_TDB	OR	ON	2015/09/06 16:11
L46	1	"8874831".pn.	US- PGPUB; USPAT; USOCR; FPRS; EPO; JPO; IBM_TDB	OR	ON	2015/09/06 16:11
L47	8	"8301833".pn.	US- PGPUB; USPAT;	OR	ON	2015/09/06 16:11

-						
			USOCR; FPRS; EPO; JPO; IBM_TDB			
L48	1	(US-8301833-\$).did.	USPAT	OR	ON	2015/09/06 16:11
L49	3	L7 and ((@pd or @ad)<"20110728")	US- PGPUB; USPAT; USOCR; FPRS; EPO; JPO; JPO; IBM_TDB	OR	ON	2015/09/06 16:11
L50	1	"8874831".pn.	US- PGPUB; USPAT; USOCR; FPRS; EPO; JPO; JBM_TDB	OR	ON	2015/09/06 16:11
	82	("20020083368" "20030158995" "20040163027" "20040190210" "20050044302" "20050060488" "20050132250" "20050141273" "20060039197" "20060069896" "20060080515" "20060294295" "20070136523" "20070192627" "20080104344" "20080195806" "20090031099" "20100274953" "20110320804" "20120204079" "20140059170" "2043099" "3562555" "3916390" "4234920" "4420821" "4449205" "4965828" "5430742" "5577213" "5619644" "5675725" "5870350" "5874995" "5890192" "6145068" "6158015" "6199142" "6216247" "6269382" "6336174" "6336176" "6421279" "6459647" "6487102" "6487623" "6658507" "6691209" "6769081" "6799241" "6799244" "6944042" "6948029" "6952368" "7053470" "7062618" "7089412" "7102391" "7111142" "7155627" "7200021" "7234099" "7409491" "7409590" "7411859" "7421552" "7467251" "7600142" "7716411" "7818488" "8086955" "8102614" "8233303" "8301833" "8412879").PN.	US- PGPUB; USPAT; USOCR	OR	ON	2015/09/06 16:11
L52	8	"8301833".pn.	US- PGPUB; USPAT; USOCR; FPRS; EPO; JPO; IBM_TDB	OR	ON	2015/09/06 16:11

L53	1	(US-8301833-\$).did.	USPAT	OR	ON	2015/09/06 16:11
L54	1	(US-8102614-\$).did.	USPAT	OR	ON	2015/09/06 16:11
L55	184	(format\$3 near3 data) with (transfer or transferred or transferring or move or moved or moving or transmitted or transmission or write or written or writing or store or stored or storing) same (data adj manager)	US- PGPUB; USPAT; USOCR; FPRS; EPO; JPO; IBM_TDB	OR	ON	2015/09/06 16:11
L56	2	((first adj3 signals) and (second adj3 signals) and (third adj3 signals)) and L55	US- PGPUB; USPAT; USOCR; FPRS; EPO; JPO; IBM_TDB	OR	ON	2015/09/06 16:11
L57	10	((first adj3 signals) and (second adj3 signals) and (third adj3 signals)) and L34	US- PGPUB; USPAT; USOCR; FPRS; EPO; JPO; IBM_TDB	OR	ON	2015/09/06 16:11
L58	8	L57 and ((@pd or @ad)<"20110728")	US- PGPUB; USPAT; USOCR; FPRS; EPO; JPO; IBM TDB	OR	ON	2015/09/06 16:11
L59	0	L37 and ((@pd or @ad)<"20110728")	US- PGPUB; USPAT; USOCR; FPRS; EPO; JPO; JPO; IBM_TDB	OR	ON	2015/09/06 16:11
L60	1095	G06F12/0638.CPC.	US- PGPUB; USPAT; USOCR; FPRS; EPO; JPO; IBM_TDB	OR	ON	2015/09/06 16:11
L61	13731	G06F12/0246.CPC.	US- PGPUB; USPAT; USOCR; FPRS; EPO; JPO; IBM_TDB	OR	ON	2015/09/06 16:11
L62	2919	G06F13/4243.CPC.	US-	OR	ON	2015/09/06

y						
			PGPUB; USPAT; USOCR; FPRS; EPO; JPO; IBM_TDB	X		16:11
L63	6394	G11C7/1072.CPC.	US- PGPUB; USPAT; USOCR; FPRS; EPO; JPO; IBM_TDB	OR	ON	2015/09/06 16:11
L64	332	G11C14/0018.CPC.	US- PGPUB; USPAT; USOCR; FPRS; EPO; JPO; IBM_TDB	OR	ON	2015/09/06 16:11
L65	24008	L60 or L61 or L62 or L63 or L64	US- PGPUB; USPAT; USOCR; FPRS; EPO; JPO; IBM_TDB	OR	ON	2015/09/06 16:11
L66	3	L55 and L65	US- PGPUB; USPAT; USOCR; FPRS; EPO; JPO; IBM_TDB	OR	ON	2015/09/06 16:11
L67	0	L66 and ((@pd or @ad)<"20110728")	US- PGPUB; USPAT; USOCR; FPRS; EPO; JPO; IBM_TDB	OR	ON	2015/09/06 16:11
L68	10	L5 and L57	US- PGPUB; USPAT; USOCR; FPRS; EPO; JPO; IBM_TDB	OR	ON	2015/09/06 16:11
L69	1	L6 and L68	US- PGPUB; USPAT; USOCR; FPRS; EPO; JPO;	OR	ON	2015/09/06 16:11

	L		IBM_TDB		L	
L70	1	(data adj manager) and L68	US- PGPUB; USPAT; USOCR; FPRS; EPO; JPO; IBM_TDB	OR	ON	2015/09/06 16:11
L71	1	L57 and L65	US- PGPUB; USPAT; USOCR; FPRS; EPO; JPO; IBM_TDB	OR	ON	2015/09/06 16:11
L72	94	(data adj manager) and L65	US- PGPUB; USPAT; USOCR; FPRS; EPO; JPO; IBM_TDB	OR	ON	2015/09/06 16:11
L73	1	((first adj3 signals) and (second adj3 signals) and (third adj3 signals)) and L72	US- PGPUB; USPAT; USOCR; FPRS; EPO; JPO; IBM_TDB	OR	ON	2015/09/06 16:11

EAST Search History (Interference)

Hits	Search Query	DBs	Default Operator	Plurals	Time Stamp
22	((Chi-She) near2 (Chen)).INV.	US-PGPUB; USPAT; UPAD	OR	ON	2015/09/06 16:11
103	((Jeffrey) near2 (Solomon)).INV.	US-PGPUB; USPAT; UPAD	OR	ON	2015/09/06 16:11
127	((Scott) near2 (Milton)).INV.	US-PGPUB; USPAT; UPAD	OR	ON	2015/09/06 16:11
93	((Jayesh) near2 (Bhakta)).INV.	US-PGPUB; USPAT; UPAD	OR	ON	2015/09/06 16:11
6505	((Hyun) near2 (Lee)).INV.	US-PGPUB; USPAT; UPAD	OR	ON	2015/09/06 16:11
6744	L74 or L75 or L76 or L77 or L78	US-PGPUB; USPAT; UPAD	OR	ON	2015/09/06 16:11
8	(data adj manager with controller with memory adj controller).clm.	US-PGPUB; USPAT; UPAD	OR	ON	2015/09/06 16:11
	22 103 127 93 6505	22 ((Chi-She) near2 (Chen)).INV. 103 ((Jeffrey) near2 (Solomon)).INV. 127 ((Scott) near2 (Milton)).INV. 93 ((Jayesh) near2 (Bhakta)).INV. 6505 ((Hyun) near2 (Lee)).INV. 6744 L74 or L75 or L76 or L77 or L78 8 (data adj manager with controller	22 ((Chi-She) near2 (Chen)).INV. US-PGPUB; USPAT; UPAD 103 ((Jeffrey) near2 (Solomon)).INV. US-PGPUB; USPAT; UPAD 127 ((Scott) near2 (Milton)).INV. US-PGPUB; USPAT; UPAD 93 ((Jayesh) near2 (Bhakta)).INV. US-PGPUB; USPAT; UPAD 6505 ((Hyun) near2 (Lee)).INV. US-PGPUB; USPAT; UPAD 6744 L74 or L75 or L76 or L77 or L78 US-PGPUB; USPAT; UPAD 8 (data adj manager with controller with memory adj controller).clm. US-PGPUB; USPAT;	Coperator	Coperator Cope

L81	3	L79 and L80	US-PGPUB; USPAT; UPAD	OR	ON	2015/09/06 16:11
L82	12801	(data adj path or memory adj segment).clm.	US-PGPUB; USPAT; UPAD	OR	ON	2015/09/06 16:11
L83	45	L79 and L82	US-PGPUB; USPAT; UPAD	OR	ON	2015/09/06 16:11
L84	3	L80 and L83	US-PGPUB; USPAT; UPAD	OR	ON	2015/09/06 16:11
L85	10727	711/103.ccls.	US-PGPUB; USPAT; UPAD	OR	ON	2015/09/06 16:11
L86	1534	(data adj manager).clm.	US-PGPUB; USPAT; UPAD	OR	ON	2015/09/06 16:11
L87	489	G06F12/0638.CPC.	US-PGPUB; USPAT; UPAD	OR	ON	2015/09/06 16:11
L88	17	L79 and L85	US-PGPUB; USPAT; UPAD	OR	ON	2015/09/06 16:11
L89	3	L86 and L88	US-PGPUB; USPAT; UPAD	OR	ON	2015/09/06 16:11

9/6/2015 4:15:47 PM

C:\ Users\ selmore\ Documents\ EAST\ Workspaces\ 14489269.wsp

	Application Number		14489269	
	Filing Date		2014-09-17	
	First Named Inventor	Hyun	lyun Lee	
(Not for submission under 37 CFR 1.99)	Art Unit		2138	
	Examiner Name	Stephen C. Elmore		
	Attorney Docket Number		062453-032	

U.S.PATENTS						Remove	
Examiner Initial*	Cite No	Patent Number	Kind Code ¹	Issue Date	Name of Patentee or Applicant of cited Document	Pages,Columns,Lines where Relevant Passages or Relevant Figures Appear	
	1	2043099		1936-02-02	Hanna		
	2	3562555		1971-02-09	Ahrons		
	3	3916390		1975-10-28	Chang et al.		
	4	4234920		1980-11-18	Van Ness et al.		
	5	4420821		1983-12-13	Hoffman		
	6	4449205		1984-05-15	Hoffman		
	7	4965828		1990-10-23	Ergott, Jr. et al.		
	8	5430742		1995-07-04	Jeddeloh et al.		

Application Number		14489269		
Filing Date		2014-09-17		
First Named Inventor	Hyun	Lee		
Art Unit		2138		
Examiner Name	Steph	en C. Elmore		
Attorney Docket Number		062453-032		

9	5519663		1996-05-21	Harper, Jr. et al.	
10	5519831	А	1996-05-21	Holzhammer	
11	5563839		1996-10-08	Herdt et al.	
12	5577213		1996-11-19	Avery et al.	
13	5619644		1997-04-08	Crockett et al.	
14	5675725		1997-10-07	Malcolm	
15	5870350		1999-02-09	Bertin et al.	
16	5874995		1999-02-23	Naimpally et al.	
17	5890192		1999-03-30	Lee et al.	
18	5953215		1999-09-14	Karabatsos	
19	6023421		2000-02-08	Clinton et al.	

Application Number		14489269	
Filing Date		2014-09-17	
First Named Inventor	Hyun	Lee	
Art Unit		2138	
Examiner Name	Steph	en C. Elmore	
Attorney Docket Number		062453-032	

	I				
20	6112310		2000-08-29	Jun et al.	
21	6145068		2000-11-07	Lewis	
22	6158015		2000-12-05	Klein	
23	6199142	B1	2001-03-06	Saulsbury et al.	
24	6216247	B1	2001-04-10	Creta et al.	
25	6269382		2001-07-31	Cabrera et al.	
26	6336174		2002-01-01	Li et al.	
27	6336176		2002-01-01	Leyda et al.	
28	6421279	B1	2002-07-16	Tobita et al.	
29	6459647	B1	2002-10-01	Kengeri	
30	6487623		2002-11-26	Emerson et al.	

Application Number		14489269		
Filing Date		2014-09-17		
First Named Inventor	Hyun	Lee		
Art Unit		2138		
Examiner Name	Steph	en C. Elmore		
Attorney Docket Number		062453-032		

	I		T	T	T
31	6658507		2003-12-02	Chan	
32	6691209		2004-02-10	O'Connell	
33	6721860		2004-02-10	Klein	
34	6769081	B1	2004-07-27	Parulkar	
35	6799241	B2	2004-09-28	Kahn et al.	
36	6799244		2004-09-28	Tanaka et al.	
37	6816982		2004-11-09	Ravid	
38	6487102	B1	2002-11-26	Halbert et al.	
39	6944042	B2	2005-09-13	Komatsuzaki	
40	6948029	B2	2005-09-20	Yano	
41	6952368		2005-10-04	Miura et al.	

Application Number		14489269		
Filing Date		2014-09-17		
First Named Inventor	Hyun	Lee		
Art Unit		2138		
Examiner Name	Steph	en C. Elmore		
Attorney Docket Number		062453-032		

	1				1
42	7053470	B1	2006-05-30	Sellers et al.	
43	7062618	B2	2006-06-13	Tsunoda et al.	
44	7089412	B2	2006-08-08	Chen	
45	7102391	B1	2006-09-05	Sun et al.	
46	7111142		2006-09-19	Spencer et al.	
47	7155627	B2	2006-12-26	Matsui	
48	7200021	B2	2007-04-03	Raghuram	
49	7234099	B2	2007-06-19	Gower et al.	
50	7353325		2008-04-01	Lofgren et al.	
51	7409491	B2	2008-12-05	Doblar et al.	
52	7409590		2008-08-05	Moshayedi et al.	

Application Number		14489269		
Filing Date		2014-09-17		
First Named Inventor	Hyun	Lee		
Art Unit		2138		
Examiner Name	Steph	en C. Elmore		
Attorney Docket Number		062453-032		

53	7411859	B2	2008-08-12	Sohn et al.	
54	7421552	B2	2008-09-02	Long	
55	7467251	B2	2008-12-16	Park et al.	
56	7600142		1990-10-17	Groos	
57	7716411	B2	2010-05-11	Panabaker et al.	
58	7818488	B2	2010-10-19	Park et al.	
59	8086955		2011-12-27	Zhou et al.	
60	8102614		2012-01-24	Song et al.	
61	8233303	B2	2012-07-31	Best et al.	
62	8301833		2012-10-30	Chen et al.	
63	8407395		2013-03-26	Kim et al.	

Application Number		14489269		
Filing Date		2014-09-17		
First Named Inventor	Hyun	Lee		
Art Unit		2138		
Examiner Name	Steph	en C. Elmore		
Attorney Docket Number		062453-032		

	64	8412879		2013-04-02	Chang et al.				
	65	8516187		2013-08-20	Chen et al.				
	66	8671243		2014-03-11	Chen et al.				
	67	8677060		2014-03-18	Chen et al.				
	68	8874831	B2	2014-10-28	Lee et al.				
	69	8880791	B2	2014-11-04	Chen et al.				
	70	8904098	B2	2014-12-02	Amidi et al.				
	71	8904099	B2	2014-12-02	Chen et al.				
If you wis	If you wish to add additional U.S. Patent citation information please click the Add button. U.S.PATENT APPLICATION PUBLICATIONS Remove								
		<u> </u>	U.S.P	AICNI APPLII	CATION PUBLICATIONS	Remove			
Examiner Initial*	Cite No	Publication Number	Kind Code ¹	Publication Date	Name of Patentee or Applicant of cited Document	Pages,Columns,Lines where Relevant Passages or Relevant Figures Appear			
	1	20020083368		2002-06-27	Abe et al.				
	•	2002000000		2002-00-21	/ We et al.				

Application Number		14489269
Filing Date		2014-09-17
First Named Inventor	Hyun	Lee
Art Unit		2138
Examiner Name	Steph	en C. Elmore
Attorney Docket Number		062453-032

2	20020199061		2002-12-26	Friedman et al.	
3	20030158995	A1	2003-08-21	Lee et al.	
4	20040088508		2004-05-06	Ballard et al.	
5	20040163027	A1	2004-08-19	MacLaren et al.	
6	20040190210		2004-09-30	Leete	
7	20050044302	A1	2005-02-25	Pauley et al.	
8	20050060488	A1	2005-03-17	Poechmueller	
9	20050132250	A1	2005-06-16	Hansen et al.	
10	20050141273	A1	2005-06-30	Park et al.	
11	20060039197	A1	2006-02-23	Khouri et al.	
12	20060069896	A1	2006-03-30	Sanders	

Application Number		14489269
Filing Date		2014-09-17
First Named Inventor	Hyun	Lee
Art Unit		2138
Examiner Name	Steph	en C. Elmore
Attorney Docket Number		062453-032

13	20060080515	A1	2006-04-13	Spiers et al.	
14	20060294295	A1	2006-12-28	Fukuzo	
15	20070136523		2007-06-14	Bonella et al.	
16	20070192627		2007-08-16	Oshikiri	
17	20080104344		2008-05-01	Shimozono et al.	
18	20080195806		2008-08-14	Cope	
19	20090031099	A1	2009-01-29	Sartore	
20	20100274953		2010-10-28	Lee et al.	
21	20110320804		2011-12-29	Chan et al.	
22	20120204079		2012-08-09	Takefman et al.	
23	20120271990		2012-10-25	Chen et al.	

Application Number		14489269
Filing Date		2014-09-17
First Named Inventor	Hyun	Lee
Art Unit		2138
Examiner Name	Steph	en C. Elmore
Attorney Docket Number		062453-032

	24		20130019076		2013-01	-17	Amidi et al.				
	25		20130086309		2013-04	I-04	Lee et al.				
	26		20130254456		2013-09	9-26	Chen et al.				
	27		20130254497		2013-09	9-26	Chen et al.				
	28		20140059170		2014-02	2-27	Gasparakis et	al.			
	29		20140156919	A1	2014-06	S-05	Chen et al.				
	30		20140156920	A1	2014-06	S-05	Chen et al.				
If you wisl	h to ad	ld a	dditional U.S. Publi	shed Ap	plication	citatio	n information p	lease click the Add	d butto	on. Add	
					FOREIG	GN PAT	ENT DOCUM	ENTS		Remove	
Examiner Initial*	Cite No		reign Document mber ³	Country Code ²		Kind Code ⁴	Publication Date	Name of Patentee Applicant of cited Document		Pages,Columns,Lines where Relevant Passages or Relevant Figures Appear	T5
	1	201	3016723	WO		A3	2013-01-31	NETLIST INC.			
	2	273	7383	EP		A2	2014-06-04	NETLIST INC.			
If you wisl	h to ad	ld a	dditional Foreign Pa	atent Do	cument	citation	information pl	ease click the Add	buttor	Add	

Application Number		14489269		
Filing Date		2014-09-17		
First Named Inventor	Hyun	Lee		
Art Unit		2138		
Examiner Name	Steph	en C. Elmore		
Attorney Docket Number		062453-032		

		NON-PATENT LITERATURE DOCUMENTS Remove	
Examiner Initials*	Cite No	Include name of the author (in CAPITAL LETTERS), title of the article (when appropriate), title of the item (book, magazine, journal, serial, symposium, catalog, etc), date, pages(s), volume-issue number(s), publisher, city and/or country where published.	T5
	1	Office Action in U.S. Patent Application No. 12/240,916, mailed July 29, 2011.	
	2	Office Action in U.S. Patent Application No. 12/240,916, mailed February 1, 2012.	
	3	Advisory Action in U.S. Patent Application No. 12/240,916, mailed March 13, 2012.	
	4	Office Action in U.S. Patent Application No. 12/240,916, mailed April 3, 2012.	
	5	Office Action in U.S. Patent Application No. 13/536,173, mailed April 15, 2013.	
	6	Office Action in U.S. Patent Application No. 13/905,048, mailed August 1, 2013.	
	7	Notice of Allowance in U.S. Patent Application No. 13/559,476, mailed May 6, 2014.	
	8	International Search Report and Written Opinion in PCT/US12/48750, dated October 10, 2012.	
	9	International Preliminary Report on Patentability in PCT/US12/48750, mailed April 3, 2014.	

Application Number		14489269		
Filing Date		2014-09-17		
First Named Inventor	Hyun	Lee		
Art Unit		2138		
Examiner Name	Steph	en C. Elmore		
Attorney Docket Number		062453-032		

10	Office Action in U.S. Patent Application No. 13/625,563, mailed August 5, 2013.	
11	Office Action in U.S. Patent Application No. 13/625,563, mailed May 9, 2014.	
12	Office Action in U.S. Patent Application No. 13/905,053, mailed August 1, 2013.	
13	Office Action in U.S. Patent Application No. 14/173,219, mailed March 13, 2014.	
14	Office Action in U.S. Patent Application No. 14/173,242, mailed March 14, 2014.	
15	JEDEC Standard 21–C, "Configurations for Solid State Memories," pp. 4.5.5–1 to 4.5.5–18.	
16	Diablo Technologies, Inc.'s Invalidity Contentions, Case No. 13-CV-05889 YGR, dated June 6, 2014.	
17	Smart Storage Systems, Inc's Invalidity Contentions, Case No. 4:13-cv-05889-YGR, dated June 6, 2014.	
18	JEDEC Standard, "Configurations for Solid State Memories", JEDEC Standard 21–C, Release 9, August 1999, 114 pages.	
19	WONG, A. "The BIOS Optimization Guide", Adrian's Rojak Pot, Rev. 6.2, 1998-2001, 67 pages.	
20	American National Standard Dictionary of Electrical and Electrical Terms, IEEE, Fourth Edition, Revised, ANS/IEEE Std 100-1988, Institute of Electrical Engineers, November 3, 1988, pp. 215, 722, 964 and 1103.	

Application Number		14489269		
Filing Date		2014-09-17		
First Named Inventor	Hyun	Lee		
Art Unit		2138		
Examiner Name	Steph	en C. Elmore		
Attorney Docket Number		062453-032		

21	Webster's II New College Dictionary, Houghton Mifflin Company, Boston, MA, 2001, pp. 259, 1115.	
22	Bruce, J., "Synchronous DRAM Architectures, Organizations, and Alternate Technologies", Electrical and Computer Engineering Dept., Univ. of Maryland, December 10, 2002, 22 pages.	
23	David, H. et al., "Fully Buffered DIMM (FB-DIMM) Design Considerations", Intel Developer Forum, Intel Corp., February 18, 2004, 36 pages.	
24	Horowitz, P. et al., "The Art of Electronics", Cambridge University Press 2nd Ed. 1989, pp. 471, 495-496.	
25	Innis, J., "MPC8560 PowerQUICC III Compact Flash Interface Design", Freescale Semiconductor, Inc., 2004-2006, pp. 1-23.	
26	Jacob, B., "Memory Systems Cache, DRAM, Disk", Morgan Kaufman Publishers, Burlington, MA, 2008, Preface and Ch. 7 pp. 315-322.	
27	Jandhyala, S. et al., "Design-For-Test Analysis of a Buffered SDRAM DIMM", Semiconductor Group, Texas Instruments, Proceedings of International Workshop in Memory Technology, Design and Testing, Singapore, August 13014, 1996, 15 pages.	
28	JEDEC Standard, Double Data Rate (DDR): SDRAM Specification: JESD79C (Revision JESD79B), March 2003, pp. 1-75.	
29	JEDEC Standard, FBDIMM Specification: DDR2 SDRAM Fully Buffered DIMM (FBDIMM) Design Specification: JESD205, JEDEC SOLID STATE TECH. ASSOC., March 2007, pp. 1-129.	
30	Mutnuary, B. et al., "Analysis of Fully Buffered DIMM Interface in High-speed Server Applications", IBM Corp, xSeries eServer Development, 2006 Electronic Components and Technology Conference, pp. 203-208.	
31	Petition for Inter Partes Review of U.S. Patent No. 8,516,187 (on behalf of SanDisk, Corp.), filed June 19, 2014.	

Application Number		14489269	
Filing Date		2014-09-17	
First Named Inventor	Hyun Lee		
Art Unit		2138	
Examiner Name	Stephen C. Elmore		
Attorney Docket Number 0		062453-032	

	Petition for Inter Partes Review of U.S. Patent No. 8,301,833 (on behalf of SanDisk, Corp.), filed June 20, 2014.						
	33	"Using Two Chip Selects to Enable Quad Rank", an IP.com Prior Art Database Technical Disclosure, IP.com Electronic Publication: December 17, 2005, 2 pages.					
	34	Petition for Inter Partes Review of U.S. Patent No. 8,516,187 (on behalf of SMART Modular Technologies, Inc.), filed August 22, 2014.					
	Petition for Inter Partes Review of U.S. Patent No. 8,301,833 (on behalf of SMART Modular Technologies, Inc.), filed August 22, 2014.						
	"Out of Stealth Mode, Start-Up MetaRAM Unveils New Technology That Quadruples DRAM Capacity", Press Release edited by Storage Newsletter on February 28, 2008 at StorageNewsLetter.com, 8 pages.						
	"MetaRAM Develops New Technology That Quadruples Memory Capacity of Servers and Workstations; Reduces Price by Up to 90 Percent", Press Release provided by MetaRAM and published on MarketWired.com, February 25, 2008, 3 pages.						
	38	"240pin DDR2 MetaSDRAM Registered DIMM based on 1 GB version C", Hynix Semiconductor, Product Description Rev. 0.2, September 2008, 32 pages.					
If you wis	h to a	d additional non-patent literature document citation information please click the Add button Add					
		EXAMINER SIGNATURE					
Examiner Signature Date Considered							
*EXAMINER: Initial if reference considered, whether or not citation is in conformance with MPEP 609. Draw line through a citation if not in conformance and not considered. Include copy of this form with next communication to applicant.							
Standard ST	Γ.3). ³ F cument	USPTO Patent Documents at www.USPTO.GOV or MPEP 901.04. ² Enter office that issued the document, by the two-letter code (WIPO or Japanese patent documents, the indication of the year of the reign of the Emperor must precede the serial number of the patent docume by the appropriate symbols as indicated on the document under WIPO Standard ST.16 if possible. ⁵ Applicant is to place a check mark her inslation is attached.	ent.				

(Not for submission under 37 CFR 1.99)

Application Number	14489269	
Filing Date		2014-09-17
First Named Inventor	Hyun Lee	
Art Unit		2138
Examiner Name	Stephen C. Elmore	
Attorney Docket Number 062453-032		062453-032

		CERTIFICATIO	N STATEMENT					
Plea	ase see 37 CFR 1	.97 and 1.98 to make the appropriate selec	tion(s):					
	That each item of information contained in the information disclosure statement was first cited in any communication from a foreign patent office in a counterpart foreign application not more than three months prior to the filing of the information disclosure statement. See 37 CFR 1.97(e)(1).							
OR								
	That no item of information contained in the information disclosure statement was cited in a communication from a foreign patent office in a counterpart foreign application, and, to the knowledge of the person signing the certification after making reasonable inquiry, no item of information contained in the information disclosure statement was known to any individual designated in 37 CFR 1.56(c) more than three months prior to the filing of the information disclosure statement. See 37 CFR 1.97(e)(2).							
	See attached ce	rtification statement.						
	The fee set forth	in 37 CFR 1.17 (p) has been submitted he	rewith.					
X	A certification sta	atement is not submitted herewith.						
	ignature of the ap n of the signature.	plicant or representative is required in acco	ATURE rdance with CFR 1.33, 10.1	18. Please see CFR 1.4(d) for the				
Sigr	nature	/Khaled Shami/	Date (YYYY-MM-DD)	2015-09-17				
Name/Print Khaled Shami Registration Number 38745				38745				
			•	•				

This collection of information is required by 37 CFR 1.97 and 1.98. The information is required to obtain or retain a benefit by the public which is to file (and by the USPTO to process) an application. Confidentiality is governed by 35 U.S.C. 122 and 37 CFR 1.14. This collection is estimated to take 1 hour to complete, including gathering, preparing and submitting the completed application form to the USPTO. Time will vary depending upon the individual case. Any comments on the amount of time you require to complete this form and/or suggestions for reducing this burden, should be sent to the Chief Information Officer, U.S. Patent and Trademark Office, U.S. Department of Commerce, P.O. Box 1450, Alexandria, VA 22313-1450. DO NOT SEND FEES OR COMPLETED FORMS TO THIS ADDRESS. **SEND TO: Commissioner for Patents, P.O. Box 1450, Alexandria, VA 22313-1450.**

Privacy Act Statement

The Privacy Act of 1974 (P.L. 93-579) requires that you be given certain information in connection with your submission of the attached form related to a patent application or patent. Accordingly, pursuant to the requirements of the Act, please be advised that: (1) the general authority for the collection of this information is 35 U.S.C. 2(b)(2); (2) furnishing of the information solicited is voluntary; and (3) the principal purpose for which the information is used by the U.S. Patent and Trademark Office is to process and/or examine your submission related to a patent application or patent. If you do not furnish the requested information, the U.S. Patent and Trademark Office may not be able to process and/or examine your submission, which may result in termination of proceedings or abandonment of the application or expiration of the patent.

The information provided by you in this form will be subject to the following routine uses:

- 1. The information on this form will be treated confidentially to the extent allowed under the Freedom of Information Act (5 U.S.C. 552) and the Privacy Act (5 U.S.C. 552a). Records from this system of records may be disclosed to the Department of Justice to determine whether the Freedom of Information Act requires disclosure of these record s.
- 2. A record from this system of records may be disclosed, as a routine use, in the course of presenting evidence to a court, magistrate, or administrative tribunal, including disclosures to opposing counsel in the course of settlement negotiations.
- 3. A record in this system of records may be disclosed, as a routine use, to a Member of Congress submitting a request involving an individual, to whom the record pertains, when the individual has requested assistance from the Member with respect to the subject matter of the record.
- 4. A record in this system of records may be disclosed, as a routine use, to a contractor of the Agency having need for the information in order to perform a contract. Recipients of information shall be required to comply with the requirements of the Privacy Act of 1974, as amended, pursuant to 5 U.S.C. 552a(m).
- 5. A record related to an International Application filed under the Patent Cooperation Treaty in this system of records may be disclosed, as a routine use, to the International Bureau of the World Intellectual Property Organization, pursuant to the Patent Cooperation Treaty.
- 6. A record in this system of records may be disclosed, as a routine use, to another federal agency for purposes of National Security review (35 U.S.C. 181) and for review pursuant to the Atomic Energy Act (42 U.S.C. 218(c)).
- 7. A record from this system of records may be disclosed, as a routine use, to the Administrator, General Services, or his/her designee, during an inspection of records conducted by GSA as part of that agency's responsibility to recommend improvements in records management practices and programs, under authority of 44 U.S.C. 2904 and 2906. Such disclosure shall be made in accordance with the GSA regulations governing inspection of records for this purpose, and any other relevant (i.e., GSA or Commerce) directive. Such disclosure shall not be used to make determinations about individuals.
- 8. A record from this system of records may be disclosed, as a routine use, to the public after either publication of the application pursuant to 35 U.S.C. 122(b) or issuance of a patent pursuant to 35 U.S.C. 151. Further, a record may be disclosed, subject to the limitations of 37 CFR 1.14, as a routine use, to the public if the record was filed in an application which became abandoned or in which the proceedings were terminated and which application is referenced by either a published application, an application open to public inspections or an issued patent.
- 9. A record from this system of records may be disclosed, as a routine use, to a Federal, State, or local law enforcement agency, if the USPTO becomes aware of a violation or potential violation of law or regulation.

Electronic Patent Application Fee Transmittal					
Application Number:	14489269				
Filing Date:	17-	Sep-2014			
Title of Invention:	FL	ASH-DRAM HYBRID	MEMORY MOD	JLE	
First Named Inventor/Applicant Name:	Hyun Lee				
Filer:	Kh	aled Shami/George	Hinton		
Attorney Docket Number:	06	2453-032			
Filed as Small Entity					
Filing Fees for Utility under 35 USC 111(a)					
Description		Fee Code	Quantity	Amount	Sub-Total in USD(\$)
Basic Filing:					
Pages:					
Claims:					
Miscellaneous-Filing:					
Petition:					
Patent-Appeals-and-Interference:					
Post-Allowance-and-Post-Issuance:					
Extension-of-Time:					

Description	Fee Code	Quantity	Amount	Sub-Total in USD(\$)
Miscellaneous:				
RCE- 2nd and Subsequent Request	2820	1	850	850
	Tot	al in USD	(\$)	850

Electronic Ack	knowledgement Receipt
EFS ID:	23518598
Application Number:	14489269
International Application Number:	
Confirmation Number:	1077
Title of Invention:	FLASH-DRAM HYBRID MEMORY MODULE
First Named Inventor/Applicant Name:	Hyun Lee
Customer Number:	22204
Filer:	Khaled Shami/George Hinton
Filer Authorized By:	Khaled Shami
Attorney Docket Number:	062453-032
Receipt Date:	17-SEP-2015
Filing Date:	17-SEP-2014
Time Stamp:	19:14:54
Application Type:	Utility under 35 USC 111(a)

Payment information:

Submitted with Payment	yes
Payment Type	Deposit Account
Payment was successfully received in RAM	\$850
RAM confirmation Number	5672
Deposit Account	192380
Authorized User	NIXON PEABODY LLP

The Director of the USPTO is hereby authorized to charge indicated fees and credit any overpayment as follows:

File Listing	g:				
Document Number	Document Description	File Name	File Size(Bytes)/ Message Digest	Multi Part /.zip	Pages (if appl.)
1	Request for Continued Examination	20150917_RCE_062453-032.	1350033	no	3
	(RCE)	pdf	6ed38219256008cd18d0814208001ecf32e ef364		
Warnings:					
Information:					
2	Information Disclosure Statement (IDS) Form (SB08)	20150917_IDS_062453-032.pdf	624900	no	16
			4583433c3a86925c1329507bf91919b7e7f ba18b		
Warnings:					
Information:					
3	Fee Worksheet (SB06)	fee-info.pdf	30557	no	2
	, ,	,	f799c885979cc5f6fb5a531bc04427f6206fd 421		
Warnings:					
Information:					
		Total Files Size (in bytes):	20	05490	

This Acknowledgement Receipt evidences receipt on the noted date by the USPTO of the indicated documents, characterized by the applicant, and including page counts, where applicable. It serves as evidence of receipt similar to a Post Card, as described in MPEP 503.

New Applications Under 35 U.S.C. 111

If a new application is being filed and the application includes the necessary components for a filing date (see 37 CFR 1.53(b)-(d) and MPEP 506), a Filing Receipt (37 CFR 1.54) will be issued in due course and the date shown on this Acknowledgement Receipt will establish the filing date of the application.

National Stage of an International Application under 35 U.S.C. 371

If a timely submission to enter the national stage of an international application is compliant with the conditions of 35 U.S.C. 371 and other applicable requirements a Form PCT/DO/EO/903 indicating acceptance of the application as a national stage submission under 35 U.S.C. 371 will be issued in addition to the Filing Receipt, in due course.

New International Application Filed with the USPTO as a Receiving Office

If a new international application is being filed and the international application includes the necessary components for an international filing date (see PCT Article 11 and MPEP 1810), a Notification of the International Application Number and of the International Filing Date (Form PCT/RO/105) will be issued in due course, subject to prescriptions concerning national security, and the date shown on this Acknowledgement Receipt will establish the international filing date of the application.

Doc code: RCEX Doc description: Request for Continued Examination (RCE)

PTO/SB/30EFS (07-14)
Request for Continued Examination (RCE)
Approved for use through 07/31/2016. OMB 0651-0031
U.S. Patent and Trademark Office; U.S. DEPARTMENT OF COMMERCE
Under the Paperwork Reduction Act of 1995, no persons are required to respond to a collection of information unless it contains a valid OMB control number.

	REQUEST FOR CONTINUED EXAMINATION(RCE)TRANSMITTAL (Submitted Only via EFS-Web)							
		T	(Submitted		-web)	1	1	
Application Number	14/489,269	Filing Date	2014-09-17	Docket Number (if applicable)	062453-032	Art Unit	2138	
First Named Inventor	Hyun Lee			Examiner Name	Stephen C. Elmore			
This is a Request for Continued Examination (RCE) under 37 CFR 1.114 of the above-identified application. Request for Continued Examination (RCE) practice under 37 CFR 1.114 does not apply to any utility or plant application filed prior to June 8, 1995, to any international application that does not comply with the requirements of 35 U.S.C. 371, or to any design application. The Instruction Sheet for this form is located at WWW.USPTO.GOV.								
		S	UBMISSION REQ	UIRED UNDER 37	CFR 1.114			
in which they	were filed unless	applicant in		applicant does not wi	nents enclosed with the RCE w sh to have any previously filed			
	y submitted. If a f on even if this box			any amendments file	d after the final Office action m	ay be con	sidered as a	
☐ Co	nsider the argum	ents in the A	ppeal Brief or Reply	Brief previously filed	on			
☐ Oth	ner 							
▼ Enclosed								
☐ An	nendment/Reply							
⋉ Info	ormation Disclosu	ıre Statemei	nt (IDS)					
Aff	Affidavit(s)/ Declaration(s)							
Other								
	MISCELLANEOUS							
	Suspension of action on the above-identified application is requested under 37 CFR 1.103(c) for a period of months (Period of suspension shall not exceed 3 months; Fee under 37 CFR 1.17(i) required)							
Other								
				FEES				
★ The Dire	The RCE fee under 37 CFR 1.17(e) is required by 37 CFR 1.114 when the RCE is filed. The Director is hereby authorized to charge any underpayment of fees, or credit any overpayments, to Deposit Account No 192380							
		SIGNATUF	RE OF APPLICAN	T, ATTORNEY, OF	R AGENT REQUIRED			
	Practitioner Sigr ant Signature	ature						

Doc code: RCEX

Doc description: Request for Continued Examination (RCE)

Approved for use through 07/31/2016. OMB 0651-0031

U.S. Patent and Trademark Office; U.S. DEPARTMENT OF COMMERCE

Under the Paperwork Reduction Act of 1995, no persons are required to respond to a collection of information unless it contains a valid OMB control number.

	Signature of Registered U.S. Patent Practitioner						
Signature	/Khaled Shami/	Date (YYYY-MM-DD)	2015-09-17				
Name	Khaled Shami	Registration Number	38745				

This collection of information is required by 37 CFR 1.114. The information is required to obtain or retain a benefit by the public which is to file (and by the USPTO to process) an application. Confidentiality is governed by 35 U.S.C. 122 and 37 CFR 1.11 and 1.14. This collection is estimated to take 12 minutes to complete, including gathering, preparing, and submitting the completed application form to the USPTO. Time will vary depending upon the individual case. Any comments on the amount of time you require to complete this form and/or suggestions for reducing this burden, should be sent to the Chief Information Officer, U.S. Patent and Trademark Office, U.S. Department of Commerce, P.O. Box 1450, Alexandria, VA 22313-1450.

If you need assistance in completing the form, call 1-800-PTO-9199 and select option 2.

Privacy Act Statement

The Privacy Act of 1974 (P.L. 93-579) requires that you be given certain information in connection with your submission of the attached form related to a patent application or patent. Accordingly, pursuant to the requirements of the Act, please be advised that: (1) the general authority for the collection of this information is 35 U.S.C. 2(b)(2); (2) furnishing of the information solicited is voluntary; and (3) the principal purpose for which the information is used by the U.S. Patent and Trademark Office is to process and/or examine your submission related to a patent application or patent. If you do not furnish the requested information, the U.S. Patent and Trademark Office may not be able to process and/or examine your submission, which may result in termination of proceedings or abandonment of the application or expiration of the patent.

The information provided by you in this form will be subject to the following routine uses:

- 1. The information on this form will be treated confidentially to the extent allowed under the Freedom of Information Act (5 U.S.C. 552) and the Privacy Act (5 U.S.C. 552a). Records from this system of records may be disclosed to the Department of Justice to determine whether the Freedom of Information Act requires disclosure of these records.
- A record from this system of records may be disclosed, as a routine use, in the course of presenting evidence to a court, magistrate, or administrative tribunal, including disclosures to opposing counsel in the course of settlement negotiations.
- 3. A record in this system of records may be disclosed, as a routine use, to a Member of Congress submitting a request involving an individual, to whom the record pertains, when the individual has requested assistance from the Member with respect to the subject matter of the record.
- 4. A record in this system of records may be disclosed, as a routine use, to a contractor of the Agency having need for the information in order to perform a contract. Recipients of information shall be required to comply with the requirements of the Privacy Act of 1974, as amended, pursuant to 5 U.S.C. 552a(m).
- A record related to an International Application filed under the Patent Cooperation Treaty in this system of records may be disclosed, as a routine use, to the International Bureau of the World Intellectual Property Organization, pursuant to the Patent Cooperation Treaty.
- 6. A record in this system of records may be disclosed, as a routine use, to another federal agency for purposes of National Security review (35 U.S.C. 181) and for review pursuant to the Atomic Energy Act (42 U.S.C. 218(c)).
- 7. A record from this system of records may be disclosed, as a routine use, to the Administrator, General Services, or his/her designee, during an inspection of records conducted by GSA as part of that agency's responsibility to recommend improvements in records management practices and programs, under authority of 44 U.S.C. 2904 and 2906. Such disclosure shall be made in accordance with the GSA regulations governing inspection of records for this purpose, and any other relevant (i.e., GSA or Commerce) directive. Such disclosure shall not be used to make determinations about individuals.
- 8. A record from this system of records may be disclosed, as a routine use, to the public after either publication of the application pursuant to 35 U.S.C. 122(b) or issuance of a patent pursuant to 35 U.S.C. 151. Further, a record may be disclosed, subject to the limitations of 37 CFR 1.14, as a routine use, to the public if the record was filed in an application which became abandoned or in which the proceedings were terminated and which application is referenced by either a published application, an application open to public inspections or an issued patent.
- 9. A record from this system of records may be disclosed, as a routine use, to a Federal, State, or local law enforcement agency, if the USPTO becomes aware of a violation or potential violation of law or regulation.

Electronic Acknowledgement Receipt					
EFS ID:	23348298				
Application Number:	14489269				
International Application Number:					
Confirmation Number:	1077				
Title of Invention:	FLASH-DRAM HYBRID MEMORY MODULE				
First Named Inventor/Applicant Name:	Hyun Lee				
Customer Number:	22204				
Filer:	Khaled Shami/George Hinton				
Filer Authorized By:	Khaled Shami				
Attorney Docket Number:	062453-032				
Receipt Date:	31-AUG-2015				
Filing Date:	17-SEP-2014				
Time Stamp:	16:50:54				
Application Type:	Utility under 35 USC 111(a)				

Payment information:

Submitted with Payment	yes
Payment Type	Deposit Account
Payment was successfully received in RAM	\$670
RAM confirmation Number	3731
Deposit Account	192380
Authorized User	NIXON PEABODY LLP

Electronic Patent Application Fee Transmittal					
Application Number:	14489269				
Filing Date:	17-Sep-2014				
Title of Invention:	FLASH-DRAM HYBRID MEMORY MODULE				
First Named Inventor/Applicant Name:	Hyun Lee				
Filer:	Khaled Shami/George Hinton				
Attorney Docket Number:	062453-032				
Filed as Small Entity			•		
Filing Fees for Utility under 35 USC 111(a)					
Description		Fee Code	Quantity	Amount	Sub-Total in USD(\$)
Basic Filing:			<u> </u>		
Petition Fee-37CFR 1.17(h) (Group II)	•	2464	1	70	70
Request for Continued Examination		2801	1	600	600
Pages:					
Claims:				45+01 R9/21/201	5 SDIRETAL
Miscellaneous-Filing:		,	09701/2015 02 FC:2801	THTEFSW 000037 600.00 C	5 SDIRETA1 31 192308 144892 6 R
Petition:					
Patent-Appeals-and-Interference:		-			



UNITED STATES PATENT AND TRADEMARK OFFICE

UNITED STATES DEPARTMENT OF COMMERCE United States Patent and Trademark Office Address: COMMISSIONER FOR PATENTS P.O. Box 1450 Alexandria, Virginia 22313-1450

 APPLICATION NO.
 ISSUE DATE
 PATENT NO.
 ATTORNEY DOCKET NO.
 CONFIRMATION NO.

 14/489,269
 10/13/2015
 9158684
 062453-032
 1077

22204 75

09/23/2015

NIXON PEABODY, LLP 799 Ninth Street, NW SUITE 500 WASHINGTON, DC 20001

ISSUE NOTIFICATION

The projected patent number and issue date are specified above.

Determination of Patent Term Adjustment under 35 U.S.C. 154 (b)

(application filed on or after May 29, 2000)

The Patent Term Adjustment is 0 day(s). Any patent to issue from the above-identified application will include an indication of the adjustment on the front page.

If a Continued Prosecution Application (CPA) was filed in the above-identified application, the filing date that determines Patent Term Adjustment is the filing date of the most recent CPA.

Applicant will be able to obtain more detailed information by accessing the Patent Application Information Retrieval (PAIR) WEB site (http://pair.uspto.gov).

Any questions regarding the Patent Term Extension or Adjustment determination should be directed to the Office of Patent Legal Administration at (571)-272-7702. Questions relating to issue and publication fee payments should be directed to the Application Assistance Unit (AAU) of the Office of Data Management (ODM) at (571)-272-4200.

APPLICANT(s) (Please see PAIR WEB site http://pair.uspto.gov for additional applicants):

Hyun Lee, Ladera Ranch, CA; Netlist, Inc., Irvine, CA; Chi-She Chen, Walnut, CA; Jeffrey C. Solomon, Irvine, CA; Scott H. Milton, Irvine, CA; Jayesh Bhakta, Cerritos, CA;

The United States represents the largest, most dynamic marketplace in the world and is an unparalleled location for business investment, innovation, and commercialization of new technologies. The USA offers tremendous resources and advantages for those who invest and manufacture goods here. Through SelectUSA, our nation works to encourage and facilitate business investment. To learn more about why the USA is the best country in the world to develop technology, manufacture products, and grow your business, visit <u>SelectUSA.gov</u>.

IR103 (Rev. 10/09)

Doc Code: PA.,

Document Description: Power of Attorney

PTO/AIA/82B (07-13) Approved for use through 01/31/2018. OMB 0651-0035

U.S. Patent and Trademark Office; U.S. DEPARTMENT OF COMMERCE Under the Paperwork Reduction Act of 1995, no persons are required to respond to a collection of information unless it displays a valid OMB control number

POWER OF ATTORNEY BY APPLICANT

	y revoke all previo kes below.	ous powers of attorney given	in the application	n identified in <u>either</u>	the attached transmittal letter or
***************************************			***************************************		
	Apr	olication Number	F	Filing Date	
	(Note: Ti	he boxes above may be left blan	k if information is a	nroyldad on form PTO	/AIA/83A \
		*	•	• • • • • • • • • • • • • • • • • • • •	as my/our attorney(s) or agent(s), and
[A]	to transact all busi	iness in the United States Patent	t and Trademark C	Office connected therev	with for the application referenced in
		mittal letter (form PTO/AIA/82A)	or identified above	e: 151145	
	OR			Ł	
					attorney(s) or agent(s), and to transact patent application referenced in the
		al letter (form PTO/AIA/82A) or in			
Please	e recognize or ch	nange the correspondence	address for the	application identif	ied in the attached transmittal
letter (or the boxes abo	ove to:		• • • • • • • • • • • • • • • • • • • •	
$ \overline{\mathbf{V}} $		ciated with the above-mentioned	Customer Numbe	at.	
	OR	ciated with Customer Number:			
	OR	sated with Customer runiper.			
T	Firm or			An terretain reserves representation of property and prop	
	Individual Name				
Address					
City			State		Zip
Country] [7.5. all		
Telephor			Email		
I am the	Applicant (if the Ap	plicant is a juristic entity, list the	Applicant name in	the box):	
RILL	I:				
IAGI	list, Inc.				
	Inventor or Joint In	ventor (title not required below)	The second secon		
	Legal Representati	ive of a Deceased or Legally Inc	apacitated Invento	or (title not required bel	ow)
\square	Assignee or Person to Whom the Inventor is Under an Obligation to Assign (provide signer's title if applicant is a juristic entity)				
	Person Who Other	wise Shows Sufficient Proprietar	y Interest (e.g., a i	petition under 37 CFR	1.46(b)(2) was granted in the
	application or is concurrently being filed with this document) (provide signer's title if applicant is a juristic entity)				
Theu	ndareinnad (whose t	***************************************	IRE of Applicant I		ere the applicant is a juristic entity).
Signa	***************************************	ille is supplied belowy is authorized	3 to act on benan o	Date (Optional)	ere the applicant is a junsus entity).
Name	·····	Noel/3. Whitely	***************************************	A Topic A Topi	
Title		VP, FP & Lichs	(EV/K		***************************************
NOTE	: Signature - This fo	orm must be signed by the applicar	nt îñ accordance wi	th 37 CFR 1.33, See 37	CFR 1.4 for signature requirements
	***************************************	than one applicant, use multiple for	rms.	***************************************	
Total	of fo	orms are submitted.			

This collection of information is required by 37 CFR 1.131, 1.32, and 1.33. The information is required to obtain or retain a benefit by the public which is to file (and by the USPTO to process) an application. Confidentiality is governed by 35 U.S.C. 122 and 37 CFR 1.11 and 1.14. This collection is estimated to take 3 minutes to complete including gathering, preparing, and submitting the completed application form to the USPTO. Time will vary depending upon the individual case. Any comments on the amount of time you require to complete this form and/or suggestions for reducing this burden, should be sent to the Chief Information Officer, U.S. Patent and Trademark Office, U.S. Department of Commerce, P.O. Box 1450, Alexandria, VA 22313-1450. DO NOT SEND FEES OR COMPLETED FORMS TO THIS ADDRESS. SEND TO: Commissioner for Patents, P.O. Box 1450, Alexandria, VA 22313-1450.

If you need assistance in completing the form, call 1-800-PTO-9199 and select option 2.

Doc Code: PA..

Document Description: Power of Attorney

PTO/AIA/82A (07-13)
Approved for use through 01/31/2018. OMB 0651-0035
U.S. Patent and Trademark Office; U.S. DEPARTMENT OF COMMERCE

Under the Paperwork Reduction Act of 1995, no persons are required to respond to a collection of information unless it displays a valid OMB control number.

TRANSMITTAL FOR POWER OF ATTORNEY TO ONE OR MORE REGISTERED PRACTITIONERS

NOTE: This form is to be submitted with the Power of Attorney by Applicant form (PTO/AIA/82B) to identify the application to which the Power of Attorney is directed, in accordance with 37 CFR 1.5, unless the application number and filing date are identified in the Power of Attorney by Applicant form. If neither form PTO/AIA/82A nor form PTO/AIA82B identifies the application to which the Power of Attorney is directed, the Power of Attorney will not be recognized in the application.					
Application Number 14/489,269					
Filing Date 09-17-2014					
First Named Inventor Hyun Lee					
Title FLASH-DRAM HYBRID MEMORY MODULE					
Art Unit 2138					
Examiner Name ELMORE, STEPHEN		С			
Attorney Docket Number 0016.001000A					
SIGNATURE of Applicant or Patent Practitioner					
Signature /Kha	aled Shami/	Date (Optional)			
Name Khaled	Shami	Registration Number	38,745		
Title (if Applicant is a juristic entity)					
Applicant Name (if Applicant is a					
	NOTE: This form must be signed in accordance with 37 CFR 1.33. See 37 CFR 1.4(d) for signature requirements and certifications. If more than one applicant, use multiple forms.				
*Total of	*Total of forms are submitted				

This collection of information is required by 37 CFR 1.131, 1.32, and 1.33. The information is required to obtain or retain a benefit by the public which is to file (and by the USPTO to process) an application. Confidentiality is governed by 35 U.S.C. 122 and 37 CFR 1.11 and 1.14. This collection is estimated to take 3 minutes to complete, including gathering, preparing, and submitting the completed application form to the USPTO. Time will vary depending upon the individual case. Any comments on the amount of time you require to complete this form and/or suggestions for reducing this burden, should be sent to the Chief Information Officer, U.S. Patent and Trademark Office, U.S. Department of Commerce, P.O. Box 1450, Alexandria, VA 22313-1450. DO NOT SEND FEES OR COMPLETED FORMS TO THIS ADDRESS. **SEND TO: Commissioner for Patents, P.O. Box 1450, Alexandria, VA 22313-1450.**

If you need assistance in completing the form, call 1-800-PTO-9199 and select option 2.

Electronic Acknowledgement Receipt				
EFS ID:	31175751			
Application Number:	14489269			
International Application Number:				
Confirmation Number:	1077			
Title of Invention:	FLASH-DRAM HYBRID MEMORY MODULE			
First Named Inventor/Applicant Name:	Hyun Lee			
Customer Number:	22204			
Filer:	Khaled Shami/Casey Berger			
Filer Authorized By:	Khaled Shami			
Attorney Docket Number:	062453-032			
Receipt Date:	08-DEC-2017			
Filing Date:	17-SEP-2014			
Time Stamp:	16:12:22			
Application Type:	Utility under 35 USC 111(a)			

Payment information:

Submitted with Payment no						
File Listin	g:					
Document Number	Document Description		File Name	File Size(Bytes)/ Message Digest	Multi Part /.zip	Pages (if appl.)
				880630		
1	Power of Attorney		0016001000A_POA.pdf	04d2e1354fab45a74a63e2367df0f60dcdc7 92a6	no	2
Warnings:				'		

The page size in the PDF is too large. The pages should be 8.5×11 or A4. If this PDF is submitted, the pages will be resized upon entry into the Image File Wrapper and may affect subsequent processing

Information:

Total Files Size (in bytes):

880630

This Acknowledgement Receipt evidences receipt on the noted date by the USPTO of the indicated documents, characterized by the applicant, and including page counts, where applicable. It serves as evidence of receipt similar to a Post Card, as described in MPEP 503.

New Applications Under 35 U.S.C. 111

If a new application is being filed and the application includes the necessary components for a filing date (see 37 CFR 1.53(b)-(d) and MPEP 506), a Filing Receipt (37 CFR 1.54) will be issued in due course and the date shown on this Acknowledgement Receipt will establish the filing date of the application.

National Stage of an International Application under 35 U.S.C. 371

If a timely submission to enter the national stage of an international application is compliant with the conditions of 35 U.S.C. 371 and other applicable requirements a Form PCT/DO/EO/903 indicating acceptance of the application as a national stage submission under 35 U.S.C. 371 will be issued in addition to the Filing Receipt, in due course.

New International Application Filed with the USPTO as a Receiving Office

If a new international application is being filed and the international application includes the necessary components for an international filing date (see PCT Article 11 and MPEP 1810), a Notification of the International Application Number and of the International Filing Date (Form PCT/RO/105) will be issued in due course, subject to prescriptions concerning national security, and the date shown on this Acknowledgement Receipt will establish the international filing date of the application.



United States Patent and Trademark Office

UNITED STATES DEPARTMENT OF COMMERCE UNITED STATES DEPARTMENT OF A COMMUNICATION OF THE ADDRESS OF THE ADDRESS OF A COMMUNICATION OF THE ADDRESS OF THE ADDRES

APPLICATION NUMBER 14/489,269

FILING OR 371(C) DATE 09/17/2014

FIRST NAMED APPLICANT Hyun Lee

ATTY. DOCKET NO./TITLE 0016.001000A

CONFIRMATION NO. 1077 POA ACCEPTANCE LETTER

151145 Shami Messinger PLLC 1000 Potomac Street NW Fifth Floor Washington, DC 20007

Date Mailed: 12/14/2017

NOTICE OF ACCEPTANCE OF POWER OF ATTORNEY

This is in response to the Power of Attorney filed 12/08/2017.

The Power of Attorney in this application is accepted. Correspondence in this application will be mailed to the above address as provided by 37 CFR 1.33.

> Questions about the contents of this notice and the requirements it sets forth should be directed to the Office of Data Management, Application Assistance Unit, at (571) 272-4000 or (571) 272-4200 or 1-888-786-0101.

/rnegga/



22204

SUITE 500

United States Patent and Trademark Office

UNITED STATES DEPARTMENT OF COMMERCE UNITED STATES DEPARTMENT OF A COMMUNICATION OF THE ADDRESS OF THE ADDRESS OF A COMMUNICATION OF THE ADDRESS OF THE ADDRES

APPLICATION NUMBER

NIXON PEABODY, LLP

WASHINGTON, DC 20001

799 Ninth Street, NW

FILING OR 371(C) DATE 09/17/2014

FIRST NAMED APPLICANT

062453-032

14/489,269

Hyun Lee

CONFIRMATION NO. 1077

ATTY. DOCKET NO./TITLE

POWER OF ATTORNEY NOTICE



Date Mailed: 12/14/2017

NOTICE REGARDING CHANGE OF POWER OF ATTORNEY

This is in response to the Power of Attorney filed 12/08/2017.

• The Power of Attorney to you in this application has been revoked by the assignee who has intervened as provided by 37 CFR 3.71. Future correspondence will be mailed to the new address of record(37 CFR 1.33).

> Questions about the contents of this notice and the requirements it sets forth should be directed to the Office of Data Management, Application Assistance Unit, at (571) 272-4000 or (571) 272-4200 or 1-888-786-0101.

/megga/		



UNITED STATES PATENT AND TRADEMARK OFFICE

UNITED STATES DEPARTMENT OF COMMERCE United States Patent and Trademark Office Address: COMMISSIONER FOR PATENTS P.O. Box 1450 Alexandria, Virginia 22313-1450 www.uspto.gov

APPLICATION NUMBER	FILING OR 371(C) DATE	FIRST NAMED APPLICANT	ATTY.DOCKET NO./TITLE	REQUEST ID
14/489,269	09/17/2014	Netlist, Inc.	0016.001000A	67266

Acknowledgement of Loss of Entitlement to Entity Status Discount

The entity status change request below filed through Private PAIR on 07/09/2018 has been accepted.

CERTIFICATIONS:

Change of Entity Status:

X Applicant changing to regular undiscounted fee status.

NOTE: Checking this box will be taken to be notification of loss of entitlement to small or micro entity status, as applicable.

This portion must be completed by the signatory or signatories making the entity status change in accordance with 37 CFR 1.4(d)(4).

Signature:	/Khaled Shami/
Name:	Khaled Shami
Registration Number:	38745