

# (12) United States Patent

## Halt, Jr.

### (10) Patent No.: (45) Date of Patent:

### US 7,603,382 B2 Oct. 13, 2009

### ADVANCED INTERNET INTERFACE PROVIDING USER DISPLAY ACCESS OF **CUSTOMIZED WEBPAGES**

(76) Inventor: Gerald B. Halt, Jr., 2252 E. Deerfield Dr., Media, PA (US) 19063

Notice: Subject to any disclaimer, the term of this

patent is extended or adjusted under 35 U.S.C. 154(b) by 550 days.

Appl. No.: 10/982,574 (21)

(22)Filed: Nov. 5, 2004

(65)**Prior Publication Data** 

> US 2005/0097095 A1 May 5, 2005

### Related U.S. Application Data

- Continuation of application No. 09/318,917, filed on May 26, 1999, now Pat. No. 6,816,849.
- (60) Provisional application No. 60/086,671, filed on May 26, 1998.
- (51) Int. Cl. G06F 17/30 (2006.01)
- (52) U.S. Cl. ...... 707/104.1; 715/205; 715/234
- (58) Field of Classification Search .............. 707/104.1, 707/102, 101, 200; 715/200, 205, 234, 760 See application file for complete search history.

#### (56)References Cited

### U.S. PATENT DOCUMENTS

5,813,006	Α		9/1998	Polnerow et al.	
5,819,271	A		10/1998	Mahoney et al.	
5,898,836	A	*	4/1999	Freivald et al	709/218
5,960,411	A		9/1999	Hartman et al.	

5,978,568	A	11/1999	Abraham et al.
6,009,410	A	12/1999	LeMole et al.
6,029,141	A	2/2000	Bezos et al.
6,035,119	A *	3/2000	Massena et al 717/100
6,041,360	A *	3/2000	Himmel et al 709/245
6,085,219	A *	7/2000	Moriya 709/200
6,128,663	A *	10/2000	Thomas 709/228
6,161,124	A	12/2000	Takagawa et al.
6,175,831	B1	1/2001	Weinreich et al.
6,178,424	B1	1/2001	Okumura et al.
6,185,614	B1	2/2001	Cuomo et al.
6,195,679	B1*	2/2001	Bauersfeld et al 709/203
6,208,986	B1	3/2001	Schneck et al.
6,269,369	B1	7/2001	Robertson
6,311,196	B1 *	10/2001	Arora et al 715/209
6,369,819	B1 *	4/2002	Pitkow et al 345/440
6,411,996	B1*	6/2002	Albers 709/223
6,816,849	B1 *	11/2004	Halt, Jr 707/1

### OTHER PUBLICATIONS

Kristol et al., "HTTP State Management Mechanism", The Internet Engineering Taskforce, Feb. 1997, http://www.ietf.org/rfc/rfc2109.

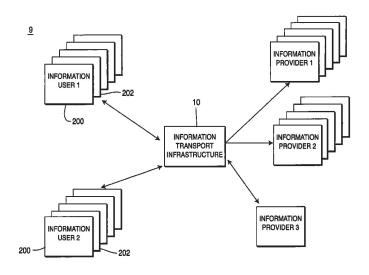
\* cited by examiner

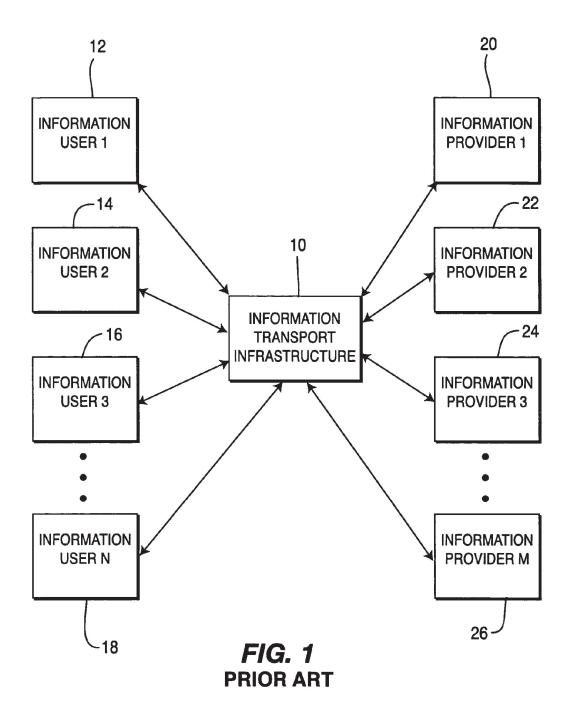
Primary Examiner—Cheryl Lewis (74) Attorney, Agent, or Firm-Sterne Kessler Goldstein & Fox PLLC

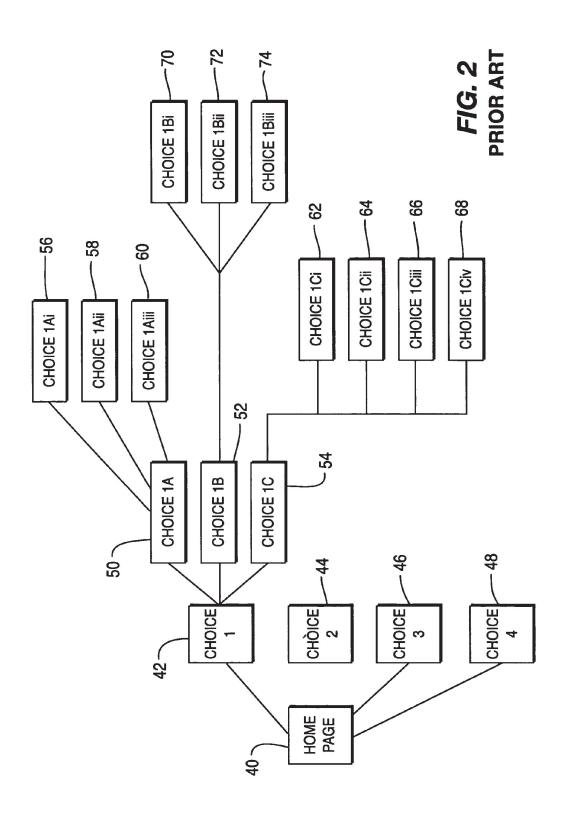
#### (57)ABSTRACT

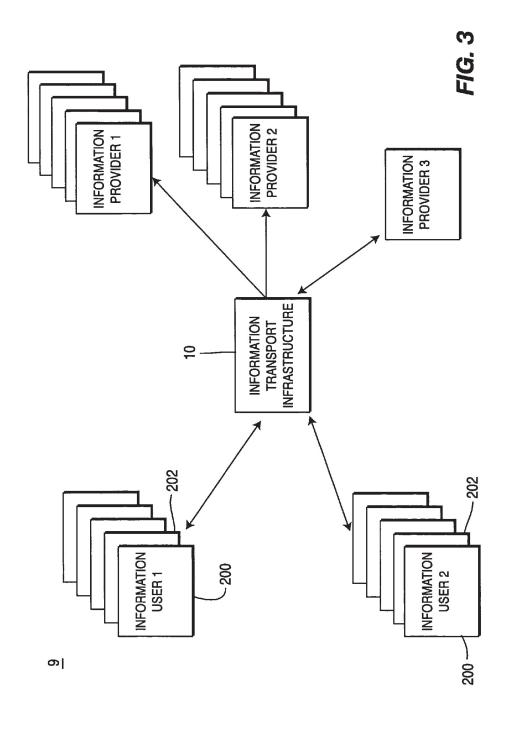
An Internet interface provided by an internet web server provides web pages presents in a manner which is tailored to an individual user. The interface provides web site navigation data to the user in accordance with personal preferences provided by the user. A site map program function then provides web site navigation data to the user, in order to provide a display depicting portions of the web site visited by the user.

### 23 Claims, 8 Drawing Sheets









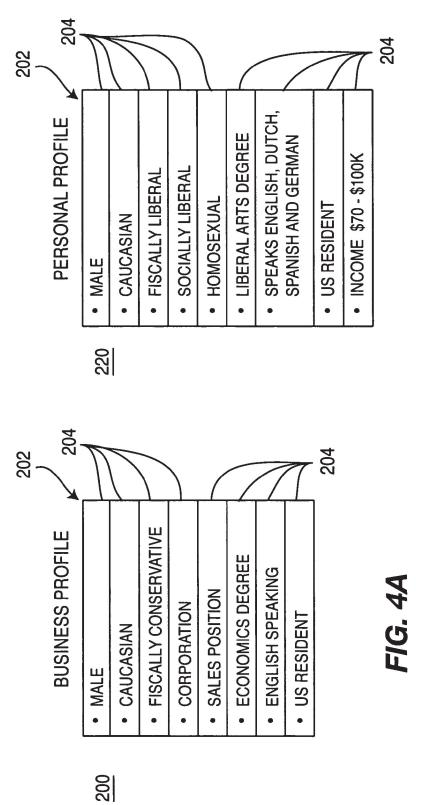
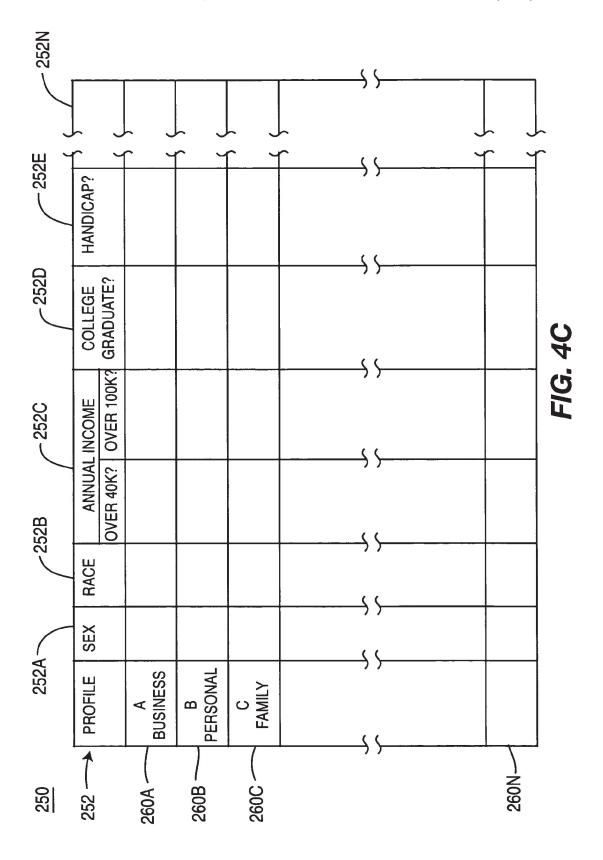
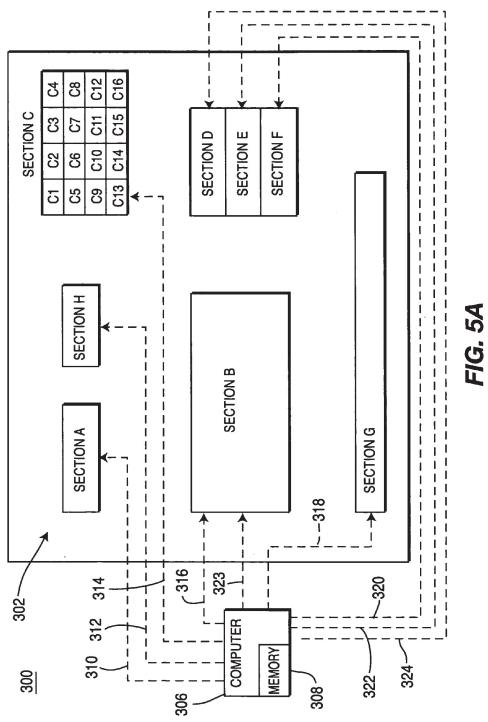


FIG. 4B





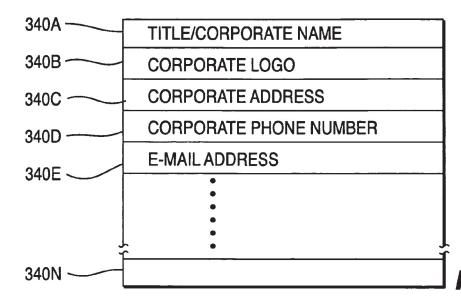


FIG. 5B

302

# LPE and OENIG, P.C.

INTELLECTUAL **PROPERTY** LAW

FIG. 6A

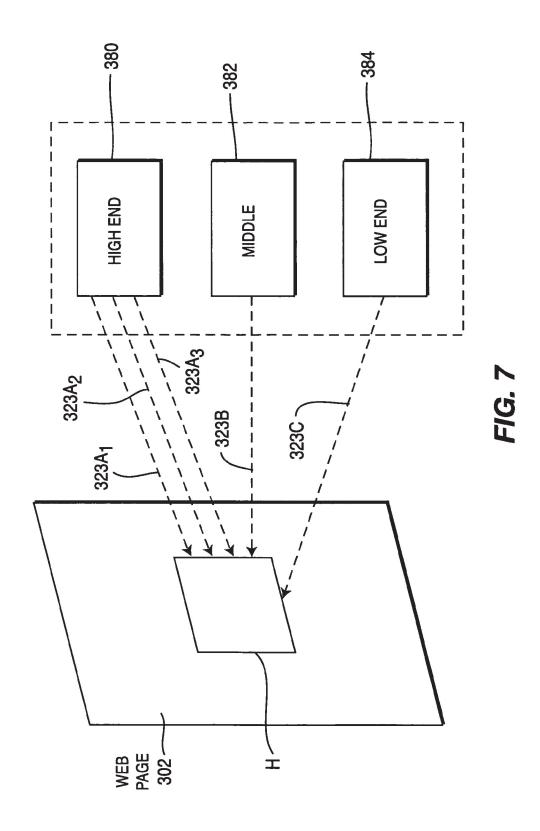




# **VOLPE** and KOENIG, P.C.

INTELLECTUAL **PROPERTY** LAW

FIG. 6B



### ADVANCED INTERNET INTERFACE PROVIDING USER DISPLAY ACCESS OF CUSTOMIZED WEBPAGES

### CROSS REFERENCE TO RELATED APPLICATION(S)

This application is a continuation of U.S. patent application Ser. No. 09/318,917, U.S. Pat. No. 6,816,849, filed May 26, 1999, which in turn claims priority from U.S. provisional 10 application No. 60/086,671 filed May 26, 1998, which are incorporated by reference as if fully set forth.

### FIELD OF INVENTION

This invention pertains to the global computing network otherwise known as the Internet or the World Wide Web. More particularly, the invention pertains to a system for selectively tailoring information delivered to an Internet user depending upon the particular needs of the user.

### BACKGROUND

The Internet is a global computer network that is rapidly changing the landscape of the business community and has begun change the way people perceive themselves as citizens 25 those skilled in the art after reading the detailed description of of the global community. By its very nature, the Internet provides a flexible vehicle to deliver information from any point on the globe to any other point on the globe. Providing such a vast amount of information on demand is a feat which is unparalleled in history in both size and scope. However, due 30 to the limitations inherent with computer hardware, modems and telephonic systems, only a small portion of the capabilities of the Internet are utilized today. As the performance of computer hardware and software catches up with the expectations of the Internet-using community, the applications for 35 which the Internet is used will increase tremendously.

Use of the Internet is in its infancy. Much to the chagrin of the Internet-using community, the press constantly features articles and commentary on the Internet which is overly simplistic and misleading. Much of the capabilities of the Internet 40 ing to the present invention. remain more hype than fact. Since evolution of the Internet is in its rudimentary stages, no one can predict where the frontier will lead.

One of the current problems with the Internet is that inexperienced people in the business community and the user 45 community tend to view the Internet as a natural extension (or slight modification) of the currently existing media. For example, much of the public uses the Internet as a high tech phone book whereby a user can obtain detailed information regarding a company's products, services or other back- 50 ground information regarding a company. A perusal of home pages currently existing on the World Wide Web confirms that home pages are currently a hybrid of the business-to-business Yellow Pages® directory and a television commercial. The home pages are unable to obtain any information regarding 55 the specific Internet users which are contacting the home page nor are they able to deliver information tailored specifically to that user without the user experiencing a tedious "virtual gauntlet" of boring questions that they must answer time and time again for each home page that is accessed. The initial 60 enthusiasm and mystique associated with the Internet will quickly evaporate unless Internet users and the business community begin to utilize the Internet to its fullest potential.

Accordingly, there exists a serious need for delivering useful information to an Internet user that can be depended upon 65 to deliver quality data as reliably as current utilities are delivered

### SUMMARY

The present invention is a system for delivering information from an information provider to an information user that is selectively tailored toward the capabilities of the information provider and the needs of the information user. The system includes an interactive interface which provides a medium for information users to communicate with information providers. More specifically, the system includes means for the information user to tailor the profile of the information user depending upon the needs or desires of the information user. Separate means permit the information provider to view the information user profile and to structure the information seen by the information user in a format that is most suitable to that information user.

The system also enables the information user to operatively tailor their profile on a real time basis. Thus, the information provider may tailor the information provided to the Internet using community depending upon the time of day, business 20 conditions or other factors.

Accordingly, it is an object of the present invention to provide an advanced Internet interface between Internet information users and Internet information providers.

Other objects and advantages will become apparent to a presently preferred embodiment.

### BRIEF DESCRIPTION OF THE DRAWINGS

FIG. 1 is a block diagram of the interface between information users and information providers over the Internet according to the prior art.

FIG. 2 is a block diagram of the web page structures according to the prior art.

FIG. 3 is a block diagram of the interface between information users and information providers over the Internet according to the present invention.

FIGS. 4A-4C are database structures of user information. FIG. 5A is a block diagram of information provider accord-

FIG. 5B is a file structure of information identifiers according to the present invention.

FIGS. 6A and 6B are illustrations of web pages according to the present invention.

FIG. 7 is an illustration of a web page structure according to the present invention.

### DETAILED DESCRIPTION OF THE PREFERRED EMBODIMENT(S)

The preferred embodiment will be described with reference to the drawing figures wherein like numerals represent like elements throughout.

A block diagram of the interface between current information users and information providers over the Internet is shown in FIG. 1. The information transport infrastructure 10 includes all of the infrastructure 10 required to convey information between the plurality of information providers 20, 22, 24, 26 and plurality of information users 12, 14, 16, 18. This transport infrastructure 10 includes, but is not limited to, a wireless or wired public or private telephone system, a local area network (LAN) or a wide area network (WAN) upon which the information users 12, 14, 16, 18 or information providers 20, 22, 24, 26 are resident, the plurality of way stations in between, and all of the computing resources required to deliver the information. It should be recognized that this infrastructure 10 could include the local cable tele3

vision (CATV) infrastructure, telephone company infrastructure or even the wires provided by the electric company over which information may be transmitted. It should also be recognized that the information may be transmitted by satellite or microwave means and the present example should not be viewed as a specific limitation upon the scope of the present invention.

As shown in FIG. 1, as each information user 12, 14, 16, 18 utilizes the Internet to access one or more information providers 20, 22, 24, 26, each information provider 20, 22, 24, 10 26, such as a Web page, will appear identical to each information user 12, 14, 16, 18. There is no tailoring of information to each information user 12, 14, 16, 18 can run the aforementioned "virtual gauntlet" of questions to obtain the information they require, but this process is extremely frustrating and time consuming. Additionally, much of the information requested from the information user 12, 14, 16, 18 by an information provider 20, 22, 24, 26 is standard information such as an information user's name, address and other personal or financial information.

Most Web pages are structured as a logical tree and branch format as shown in FIG. 2. First, the information user 12, 14, 16, 18 accesses the desired home page 40. As the information user 12, 14, 16, 18 inputs information and makes selections, 25 the information user 12, 14, 16, 18 gains access to additional tiers of information. For example, if the first choice 42 is selected by information user 12, 14, 16, 18 on the home page 40, the information user 12, 14, 16, 18 will be shown a second tier of choices 50, 52, 54. Selection of the first choice 50 from 30 this second tier of choices 50, 52, 54 will provide access to a third tier of information with three additional choices 56, 58, 60. In this manner, the Web page 40 will provide incremental additional information in response to the selections made by the information user 12, 14, 16, 18. Ultimately, the information user 12, 14, 16, 18 will acquire the information they need after one or more attempts or they will give up in frustration and access a competitor's home page or make a telephone call directly to the company.

The system 9 of the present invention for providing an 40 advanced, selectively tailored Internet interface is shown in FIG. 3. As shown, both the information users 12, 14, 16, 18 and the information providers 20, 22, 24, 26 are selectable and changeable entities; in contrast to the static entities that presently comprise the Internet. As shown, the information 45 user 12, 14, 16, 18 may tailor their information user profile as needed to acquire specific information. In this manner, one might even view the information user 12, 14, 16, 18 as having "multiple personalities."

As shown in FIG. 4A, for example, the information user 12, 50 14, 16, 18 may have a business profile 200 which is specifically tailored toward the information user's 12, 14, 16, 18 business needs. The profile 200 comprises a file 202 having a plurality of fields 204 which hold data that the information user 12, 14, 16, 18 is male, Caucasian, fiscally conservative, 55 politically conservative, is employed by a Fortune 500 company, is employed in a sales position, has an undergraduate degree in economics, speaks English and is a U.S. resident.

Alternatively, as shown in FIG. 4B, the information user's 12, 14, 16, 18 profile 220 for accessing the Internet for pleasure comprises a file 202 having a plurality of fields 204 which hold data that the information user 12, 14, 16, 18 is a male, Caucasian, college graduate, has a liberal arts degree, homosexual, speaks several languages, has an annual income of \$70,000-\$100,000 socially liberal and fiscally liberal. It 65 should be noted that a data file 250 having a standard format as shown in FIG. 4C may be adopted by all information users

4

12, 14, 16, 18 and information providers 20, 22, 24, 26 on the Internet. In this manner, a user may simply check or fill-in any of those user profile attributes 252A-252N that are applicable. As shown, there are almost an unlimited number of columns which may be created to identify all of a user's attributes 252. Additionally, a plurality of profiles 260A-260N may be created by the user. For example, the user may create a business profile 260A for all of his or her business trades, and then create several personal profiles 260B, 260C for their personal traits. This profile is stored in computer memory (not shown) and transferred to an information provider 20, 22, 24, 26 when a Web page is accessed. These multiple profiles 252A-252N are not unlike the multiple personalities that currently exist in every day life for many individuals. In accordance with the teachings of the present invention, the profiles 252A-252N are selectively tailored to the needs of the information user 12, 14, 16, 18 at a particular time. Although several current Web pages permit a user to create a profile for that particular Web page, the information user 12, 14, 16, 18 must create this rudimentary profile each time they access the Web page. The present invention has the advantage that a detailed standard profile 252 may be created having an tremendous amount of detail and selectivity then this profile 252 may be utilized with any information provider that accepts the standard format.

Referring to FIG. 5A, an information provider 300 in accordance with the present invention is shown. The information provider 300 is a virtual panoply of information which is placed in a mosaic most pleasing to the information users 12, 14, 16, 18. The information on the Web page 302 may be thought of as a mosaic of electronic tiles A, B, C1-C16, D, E, F, G each of which have a portion of the Web page 302. Each tile A-G is a result of a separate data stream 310-322 which individually updates the tiles A-G. The tiles A-G may change, and the format and location of the data streams A-G may change as a result of the change in the data streams. As shown, the tiles A-G may be changed on a yearly, quarterly, daily, hourly or constant basis. Additionally, as shown, the entire Web page 302 may be changed, or only one or more portions of the Web page 302 may be changed as will be explained in detail hereinafter.

Each data stream 310-322 has a set of information identifiers for identifying the type of information provided by the data stream 310-322. For example, the data stream 310 which supplies section A may carry general information regarding the Web page's owner such as a corporation. The file structure of the information identifiers 340A-340N is shown in FIG. 5B. Among the plurality of other data streams 312-324 may exist intellectual property information such as a company's copyright and trademark notifications (section G) 318; directions on how to reach the corporation's headquarters (section F) 320, sales or service locations (section E) 322; and a plurality of other information related to a company's products or services (sections B, C, D and H) 323, 314, 324, 312. It should be apparent even to those with rudimentary skills in the art that the foregoing discussion regarding the data streams 310-324 involving a company's products or services may apply equally to any of the other data streams that are set forth on a Web page 300.

The tailoring of a company's information or services will now be explained in detail hereinafter. The three data streams that will be selected are a company's logo (section H) 312, a company's product line (section D) 324 and the description of the product line (section B) 323. Although some of the data streams may be individually linked, such as a product and the

5

description of the product and the price of the product; they will be treated separately for simplification of the explana-

Tailoring of the data stream 312 of the company's logo will now be described. As shown in FIG. 6, this or any other data 5 stream 310-324 may be tailored toward the time of day. This will give the information user 12, 14, 16, 18 the pleasing experience that the Web page 302 is "fresh." For example as shown in FIG. 6A, the logo H may be profiled by a rising sun during the early morning hours, a bright sun during the day and a setting sun in the late afternoon and early evening hours. The moon and stars may come out after nightfall, as shown in FIG. **6**B, and would be an indication of the actual time of day. Although this may appear as a gimmick, the information user 12, 14, 16, 18 may access the Web page 302 all day long without actually seeing the same Web page 302 twice. It should be recognized that other portions of the Web page 302 may be likewise tailored. This could also be a powerful marketing concept whereby the logo might change color for a certain period of time indicating that the company's products are on sale, the stock is doing well or that the company is 20 hiring. Any aspect of the logo H may be changed to provide useful information to the information user 12, 14, 16, 18. Additionally depending upon the profile 252 of the information the users 12, 14, 16, 18, a Japanese resident accessing a Web page may view a "sun rising" page, while simulta- 25 neously a U.S. resident will see the moon, stars and nightcap. The profile 252 will be downloaded to the information provider 20, 22, 24, 26.

Referring back to FIG. 5A, the data stream 323 concerning a company's products B will now be described in detail hereinafter. This data stream 323 is shown in greater detail in FIG. 7. As shown, the data stream 323 may comprise a plurality of separate data streams 323A-323C which change on a basis set by the information provider 20, 22, 24, 26. The first data stream 323A, for example, pertains to a company's "high end" line of products 380, the second data stream 323B may comprise a company's "middle end" line of products 382, and the third data stream 323C may comprise the company's "low end" line of products 384.

Each particular data stream 323A-323C may comprise the same products throughout the day as shown in FIG. 7, or may change periodically throughout the day, or based upon the time of day. For example, the high end line of products 380 may relate to gourmet coffee; the middle end line of products may relate to your average "cup of joe" 382; and the third data stream 323C may relate to your "get it hot" coffee line for people who are looking only for a caffeine intake and are willing to "choke down" any sludge 384. These three lines of products 380-384 may be displayed until approximately 11:00 a.m. Thereafter, three new high, middle and low end lines of products 380-384 are described such as a company's soda or tea beverage line. In the evening, the three data streams 323A-323C may again change to liquors used for after dinner drinks.

Referring to the high end product description data stream 323A, this data stream 323A may be selectively tailored in a different manner as will be described in detail hereinafter. For example, the data stream 323A may actually comprise three separate lines of data 323A1, 323A2, 323A3, one tailored towards very conservative, serious or older individuals 323A1, one tailored towards "no frills" type people who seek only raw data regarding a product, such as health conscious individuals 323A2; and a third data stream that is playful, light and funny for the common Internet surfer 323A3. Accordingly, going along with the present example the high end line of coffee products may be described in the conservative data stream as "a succulent blend of Columbian and Arabica beans which are blended for an exquisite taste and are dry roasted to relieve the coffee of any bitterness." This type

6

of explanation is specifically tailored to "high income and high end serious and conservative individuals who are looking for a premium product." The description of the high end product for the "data seeking" type of individual may read as follows "a blend of 60% Arabica, 40% Columbian coffee beans is blended and freeze dried at minus 60 degrees Celsius. A six ounce cup contains 100 calories, zero grams of fat . . . ' For those generation X'ers who are accustomed to a "loud" advertising style, the following will suffice: "Yo! This cup of joe will be blow you away. Be the first of your friends to drink this liquid gold and have the bragging rights that you, truly, have it together." As can be seen by these differing descriptions, a conservative individual would clearly be turned off by the in-your-face manner of the third data stream. Likewise, younger individuals would most likely be bored by the first description. In this manner, a company can cater to all needs without having to boil down and sanitize a particular Web page to meet a majority market, while alienating minorities.

The most beneficial aspect of the present invention which permits a company to tailor the delivery of information to a specific user without requiring the user to input a lot of mundane and unnecessary information will now be described in detail. When an individual accesses a particular Web page, the individual's current profile that the individual has selected, (for example 252A), is automatically downloaded to that Web page. The Web page manager matches the user's profile to the information identifier's 340A-340N. Depending upon the number of matches, the manager selects the data stream that corresponds most closely with the profile 252A. In this manner, the Web page manager tailors the Web page to the specific individual based on the profile. The Web page manager selects most appropriate data streams for the current information user 12, 14, 16, 18 depending upon the currently available data streams and the profile of the individual. Although there may be a standard Internet protocol developed which may require an information user 12, 14, 16, 18 to input their profile in a standard format such as 100 different sorting aspects, this is not required. The Web page manager will use those downloaded portions and will tailor the Web page accordingly.

This system allows the information provider to selectively provide information to the information user without the information user's knowledge or without irking the information user by telling them they need a password, or they need to be a member. It permits those members to get to the information seamlessly. For example, low end users may receive coupons, high end users may receive product warranty information Another feature of the present invention is that it includes the ability to access a web site and map the entire web site. For example, as shown in FIG. 2, when an information user selects choice 1 Ai, the person does not know what exists in choice 1 Ci until they get there. Often, the person forgets the other choices available. The present invention may either map the route which the person has gone and provide a tree and branch diagram as a picture-in-picture window within the screen or may map the entire web site upon accessing the Web page. For example, when a person access a web site, the web site navigator resident within the information user's browser may quickly go in and access every page of the web site. It will then summarize, and categorize the information in a concise manner and provide a branch and tree type map.

Although the invention has been described in part by making detailed reference to certain specific embodiments, such details is intended to be instructive rather than restrictive. It will be appreciated by those skilled in the art that many variations may be made in the structure and mode of operation without departing from the spirit and scope of the invention as disclosed in the teachings herein.

Although the features and elements of the present invention are described in the preferred embodiments in particular 7

combinations, each feature or element can be used alone (without the other features and elements of the preferred embodiments) or in various combinations with or without other features and elements of the present invention.

Hereafter, a wireless transmit/receive unit (WTRU) 5 includes but is not limited to a user equipment, mobile station, fixed or mobile subscriber unit, pager, or any other type of device capable of operating in a wireless environment. When referred to hereafter, a base station includes but is not limited to a Node-B, site controller, access point or any other type of interfacing device in a wireless environment.

What is claimed is:

- 1. A system for providing web pages accessed from a web site in a manner which presents the web pages tailored to an individual user, comprising:
  - an interactive interface configured to provide dynamic web site navigation data to the user, the interactive interface comprising:
  - a display depicting portions of the web site visited by the user as a function of the web site navigation data; and
  - a display depicting portions of the web site visited by the user as a function of the user's personal characteristics.
- 2. The system of claim 1, wherein the display depicting portions of the web site visited by the user includes a map depicting a route of web pages visited by the user.
- 3. The system of claim 1, wherein the display depicting portions of the web site visited by the user includes a map of web pages visited by the user, presented in a tree and branch diagram in combination with at least a portion of the entire web site accessible by the user.
- **4**. The system of claim **1**, wherein the display depicting portions of the web site visited by the user includes an indication of web pages visited by the user, presented as a picture-in-picture window within the display in combination with at least a portion of the entire web site accessible by the user.
  - 5. The system of claim 1, wherein the interactive interface: includes a data file generated from user activity based on user data transmitted in response in part to user selections of a plurality of user-selectable fields, each field describing a personal characteristic of the user; and
  - is configured to automatically transmit data corresponding to the user selections upon initially accessing the web pages, wherein an analysis of the user selections provides a selection of a plurality of discrete web pages specifically tailored to the user; and the display depicting portions of the web site visited by the user includes data derived from at least one of the user data and user activity based on the user data.
- **6**. The system of claim **1**, wherein the interactive interface is further configured to generate a site map according to at least one of a route which the user has taken or a plurality of discrete sections tailored for the user, thereby providing a diagram in accordance with the user selections.
  - 7. A method of generating a web page comprising:
  - generating a plurality of data streams, wherein each data stream is associated with a particular portion of the web page, and wherein each data stream is stored in a computer memory; and
  - changing at least one of the particular portions of the web page as a function of time.
- **8**. The method of claim **7**, wherein one of the particular portions presents a company logo, wherein the company logo is profiled by different symbols depending upon the time of day.
- **9**. The method of claim **7**, wherein the different symbols indicate the time of day.

8

- 10. The method of claim 7, wherein at least a part of one of the particular portions presents information associated with a company, wherein the at least part of one of the particular portions changes color for a certain period of time to indicate an event or condition associated with the company.
- 11. The method of claim 7, wherein the event or condition is associated with the price of products sold by the company.
- 12. The method of claim 7, wherein the event or condition is associated with the type of products sold by the company.
- 13. The method of claim 7, wherein the event or condition is associated with the price of stock associated with the company.
- 14. The method of claim 7, wherein the event or condition is associated with employment opportunities offered by thecompany.
  - 15. The method of claim 7, wherein the particular portions present different products at different times during each day.
    - 16. A method comprising:
    - receiving data which defines a plurality of user profile attributes in each of a plurality of user profiles;
    - storing the plurality of user profiles, each user profile comprising data descriptive of a user;
    - in response to a request from an information provider, transferring data from a specified user profile to the information provider; and
    - providing dynamic web site navigation data via an interactive interface, the interactive interface comprising:
    - a display depicting portions of a web site visited by the user as a function of web site navigation data; and
    - a display depicting portions of a web site visited by the user as a function of the plurality of fields having data descriptive of a user.
  - 17. The method of claim 16, further comprising: transferring the stored plurality of user profiles to an information provider when a web page is accessed.
  - **18**. The method of claim **16**, wherein data from the plurality of profiles are transferred in a standardized form.
- 19. The method of claim 16, wherein the plurality of user profiles include at least one of a business profile, a personal profile, and a family profile.
- 20. The method of claim 16, wherein the profile attributes include at least one of gender, race, income, and education.
  - 21. A method comprising:
  - receiving data from a user profile associated with a user;
  - in response to a request associated with the user, sending a data stream that is selected based at least in part on the received data from the user profile; and
  - displaying the data stream via an interactive interface, the interactive interface comprising:
  - a display depicting portions of a web site visited by the user as a function of web site navigation data; and
  - a display depicting portions of a web site visited by the user based at least in part on the received data from the user profile.
  - 22. The method of claim 21, further comprising:
  - selectively offering a coupon to the user associated with the request, wherein the coupon is based at least in part on the received data from the user profile.
  - 23. The method of claim 21, further comprising:
  - selectively presenting product warranty information to the user associated with the request, wherein the product warranty information is based at least in part on the received data from the user profile.

\* \* \* \* \*

# (12) POST-GRANT REVIEW CERTIFICATE (13th)

# **United States Patent** Halt, Jr.

US 7,603,382 J1 (10) **Number:** (45) Certificate Issued:

Jan. 15, 2016

(54) ADVANCED INTERNET INTERFACE PROVIDING USER DISPLAY ACCESS OF **CUSTOMIZED WEBPAGES** 

(75) Inventor: Gerald B. Halt, Jr.

(73) Assignee: Intellectual Ventures I LLC

Trial Number:

CBM2014-00030 filed Nov. 12, 2013

Petitioner: Bank of America, N.A., PNC Financial

Services, Inc., and PNC Bank, N.A.

Patent Owner: Intellectual Ventures I LLC

**Post-Grant Review Certificate for:** 

Patent No.: 7,603,382 Issued: Oct. 13, 2009 Appl. No.: 10/982,574 PCT Filed: Nov. 5, 2004

The results of CBM2014-00030 are reflected in this postgrant review certificate under 35 U.S.C. 328(b).

## POST-GRANT REVIEW CERTIFICATE U.S. Patent 7,603,382 J1 Trial No. CBM2014-00030 Certificate Issued Jan. 15, 2016

1

2

AS A RESULT OF THE POST-GRANT REVIEW PROCEEDING, IT HAS BEEN DETERMINED THAT:

\* \* \* \* \*

Claims 1-23 are cancelled.

5