

Customer No. 23932



Patent Application Docket No. 47079-00077

IN THE UNITED STATES PATENT AND TRADEMARK OFFICE

In re patent application of:

Shridhar P. Joshi

For:

Method of Transferring Gaming Data on a Global Computer Network

BOX PATENT APPLICATION Assistant Commissioner for Patents Washington, D.C. 20231

"EXPRESS MAIL" Mailing Label No. EL705449427US

Date of Deposit: October 16, 2000

I hereby certify that this paper or fee is being deposited with the U.S. Postal Service "Express Mail Post Office to Addressee" service under 37 CFR 1.10 on the date indicated above and is addressed to the Assistant Commissioner for Patents, Washington, D.C. 20231

Type or Print Name. Section 1.10 Commissioner Service Under 1.20 Commissioner Service Under 2.20 Commissioner Service Under 2.20

Sir:

, now pending .--

PATENT APPLICATION TRANSMITTAL LETTER

Transmitted herewith for filing, please find the following:

X	Specification, claims and abstract of the above-referenced patent application (total of 25 pages)
X	3 sheet(s) of drawing(s) (X formal/ informal).
<u>X</u>	Combined Declaration and Power of Attorney (signed).
<u>X</u>	An Assignment of the invention to: <u>WMS Gaming Inc.</u>
	A verified statement claiming small entity status under 37 CFR 1.9 and 1.27.
<u>X</u>	Other (specify): Information Disclosure Statement; Form PTO-1449; references, and Acknowledgment postcard.
_	This application is a:
	Continuation Divisional Continuation-In-Part
	of prior copending parent application Serial No. <u>filed on now pending.</u>
	Please amend the application to insert the following line in the beginning of the specification:

-- This application is a Continuation of prior application Serial No.

filed on

In the event that a petition to extend time under 37 CFR 1.136 is necessary in the parent application to maintain copendency for this application, a petition for an extension of the necessary time to maintain copendency is hereby requested for the parent application and the Commissioner is hereby authorized to debit our Account Number 10-0447 for the necessary fees.

The filing fee has been calculated as shown below:

	NO. FILED	NO. EXTRA	RATE	<u>FEE</u>
BASIC FEE				<u>\$710</u>
TOTAL CLAIMS	<u>36-20</u>	<u>16</u>	<u>\$18</u>	<u>288</u>
INDEPENDENT CLAIMS	<u>7-3</u>	4	\$80	<u>320</u>
MULTIPLE DEPENDENT			<u>\$260</u>	
CLAIM(S) PRESENTED				\$1,318
TOTAL FEES:			· · · · · · · · · · · · · · · · · · ·	<u>\$1,516</u>
Deduct one-half of fee for Small l	Entity			=
ASSIGNMENT RECORDAL FE	<u>EE</u>		\$40	<u>40</u>
TOTAL AMOUNT DUE:				<u>\$1,358</u>

- Please charge my Deposit Account No. 10-0447 in the amount of \$
- X Check in the amount of \$1,358.00 is attached. Please charge any deficiency or credit any overpayment to Deposit Account No. 10-0447.
- X The Commissioner is hereby authorized to charge payment of the following fees during the pendency of this application or credit any overpayment to Deposit Account No. 10-0447.
 - X Any patent application processing fees under 37 CFR 1.17 and under 37 CFR 1.20(d).
 - The issue fee set in 37 CFR 1.18 at or before mailing of the Notice of Allowance, pursuant to 37 CFR 1.311(b).
 - X Any filing fees under 37 CFR 1.16 including fees for presentation of extra claims.

Matthew O. Brady

Registration No. 44,554

JENKENS & GILCHRIST 3200 Fountain Place 1445 Ross Avenue Dallas, Texas 75202-2799 312/425-8512 (Direct) 312/425-3909 (Fax)

APPLICATION FOR UNITED STATES LETTERS PATENT

For

METHOD OF TRANSFERRING GAMING DATA ON A GLOBAL COMPUTER NETWORK

By

Shridhar P. Joshi

EXPRESS MAIL MAILING LABEL
NUMBER: <u>EL705449427US</u>
DATE: October 16, 2000 I hereby certify that this paper or fee is being deposited with the United States Postal Service "EXPRESS MAIL POST OFFICE TO ADDRESSEE" service under 37 C.F.R. 1.10 on the date indicated above and is addressed to: Assistant Commissioner for Patents, Washington D.C. 20231.
Signature Signature

10

15

20

METHOD OF TRANSFERRING GAMING DATA ON A GLOBAL COMPUTER NETWORK

FIELD OF THE INVENTION

The present invention relates generally to gaming machines and, more particularly, to a method of transferring data from a gaming establishment to a player at a remote site via a global computer network.

BACKGROUND OF THE INVENTION

Gaming machines, such as slot machines, video poker machines and the like, have been a cornerstone of the gaming industry for several years. Generally, the popularity of such machines with players is dependent on the likelihood (or perceived likelihood) of winning money and the intrinsic entertainment value of the machine relative to other available gaming options. Shrewd operators consequently strive to employ the most entertaining and exciting machines available because such machines attract frequent play and hence increase profitability to the operator. Accordingly, in the competitive gaming machine industry, there is a continuing need for gaming machine manufacturers to produce different methods to attract frequent play by enhancing the entertainment value and excitement associated with the game.

Many game players want to be able to play gaming machines much more frequently then they are currently able to do. Such players are often limited because of the requisite travel required to attend casinos or other legal gaming establishments located in select portions of the United States. The involvedness, cost and inconvenience of a player being forced to travel to a gaming establishment severely limits the amount of gambling excursions that a player can assume. Furthermore, since these excursions are infrequent, a gaming player is often forced to spend as much time gambling as possible during the excursion because such a player may not have the means to return to the gaming establishment for several months or years. There is continuing need for a gaming player to be able to gamble more frequently or for a shorter period time than is currently available and to be able to do so from a location remote to the gaming establishment.

10

15

20

25

30

The present invention is directed to satisfying these needs. The foregoing and other advantages of the invention will become apparent upon reading the following detailed description.

SUMMARY OF THE INVENTION

A remote gaming method comprising a player accessing, via a remote terminal, a gaming site on a global computer network connected to the remote terminal. The player is able to provide via the remote terminal, personal identification information to the gaming site and select, via the remote terminal, a game of chance located at a gaming establishment for remote play. The remote terminal is located outside the gaming establishment. The player places, via the remote terminal, a wager for playing the selected game and receives randomly generated text or graphical outcome data at the remote terminal for the selected game. The outcome data being generated by either a gaming server or a gaming machine at the gaming establishment and is subsequently relayed to the gaming site.

DESCRIPTION OF SPECIFIC EMBODIMENTS

While the invention is susceptible to various modifications and alternative forms, specific embodiments have been shown by way of example and will be described in detail herein. However, it should be understood that the invention is not intended to be limited to the particular forms disclosed. Rather, the invention is to cover all modifications, equivalents, and alternatives falling within the spirit and scope of the invention as defined by the appended claims.

The present invention comprises a method by which data can be transferred from a gaming establishment to a gaming player disposed in a remote location from the gaming establishment. Generally, a player accesses the host gaming establishment by use of a global computer network. The host gaming establishment engages in gambling-type activities (e.g., a slot machine play) and reports the outcomes to the remote player.

During the 1990's, global computer networks, such as the World Wide Web accessed through the Internet, became increasingly popular outlets. It is contemplated in accordance with the present invention that other types of global computer networks are available. The Internet is a global communications network built on worldwide

10

15

20

25

30

data and telephone networks. Computers connected to the Internet can exchange information with any other connected computer. The backbone of the Internet is founded on various sets of major telephone conduits and switches that exist across the world. These communications conduits are designed to move large volumes of data traffic at extremely high rates of speed.

Each of the major conduits referred to above terminates at a router, which is a large, fast switch that sorts the large volumes of data. Each router is connected to additional, local routing devices. Local routing devices, called "points of presence" provide local Internet access. For example, an Internet termination router located in Chicago may have point of presence routers connected in, for example, Milwaukee and Indianapolis. A router is able to connect as many point of presence routers as the capacity of the switching systems and the Internet will permit.

In addition to point of presence routers, commercial Internet exchanges and global Internet exchanges also connect to the routers. These exchanges transfer data between Internet service providers, both nationally and internationally. When data originates on one U.S. Internet service provider with a destination on another U.S. long distance provider, the data is first routed to the commercial Internet exchange where it makes the transfer between providers.

Personal computers typically connect to a local point of presence router through a local Internet carrier. A local Internet carrier obtains a direct line to the point of presence router and provides a modem or other connection by which a personal computer user achieves Internet access. When the personal computer connects to the modem of the local Internet carrier, the local Internet carrier switches the home computer to the point of presence router, which in turn connects the personal computer to the Internet.

Another method of connecting computers to the Internet is by direct connection through a local area network (LAN) to the point of presence. Multiple personal computers can be connected to a single LAN, which connects to the point of presence through a leased data line. The computers connected to the LAN receive and transmit data to the point of the presence through the LAN.

Attached to most LANs are a variety of different servers including the File Server and the Hypertext Transport Protocol ("HTTP") server. The File Server

10

15

20

25

30

connects to the LAN and contains the common data files used by the personal computers, the LAN and other servers. An HTTP server is a particular type of server that processes incoming and outgoing data written according to a certain Internet communication protocol, called hypertext transport protocol.

As described above, the Internet is able to interconnect every computer on the Internet with every other computer on the Internet. An Internet site typically includes certain data files (called "web pages" that are a part of the World Wide Web) in its File Server. The Internet site HTTP server makes those pages available to other computers on the Internet. An HTTP Server that makes World Wide Web pages available on the Internet usually includes a so-called "home page," the starting point for outside users to navigate through the underlying World Wide Web pages serviced by the HTTP Server. These World Wide Web pages are written in a special World Wide Web language called Hypertext Markup Language ("HTML"). When a personal computer user wants to view a home page, it can do so by requesting that data over the Internet. In response, the requisite LAN retrieves the web page data from its File Server and instructs its HTTP Server to transmit the data, addressed via the Internet, to the personal computer that requested the information. The data generally travels from the local leased link to the point of presence router near the location of the LAN, through the Internet, through the point of presence router near the requesting personal computer, through the local Internet carrier, and into the modem of the requesting personal computer.

Transmission Control Protocol/Internet Protocol ("TCP/IP") controls transmission of data on the Internet to provide World Wide Web communication to users. To insure that data is sent to and received by the appropriate receiver on the Internet, every device communicating on the Internet is assigned a unique address called an Internet Protocol ("IP") address. Elements of the IP address identify the location in the network that a device is connected. Other parts of the IP address identify the specific device. The IP address number has a three-digit element that identifies the state of the resident and an additional seven digits, three of which identify the local exchange of the resident and four digits that specifically identify the home of the resident. The IP address is presently a thirty-two bit binary address, readily processed by computers, but cumbersome for use by human users.

10

15

20

25

30

Consequently, the majority of IP addresses are assigned mnemonics to make them more "user friendly." The mnemonic consists of two parts: a host name and a domain name. It is this representation of the IP address that is commonly used by Internet users to access Web sites. Conventionally within the World Wide Web, the mnemonic "WWW" is used to represent the host name. The remaining portion of the mnemonic represents the domain or network where the host resides. For example, www.uspto.gov, identifies a host named "www" in the domain (network) "uspto.gov".

The standard protocol used by Internet components to address each other and usually is used as a Uniform Resource Locator ("URL"). This terminology appears as the opening element in the web site address. For example, http://www.uspto.gov, the Uniform Resource Locator indicates that the request is for "http" formatted data, (i.e., a web page as opposed to, for example, an electronic mail message). The home page for the data resides on the "www" HTTP server on the "uspto.gov" LAN (or domain). The name of the file (to be found most likely in the file server supported by the uspto.gov LAN) is "homepage.html."

Once a user has received an "HTML" formatted file corresponding to a web page, the text of the displayed file may prompt the user to request additional information contained in different web page files. The prompts are referred to as "hypertext" and usually show up on a home page (or other web page) in a different color than normal text, thus distinguishing them as hypertext links. Hypertext links in a document allow a reader to jump from one object to another object within the document and to objects outside of the document. Hyperlinks between documents create an informational space with no formal pathways. Hyperlinks may include any kind of hypertext or other hypermedia link connecting one HTML page to another HTML page in the currently displayed web site or in some external web site. HTML is the computer language used to "compose" and represent information on a web page. By clicking a mouse on the hypertext, the user is automatically "transported" from a current web page to a new web page linked to that hypertext.

For example, the master list server sends the request to a Domain Name Server ("DNS") responsible for handling calls to this address. If the DNS recognizes the call, then an affirmation is sent to the master list server that directs the call to the

10

15

20

25

30

server storing the particular home page. When the hypertext is selected, the browser requests a connection to the HTTP server hosting the file and it also requests from the HTTP server the file identified by the URL address. If the HTTP server accepts the connection requested by the browser, the HTTP server proceeds to transmit the requested file back to the browser. Once the browser receives the requested file, it delivers or presents the content of the file to the requesting user.

One of the most popular mediums for browsing the Internet is the World Wide Web. The World Wide Web is a client/server application that helps the user access various HTML pages available at various Internet sites. Its function is to display documents and to make links between items of information available. The user then chooses which links to follow as the user pursues a course through various World Wide Web pages. An Internet World Wide Web site refers to an entity connected to the Internet that supports World Wide Web communications and/or World Wide Web files. A typical web site will include an HTTP server and one or more HTML pages (sometimes referred to as World Wide Web pages).

A web site is usually configured to include a home page and a plurality of HTML pages that may each contain one or more hyperlinks. As a user clicks on one hyperlink in the home page, the user is transported to another HTML page. Further pages may have, for example, a hyperlink that returns the user to the home page or a hyperlink that forwards the user to a subsequent page.

A player can access a global computer network such as the Internet from a personal computer. It is contemplated in accordance with the present invention that other devices, such as a mobile telephone or pager can also access the Internet and allow information transfer as will be described with reference to a personal computer. The remainder of this application will refer to, for simplicity, a personal computer by which a player transmits and receives information regarding information transfer.

As shown in FIG. 1, a personal computer preferably contains a microprocessor 110 that executes instructions from its Read Only Memory (ROM) and during such execution, the microprocessor 110 temporarily stores and accesses information from the Random Access Memory (RAM). The microprocessor 110 is also attached to a remote video display driver and remote monitor 116. The remote monitor 116 displays outcome data of one or more slot machines 160, 161, 162 that has been

10

15

20

25

30

received from a casino server 140 via the Internet 120. Also connected to the microprocessor 110 of the personal computer is a mouse 112, keyboard 114 and/or other accessories that a player may use to input information such as play preferences. Assuming that the player has accessed a casino web site 130 that allows interactive information transfer, the information entered by the player is available to a casino server 140 and one or more slot machines 160, 161, 162 therein.

The remote personal computer and microprocessor 110, as displayed in FIG. 1, is communicatively connected to the casino server 140 and attached data storage unit 150 via the casino web site 130. The casino web site 130 is a remote wagering network controlled by the casino server 140. It is contemplated in accordance with the present invention that the web site 130 may be owned and operated by agencies or organizations separate from the casino; however, it is preferable that the casino server 140 and the casino web site 130 are in constant communication to allow players access to the outcome information emanating from the slot machines 160, 161, 162 within the casino.

At least one slot machine 160 within the casino communicates outcome data to the casino server 140 for transfer to the casino web site 130 and to the player. Outcome data shall be understood to include information including, but not limited to, all game-related activity such as the position of the reels of a slot machine 160, an indication of whether the player has won or lost and the corresponding amount won or lost. This data is passed from the individual slot machine 160 to the casino server 140 and subsequently to the casino web site 130 and player.

Each slot machine 160 has unique identifying characteristics that allow the casino server 140 to distinguish the outcome data as being sent from a particular machine and to store and transmit that data with reference to that particular machine. The casino, via its web site 130, asks the player the type of game from which the player wishes to receive information. For example, the player may choose to be connected to a gaming machine such as a video or mechanical slot machine, video blackjack machine, video poker machine, video roulette machine, video keno machine or a video bingo machine. The slot machines 160, 161, 162 in FIG. 1 may be replaced with any of these other types of gaming machines. After receiving

10

15

20

25

30

information from the player regarding the type of game desired to be played, the casino web site 130 transmits this information to the casino server 140 at the casino.

The slot machine 160 generally possesses myriad random gaming events in which a player has the opportunity to place a wager on the outcome of the random event. Each slot machine 160 includes a microprocessor, clock, and an operating system. The microprocessor executes the instructions for playing the slot machine 160 and includes a random number generator. Random Access Memory (RAM) temporarily stores information passed on to it by the microprocessor.

The slot machine 160 is initiated by inserting a coin or coins, using electronic credit or by other methods commonly known in the art. The game begins in response to the player activating a starting device (e.g., by pulling a lever or pushing a button). This activation causes the microprocessor within the slot machine 160 to set the reels in motion and the random number generator randomly selects a number that corresponds to a given outcome. The microprocessor stops the reels to display the symbols corresponding to the selected random number outcome. If the slot machine 160 is of the video type, simulated reels are rotated and stopped to place symbols on the reels in visual association with a video display area.

In response to the activation of the slot machine 160, the microprocessor's random number generator generates a random number that corresponds to a given outcome. In accordance with one embodiment of the present invention, a remote player, via the Internet 120 or other global computer network, places a wager on the outcome of this random number generation. The casino then transmits the outcome of the random number generation in either a predetermined format or a format selected by the player.

The casino server 140 also has a microprocessor, a clock and an operating system associated therewith. The microprocessor of the server executes instruction of a program stored in read-only memory (ROM) and the microprocessor temporarily stores information in RAM. In order to communicate with the remote slot machine 160, each slot machine 160 is connected to the casino server 140. The server includes one or more communications ports to connect with each slot machine 160 and also to the network in order to transmit data to the casino's web site 130 and eventually to the player. Furthermore, the microprocessor of the casino server 140 is united to a data

10

15

20

25

30

storage unit 150 comprising a transaction processor 156, a casino player database 155, a session database 154, remote wagering database 152 and a gaming machine database 153.

In general, the transaction processor 156 manages the contents of the data storage unit. The casino player database 155 includes multiple records having multiple fields of information related to the identification of each player. The fields within each record include, for example, name, social security number, player identification number, address, telephone number(s), credit card type, number and expiration date, credit balance and other requisite information.

The session database 154 comprises multiple records, each record relating to a remote play session. One field in each such record contains the player identification number and other fields include the type of slot machine 160 and its identification number to be accessed, the outcome(s), the bet per game, reel positions and payout. It is contemplated in accordance with the present invention that a remote player may choose multiple slot machines 160, 161, 162 for remote information transfer.

The remote wagering database 152 includes multiple records, each of which corresponds to a different slot machine 160. Each record comprises fields including the terminal location, the player identification for players using the machine, start and end times for each player and gaming machine type. The information recorded in this database 152 is used to determine the amount of time that each slot machine 160 is used.

The gaming machine database 153 also contains information regarding each gaming machine. Each slot machine is, as noted above, associated with particular identifying information and this information is stored in one field of the slot machine database 153. Other fields include machine type, machine denomination, maximum coins allowed, outcome data, and for reel games, reel position and payout. This database 153 allows the casino server 140 to easily search and discover the different machines that possess different types of games.

The general operation of the system according to one embodiment of the present invention is discussed in connection with FIGS. 2a, 2b. After accessing the Internet 120, at step 205 of FIG. 2a, the player can simply request transfer to a casino's URL address or web site 130, in step 210, in the manner described above.

15

20

25

After gaining access to this address/site, a player will, in order to be able to receive information directed from a casino, need to register, as shown at step 215 of FIG. 2a, with the web site 130. One preferred method of obtaining identification from a player is to create a user identification ("User ID") number or name and password as commonly performed on many web sites. In order to create such a User ID, the web site 130 will preferably require the input of many pieces of information from a registering participant, such as name, address, telephone number, preferred game or games, preferred bet per game, credit card number, type of credit card, expiration date and other pertinent information. After receiving this information, the casino web site 130 notifies the casino server 140 of the player's desire to obtain a transfer of information. The casino server 140 processes the information, stores the relevant identification information within the casino player database 155 and assigns a User ID and password to the new player. The User ID and password serve as an identification tag for a player to allow the player to easily and repeatedly enter and receive information associated with the casino web site 130 of the present invention. Once the User ID and password are accepted by the Web Administrator, the player is able to access the games.

Specifically, after accessing the casino web site 130 (or another authorized site designated to handle logging into a casino or gaming establishment), a player can enter or "log in" to, at step 220, the gaming area by providing, for example, the User ID and password, as described above. After receiving this information, the casino web site 130 will process the information, store the relevant identification information within the casino player database 155 and assign a User ID and password to the new player.

The User ID and password serve as an identification tag for a player to allow the player to easily and repeatedly enter and receive information associated with the web site 130. Once the User ID and password are accepted, the player is given an option of the type of game to play, the amount to wager, etc. The player will indicate the preferred options using one or more selection buttons, mouse 112 inputs and/or keyboard 114 inputs. The player must also provide a means to pay for the information to be transferred from the casino to the player via the Internet 120. One preferred method that a player can ensure payment for the information transfer is to

15

20

25

30

arrange an account with the casino or other organization that maintains control over the web site 130. A player wishing to arrange such an account can deposit funds with the casino in person or arrange for a line of credit in the casino account. Each time a player participates in a game by asking for an information transfer, the casino will deduct from the casino account the amount of the fee for the game or portion of a game that is played. Payouts for winning outcomes can be added to the casino account. It is also contemplated in accordance with the present invention that the session database 154 and remote wagering database 152 can "remember" the amount wagered, lost, and won for a player during a particular gaming session and only remove or add to a casino account, depending on the random outcomes, at the end of a gaming session.

As an initial step in the operation of the present embodiment, the remote player may add funds to the player's credit balance. Funds are supplied to the player account via a credit card that the player has previously submitted to the casino. It is also contemplated in accordance with the present invention that a player can enter a credit card number via input means such as a mouse 112 and/or a keyboard 114 each time that the player begins an information retrieval session.

The casino web site 130 transmits the player identifying information at step 225 of FIG. 2a to the casino server 140. The casino server 140 accesses the record in the casino player database 155, at step 230, containing the received player identification information. The server proceeds to access the credit availability and credit information of the player. The microprocessor of the server 140 authenticates the player identification number, which involves searching the casino player database 155 for the record having the received player identification numbers. If no record exists in the casino player database 155 having the particular player identification number, than the remote player is rejected and play is disallowed. If the casino player database 155 identifies a record containing the player identification number, the remote player is accepted for remote play.

Once the credit and payment information is accessed, the player is then notified, at step 235 of FIG. 2b, to initiate remote play. Preferably, the remote monitor 116 displays a prompting message requesting that the remote player input the

10

15

20

25

30

play preferences. Specifically, the casino server 140 transmits a signal to the casino web site 130 that displays, on the remote monitor 116, the prompting message.

In order to respond to the prompting message and place a specific wager on the outcome of the random number generation, the player communicates, at step 240, one or more preferences to the casino regarding the slot machine 160 event. The remote player proceeds to enter play preferences via a mouse 112 input, a keyboard 114 input, a touch pen input, a touch screen input or other input means commonly known in the art. For example, the player may determine the amount of wager wished to be placed on a random event or the type of reward that player wishes to receive, if any. It is also contemplated in accordance with the present invention that the player may decide, via the Internet 120, what types of bonus prizes are desired and/or the different types of options to pursue if or when a bonus round is initiated.

The play preferences and other identifying information are then transmitted from the casino web site 130 and to the casino server 140 for inclusion in the appropriate field of the player's record in the session database 154, as shown at step 245 of FIG. 2b. Having received the play preferences, the casino server 140 accesses the record in the remote wagering database 152 and proceeds to enter the player identification into the appropriate field of that record.

After creating a record in the remote wagering database 152, the casino server 140 searches the slot machine database 153 for a slot machine(s) that matches (or most nearly matches) the play preferences, at step 250, inputted by the player. The casino then selects that machine(s) for use. The casino server 140 may select slot machines that are currently in use by live players (players physically present at the slot machines) of those that are not in use by live players. The selected slot machine(s) randomly generates outcome data for transmission to the casino server 140. When generating the outcome data for a remote player, the slot machine does not visually display the outcome data or the generation of the outcome data on the slot machine itself. Such visual presentations by the slot machine itself are reserved for live players physically present at the slot machine.

The casino server 140 receives the outcome data from the selected slot machines. Where the outcome data includes the visual representation of the outcome, *i.e.* reel positions, the reel positions may be received by the casino server 140.

10

15

20

25

30

Furthermore, so that the casino server 140 can identify which of the received outcome data corresponds to which slot machine, the slot machine transmits the outcome data, at step 255, along with its machine identification number. In alternate embodiments, other machine identifying information may be transmitted with the outcome data.

The casino server 140 proceeds to transmit, at step 260, the outcome data for those selected slot machines to the casino web site 130 and then to the player. In the present embodiment, the remote monitor 116 displays the outcome, such as the reel positions (or card values for video poker machines) as well as the payout information, if any. Furthermore, the remote monitor 116 may simulate play of the selected slot machine based upon the received outcome data by generating a graphical display of spinning reels in the same manner as a conventional slot machine. In alternate embodiments employing gaming devices other than slot machines, the remote monitor 116 similarly may simulate play, such as the graphical dealing of cards or spinning of a roulette wheel.

The casino server 140 updates the remote player's credit balance field that is also displayed on the remote monitor 116. After the server updates the player's credit balance field at the casino server 140, the casino server 140 determines whether the player has sufficient funds remaining to allow continued play. After this determination, the casino server 140 relays information through the casino web site 130 to the player and inquires if further play is desired, at step 265 of FIG. 2b. If sufficient funds remain, the remote monitor 116 displays a request by asking the player if continued play is desired and, if so, returns to step 235 and asks for play preferences. If the credit balance contains insufficient funds, the server directs the remote monitor 116 to display a message indicating a lack of funds. In response, the player may discontinue remote play or the player may deposit additional funds or authorize further credit for continued play, as described above. If play is discontinued for either of the above reasons, the player "cashes out" at step 270 and terminate the play session.

The steps for cashing out when remote play is completed are as follows. After indicating that the player no longer wishes to play or does not have further funds to continue playing, the casino web site 130 transmits the player identification number to the casino server 140. The casino server 140 receives the player identification

10

15

20

25

30

number and proceeds to access the record in the casino player database 155 corresponding to that player identification number. The casino server 140 proceeds to transmit the value stored in the credit balance field to the credit card.

In one embodiment, the slot machine communicates only the payout information to the casino server 140, which in turn generates a visual representation of an outcome representative of that payout information. For example, outcome data of plus ten coins for one particular type of machine may be represented by a generated visual display on the remote monitor 116. The casino server 140 generates the accurate visual representation of the outcome by accessing the slot machine database 153 and, based upon the machine identification information transmitted with the payout, the record for that slot machine. A payout structure for that particular slot machine is maintained within the record in the appropriate field. The payout structure, like the payout table in the slot machine, correlates the payout received from the slot machine to a possible set of reel positions.

For example, when the reels of a slot machine reveal "cherry-cherry," the slot machine may have determined that the player should receive a payout of ten coins. The slot machine then communicates to the casino server 140 that the game outcome revealed that the player should receive a payout of ten coins. The casino server 140, by accessing the payout structure, correlates the payout of ten coins back into a set of reel positions and generates a visual representation of the outcome of the slot machine for transmission to the remote monitor 116 for display to the player. Because several reel positions may correspond to the same payout, the casino server 140 may generate reel positions different than the outcome that was visually displayed on the slot machine.

In another embodiment, no live outcome data is received from a slot machine. Instead, the casino server 140 selects historical outcome data previously stored in a field of the slot machine database 153. As when live outcome data is used, the casino server 140 selects the historical outcome data based upon the play preferences. As will be apparent to one skilled in the art, use of historical outcome data is particularly advantageous to slot machine and casino owners. Each portion of outcome data received by the casino server 140 has inherent value. This value stems, at least in part, from the resources required to generate the outcome data, such as capital

10

15

20

25

30

investment in each slot machine, electricity to operate the slot machine, and wear on the slot machine from each play. Thus, by storing the outcome data in the historical outcome data field, the system is able to reuse outcome data.

In alternative embodiments, the historical outcome data includes the historical outcome of at least one play of a gaming device, the historical payout of at least one play of a gaming device, or both the historical outcome and historical payout. Where the historical outcome data includes both historical outcome and historical payout information, the casino server merely retrieves the historical outcome data and the system proceeds, as described above, based upon this information. Where the historical outcome data is just historical outcomes, the casino server 140 determines the historical payout information by accessing the payout structure.

Where the historical outcome data includes only historical payout information, the casino server 140 may first generate a visual representation of the corresponding historical outcome. As with a live outcome, the casino server 140 generates a visual representation of the historical outcome by accessing the payout structure and, based upon the known historical payout, generating the visual representation data for transmission to the player. The system proceeds based upon the historical payout and the generated visual representation data.

In yet another embodiment of the present invention, the gaming player enters credit card information into appropriate locations on the casino's web site 130. To accept wagers, the operator of the web site 130 establishes an account commonly referred to as a Merchant Account. The Merchant Account enables Internet businesses to engage in credit card transactions. Similar to traditional storefront businesses, a contractual agreement is made between a commercial bank and the web site business. This agreement allows the web site 130 to accept major credit cards (*i.e.*, Visa, Master Card, Diner's Club, American Express, etc.). To ensure the privacy of the credit card user, the web site 130 of the present invention employs security software designed specifically to safeguard and protect users that engage in credit card transactions via the World Wide Web. Further, if a credit card is used inappropriately on the web site 130 of the present invention, the appropriate credit card owner (and/or credit card) is reimbursed for the losses incurred relating to

10

15

20

25

30

charges on the site. To avoid credit card fraud, specific measures commonly known in the art are taken to protect the credit card user.

A player deciding to participate in the information transfer is asked to fill out a series of items to verify his or her credit card information. The player fills in items, for example, that ask for the player's name, credit card number, type of credit card, credit card number, credit card expiration date, address, telephone number and other pertinent information. Once the information has been transmitted and verified, the player is able to participate in the information transfer and the Merchant Account software enables the player's charges to be deposited from the credit card account into the business checking account of the Administrator of the Web site 130.

When an outcome is returned to the player, the casino web site 130 inquires if the player would like to continue playing, "cash out" any winnings, or perhaps participate in a bonus game if such is offered by the game. It is noted in accordance with the present invention that the types of slot machines are widely varied and many options that are not discussed here can nonetheless be transferred to the player via the Internet 120 in order to provide more entertainment to the player.

Preferably, the Merchant Account will allow a transaction with a player's credit card only at the end of a gaming session. It is impractical and costly for the Merchant Account to conduct a transaction each time the player participates in the information transfer and each time the player receives a payoff from the information transfer outcome.

It is also contemplated in accordance with a further embodiment of the present invention that the casino server 140 itself (or an auxiliary server coupled to the casino server 140) can generate random numbers and corresponding outcomes to be transmitted to a player via a global computer network. In other words, the game software for the slot machine 160 or other type of gaming machine would reside in the casino server 140. Also, the server 140 and casino web site 130 may be associated with a gaming establishment other than a casino.

Each of these embodiments and obvious variations thereof is contemplated as falling within the spirit and scope of the claimed invention, which is set forth in the following claims:

WHAT IS CLAIMED IS:

1. A method for transferring gaming data to a remote terminal located outside a gaming establishment comprising:

receiving at said remote terminal information from a gaming site on a global computer network identifying a plurality of gaming machines at said gaming establishment;

transmitting data from said remote terminal selecting at least one of said gaming machines for remote information transfer;

receiving at said remote terminal a text or graphical outcome resulting from a play of said at least one of said gaming machines; and

generating a payout if said outcome meets predetermined criteria.

2. The method of Claim 1, wherein said selected gaming machine comprising a slot machine and wherein said outcome includes a reel position.

15

10

5

- 3. The method of Claim 1, wherein said step of receiving information includes receiving information selecting at least two of said plurality of gaming machines for remote play.
- 20 4. The method of claim 3 wherein said step of receiving information includes receiving a gaming machine identifier.
 - 5. The method of claim 3 wherein said step of receiving information includes receiving a gaming machine type.

25

- 6. The method of claim 3 wherein said step of receiving information includes receiving player preferences.
- 7. The method of claim 1 wherein said selected gaming machine comprises a video poker machine including a display for displaying a poker hand.

8. The method of claim 1 wherein said outcome comprises information identifying the value of said payout; and

further comprising the step of using said payout information to simulate a display of said outcome at said remote location.

5

10

9. The method of claim 1 wherein said selected gaming machine comprises a slot machine and wherein said outcome comprises information identifying a reel position of said gaming machine; and

further comprising the step of using said outcome information to display said reel position at said remote location.

10. The method of claim 1 and further including the steps of receiving a player identifier; and

transmitting said player identifier for identification of said player.

15

11. A remote computer for the remote play of a local gaming machine located within a gaming establishment, the remote computer being located outside said gaming establishment, said remote computer comprising:

a microprocessor;

20 memory c

memory connected to said microprocessor and including instructions for controlling said microprocessor; and

said microprocessor being operative with said instructions in said memory to: receive information identifying a plurality of local gaming machines located within said gaming establishment,

transmit data selecting at least one of said plurality of local gaming machines for remote play,

receive a text or graphical outcome resulting from a local play of said selected gaming machines, and

generate a payout if said outcome meets predetermined criteria.

30

25

12. The remote computer of claim 11 wherein said selected gaming machine comprises a slot machine and wherein said outcome includes a reel position.

20

- 13. The remote computer of claim 11 wherein said operation of receiving information includes receiving information selecting at least two of said plurality of gaming machines for remote play.
- 14. The remote computer of claim 11 wherein said operation of receiving information includes receiving a gaming machine identifier.
- 15. The remote computer of claim 14 wherein said operation of receiving information includes receiving a gaming machine type.
 - 16. The remote computer of claim 14 wherein said operation of receiving information includes receiving player preferences.
- 15 17. The remote computer of claim 11 wherein said selected gaming machine comprises a video poker machine including a display for displaying a poker hand.
 - 18. The remote computer of claim 11 wherein said outcome comprises data identifying the value of said payout; and
 - further comprising the operation of using said payout data to simulate a display of said outcome at said remote location.
 - 19. The remote computer of claim 11 wherein said outcome comprises information identifying a reel position of said selected gaming machine; and
- further comprising the operation of using said outcome data to display said reel position at said remote location.
 - 20. The remote computer of claims 11 further including the operations of: receiving a player identifier; and
- transmitting said player identifier for identification of said player.

21. A remote computer located outside a gaming establishment, said remote computer comprising:

* i (

means for receiving information identifying a plurality of local gaming machines each engaged in play within said gaming establishment;

means for transmitting data from selecting at least a one of said plurality of local gaming machines for information transfer;

means for receiving a text or graphical outcome resulting from a play of said selected local gaming machines; and

means for generating a payout if said outcome meets predetermined criteria.

10

5

22. A method for transferring gaming data on a global computer network comprising:

receiving player identification information from outside of a gaming establishment;

15

analyzing said player identification information; requesting player input regarding a random event;

receiving and analyzing said input;

generating a random number within said gaming establishment;

interpreting said random number to determine a text or graphical outcome; and transmitting said outcome to a player through said global computer network.

20

- 23. The method of Claim 22, wherein said random event takes place in a microprocessor within a gaming machine located within said gaming establishment.
- 25 24. The method of Claim 22, wherein said random event takes place in a microprocessor within a gaming establishment server.
 - 25. The method of Claim 22, wherein said global computer network is the Internet.

30

26. A method of receiving transferred data via a global computer network, comprising:

accessing a global computer network from outside a gaming establishment; inputting identification information into said global computer network; gaining access to a server within said gaming establishment;

requesting the generation of a random number, said random number being generated from within said gaming establishment; and

1 1 c

receiving a text or graphical outcome of said random number generation via said global computer network.

- 27. The method of Claim 26, wherein said global computer network is the 10 Internet.
 - 28. The method of Claim 26, wherein said generation of said random number is accomplished at a gaming machine within said gaming establishment.
- 15 29. The method of Claim 26, wherein said generation of said random number is accomplished at a gaming establishment server.
 - 30. The method of Claim 26, wherein the step of receiving is accomplished via said global computer network.
 - 31. The method of Claim 26, wherein the step of receiving is accomplished through the Internet.
 - 32. An interactive site on a global computer network comprising:
- a page including one or more game choices to allow a player to participate in a remote random event;

data means to input data;

outcome means to receive text or graphical outcomes of a remote random event; and

notification means to notify said player of said outcomes.

10

15

25

30

- 33. The interactive web site of Claim 32, wherein said page is an Internet-based World Wide Web page.
- 34. The interactive web site of Claim 32, wherein said remote random event occurs in a slot machine.
 - 35. A remote gaming method comprising:

accessing, via a remote terminal, a gaming site on a global computer network connected to said remote terminal;

providing, via said remote terminal, personal identification information to said gaming site;

selecting, via said remote terminal, a game of chance located at a gaming establishment for remote play, said remote terminal being located outside said gaming establishment;

placing, via said remote terminal, a wager for playing said selected game; and receiving randomly-generated text or graphical outcome data at said remote terminal for said selected game, said outcome data being generated by one of a gaming server and a gaming machine at said gaming establishment and relayed to said gaming site.

20 36. A remote gaming method using a gaming server, a remote terminal, and a gaming site on a global computer network, said gaming server being located at a gaming establishment, said remote terminal being located outside said gaming establishment, said gaming site being provided on said global computer network, the method comprising:

receiving, at said gaming server, personal identification information, game selection information, and wager information from a player accessing said gaming site via said remote terminal, said remote terminal being connected to said global computer network;

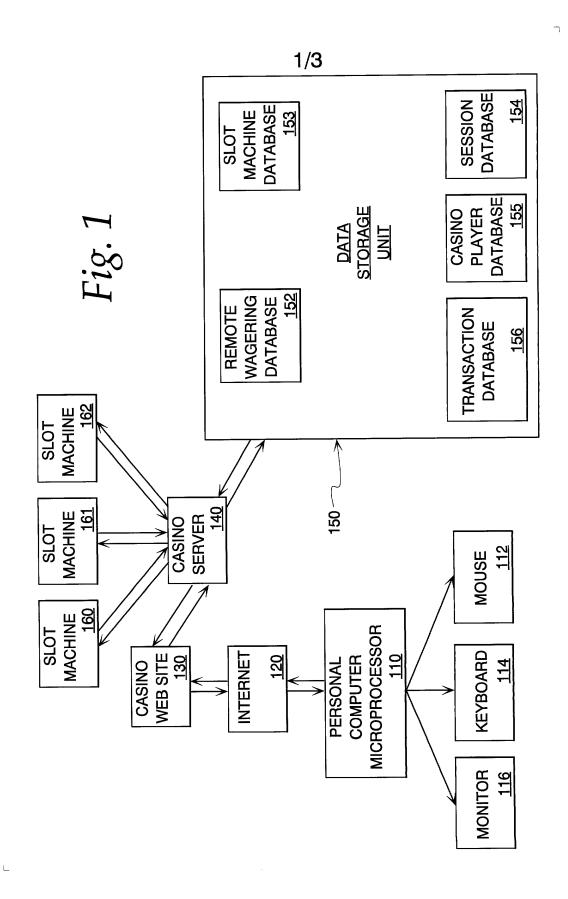
randomly generating outcome data at one of said gaming server and a gaming machine communicatively coupled to said gaming server, said outcome data being generated for a game selected according to said game selection information, said gaming machine being located at said gaming establishment;

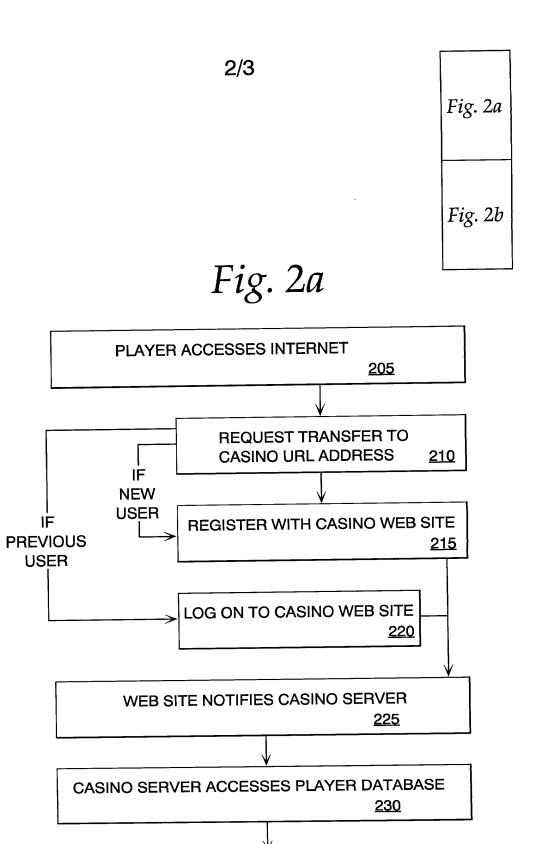
receiving said outcome data at said gaming server; and transmitting said outcome data from said gaming server to said gaming site for display to said player on said remote terminal in text or graphical form.

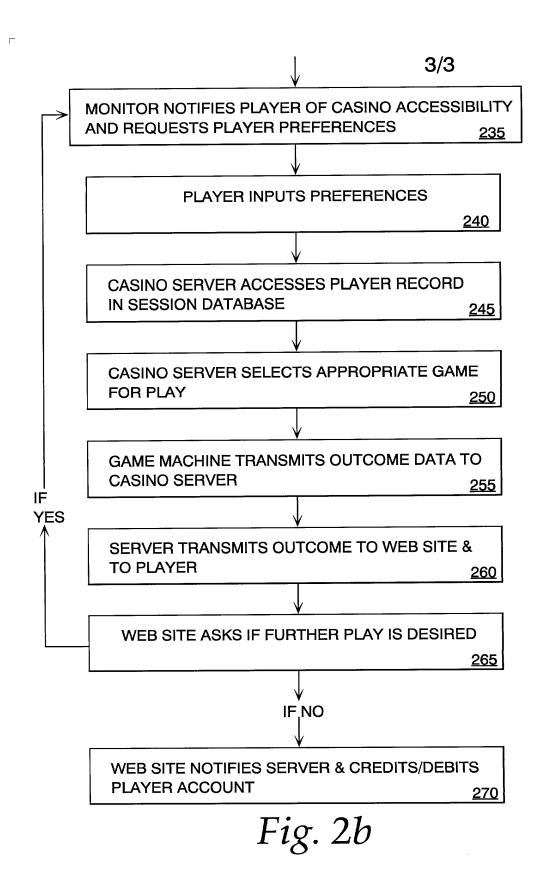
10

ABSTRACT

A remote gaming method comprising a player accessing, via a remote terminal, a gaming site on a global computer network connected to the remote terminal. The player is able to provide via the remote terminal, personal identification information to the gaming site and select, via the remote terminal, a game of chance located at a gaming establishment for remote play. The remote terminal is located outside the gaming establishment. The player places, via the remote terminal, a wager for playing the selected game and receives randomly generated text or graphical outcome data at the remote terminal for the selected game. The outcome data being generated by either a gaming server or a gaming machine at the gaming establishment and is subsequently relayed to the gaming site.







Patent Owner NexRF Exhibit 2003, Page 30 of 938

PATENT APPLICATION DOCKET NO.: 47079-00077

RULES 63 AND 67 (37 C.F.R. 1.63 and 1.67) DECLARATION AND POWER OF ATTORNEY

FOR UTILITY/DESIGN/CIP/PCT NATIONAL APPLICATIONS

As a below named inventor, I hereby declare that:

£ () 6

My residence, post office address and citizenship are as stated below next to my name; and

I believe that I am the original, first and sole inventor of the subject matter which is claimed and for which a patent is sought on the invention entitled: <u>Method of Transferring Gaming Data</u> on a Global Computer Network, the specification of which: (mark only one)

<u>X</u>	(a) (b)	is attached hereto. was filed on _ as Application Serial No and was amended on (if applicable)
_	(c)	was filed as PCT International Application No. PCT/ on and was amended on (if applicable).
_	(d)	was filed on as Application Serial No and was issued a Notice of Allowance on .
	(e)	was filed on and bearing attorney docket number

I hereby state that I have reviewed and understand the contents of the above identified specification, including the claims as amended by any amendment referred to above or as allowed as indicated above.

I acknowledge the duty to disclose all information known to me to be material to the patentability of this application as defined in 37 CFR ' 1.56. If this is a continuation-in-part (CIP) application, insofar as the subject matter of each of the claims of this application is not disclosed in the prior United States application in the manner provided by the first paragraph of 35 U.S.C. ' 112, I acknowledge the duty to disclose to the Office all information known to me to be material to patentability of the application as defined in 37 CFR ' 1.56 which became available between the filing date of the prior application and the national or PCT international filing date of this application.

I hereby claim foreign priority benefits under 35 U.S.C. ' 119/365 of any foreign application(s) for patent or inventor's certificate listed below and have also identified below any foreign application for patent or inventor's certificate filed by me or my assignee disclosing the subject matter claimed in this application and having a filing date (1) before that of the application on which my priority is claimed or, (2) if no priority is claimed, before the filing date of this application:

CHICAGO 137503 v 1, 47079.00077

PRIOR FOREIGN PATENTS

NumberCountryMonth/Day/Year
FiledDate first laid-
open or
PublishedDate
patented or
PublishedPriority Claimed
Yes

NONE

I hereby claim the benefit under 35 U.S.C. ' 120/365 of any United States application(s) listed below and PCT international applications listed above or below:

PRIOR U.S. OR PCT APPLICATIONS

Application No. (series code/serial no.) Month/Day/Year Filed Status(pending, abandoned, patented)

NONE

I hereby appoint:

TIMOTHY G. ACKERMANN, Reg. No. THOMAS E. ANDERSON, Reg. No. 37,063 BENJAMIN J. BAI, Reg. No. 43,481 MICHAEL J. BLANKSTEIN, Reg. No. 37,097 MARY JO BOLDINGH, Reg. No. 34,713 MARGARET A. BOULWARE, Reg. No. ARTHUR J. BRADY, Reg. No. 42,356 MATTHEW O. BRADY, Reg. No. 44,554 DANIEL J. BURNHAM, Reg. No. 39,618 THOMAS L. CANTRELL, Reg. No. 20,849 RONALD B. COOLLEY, Reg. No. 27,187 THOMAS L. CRISMAN, Reg. No. 24,846 STUART D. DWORK, Reg. No. 31,103 WILLIAM F. ESSER, Reg. No. 38,053 ROGER J. FRENCH, Reg. No. 27,786 JANET M. GARETTO, Reg. No. 42,568 JOHN C. GATZ, Reg. No. 41,774 RUSSELL J. GENET, Reg. No. 42,571

GERALD H. GLANZMAN, Reg. No. 25,035 J. KEVIN GRAY, Reg. No. 37,141 STEVEN R. GREENFIELD, Reg. No. 38,166 JOSHUA A. GRISWOLD, Reg. No. 46,310 J. PAT HEPTIG, Reg. No. 40,643 SHARON A. ISRAEL, Reg. No. 41,867 JOHN R. KIRK JR., Reg. No. 24,477 PAUL R. KITCH, Reg. No. 38,206 TIMOTHY M. KOWALSKI, Reg. No. 44,192 JAMES F. LEA III, Reg. No. 41,143 HSIN-WEI LUANG, Reg. No. 44,213 ROBERT W. MASON, Reg. No. 42,848 ROGER L. MAXWELL, Reg. No. 31,855 ROBERT A. McFALL, Reg. No. 28,968 STEVEN T. McDONALD, Reg. No. 45,999 LISA H. MEYERHOFF, Reg. No. 36,869 STANLEY R. MOORE, Reg. No. 26,958 RICHARD J. MOURA, Reg. No. 34,883 MARK V. MULLER, Reg. No. 37,509 P. WESTON MUSSELMAN JR. Reg No. 31,644 DANIEL G. NGUYEN, Reg. No. 42,933 SPENCER C. PATTERSON, Reg. No. 43,849 RUSSELL N. RIPPAMONTI, Reg. No. 39,521 ROSS T. ROBINSON, Reg. No. 47,031 STEPHEN G. RUDISILL,, Reg. No. 20,087 HOLLY L. RUDNICK, Reg. No. 43,065 J.L. JENNIE SALAZAR, Reg. No. 45,065 KEITH W. SAUNDERS, Reg. No. 41,462 JERRY R. SELINGER, Reg. No. 26,582 Zachary J. Smolinski, Registration No. 47,100 GARY B. SOLOMON, Reg. No. 44,347 WAYNE O. STACY, Reg. No. 45,125 STEVE Z. SZCZEPANSKI, Reg. No. 27,957 ANDRE M. SZUWALSKI, Reg. No. 35,701 ALAN R. THIELE, Reg. No. 30,694 TAMSEN VALOIR, Reg. No. 41,417 RAYMOND VAN DYKE, Reg. No. 34,746 BRIAN D. WALKER, Reg. No. 37,751 GERALD T. WELCH, Reg. No. 30,332 HAROLD N. WELLS, Reg. No. 26,044 WILLIAM D. WIESE, Reg. No. 45,217

all of the firm of **JENKENS & GILCHRIST**, a **Professional Corporation**, 1445 Ross Avenue, Suite 3200, Dallas, Texas 75202-2799, as my attorneys and/or agents, with full power of substitution and revocation, to prosecute this application, provisionals thereof, continuations, continuations-in-part, divisionals, appeals, reissues, substitutions, and extensions thereof and to transact all business in the United States Patent and Trademark Office connected therewith, to appoint any individuals under an associate power of attorney and to file and prosecute any international patent application filed thereon before any international authorities, and I hereby authorize them to act and rely on instructions from and communicate directly with the person/assignee/attorney/firm/organization who/which first sent this case to them and by whom/which I hereby declare that I have consented after full disclosure to be represented unless/until I instruct them in writing to the contrary.

Please address all correspondence and direct all telephone calls to:

Michael J. Blankstein, Esq. Jenkens & Gilchrist, P.C. 1445 Ross Avenue, Suite 3200 Dallas, Texas 75202-2799 312/425-3900 312/425-3909 (fax)

I hereby declare that all statements made herein of my own knowledge are true and that all statements made on information and belief are believed to be true; and further that these statements were made with the knowledge that willful false statements and the like so made are punishable by fine or imprisonment, or both, under Section 1001 of Title 18 of the United States Code, and that such willful false statements may jeopardize the validity of the application or any patent issued thereon.

NAMED INVENTOR(S)

	Shridhar P. Joshi	Joshi	10 13 00
	Full Name	Inventor's Signature	Date
1	7636 Kenton Avenue Skokie, Illinois 60076		
	Residence (city, state, country)	India Citizens	1
	7636 Kenton Avenue Skokie, Illinois 60076		
	Post Office Address (include zip code	e)	

APPLICATION NO. 09/688501 APPLICATION NO. 09/688501 Shridhar Joshi Method of transferring gening data on a global computer network PTO-2040 1269 ISSUING CLASSIFICATION ORIGINAL CROSS REFERENCE(S) CLASS SUBCLASS (ONE SUBCLASS PER BLOCK) INTERNATIONAL CLASSIFICATION INTERNATIONAL CLASSIFICATION ORIGINAL TERMINAL DRAWINGS CLAIMS ALLOWED TERMINAL DRAWINGS Sheets Drwg. Figs. Drwg. Print Fig. Total Claims Print Claim for O.G. NOTICE OF ALLOWANCE MAILED	APPLICATION NO. O9/683501 CLASS 463 463 470 ATT UNIT 3714 PARMINER 3714 COMPUTER NO. O9/683501 COMPUTER NO. O9/683501 A63 463 463 470 ATT UNIT 3714 PARMINER ACCOMPUTER NO. ORIGINAL CROSS REFERENCE(S) ISSUING CLASSIFICATION ORIGINAL CROSS REFERENCE(S) CLASS SUBCLASS CLASS SUBCLASS (ONE SUBCLASS PER BLOCK) INTERNATIONAL CLASSIFICATION COntinued on Issue Site Inside File Jacket DESCRIPTION CONTINUED TO THE INSIDE OF		O.S. UIII	O.I.P.E.	P.	ATENT DATE		
Nethod of transferring daming data on a global computer network PTO-2040 1269	Shridhar Joshi Method of transferring gaining data on a global computer network Pro-2040 1269	1	IOR CLASS	SUBCLASS	ART UNIT	EXAMINER	<u></u>	
SSUING CLASSIFICATION	ISSUING CLASSIFICATION		463	1 40	3/14	<u> </u>		
CLASS SUBCLASS CLASS SUBCLASS (ONE SUBCLASS PER BLOCK) INTERNATIONAL CLASSIFICATION INTERNATIO	CROSS REFERENCE(S) CLASS SUBCLASS CLASS SUBCLASS (ONE SUBCLASS PER BLOCK) INTERNATIONAL CLASSIFICATION	. Method of trass	sferring ga	uning data	on a g)	otal compute	PTO-2040	
CLASS SUBCLASS (CLASS SUBCLASS PER BLOCK) INTERNATIONAL CLASSIFICATION INTERNATIONAL CLASSIFIC	CLASS SUBCLASS CLASS SUBCLASS (ONE SUBCLASS PER BLOCK) INTERNATIONAL CLASSIFICATION		ISSUIN	the state of the s				
INTERNATIONAL CLASSIFICATION INTERN	INTERNATIONAL CLASSIFICATION	ORIGINAL						
INTERNATIONAL CLASSIFICATION	TERMINAL DRAWINGS CLAIMS ALLOWED Sheets Drwg. Figs. Drwg. Print Fig. Total Claims Print Claim for O.G. The term of this patent subsequent to	CLASS SUBCLAS	SS CLASS	CLASS SUBCLASS (ON		E SUBCLASS PER I	BLOCK)	
TERMINAL DRAWINGS CLAIMS ALLOWED Sheets Drwg. Figs. Drwg. Print Fig. Total Claims Print Claim for O.G. The term of this patent subsequent to(date)	TERMINAL DISCLAIMER DRAWINGS CLAIMS ALLOWED	INTERNATIONAL CLASSIFICA	TION	ON		·	·	
TERMINAL DRAWINGS CLAIMS ALLOWED Sheets Drwg. Figs. Drwg. Print Fig. Total Claims Print Claim for O.G. The term of this patent subsequent to(date)	TERMINAL DISCLAIMER DRAWINGS CLAIMS ALLOWED							
TERMINAL DRAWINGS CLAIMS ALLOWED Sheets Drwg. Figs. Drwg. Print Fig. Total Claims Print Claim for O.G. The term of this patent subsequent to(date)	TERMINAL DISCLAIMER DRAWINGS CLAIMS ALLOWED	 			 			
TERMINAL DRAWINGS CLAIMS ALLOWED Sheets Drwg. Figs. Drwg. Print Fig. Total Claims Print Claim for O.G. The term of this patent subsequent to(date)	TERMINAL DISCLAIMER DRAWINGS CLAIMS ALLOWED						1	
DISCLAIMER Sheets Drwg. Figs. Drwg. Print Fig. Total Claims Print Claim for O.G. The term of this patent subsequent to(date) NOTICE OF ALLOWANCE MAILED	Sheets Drwg. Figs. Drwg. Print Fig. Total Claims Print Claim for O.G. The term of this patent subsequent to					Continued on Issue Slip	Inside File Jacket	
DISCLAIMER Sheets Drwg. Figs. Drwg. Print Fig. Total Claims Print Claim for O.G. The term of this patent subsequent to(date) NOTICE OF ALLOWANCE MAILED	Sheets Drwg. Figs. Drwg. Print Fig. Total Claims Print Claim for O.G. The term of this patent subsequent to							
Sheets Drwg. Figs. Drwg. Print Fig. Total Claims Print Cl	Sheets Drwg. Figs. Drwg. Print Fig. Total Claims Frint Cl					Brief Claim for 0.0		
subsequent to (date)	subsequent to	and Discernier	Sheets Drwg.	Sheets Drwg. Figs. Drwg. Prin		ig. Total Claims Print Claim for 0.6		
subsequent to(date)	subsequent to		<u> </u>			NOTICE OF ALL	OWANCE MAILED	
has been discisimed. (Assistant Examinen) (Out-)	The term of this patent shall not extend beyond the expiration date of U.S Patent. No	subsequent to(date		(Assistant Examiner) (Date)				
☐ The term of this patent shall	not extend beyond the expiration date of U.S Patent. No ISSUE FEE Amount Due Date Paid (Primary Examiner) (Date)	The term of this patent shall						
not extend beyond the expiration date	(Primary Examiner) (Date)	not extend beyond the expiration dat	e -			ISSUE FEE		
Amount Due Date Paid			.	-		Amount Due	Date Paid	
(Primary Examiner) (Date)			(Priman	y Examiner)	(Date)			
40 200	The terminalmonths of this patent have been disclaimed. (Legal Instruments Examiner) (Date)	The terminalmonths of this patent have been disclaimed.	() and instru	ments Evaminer)	(Date)	ISSUE BA	TCH NUMBER	
ISSUE BATCH NUMBER	☐ The terminalmonths of					1,5502.57		



BEST AVAILABLE COPY

S	EAR	CHE)
Class	Sub.	Date	Exmr.
463	40-42 43 16-22 25 29	2/9/67	47
		91/28/03	AUZ
UPONION Seevi			
UP OUTION SerV		140/05	የ ቀሪያ

INTERFERENCE SEARCHED					
Class	Sub.	Date	Exmr.		
l		ļ			

•	COPY		
	SEARCH (INCLUDING SEAL	NOTE	ES (TEGY)
Ì		Date	Exmr.
	:		
	•		
	·		

l		1. 2. 2. 2. 2. 2. 2. 2. 2. 2. 2. 2. 2. 2.
i	Ì	
1	ŀ	
1		50. 海绵
		507 2 EUN
		1052
	-	
		2015
1		- 33
1		-1010
ł		(4)3
1	1	12
1		- 2/2
ļ		
	ĺ	***
	1	4
I		1.0

(RIGHT OUTSIDE)

	Afri
ſ	18
ı	12120

ISSUE SLIP STAPLE AREA (for additional cross references)

POSITION	INIT:ALS	ID NO.	DATE
FEE DETERMINATION			
O.I.P.E. CLASSIFIER		25	103000
FORMALITY REVIEW	AM	296	12/21/18
RESPONSE FORMALITY REVIEW	.,,,		12427

INDEX OF CLAIMS

~	Rejected	N	Non-elected
=	Allowed	1	Interference
_	(Through numeral) Canceled	Α	Appeal
÷	Restricted	0	Objected

	÷ Restricted	0	Objected	
Claim .	Date Claim	Date Cla	aim	Date
Final Ciginal	Final 750 Original 45 -25 -25	Final	Original	
(0 ÷)	51 3 7		101	
P			102	
P	53		103	
5	54 55	 	104 · 106	+
	56		106	
	57		107	
B 10 10 10 10 10 10 10 1	58		108	
	59		109	
191111	60 61	 	110	
12			111	
131	1 1 1 1 1 1 1 1 1 1 1 1 1 1 1 1 1 1 1 1	╶┼╍┼╌┼╶┼╶┤ ╴├─	113	
194	64		114	 -
15	65		115	
16	66		116	
17	67		117	
18	68		118	
9	69		119	
80	70 71	- 	120	+++++
	71 72	┤┤┤┤ ┼┼┽┥	121	++++
3111	73		123	
24	74		124	
20 31 32 33 35 35 37 47 28	75		125	
(a)	76		126	
1 27 1 1 1 1	77		127	+++++
	78 79	- 	128	+++++
3011	80		130	
30 31 31 31 31 31 31 31 31 31 31 31 31 31	81		131	
(2) (3) (3)	82		132	
33	83		133	
3 \	84		134	
3 1	85 86		136	
33 1	87		137	
38 1	88		138	
	89		139	
(0)	90		140	
41	91		141	
: 42	92		142	
43	93		143	
44	94		144	 - - - - -
45	95 96		145	├╶╎╶╎╸╎╸╏╸╏╸
47	97		147	├─╎╶├─┤─┼
48	98		148	▎▐ ▐
49	99		149	
50	100		150	
	If more than 150 cla	aims or 10 actions		·

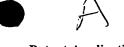
If more than 150 claims or 10 actions staple additional sheet here

(LEFT INSIDE)



Customer No. 23932





- Patent Application Docket No. 47079-00077

IN THE UNITED STATES PATENT AND TRADEMARK OFFICE

Ιn	re	patent	ann	lication	of:
		parcin	upp.	110411011	O

Shridhar P. Joshi

For:

Method of Transferring Gaming Data on a Global Computer Network

BOX PATENT APPLICATION Assistant Commissioner for Patents Washington, D.C. 20231

CERTIFICATE OF MAILING BY EXPRESS MAIL
"EXPRESS MAIL" Mailing Label No. $EL705449427US$
Date of Deposit: October 16, 2000 I hereby certify that this paper or fee is being deposited with the U.S. Postal Service "Express Mail Post Office to Addressee" service under 37 CFR 1.10 on the date indicated above and is addressed to the Assistant
Type or Print Name Jackia Jackia

Sir:

, now pending .--

PATENT APPLICATION TRANSMITTAL LETTER

Transmitted herewith for filing, please find the following:

<u>x</u>	Specification, claims and abstract of the above-referenced patent application (total of 25 pages)
<u>x</u>	3 sheet(s) of drawing(s) (X formal/ informal).
<u>X</u>	Combined Declaration and Power of Attorney (signed).
X	An Assignment of the invention to: WMS Gaming Inc.
_	A verified statement claiming small entity status under 37 CFR 1.9 and 1.27.
<u>X</u>	Other (specify): Information Disclosure Statement; Form PTO-1449; references, and Acknowledgment postcard.
_	This application is a:
	ContinuationDivisionalContinuation-In-Part
	of prior copending parent application Serial No. <u>filed on now pending.</u>

Please amend the application to insert the following line in the beginning of the specification:

-- This application is a Continuation of prior application Serial No.

Patent Owner NexRF Exhibit 2003, Page 37 of 938

filed on

In the event that a petition to extend time under 37 CFR 1.136 is necessary in the parent application to maintain copendency for this application, a petition for an extension of the necessary time to maintain copendency is hereby requested for the parent application and the Commissioner is hereby authorized to debit our Account Number 10-0447 for the necessary fees.

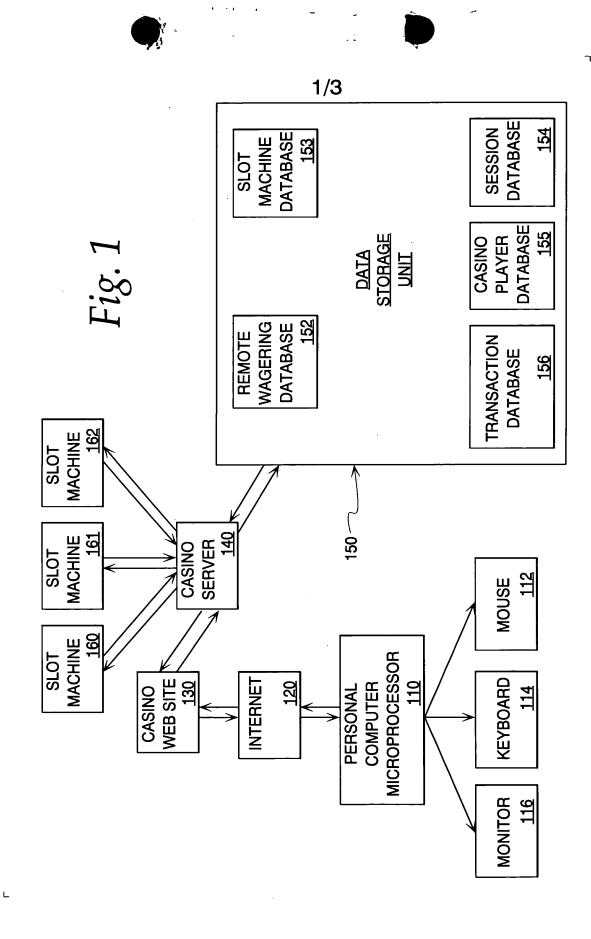
The filing fee has been calculated as shown below:

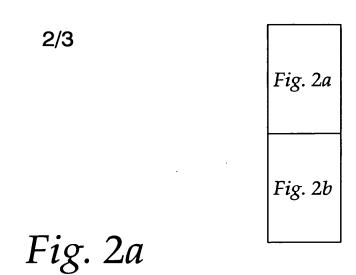
	FEE								
BASIC FEE									
TOTAL CLAIMS	36-20	16	\$18	288					
INDEPENDENT CLAIMS	7-3	4	\$80	320					
MULTIPLE DEPENDENT CLAIM(S) PRESENTED									
TOTAL FEES:									
Deduct one-half of fee for Small Entity									
ASSIGNMENT RECORDAL FEE \$40									
TOTAL AMOUNT DUE:									

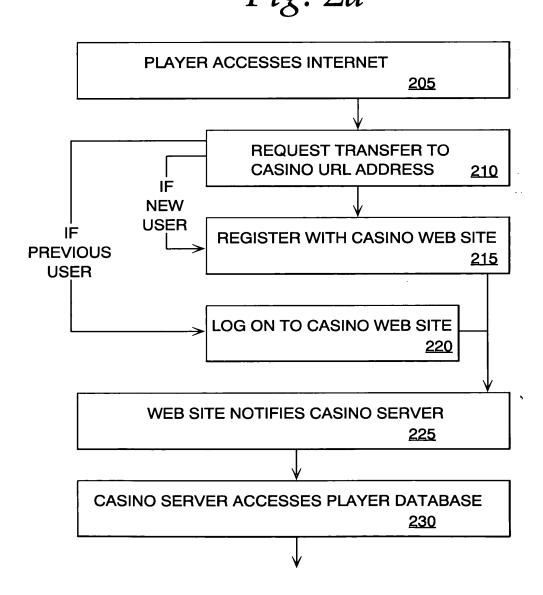
- Please charge my Deposit Account No. 10-0447 in the amount of \$
- X Check in the amount of \$1,358.00 is attached. Please charge any deficiency or credit any overpayment to Deposit Account No. 10-0447.
- X The Commissioner is hereby authorized to charge payment of the following fees during the pendency of this application or credit any overpayment to Deposit Account No. 10-0447.
 - X Any patent application processing fees under 37 CFR 1.17 and under 37 CFR 1.20(d).
 - The issue fee set in 37 CFR 1.18 at or before mailing of the Notice of Allowance, pursuant to 37 CFR 1.311(b).
 - X Any filing fees under 37 CFR 1.16 including fees for presentation of extra claims.

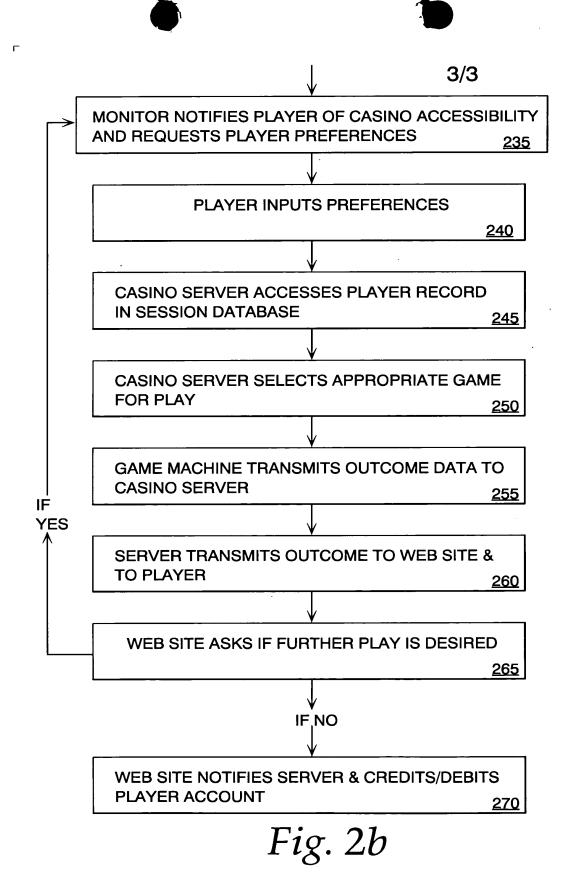
Matthew O. Brady Registration No. 44,554

JENKENS & GILCHRIST 3200 Fountain Place 1445 Ross Avenue Dallas, Texas 75202-2799 312/425-8512 (Direct) 312/425-3909 (Fax)









Patent Owner NexRF Exhibit 2003, Page 41 of 938

APPLICATION FOR UNITED STATES LETTERS PATENT

For

METHOD OF TRANSFERRING GAMING DATA ON A GLOBAL COMPUTER NETWORK

By

Shridhar P. Joshi

	EXPRESS MA	AIL MAILING LABEL
NUMBER:	EL705449427US	<u></u>
"EXPRÉSS MA	AIL POST OFFICE TO ADDRE	deposited with the United States Postal Service ESSEE" service under 37 C.F.R. 1.10 on the date ant Commissioner for Patents, Washington D.C.
Signature	this a Col	

10

15

20

25

METHOD OF TRANSFERRING GAMING DATA ON A GLOBAL COMPUTER NETWORK

FIELD OF THE INVENTION

The present invention relates generally to gaming machines and, more particularly, to a method of transferring data from a gaming establishment to a player at a remote site via a global computer network.

BACKGROUND OF THE INVENTION

Gaming machines, such as slot machines, video poker machines and the like, have been a cornerstone of the gaming industry for several years. Generally, the popularity of such machines with players is dependent on the likelihood (or perceived likelihood) of winning money and the intrinsic entertainment value of the machine relative to other available gaming options. Shrewd operators consequently strive to employ the most entertaining and exciting machines available because such machines attract frequent play and hence increase profitability to the operator. Accordingly, in the competitive gaming machine industry, there is a continuing need for gaming machine manufacturers to produce different methods to attract frequent play by enhancing the entertainment value and excitement associated with the game.

Many game players want to be able to play gaming machines much more frequently then they are currently able to do. Such players are often limited because of the requisite travel required to attend casinos or other legal gaming establishments located in select portions of the United States. The involvedness, cost and inconvenience of a player being forced to travel to a gaming establishment severely limits the amount of gambling excursions that a player can assume. Furthermore, since these excursions are infrequent, a gaming player is often forced to spend as much time gambling as possible during the excursion because such a player may not have the means to return to the gaming establishment for several months or years. There is continuing need for a gaming player to be able to gamble more frequently or for a shorter period time than is currently available and to be able to do so from a location remote to the gaming establishment.

10

20

25

30

The present invention is directed to satisfying these needs. The foregoing and other advantages of the invention will become apparent upon reading the following detailed description.

SUMMARY OF THE INVENTION

A remote gaming method comprising a player accessing, via a remote terminal, a gaming site on a global computer network connected to the remote terminal. The player is able to provide via the remote terminal, personal identification information to the gaming site and select, via the remote terminal, a game of chance located at a gaming establishment for remote play. The remote terminal is located outside the gaming establishment. The player places, via the remote terminal, a wager for playing the selected game and receives randomly generated text or graphical outcome data at the remote terminal for the selected game. The outcome data being generated by either a gaming server or a gaming machine at the gaming establishment and is subsequently relayed to the gaming site.

DESCRIPTION OF SPECIFIC EMBODIMENTS

While the invention is susceptible to various modifications and alternative forms, specific embodiments have been shown by way of example and will be described in detail herein. However, it should be understood that the invention is not intended to be limited to the particular forms disclosed. Rather, the invention is to cover all modifications, equivalents, and alternatives falling within the spirit and scope of the invention as defined by the appended claims.

The present invention comprises a method by which data can be transferred from a gaming establishment to a gaming player disposed in a remote location from the gaming establishment. Generally, a player accesses the host gaming establishment by use of a global computer network." The host gaming establishment engages in gambling-type activities (e.g., a slot machine play) and reports the outcomes to the remote player.

During the 1990's, global computer networks, such as the World Wide Web accessed through the Internet, became increasingly popular outlets. It is contemplated in accordance with the present invention that other types of global computer networks are available. The Internet is a global communications network built on worldwide

3

10

15

20

25

30

data and telephone networks. Computers connected to the Internet can exchange information with any other connected computer. The backbone of the Internet is founded on various sets of major telephone conduits and switches that exist across the world. These communications conduits are designed to move large volumes of data traffic at extremely high rates of speed.

Each of the major conduits referred to above terminates at a router, which is a large, fast switch that sorts the large volumes of data. Each router is connected to additional, local routing devices. Local routing devices, called "points of presence" provide local Internet access. For example, an Internet termination router located in Chicago may have point of presence routers connected in, for example, Milwaukee and Indianapolis. A router is able to connect as many point of presence routers as the capacity of the switching systems and the Internet will permit.

In addition to point of presence routers, commercial Internet exchanges and global Internet exchanges also connect to the routers. These exchanges transfer data between Internet service providers, both nationally and internationally. When data originates on one U.S. Internet service provider with a destination on another U.S. long distance provider, the data is first routed to the commercial Internet exchange where it makes the transfer between providers.

Personal computers typically connect to a local point of presence router through a local Internet carrier. A local Internet carrier obtains a direct line to the point of presence router and provides a modem or other connection by which a personal computer user achieves Internet access. When the personal computer connects to the modem of the local Internet carrier, the local Internet carrier switches the home computer to the point of presence router, which in turn connects the personal computer to the Internet.

Another method of connecting computers to the Internet is by direct connection through a local area network (LAN) to the point of presence. Multiple personal computers can be connected to a single LAN, which connects to the point of presence through a leased data line. The computers connected to the LAN receive and transmit data to the point of the presence through the LAN.

Attached to most LANs are a variety of different servers including the File Server and the Hypertext Transport Protocol ("HTTP") server. The File Server

10

15

20

25

30

connects to the LAN and contains the common data files used by the personal computers, the LAN and other servers. An HTTP server is a particular type of server that processes incoming and outgoing data written according to a certain Internet communication protocol, called hypertext transport protocol.

As described above, the Internet is able to interconnect every computer on the Internet with every other computer on the Internet. An Internet site typically includes certain data files (called "web pages" that are a part of the World Wide Web) in its File Server. The Internet site HTTP server makes those pages available to other computers on the Internet. An HTTP Server that makes World Wide Web pages available on the Internet usually includes a so-called "home page," the starting point for outside users to navigate through the underlying World Wide Web pages serviced by the HTTP Server. These World Wide Web pages are written in a special World Wide Web language called Hypertext Markup Language ("HTML"). When a personal computer user wants to view a home page, it can do so by requesting that data over the Internet. In response, the requisite LAN retrieves the web page data from its File Server and instructs its HTTP Server to transmit the data, addressed via the Internet, to the personal computer that requested the information. The data generally travels from the local leased link to the point of presence router near the location of the LAN, through the Internet, through the point of presence router near the requesting personal computer, through the local Internet carrier, and into the modem of the requesting personal computer.

Transmission Control Protocol/Internet Protocol ("TCP/IP") controls transmission of data on the Internet to provide World Wide Web communication to users. To insure that data is sent to and received by the appropriate receiver on the Internet, every device communicating on the Internet is assigned a unique address called an Internet Protocol ("IP") address. Elements of the IP address identify the location in the network that a device is connected. Other parts of the IP address identify the specific device. The IP address number has a three-digit element that identifies the state of the resident and an additional seven digits, three of which identify the local exchange of the resident and four digits that specifically identify the home of the resident. The IP address is presently a thirty-two bit binary address, readily processed by computers, but cumbersome for use by human users.

10

15

20

25

30

Consequently, the majority of IP addresses are assigned mnemonics to make them more "user friendly." The mnemonic consists of two parts: a host name and a domain name. It is this representation of the IP address that is commonly used by Internet users to access Web sites. Conventionally within the World Wide Web, the mnemonic "WWW" is used to represent the host name. The remaining portion of the mnemonic represents the domain or network where the host resides. For example, www.uspto.gov, identifies a host named "www" in the domain (network) "uspto.gov".

The standard protocol used by Internet components to address each other and usually is used as a Uniform Resource Locator ("URL"). This terminology appears as the opening element in the web site address. For example, http://www.uspto.gov, the Uniform Resource Locator indicates that the request is for "http" formatted data, (i.e., a web page as opposed to, for example, an electronic mail message). The home page for the data resides on the "www" HTTP server on the "uspto.gov" LAN (or domain). The name of the file (to be found most likely in the file server supported by the uspto.gov LAN) is "homepage.html."

Once a user has received an "HTML" formatted file corresponding to a web page, the text of the displayed file may prompt the user to request additional information contained in different web page files. The prompts are referred to as "hypertext" and usually show up on a home page (or other web page) in a different color than normal text, thus distinguishing them as hypertext links. Hypertext links in a document allow a reader to jump from one object to another object within the document and to objects outside of the document. Hyperlinks between documents create an informational space with no formal pathways. Hyperlinks may include any kind of hypertext or other hypermedia link connecting one HTML page to another HTML page in the currently displayed web site or in some external web site. HTML is the computer language used to "compose" and represent information on a web page. By clicking a mouse on the hypertext, the user is automatically "transported" from a current web page to a new web page linked to that hypertext.

For example, the master list server sends the request to a Domain Name Server ("DNS") responsible for handling calls to this address. If the DNS recognizes the call, then an affirmation is sent to the master list server that directs the call to the

10

15

20

25

30

server storing the particular home page. When the hypertext is selected, the browser requests a connection to the HTTP server hosting the file and it also requests from the HTTP server the file identified by the URL address. If the HTTP server accepts the connection requested by the browser, the HTTP server proceeds to transmit the requested file back to the browser. Once the browser receives the requested file, it delivers or presents the content of the file to the requesting user.

One of the most popular mediums for browsing the Internet is the World Wide Web. The World Wide Web is a client/server application that helps the user access various HTML pages available at various Internet sites. Its function is to display documents and to make links between items of information available. The user then chooses which links to follow as the user pursues a course through various World Wide Web pages. An Internet World Wide Web site refers to an entity connected to the Internet that supports World Wide Web communications and/or World Wide Web files. A typical web site will include an HTTP server and one or more HTML pages (sometimes referred to as World Wide Web pages).

A web site is usually configured to include a home page and a plurality of HTML pages that may each contain one or more hyperlinks. As a user clicks on one hyperlink in the home page, the user is transported to another HTML page. Further pages may have, for example, a hyperlink that returns the user to the home page or a hyperlink that forwards the user to a subsequent page.

A player can access a global computer network such as the Internet from a personal computer. It is contemplated in accordance with the present invention that other devices, such as a mobile telephone or pager can also access the Internet and allow information transfer as will be described with reference to a personal computer. The remainder of this application will refer to, for simplicity, a personal computer by which a player transmits and receives information regarding information transfer.

As shown in FIG. 1, a personal computer preferably contains a microprocessor 110 that executes instructions from its Read Only Memory (ROM) and during such execution, the microprocessor 110 temporarily stores and accesses information from the Random Access Memory (RAM). The microprocessor 110 is also attached to a remote video display driver and remote monitor 116. The remote monitor 116 displays outcome data of one or more slot machines 160, 161, 162 that has been

10

15

20

25

30

received from a casino server 140 via the Internet 120. Also connected to the microprocessor 110 of the personal computer is a mouse 112, keyboard 114 and/or other accessories that a player may use to input information such as play preferences. Assuming that the player has accessed a casino web site 130 that allows interactive information transfer, the information entered by the player is available to a casino server 140 and one or more slot machines 160, 161, 162 therein.

The remote personal computer and microprocessor 110, as displayed in FIG. 1, is communicatively connected to the casino server 140 and attached data storage unit 150 via the casino web site 130. The casino web site 130 is a remote wagering network controlled by the casino server 140. It is contemplated in accordance with the present invention that the web site 130 may be owned and operated by agencies or organizations separate from the casino; however, it is preferable that the casino server 140 and the casino web site 130 are in constant communication to allow players access to the outcome information emanating from the slot machines 160, 161, 162 within the casino.

At least one slot machine 160 within the casino communicates outcome data to the casino server 140 for transfer to the casino web site 130 and to the player. Outcome data shall be understood to include information including, but not limited to, all game-related activity such as the position of the reels of a slot machine 160, an indication of whether the player has won or lost and the corresponding amount won or lost. This data is passed from the individual slot machine 160 to the casino server 140 and subsequently to the casino web site 130 and player.

Each slot machine 160 has unique identifying characteristics that allow the casino server 140 to distinguish the outcome data as being sent from a particular machine and to store and transmit that data with reference to that particular machine. The casino, via its web site 130, asks the player the type of game from which the player wishes to receive information. For example, the player may choose to be connected to a gaming machine such as a video or mechanical slot machine, video blackjack machine, video poker machine, video roulette machine, video keno machine or a video bingo machine. The slot machines 160, 161, 162 in FIG. 1 may be replaced with any of these other types of gaming machines. After receiving

10

15

20

25

30

information from the player regarding the type of game desired to be played, the casino web site 130 transmits this information to the casino server 140 at the casino.

The slot machine 160 generally possesses myriad random gaming events in which a player has the opportunity to place a wager on the outcome of the random event. Each slot machine 160 includes a microprocessor, clock, and an operating system. The microprocessor executes the instructions for playing the slot machine 160 and includes a random number generator. Random Access Memory (RAM) temporarily stores information passed on to it by the microprocessor.

The slot machine 160 is initiated by inserting a coin or coins, using electronic credit or by other methods commonly known in the art. The game begins in response to the player activating a starting device (e.g., by pulling a lever or pushing a button). This activation causes the microprocessor within the slot machine 160 to set the reels in motion and the random number generator randomly selects a number that corresponds to a given outcome. The microprocessor stops the reels to display the symbols corresponding to the selected random number outcome. If the slot machine 160 is of the video type, simulated reels are rotated and stopped to place symbols on the reels in visual association with a video display area.

In response to the activation of the slot machine 160, the microprocessor's random number generator generates a random number that corresponds to a given outcome. In accordance with one embodiment of the present invention, a remote player, via the Internet 120 or other global computer network, places a wager on the outcome of this random number generation. The casino then transmits the outcome of the random number generation in either a predetermined format or a format selected by the player.

The casino server 140 also has a microprocessor, a clock and an operating system associated therewith. The microprocessor of the server executes instruction of a program stored in read-only memory (ROM) and the microprocessor temporarily stores information in RAM. In order to communicate with the remote slot machine 160, each slot machine 160 is connected to the casino server 140. The server includes one or more communications ports to connect with each slot machine 160 and also to the network in order to transmit data to the casino's web site 130 and eventually to the player. Furthermore, the microprocessor of the casino server 140 is united to a data

10

15

20

25

30

storage unit 150 comprising a transaction processor 156, a casino player database 155, a session database 154, remote wagering database 152 and a gaming machine database 153.

In general, the transaction processor 156 manages the contents of the data storage unit. The casino player database 155 includes multiple records having multiple fields of information related to the identification of each player. The fields within each record include, for example, name, social security number, player identification number, address, telephone number(s), credit card type, number and expiration date, credit balance and other requisite information.

The session database 154 comprises multiple records, each record relating to a remote play session. One field in each such record contains the player identification number and other fields include the type of slot machine 160 and its identification number to be accessed, the outcome(s), the bet per game, reel positions and payout. It is contemplated in accordance with the present invention that a remote player may choose multiple slot machines 160, 161, 162 for remote information transfer.

The remote wagering database 152 includes multiple records, each of which corresponds to a different slot machine 160. Each record comprises fields including the terminal location, the player identification for players using the machine, start and end times for each player and gaming machine type. The information recorded in this database 152 is used to determine the amount of time that each slot machine 160 is used.

The gaming machine database 153 also contains information regarding each gaming machine. Each slot machine is, as noted above, associated with particular identifying information and this information is stored in one field of the slot machine database 153. Other fields include machine type, machine denomination, maximum coins allowed, outcome data, and for reel games, reel position and payout. This database 153 allows the casino server 140 to easily search and discover the different machines that possess different types of games.

The general operation of the system according to one embodiment of the present invention is discussed in connection with FIGS. 2a, 2b. After accessing the Internet 120, at step 205 of FIG. 2a, the player can simply request transfer to a casino's URL address or web site 130, in step 210, in the manner described above.

10

15

20

25

30

After gaining access to this address/site, a player will, in order to be able to receive information directed from a casino, need to register, as shown at step 215 of FIG. 2a, with the web site 130. One preferred method of obtaining identification from a player is to create a user identification ("User ID") number or name and password as commonly performed on many web sites. In order to create such a User ID, the web site 130 will preferably require the input of many pieces of information from a registering participant, such as name, address, telephone number, preferred game or games, preferred bet per game, credit card number, type of credit card, expiration date and other pertinent information. After receiving this information, the casino web site 130 notifies the casino server 140 of the player's desire to obtain a transfer of information. The casino server 140 processes the information, stores the relevant identification information within the casino player database 155 and assigns a User ID and password to the new player. The User ID and password serve as an identification tag for a player to allow the player to easily and repeatedly enter and receive information associated with the casino web site 130 of the present invention. Once the User ID and password are accepted by the Web Administrator, the player is able to access the games.

Specifically, after accessing the casino web site 130 (or another authorized site designated to handle logging into a casino or gaming establishment), a player can enter or "log in" to, at step 220, the gaming area by providing, for example, the User ID and password, as described above. After receiving this information, the casino web site 130 will process the information, store the relevant identification information within the casino player database 155 and assign a User ID and password to the new player.

The User ID and password serve as an identification tag for a player to allow the player to easily and repeatedly enter and receive information associated with the web site 130. Once the User ID and password are accepted, the player is given an option of the type of game to play, the amount to wager, etc. The player will indicate the preferred options using one or more selection buttons, mouse 112 inputs and/or keyboard 114 inputs. The player must also provide a means to pay for the information to be transferred from the casino to the player via the Internet 120. One preferred method that a player can ensure payment for the information transfer is to

10

15

20

25

30

arrange an account with the casino or other organization that maintains control over the web site 130. A player wishing to arrange such an account can deposit funds with the casino in person or arrange for a line of credit in the casino account. Each time a player participates in a game by asking for an information transfer, the casino will deduct from the casino account the amount of the fee for the game or portion of a game that is played. Payouts for winning outcomes can be added to the casino account. It is also contemplated in accordance with the present invention that the session database 154 and remote wagering database 152 can "remember" the amount wagered, lost, and won for a player during a particular gaming session and only remove or add to a casino account, depending on the random outcomes, at the end of a gaming session.

As an initial step in the operation of the present embodiment, the remote player may add funds to the player's credit balance. Funds are supplied to the player account via a credit card that the player has previously submitted to the casino. It is also contemplated in accordance with the present invention that a player can enter a credit card number via input means such as a mouse 112 and/or a keyboard 114 each time that the player begins an information retrieval session.

The casino web site 130 transmits the player identifying information at step 225 of FIG. 2a to the casino server 140. The casino server 140 accesses the record in the casino player database 155, at step 230, containing the received player identification information. The server proceeds to access the credit availability and credit information of the player. The microprocessor of the server 140 authenticates the player identification number, which involves searching the casino player database 155 for the record having the received player identification numbers. If no record exists in the casino player database 155 having the particular player identification number, than the remote player is rejected and play is disallowed. If the casino player database 155 identifies a record containing the player identification number, the remote player is accepted for remote play.

Once the credit and payment information is accessed, the player is then notified, at step 235 of FIG. 2b, to initiate remote play. Preferably, the remote monitor 116 displays a prompting message requesting that the remote player input the

10

15

20

25

30

play preferences. Specifically, the casino server 140 transmits a signal to the casino web site 130 that displays, on the remote monitor 116, the prompting message.

In order to respond to the prompting message and place a specific wager on the outcome of the random number generation, the player communicates, at step 240, one or more preferences to the casino regarding the slot machine 160 event. The remote player proceeds to enter play preferences via a mouse 112 input, a keyboard 114 input, a touch pen input, a touch screen input or other input means commonly known in the art. For example, the player may determine the amount of wager wished to be placed on a random event or the type of reward that player wishes to receive, if any. It is also contemplated in accordance with the present invention that the player may decide, via the Internet 120, what types of bonus prizes are desired and/or the different types of options to pursue if or when a bonus round is initiated.

The play preferences and other identifying information are then transmitted from the casino web site 130 and to the casino server 140 for inclusion in the appropriate field of the player's record in the session database 154, as shown at step 245 of FIG. 2b. Having received the play preferences, the casino server 140 accesses the record in the remote wagering database 152 and proceeds to enter the player identification into the appropriate field of that record.

After creating a record in the remote wagering database 152, the casino server 140 searches the slot machine database 153 for a slot machine(s) that matches (or most nearly matches) the play preferences, at step 250, inputted by the player. The casino then selects that machine(s) for use. The casino server 140 may select slot machines that are currently in use by live players (players physically present at the slot machine(s) randomly generates outcome data for transmission to the casino server 140. When generating the outcome data for a remote player, the slot machine does not visually display the outcome data or the generation of the outcome data on the slot machine itself. Such visual presentations by the slot machine itself are reserved for live players physically present at the slot machine.

The casino server 140 receives the outcome data from the selected slot machines. Where the outcome data includes the visual representation of the outcome, *i.e.* reel positions, the reel positions may be received by the casino server 140.

10

15

20

25

30

Furthermore, so that the casino server 140 can identify which of the received outcome data corresponds to which slot machine, the slot machine transmits the outcome data, at step 255, along with its machine identification number. In alternate embodiments, other machine identifying information may be transmitted with the outcome data.

The casino server 140 proceeds to transmit, at step 260, the outcome data for those selected slot machines to the casino web site 130 and then to the player. In the present embodiment, the remote monitor 116 displays the outcome, such as the reel positions (or card values for video poker machines) as well as the payout information, if any. Furthermore, the remote monitor 116 may simulate play of the selected slot machine based upon the received outcome data by generating a graphical display of spinning reels in the same manner as a conventional slot machine. In alternate embodiments employing gaming devices other than slot machines, the remote monitor 116 similarly may simulate play, such as the graphical dealing of cards or spinning of a roulette wheel.

The casino server 140 updates the remote player's credit balance field that is also displayed on the remote monitor 116. After the server updates the player's credit balance field at the casino server 140, the casino server 140 determines whether the player has sufficient funds remaining to allow continued play. After this determination, the casino server 140 relays information through the casino web site 130 to the player and inquires if further play is desired, at step 265 of FIG. 2b. If sufficient funds remain, the remote monitor 116 displays a request by asking the player if continued play is desired and, if so, returns to step 235 and asks for play preferences. If the credit balance contains insufficient funds, the server directs the remote monitor 116 to display a message indicating a lack of funds. In response, the player may discontinue remote play or the player may deposit additional funds or authorize further credit for continued play, as described above. If play is discontinued for either of the above reasons, the player "cashes out" at step 270 and terminate the play session.

The steps for cashing out when remote play is completed are as follows. After indicating that the player no longer wishes to play or does not have further funds to continue playing, the casino web site 130 transmits the player identification number to the casino server 140. The casino server 140 receives the player identification

10

15

20

25

30

number and proceeds to access the record in the casino player database 155 corresponding to that player identification number. The casino server 140 proceeds to transmit the value stored in the credit balance field to the credit card.

In one embodiment, the slot machine communicates only the payout information to the casino server 140, which in turn generates a visual representation of an outcome representative of that payout information. For example, outcome data of plus ten coins for one particular type of machine may be represented by a generated visual display on the remote monitor 116. The casino server 140 generates the accurate visual representation of the outcome by accessing the slot machine database 153 and, based upon the machine identification information transmitted with the payout, the record for that slot machine. A payout structure for that particular slot machine is maintained within the record in the appropriate field. The payout structure, like the payout table in the slot machine, correlates the payout received from the slot machine to a possible set of reel positions.

For example, when the reels of a slot machine reveal "cherry-cherry-cherry," the slot machine may have determined that the player should receive a payout of ten coins. The slot machine then communicates to the casino server 140 that the game outcome revealed that the player should receive a payout of ten coins. The casino server 140, by accessing the payout structure, correlates the payout of ten coins back into a set of reel positions and generates a visual representation of the outcome of the slot machine for transmission to the remote monitor 116 for display to the player. Because several reel positions may correspond to the same payout, the casino server 140 may generate reel positions different than the outcome that was visually displayed on the slot machine.

In another embodiment, no live outcome data is received from a slot machine. Instead, the casino server 140 selects historical outcome data previously stored in a field of the slot machine database 153. As when live outcome data is used, the casino server 140 selects the historical outcome data based upon the play preferences. As will be apparent to one skilled in the art, use of historical outcome data is particularly advantageous to slot machine and casino owners. Each portion of outcome data received by the casino server 140 has inherent value. This value stems, at least in part, from the resources required to generate the outcome data, such as capital

10

15

20

25

30

investment in each slot machine, electricity to operate the slot machine, and wear on the slot machine from each play. Thus, by storing the outcome data in the historical outcome data field, the system is able to reuse outcome data.

In alternative embodiments, the historical outcome data includes the historical outcome of at least one play of a gaming device, the historical payout of at least one play of a gaming device, or both the historical outcome and historical payout. Where the historical outcome data includes both historical outcome and historical payout information, the casino server merely retrieves the historical outcome data and the system proceeds, as described above, based upon this information. Where the historical outcome data is just historical outcomes, the casino server 140 determines the historical payout information by accessing the payout structure.

Where the historical outcome data includes only historical payout information, the casino server 140 may first generate a visual representation of the corresponding historical outcome. As with a live outcome, the casino server 140 generates a visual representation of the historical outcome by accessing the payout structure and, based upon the known historical payout, generating the visual representation data for transmission to the player. The system proceeds based upon the historical payout and the generated visual representation data.

In yet another embodiment of the present invention, the gaming player enters credit card information into appropriate locations on the casino's web site 130. To accept wagers, the operator of the web site 130 establishes an account commonly referred to as a Merchant Account. The Merchant Account enables Internet businesses to engage in credit card transactions. Similar to traditional storefront businesses, a contractual agreement is made between a commercial bank and the web site business. This agreement allows the web site 130 to accept major credit cards (i.e., Visa, Master Card, Diner's Club, American Express, etc.). To ensure the privacy of the credit card user, the web site 130 of the present invention employs security software designed specifically to safeguard and protect users that engage in credit card transactions via the World Wide Web. Further, if a credit card is used inappropriately on the web site 130 of the present invention, the appropriate credit card owner (and/or credit card) is reimbursed for the losses incurred relating to

10

15

20

25

30

charges on the site. To avoid credit card fraud, specific measures commonly known in the art are taken to protect the credit card user.

A player deciding to participate in the information transfer is asked to fill out a series of items to verify his or her credit card information. The player fills in items, for example, that ask for the player's name, credit card number, type of credit card, credit card number, credit card expiration date, address, telephone number and other pertinent information. Once the information has been transmitted and verified, the player is able to participate in the information transfer and the Merchant Account software enables the player's charges to be deposited from the credit card account into the business checking account of the Administrator of the Web site 130.

When an outcome is returned to the player, the casino web site 130 inquires if the player would like to continue playing, "cash out" any winnings, or perhaps participate in a bonus game if such is offered by the game. It is noted in accordance with the present invention that the types of slot machines are widely varied and many options that are not discussed here can nonetheless be transferred to the player via the Internet 120 in order to provide more entertainment to the player.

Preferably, the Merchant Account will allow a transaction with a player's credit card only at the end of a gaming session. It is impractical and costly for the Merchant Account to conduct a transaction each time the player participates in the information transfer and each time the player receives a payoff from the information transfer outcome.

It is also contemplated in accordance with a further embodiment of the present invention that the casino server 140 itself (or an auxiliary server coupled to the casino server 140) can generate random numbers and corresponding outcomes to be transmitted to a player via a global computer network. In other words, the game software for the slot machine 160 or other type of gaming machine would reside in the casino server 140. Also, the server 140 and casino web site 130 may be associated with a gaming establishment other than a casino.

Each of these embodiments and obvious variations thereof is contemplated as falling within the spirit and scope of the claimed invention, which is set forth in the following claims:

10

15

25

30

WHAT IS CLAIMED IS:

1. A method for transferring gaming data to a remote terminal located outside a gaming establishment comprising:

receiving at said remote terminal information from a gaming site on a global computer network identifying a plurality of gaming machines at said gaming establishment;

transmitting data from said remote terminal selecting at least one of said gaming machines for remote information transfer;

receiving at said remote terminal a text or graphical outcome resulting from a play of said at least one of said gaming machines; and

generating a payout if said outcome meets predetermined criteria.

- 2. The method of Claim 1, wherein said selected gaming machine comprising a slot machine and wherein said outcome includes a reel position.
- 3. The method of Claim 1, wherein said step of receiving information includes receiving information selecting at least two of said plurality of gaming machines for remote play.
- 20 4. The method of claim 3 wherein said step of receiving information includes receiving a gaming machine identifier.
 - 5. The method of claim 3 wherein said step of receiving information includes receiving a gaming machine type.
 - 6. The method of claim 3 wherein said step of receiving information includes receiving player preferences.
 - 7. The method of claim 1 wherein said selected gaming machine comprises a video poker machine including a display for displaying a poker hand.

8. The method of claim 1 wherein said outcome comprises information identifying the value of said payout; and

further comprising the step of using said payout information to simulate a display of said outcome at said remote location.

5

9. The method of claim 1 wherein said selected gaming machine comprises a slot machine and wherein said outcome comprises information identifying a reel position of said gaming machine; and

further comprising the step of using said outcome information to display said reel position at said remote location.

10. The method of claim 1 and further including the steps of receiving a player identifier; and

transmitting said player identifier for identification of said player.

15

10

11. A remote computer for the remote play of a local gaming machine located within a gaming establishment, the remote computer being located outside said gaming establishment, said remote computer comprising:

a microprocessor;

20

memory connected to said microprocessor and including instructions for controlling said microprocessor; and

said microprocessor being operative with said instructions in said memory to: receive information identifying a plurality of local gaming machines located within said gaming establishment,

25

transmit data selecting at least one of said plurality of local gaming machines for remote play,

receive a text or graphical outcome resulting from a local play of said selected gaming machines, and

generate a payout if said outcome meets predetermined criteria.

30

12. The remote computer of claim 11 wherein said selected gaming machine comprises a slot machine and wherein said outcome includes a reel position.

25

30

- 13. The remote computer of claim 11 wherein said operation of receiving information includes receiving information selecting at least two of said plurality of gaming machines for remote play.
- 14. The remote computer of claim 11 wherein said operation of receiving information includes receiving a gaming machine identifier.
- 15. The remote computer of claim 14 wherein said operation of receiving information includes receiving a gaming machine type.
 - 16. The remote computer of claim 14 wherein said operation of receiving information includes receiving player preferences.
- 15 17. The remote computer of claim 11 wherein said selected gaming machine comprises a video poker machine including a display for displaying a poker hand.
 - 18. The remote computer of claim 11 wherein said outcome comprises data identifying the value of said payout; and

further comprising the operation of using said payout data to simulate a display of said outcome at said remote location.

- 19. The remote computer of claim 11 wherein said outcome comprises information identifying a reel position of said selected gaming machine; and
- further/comprising the operation of using said outcome data to display said reel position at said remote location.
- 20. The remote computer of claims 11 further including the operations of: receiving a player identifier; and
 - / transmitting said player identifier for identification of said player.

10

15

20

30

21. A remote computer located outside a gaming establishment, said remot
computer comprising:
means for receiving information identifying a plurality of local gamin
machines each engaged in play within said gaming establishment;
means for transmitting data from selecting at least a one of said plurality of

means for transmitting data from selecting at least a one of said plurality of local gaming machines for information transfer;

means for receiving a text of graphical outcome resulting from a play of said selected local gaming machines; and

means for generating a payout if said outcome meets predetermined criteria.

22. A method for transferring gaming data on a global computer network comprising:

receiving player identification information from outside of a gaming establishment;

analyzing said player identification information;

requesting player input regarding a random event;

receiving and analyzing said input;

generating a random number within said gaming establishment;

interpreting said random number to determine a text or graphical outcome; and transmitting said outcome to a player through said global computer network.

- 23. The method of Claim 22, wherein said random event takes place in a microprocessor within a gaming machine located within said gaming establishment.
- 25 24. The method of Claim 22, wherein said random event takes place in a microprocessor within a gaming establishment server.
 - 25. The method of Claim 22, wherein said global computer network is the Internet.
 - 26. A method of receiving transferred data via a global computer network, comprising:

21

20

30

accessing a global computer network from outside a gaming establishment; inputting identification information into said global computer network; gaining access to a server within said gaming establishment;

requesting the generation of a random number, said random number being generated from within said gaming establishment; and

receiving a text or graphical outcome of said random number generation via said global computer network.

- 27. The method of Claim 26, wherein said global computer network is the 10 Internet.
 - 28. The method of Claim 26, wherein said generation of said random number is accomplished at a gaming machine within said gaming establishment.
- 15 29. The method of Claim 26, wherein said generation of said random number is accomplished at a gaming establishment server.
 - 30. The method of Claim 26, wherein the step of receiving is accomplished via said global computer network
 - 31. The method of Claim 26, wherein the step of receiving is accomplished through the Internet.
 - 32. An interactive site on a global computer network comprising:
- a page including one or more game choices to allow a player to participate in a remote random event;

data means to input data;

outcome means to receive text or graphical outcomes of a remote random event; and

notification means to notify said player of said outcomes.

10

15

20

25

30

- 33. The interactive web site of Claim 32, wherein said page is an Internet-based World Wife Web page.
- 34. The interactive web site of Claim 32, wherein said remote random event occurs in a slot machine.
- 35. A remote gaming method comprising:

accessing, via a remote terminal, a gaming site on a global computer network connected to said remote terminal;

providing, via said remote terminal, personal identification information to said gaming site;

selecting, via said remote terminal, a game of chance located at a gaming establishment for remote play, said remote terminal being located outside said gaming establishment;

placing, via said remote terminal, a wager for playing said selected game; and receiving randomly-generated text or graphical outcome data at said remote terminal for said selected game, said outcome data being generated by one of a gaming server and a gaming machine at said gaming establishment and relayed to said gaming site.

36. A remote gaming method using a gaming server, a remote terminal, and a gaming site on a global computer network, said gaming server being located at a gaming establishment, said remote terminal being located outside said gaming establishment, said gaming site being provided on said global computer network, the method comprising:

receiving, at said gaming server, personal identification information, game selection information, and wager information from a player accessing said gaming site via said remote terminal, said remote terminal being connected to said global computer network;

randomly generating outcome data at one of said gaming server and a gaming machine communicatively coupled to said gaming server, said outcome data being generated for a game selected according to said game selection information, said gaming machine being located at said gaming establishment;

receiving said outcome data at said gaming server; and
transmitting said outcome data from said gaming server to said gaming site for
display to said player on said remote terminal in text or graphical form.

24

10



ABSTRACT

A remote gaming method comprising a player accessing, via a remote terminal, a gaming site on a global computer network connected to the remote terminal. The player is able to provide via the remote terminal, personal identification information to the gaming site and select, via the remote terminal, a game of chance located at a gaming establishment for remote play. The remote terminal is located outside the gaming establishment. The player places, via the remote terminal, a wager for playing the selected game and receives randomly generated text or graphical outcome data at the remote terminal for the selected game. The outcome data being generated by either a gaming server or a gaming machine at the gaming establishment and is subsequently relayed to the gaming site.



PATENT APPLICATION DOCKET NO.: 47079-00077

RULES 63 AND 67 (37 C.F.R. 1.63 and 1.67) DECLARATION AND POWER OF ATTORNEY

FOR UTILITY/DESIGN/CIP/PCT NATIONAL APPLICATIONS

As a below named inventor, I hereby declare that:

My residence, post office address and citizenship are as stated below next to my name; and

I believe that I am the original, first and sole inventor of the subject matter which is claimed and for which a patent is sought on the invention entitled: <u>Method of Transferring Gaming Data</u> on a Global Computer Network, the specification of which: (mark only one)

<u>X</u>	(a)	is attached hereto.
_	(b)	was filed on _ as Application Serial No and was amended on (if applicable)
	(c)	was filed as PCT International Application No. PCT/ on and was amended on (if applicable).
_	(d)	was filed on as Application Serial No and was issued a Notice of Allowance on .
_	(e)	was filed on and bearing attorney docket number

I hereby state that I have reviewed and understand the contents of the above identified specification, including the claims as amended by any amendment referred to above or as allowed as indicated above.

I acknowledge the duty to disclose all information known to me to be material to the patentability of this application as defined in 37 CFR ' 1.56. If this is a continuation-in-part (CIP) application, insofar as the subject matter of each of the claims of this application is not disclosed in the prior United States application in the manner provided by the first paragraph of 35 U.S.C. ' 112, I acknowledge the duty to disclose to the Office all information known to me to be material to patentability of the application as defined in 37 CFR ' 1.56 which became available between the filing date of the prior application and the national or PCT international filing date of this application.

I hereby claim foreign priority benefits under 35 U.S.C. ' 119/365 of any foreign application(s) for patent or inventor's certificate listed below and have also identified below any foreign application for patent or inventor's certificate filed by me or my assignee disclosing the subject matter claimed in this application and having a filing date (1) before that of the application on which my priority is claimed or, (2) if no priority is claimed, before the filing date of this application:

CHICAGO 137503 v 1, 47079.00077





PRIOR FOREIGN PATENTS

Number

Country

Month/Day/Year Filed Date first laidopen or Published <u>Date</u> patented or Granted

Priority Claimed Yes No

NONE

I hereby claim the benefit under 35 U.S.C. ' 120/365 of any United States application(s) listed below and PCT international applications listed above or below:

PRIOR U.S. OR PCT APPLICATIONS

Application No. (series code/serial no.)

Month/Day/Year Filed

Status(pending, abandoned, patented)

NONE

I hereby appoint:

TIMOTHY G. ACKERMANN, Reg. No. THOMAS E. ANDERSON, Reg. No. 37,063 BENJAMIN J. BAI, Reg. No. 43,481 MICHAEL J. BLANKSTEIN, Reg. No. 37,097 MARY JO BOLDINGH, Reg. No. 34,713 MARGARET A. BOULWARE, Reg. No. ARTHUR J. BRADY, Reg. No. 42,356 MATTHEW O. BRADY, Reg. No. 44,554 DANIEL J. BURNHAM, Reg. No. 39,618 THOMAS L. CANTRELL, Reg. No. 20,849 RONALD B. COOLLEY, Reg. No. 27,187 THOMAS L. CRISMAN, Reg. No. 24,846 STUART D. DWORK, Reg. No. 31,103 WILLIAM F. ESSER, Reg. No. 38,053 ROGER J. FRENCH, Reg. No. 27,786 JANET M. GARETTO, Reg. No. 42,568 JOHN C. GATZ, Reg. No. 41,774 RUSSELL J. GENET, Reg. No. 42,571

GERALD H. GLANZMAN, Reg. No. 25,035 J. KEVIN GRAY, Reg. No. 37,141 STEVEN R. GREENFIELD, Reg. No. 38,166 JOSHUA A. GRISWOLD, Reg. No. 46,310 J. PAT HEPTIG, Reg. No. 40,643 SHARON A. ISRAEL, Reg. No. 41,867 JOHN R. KIRK JR., Reg. No. 24,477 PAUL R. KITCH, Reg. No. 38,206 TIMOTHY M. KOWALSKI, Reg. No. 44,192 JAMES F. LEA III, Reg. No. 41,143 HSIN-WEI LUANG, Reg. No. 44,213 ROBERT W. MASON, Reg. No. 42,848 ROGER L. MAXWELL, Reg. No. 31,855 ROBERT A. McFALL, Reg. No. 28,968 STEVEN T. McDONALD, Reg. No. 45,999 LISA H. MEYERHOFF, Reg. No. 36,869 STANLEY R. MOORE, Reg. No. 26,958 RICHARD J. MOURA, Reg. No. 34,883 MARK V. MULLER, Reg. No. 37,509 P. WESTON MUSSELMAN JR. Reg No. 31,644 DANIEL G. NGUYEN, Reg. No. 42,933 SPENCER C. PATTERSON, Reg. No. 43,849 RUSSELL N. RIPPAMONTI, Reg. No. 39,521 ROSS T. ROBINSON, Reg. No. 47,031 STEPHEN G. RUDISILL,, Reg. No. 20,087 HOLLY L. RUDNICK, Reg. No. 43,065 J.L. JENNIE SALAZAR, Reg. No. 45,065 KEITH W. SAUNDERS, Reg. No. 41,462 JERRY R. SELINGER, Reg. No. 26,582 Zachary J. Smolinski, Registration No. 47,100 GARY B. SOLOMON, Reg. No. 44,347 WAYNE O. STACY, Reg. No. 45,125 STEVE Z. SZCZEPANSKI, Reg. No. 27,957 ANDRE M. SZUWALSKI, Reg. No. 35,701 ALAN R. THIELE, Reg. No. 30,694 TAMSEN VALOIR, Reg. No. 41,417 RAYMOND VAN DYKE, Reg. No. 34,746 BRIAN D. WALKER, Reg. No. 37,751 GERALD T. WELCH, Reg. No. 30,332 HAROLD N. WELLS, Reg. No. 26,044 WILLIAM D. WIESE, Reg. No. 45,217

all of the firm of **JENKENS & GILCHRIST**, a **Professional Corporation**, 1445 Ross Avenue, Suite 3200, Dallas, Texas 75202-2799, as my attorneys and/or agents, with full power of substitution and revocation, to prosecute this application, provisionals thereof, continuations, continuations-in-part, divisionals, appeals, reissues, substitutions, and extensions thereof and to transact all business in the United States Patent and Trademark Office connected therewith, to appoint any individuals under an associate power of attorney and to file and prosecute any international patent application filed thereon before any international authorities, and I hereby authorize them to act and rely on instructions from and communicate directly with the person/assignee/attorney/firm/organization who/which first sent this case to them and by whom/which I hereby declare that I have consented after full disclosure to be represented unless/until I instruct them in writing to the contrary.





Please address all correspondence and direct all telephone calls to:

Michael J. Blankstein, Esq. Jenkens & Gilchrist, P.C. 1445 Ross Avenue, Suite 3200 Dallas, Texas 75202-2799 312/425-3900 312/425-3909 (fax)

I hereby declare that all statements made herein of my own knowledge are true and that all statements made on information and belief are believed to be true; and further that these statements were made with the knowledge that willful false statements and the like so made are punishable by fine or imprisonment, or both, under Section 1001 of Title 18 of the United States Code, and that such willful false statements may jeopardize the validity of the application or any patent issued thereon.

NAMED INVENTOR(S)

	Shridhar P. Joshi	Joshi	10 13 00					
	Full Name	Inventor's Signature	Date					
1	7636 Kenton Avenue Skokie, Illinois 60076	India						
	Residence (city, state, country)	Citizens	·					
	7636 Kenton Avenue Skokie, Illinois 60076 Post Office Address (include zip code)							





PATENT A	PPLICATION	SERIAL	NO	
----------	------------	--------	----	--

U.S. DEPARTMENT OF COMMERCE PATENT AND TRADEMARK OFFICE FEE RECORD SHEET

10/20/2000 MAHMED1 00000005 09688501

01 FC:101 02 FC:102 03 FC:103

710.00 DP 320.00 DP

12/19/2000 EEKUBAY1 00000021 100447 09688501

01 FC:102

80.00 CH

PTO-1556 (5/87)

*U.S. GPO: 1969-459-682/19144



pplication or Docket Number

AFTER AMENDMENT PAID FOR PAID FOR TOTAL NUMBER PAID FOR PAID FOR PAID FOR TOTAL ADDIT. FEE (Column 1) (Column 2) (Column 3) (Column 1) (Column 2) (Column 3) (Column 2) (Column 3) (Column 3) (Column 4) (Column 5) (Column 5) (Column 6) (Column 6) (Column 7) (Col		PATENT APPLICATION FEE DETERMINATION RECORD Effective October 1, 2001											
FOR			CLAIMS AS				nn 2)		LEN		OR		
TOTAL CHARGEABLE CLAIMS 3 minus 20 minus 3 minus 20 minus 3 mi	TO	TAL CLAIMS						RAT	Έ	FEE		RATE	FEE
NDEPENDENT CLAIMS	FOF	₹		NUMBER FI	LED	NUMBE	R EXTRA	BASIC	FEE	370.00	OR	BASIC FEE	740.00
*If the difference in column 1 is less than zero, enter "0" in column 2 *If the difference in column 1 is less than zero, enter "0" in column 2 *CLAIMS AS AMENDED - PART II *COlumn 1)	TOTAL CHARGEABLE CLAIMS 3 minus 20= *						X\$ 9	9=		OR	X\$18=	1	
*If the difference in column 1 is less than zero, enter "0" in column 2 *If the difference in column 1 is less than zero, enter "0" in column 2 *CLAIMS AS AMENDED - PART II *CColumn 1) *CCIAIMS CCOLUMN 2 *CCIAIMS CCOLUMN 3 *THICHEST COLUMN 3 *THICHEST COLUMN 3 *THICHEST COLUMN 3 *THICHEST COLUMN 3 *TOTAL OR ADDITIONAL *FEE FEE FEE *TOTAL OR ADDITIONAL	INDI	EPENDENT CL	AIMS	ø mini	us 3 =	*		X42	?=		OR	X84=	
* If the difference in column 1 is less than zero, enter "0" in column 2 CLAIMS AS AMENDED - PART II (Column 1) (Column 2) (Column 3) **HIGHESI: PRESENT PRESENTATION OF MULTIPLE DEPENDENT CLAIM Total **Independent * Minus *** FIRST PRESENTATION OF MULTIPLE DEPENDENT CLAIM Total **Independent * Minus *** Column 1) Column 2) Column 3 CLAIMS REMAINING RESENT PREVIOUSLY PAID FOR STATE TOWN FEE TOWN ADDIT. FEE TOWN ADDI	MUI	LTIPLE DEPEN	DENT CLAIM P	RESENT				.14	n-			+280=	
CLAIMS AS AMENDED - PART II (Column 1) (Column 2) (Column 3) THICHEST PRESENT PREVIOUSLY PAID FOR PRESENT Independent * Minus *** = X42= OR X\$18= (Column 1) (Column 2) (Column 3)	* 16:	the difference	in column 1 is	less than zer	o. ente	r "0" in c	olumn 2	L			}		-
COLUMN 1) (COLUMN 2) (COLUMN 3) WALL ENTITY OR SMALL ENTITY REMAINING AFTER PREVIOUSLY PAID FOR TOTAL ADDIT FEE (COLUMN 1) (COLUMN 2) (COLUMN 3) (COLUMN 3) (COLUMN 3) (COLUMN 3) (COLUMN 4) (COLUMN 4) (COLUMN 4) (COLUMN 4) (COLUMN 5) (COLUMN 5) (COLUMN 6) (COLUMN 6	11							101	ML		lon	1	THAN
Total * Minus *** = (Column 1)				MENDED			(Column 3)	SMA	LL I	ENTITY	OR		
FIRST PRESENTATION OF MOLTIFLE DLT ENDETT GS at			CLAIMS REMAINING AFTER		HICI NUN PREVI	HESTERMAN MBER OUSLY	1 1	RA	ГЕ	TIONAL		RATE	TIONAL
Column 1) Column 2) Column 3) Column 3 Column 4 Column 5 Column 6 Column 6 Column 6 Column 6 Column 6 Column 7 Column	DME	Total		Minus			=	X\$	9=		OR	X\$18=	
FIRST PRESENTATION OF MOLTIFLE DLT ENDETT GS at	MEN	Independent	*	Minus	***		=	X4:	 2=		OR	X84=-	
(Column 1) (Column 2) (Column 3) CLAIMS HIGHEST PRESENT EXTRA FIRST PRESENTATION OF MULTIPLE DEPENDENT CLAIM HIGHEST ADDI-TIONAL FEE TIONAL FEE	Ā	FIRST PRESE	NTATION OF M	ULTIPLE DEP	JITIPLE DEPENDENT CLAIM				—— 0-			000	
(Column 1) (Column 2) (Column 3) Claims Remaining After Previously Paid for Paid for FEE						•		1			4	TOTAL	
Total * Minus *** =									FEE		JOH	ADDIT. FEE	L
REMAINING AFTER AMENDMENT PREVIOUSLY PAID FOR TOTAL ADDIT. FEE (Column 1) (Column 2) (Column 3) RATE TIONAL FEE TIONAL FEE X\$ 9= OR X\$18= X\$42= OR X84= TOTAL OR ADDIT. FEE (Column 1) (Column 2) (Column 3) CLAIMS REMAINING PRESENT NUMBER PRESENT NUMBER PRESENT PRESENT PRESENT TIONAL FEE TOTAL OR ADDIT. FEE ADDIT. FEE ADDIT. FEE ADDIT. FEE ADDIT. FEE TONAL FEE TOTAL OR ADDIT. FEE TONAL FEE TOTAL OR ADDIT. FEE TOTAL OR ADDIT. FEE TONAL FEE TONAL FEE TOTAL OR ADDIT. FEE TONAL FEE TONAL FEE TOTAL OR ADDIT. FEE TONAL FEE TONAL FEE TONAL FEE TOTAL OR ADDIT. FEE TONAL FEE TONAL FEE TOTAL OR ADDIT. FEE TONAL FEE					_		(Column 3)	`		ADDI-	1		ADDI-
+140= OR +280= TOTAL ADDIT. FEE (Column 1) (Column 2) (Column 3) CLAIMS HIGHEST NUMBER PRESENT PRESENT RATE TIONAL RATE TIONAL RATE TIONAL RATE TIONAL			REMAINING AFTER		NUI PREV	MBER /IOUSLY		RA	TE	TIONAL		RATE	TIONAL
+140= OR +280= TOTAL ADDIT. FEE (Column 1) (Column 2) (Column 3) CLAIMS HIGHEST NUMBER PRESENT PATE TIONAL BATE TIONAL RATE TIONAL RATE TIONAL	D WE	Total	*	Minus	**		=	_	9=		OR	X\$18=	
+140= OR +280= TOTAL ADDIT. FEE (Column 1) (Column 2) (Column 3) CLAIMS HIGHEST NUMBER PRESENT PATE TIONAL BATE TIONAL RATE TIONAL RATE TIONAL	MEN	1	1				<u> </u>	X4	2=	3.1	OF	X84=	
(Column 1) (Column 2) (Column 3) CLAIMS HIGHEST NUMBER PRESENT RATE TIONAL RATE TIONAL RATE TIONAL RATE TIONAL		FIRST PRES	ENTATION OF N	MULTIPLE DEF	PENDE	NT CLAIM			10-			+280=	
(Column 1) (Column 2) (Column 3) CLAIMS HIGHEST ADDI- REMAINING NUMBER PRESENT RATE TIONAL RATE TIONAL							1	L	OTAL		-	TOTA	
CLAIMS HIGHEST ADDI- REMAINING NUMBER PRESENT DATE TIONAL BATE TIONAL							10.1		r. FEE	<u> </u>	_	' ADDIT. FE	E L
REMAINING NUMBER PRESENT DATE TIONAL BATE TIONAL	 						(Column 3	" ,—		1 4551	7		ADDI
Total	NTC		REMAINING AFTER		NL PRE	JMBER VIOUSLY		R/	TE	TIONAL	-	RATE	TIONAL FEE
Independent * Minus *** = X42= OB X84=	DME	Total			**		_	X	9=	1	OF	R X\$18=	
	MEN		*		1			_	12=		OF	R X84=	
FIRST PRESENTATION OF MOETH LE DEL ENDERVISO	Į₹	FIRST PRES	ENTATION OF	MULTIPLE DE	PENDE	NT CLAI	и	┙┝	40-	1	1	200	
* If the entry in column 1 is less than the entry in column 2, write "0" in column 3. * If the entry in column 1 is less than the entry in column 2, write "0" in column 3. * TOTAL OR ADDIT FEE	.	If the entry in co	lumn 1 is less than	n the entry in col	umn 2, v	vrite "0" in (column 3.	L	TOTA		-	TOT	

\$10 S GPO 2001 462-174 / 59197

FORM PTO-875 (Rev. 8/01)

Patent and Trademark Office, U.S. DEPARTMENT OF COMMERC

PATENT APPLICATION FEE DETERMINATION RECORD Effective October 1, 2000 Application or Docket Number												
	CLAIMS AS FILED - PART I (Column 1) (Column 2)								NTITY	OR	OTHER SMALL	
TC	TAL CLAIMS		36				Г	RATE	FEE	1	RATE	FEE
FO	R		NUMBER	FILED	NUMB	ER EXTRA	B	BASIC FEE	355.00	OR	BASIC FEE	710.00
то	TAL CHARGEA	BLE CLAIMS	36 mir	nus 20=	• 16			X\$ 9=		OR	X\$18=	288-00
IND	EPENDENT CL	AIMS		nus 3 =	• 5		·	X40=			X80=	
ΜU	LTIPLE DEPEN	DENT CLAIM P		N			` -			OR		400
* If	the difference	in column 1 is	loss than 76	·	r "Ω" in c	olumn 2		+135=		OR	+270=	
"						olullil 2		TOTAL		OR	TOTAL	1398
	C	LAIMS AS A (Column 1)	MENDEL	PAR - (Colui)		(Column 3)		SMALL E	ENTITY	OR	OTHER SMALL	
AMENDMENT A	CLAIMS HIGHEST REMAINING NUMBER PRESENT							RATE	ADDI- TIONAL FEE		RATE	ADDI- TIONAL FEE
NON	Total	· 23	Minus	**	36	=		X\$ 9=		OR	X\$18=	
AME!	Independent	. 5	Minus	***	8	=		X40=		OR	X80=	
	FIRST PRESE	NTATION OF MI	ULTIPLE DEI	PENDEN	CLAIM		╹	+135=			+270=	
								TOTAL		OR	TOTAL	
C	,	(Column 1)		(Colu	mn 2)	(Column 3)		DDIT. FEE		OR	ADDIT. FEE	
AENDMENT'B		CLAIMS REMAINING AFTER AMENDMENT	·	HIGH NUM PREVIO	IEST BER OUSLY	PRESENT EXTRA		RATE	ADDI- TIONAL FEE		RATE	ADDI- TIONAL FEE
	Total	.26	Minus	-30	0	"		X\$ 9=		OR	X\$18=	
AMEI	Independent	. 5	Minus	Z		=		X40=		OR	X80=	
	FIRST PRESE	NTATION OF MI	JUIPLE DEF	PENDEN	CLAIM		」	+135=		OR	+270=	
							Δſ	TOTAL DDIT. FEE		OR	TOTAL ADDIT. FEE	
		(Column 1)		(Colu		(Column 3)						
AMENDMENT C	a .	CLAIMS REMAINING AFTER AMENDMENT		HIGH NUM PREVIO PAID	BER OUSLY	PRESENT EXTRA		RATE	ADDI- TIONAL FEE		RATE	ADDI- TIONAL FEE
NDN	Total	*	Minus	**		=		X\$ 9=		OR	X\$18=	
AME	Independent + Minus + =							X40=		OR	X80=	
╠	FIRST PRESE	NTATION OF M	ULTIPLE DEI	PENDEN	CLAIM		1 -	.105			_	
	If the entry in column 1 is less than the entry in column 2, write "0" in column 3.											
•••	If the "Highest Nui	mber Previously Pa mber Previously Pa ber Previously Pa	aid For" IN THI	S SPACE	s less tha	n 3, enter "3."	AL	DIT. FEE	roprioto h		TOTAL ADDIT. FEE	

FORM **PTO-875** (Rev. 8/00)

Patent and Trademark Office, U.S. DEPARTMENT OF COMMERCE

IN THE UNITED STATES PATENT AND TRADEMARK OFFICE

Method of Transferring Gaming Data on a Global Computer Network

Applicant(s):	Shridhar P. Joshi)	Group Art Unit: Unknown
Serial No.:	Unassigned)	Examiner: Unknown
Filed:	October 16, 2000)	

for Patents

For:

Washington, D.C. 20231

To the Assistant Commissioner

CERTIFICATE OF MAILING BY EXPRESS MAIL

"EXPRESS MAIL" Mailing Label No. EL705449427US

Date of Deposit: October 16, 2000

I hereby certify that this paper or fee is being deposited with the U.S. Postal Service "Express Mail Post Office to Addressee" service under 37 CFR 1.10 on the date indicated above and is addressed to the Assistant Commissioner for Patents, Washington, D.C. 2023

Type or Print Name

Dear Sir:

INFORMATION DISCLOSURE STATEMENT

In accordance with Applicant's duty under 37 C.F.R. § 1.56 and 1.97, Applicant hereby submits the attached form PTO-1449 (modified) which lists art cited. The art listed therein, while of some relevance, is not necessarily considered to teach or suggest any aspect of the invention described and claimed in the above-identified patent application. This statement is also not to be construed as a representation that a search has, or has not, been conducted or that no better art exists. Rather, this statement discloses only the best art of which the Applicant is aware.

In considering the art set forth below, it may be noted by the Examiner that certain of the references may contain markings, underlinings or other notations. These markings or notations are not to be construed as drawing the Examiner's attention either to selected parts or away from other parts of the references. Any such markings were either present on the copies of the

CHICAGO 137593 v 1, 47079.00077

references obtained by Applicant, or were made thereon during the study of the references by the Applicant and/or his attorneys.

The Examiner is respectfully requested to consider each of the cited references, indicate such consideration by initialing each reference on the enclosed Form PTO-1449 (modified) and return a copy of the same with the next communication to the Applicant. For the convenience of the Examiner in considering the references, copies of the cited references are enclosed with this communication.

Respectfully submitted,

Matthew O. Brady Reg. No. 44,554

Jenkens & Gilchrist, P.C. 1445 Ross Avenue, Suite 3200 Dallas, Texas 75202-2799 312/425-8512 (Direct) 312/425-3909 (Fax)

CHICAGO 137593 v 1, 47079.00077



MAR 25 2001

ARTMENT OF COMMERCE UNITED STATES D Patent and Traderieck Office

30223 IS:

ASSISTANT SECRETARY AND COMMISSIONER OF PATENTS AND TRADEMARKS Washington, D.C. 20231

CHANGE OF ADDRESS/POWER OF ATTORNEY

FILE LOCATION 37C2 SERIAL NUMBER 09688501 PATENT NUMBER THE CORRESPONDENCE ADDRESS HAS BEEN CHANGED TO CUSTOMER # 30223 THE PRACTITIONERS OF RECORD HAVE BEEN CHANGED TO CUSTOMER # 30223 THE FEE ADDRESS HAS BEEN CHANGED TO CUSTOMER # ON 02/19/02 THE ADDRESS OF RECORD FOR CUSTOMER NUMBER

> JENKENS & GILCHRIST, P.C. 225 WEST WASHINGTON **SUITE 2600** CHICAGO IL 60606

AND THE PRACTITIONERS OF RECORD FOR CUSTOMER NUMBER 30223 ARE:

26044 27957 34713 38206 39618 41774 42568 20087 27187 27786 44192 48733 42571 47100 48311 48655



PTO INSTRUCTIONS: PLEASE TAKE THE FOLLOWING ACTION WHEN THE CORRESPONDENCE ADDRESS HAS BEEN CHANGED TO CUSTOMER NUMBER: RECORD, ON THE NEXT AVAILABLE CONTENTS LINE OF THE FILE JACKET, 'ADDRESS CHANGE TO CUSTOMER NUMBER'. LINE THROUGH THE OLD ADDRESS ON THE FILE JACKET LABEL AND ENTER ONLY THE 'CUSTOMER NUMBER' AS THE NEW ADDRESS. FILE THIS LETTER IN THE FILE JACKET. WHEN ABOVE CHANGES ARE ONLY TO FEE ADDRESS AND/OR PRACTITIONERS OF RECORD, FILE LETTER IN THE FILE JACKET. THIS FILE IS ASSIGNED TO GAU 3713.







APPLICATION NO.	FI	LING DATE	FIRST NAMED INVENTOR	ATTORNEY DOCKET NO.	CONFIRMATION NO
09/688,501	1	10/16/2000	Shridhar P. Joshi	47079-00077	3225
30223	7590	08/30/2002	•		
		IRIST, P.C.		EXAMI	NER
225 WEST V SUITE 2600)			RADA, A	ALEX P
CHICAGO,	IL 60606	i		ART UNIT	PAPER NUMBER
				3713	
				DATE MAILED: 08/30/2002	

Please find below and/or attached an Office communication concerning this application or proceeding.

PTO-90C (Rev. 07-01)

	Application No.	Applicant(s)	\mathcal{A}				
`	09/688,501	JOSHI, SHRIDHAR P.					
Office Action Summary	Examiner	Art Unit					
	Alex P. Rada	3713					
The MAILING DATE of this communication ap Period for Reply	pears on the cover sheet w	vith the correspondence address	·				
A SHORTENED STATUTORY PERIOD FOR REPI THE MAILING DATE OF THIS COMMUNICATION. - Extensions of time may be available under the provisions of 37 CFR 1 after SIX (6) MONTHS from the mailing date of this communication. - If the period for reply specified above is less than thirty (30) days, a repositive to reply within the set or extended period for reply will, by statuse to reply within the set or extended period for reply will, by statuse and patent term adjustment. See 37 CFR 1.704(b). Status	.136(a). In no event, however, may a ply within the statutory minimum of thi d will apply and will expire SIX (6) MO te, cause the application to become A	reply be timely filed inty (30) days will be considered timely. NTHS from the mailing date of this communively. NBANDONED (35 U.S.C. § 133).	ication.				
1) Responsive to communication(s) filed on 25	March 2002		·				
2a) This action is FINAL . 2b) ⊠ T	his action is non-final.						
Since this application is in condition for allow closed in accordance with the practice unde Disposition of Claims	vance except for formal ma r <i>Ex parte Quayle</i> , 1935 C	atters, prosecution as to the me .D. 11, 453 O.G. 213.	rits is				
4) Claim(s) is/are pending in the applica	tion.						
4a) Of the above claim(s) is/are withdra	awn from consideration.						
5) Claim(s) is/are allowed.			ļ				
6) Claim(s) is/are rejected.							
7) Claim(s) is/are objected to.							
8) Claim(s) 1-36 are subject to restriction and/or	r election requirement.						
Application Papers		•					
9) ☐ The specification is objected to by the Examin							
10) ☐ The drawing(s) filed on is/are: a) ☐ acc	epted or b) □ objected to by	the Examiner.					
Applicant may not request that any objection to t							
11) The proposed drawing correction filed on		disapproved by the Examiner.					
If approved, corrected drawings are required in r	• •						
12) The oath or declaration is objected to by the E	xaminer.						
Priority under 35 U.S.C. §§ 119 and 120		0.4.04.5.4.5					
13) Acknowledgment is made of a claim for foreign	gn priority under 35 U.S.C.	. § 119(a)-(d) or (f).					
a) ☐ All b) ☐ Some * c) ☐ None of:							
1. Certified copies of the priority documer							
2. Certified copies of the priority documen							
 3. Copies of the certified copies of the pri application from the International E * See the attached detailed Office action for a list 	Bureau (PCT Rule 17.2(a))		e				
14) Acknowledgment is made of a claim for domes	stic priority under 35 U.S.C	C. § 119(e) (to a provisional app	lication).				
	a) The translation of the foreign language provisional application has been received. 15) Acknowledgment is made of a claim for domestic priority under 35 U.S.C. §§ 120 and/or 121.						
Attachment(s)	•						
1) Notice of References Cited (PTO-892) 2) Notice of Draftsperson's Patent Drawing Review (PTO-948) 3) Information Disclosure Statement(s) (PTO-1449) Paper No(s)	5) Notice of	w Summary (PTO-413) Paper No(s) of Informal Patent Application (PTO-152					

U.S. Patent and Trademark Office PTO-326 (Rev. 04-01)

Office Action Summary

Part of Paper No. 5

Art Unit: 3713

Page 2

DETAILED ACTION

Election/Restrictions

- 1. Restriction to one of the following inventions is required under 35 U.S.C. 121:
 - Claims 1-10, 21, 35, and 36drawn to transferring game data to a remote terminal, classified in class 463, subclass 43.
 - II. Claims 11-20, drawn to a remote computer structure, classified in class 463, subclass 42.
 - III. Claims 22-25, drawn to a method for transferring gaming data on a global computer network, classified in class 463, subclass 29.
 - IV. Claims 26-31, drawn to a method of receiving transferred data via a global computer network, classified in class 709, subclass 200.
 - V. Claims 32-34, drawn to a web page, classified in class 705, subclass 1.

The inventions are distinct, each from the other because of the following reasons:

- 2. Inventions I and II are related as subcombinations disclosed as usable together in a single combination. The subcombinations are distinct from each other if they are shown to be separately usable. In the instant case, invention II has separate utility such as personal computer for playing games solely on the personal computer. See MPEP § 806.05(d).
- 3. Inventions III and IV are related as combination and subcombination. Inventions in this relationship are distinct if it can be shown that (1) the combination as claimed does not require the particulars of the subcombination as claimed for patentability, and (2) that the subcombination has utility by itself or in other combinations (MPEP § 806.05(c)). In the instant case, the combination as claimed does not require the particulars of the subcombination as

. .

Application/Control Number: 09/688,501

Art Unit: 3713

Page 3

claimed because invention IV does not need the global network to access files. The

subcombination has separate utility such as a game player playing against another game player

on a peer-to-peer connection.

4. Inventions I and V are related as subcombinations disclosed as usable together in a single

combination. The subcombinations are distinct from each other if they are shown to be

separately usable. In the instant case, invention V has separate utility such as accessing different

information not related to games. See MPEP § 806.05(d).

5. Because these inventions are distinct for the reasons given above and have acquired a

separate status in the art as shown by their different classification, restriction for examination

purposes as indicated is proper.

6. Because these inventions are distinct for the reasons given above and have acquired a

separate status in the art because of their recognized divergent subject matter, restriction for

examination purposes as indicated is proper.

Conclusion

Any inquiry concerning this communication or earlier communications from the examiner should be directed to Alex P. Rada whose telephone number is 703-308-7135. The examiner can normally be reached on Monday - Friday, 08:00-16:00.

Alex P. Rada Examiner Art Unit 3713

apr

August 28, 2002

JESSICA HARRISON PRIMARY EXAMINER





IN THE UNITED STATES PATENT AND TRADEMARK OFFICE

In Re	Application Of:)	Atty. Docket No.: 47079-00077	RECEIVED
	Shridhar P. Joshi)	Examiner: Alex P. Rada	OCT - 9 2002
Applic	eation No.: 09/688,501)	Group Art Unit: 3713	TECHNOLOGY CENTER R3700
Filed:	October 16, 2000)	CERTIFICATE OF MAILING	
For:	Method Of Transferring Gaming Data On A Global Computer Network)))	I hereby certify that this correspondence is bei with the United States Postal Service as firs postage prepaid, in an envelope addres Commissioner for Patents, Attn: Bo Amendment, Washington, D.C. 20231, on So 2002.	t class mail, sed to the x Non-Fee
			Signature: <u>Janet L. Verynabe</u> Janet L. Newmaker	ح

RESPONSE TO RESTRICTION/ELECTION REQUIREMENT

Commissioner for Patents Washington, D.C. 20231

Attn: Box Non-Fee Amendment

Dear Sir:

This is in response to the Office Action dated August 30, 2002. The shortened statutory period for response is one month from the mailing date, i.e., by September 30, 2002, and this response is being submitted within that time period. Please enter the following claim amendments and remarks into the record for this application.

IN THE CLAIMS:

Please cancel claims 22-34.

CHICAGO 236389v1 47079-00077

PATENT

IN THE UNITED STATES PATENT AND TRADEMARK OFFICE

In Re	Application Of:)	Atty. Docket No.: 47079-0007	7 DEC	CIVED.
	Shridhar P. Joshi))	Examiner: Alex P. Rada		- 9 2002
Applic	eation No.: 09/688,501)	Group Art Unit: 3713	TECHNOLOG	GY CENTER R3700
Filed:	October 16, 2000)	CERTIFICATE OF MAILING	G	!
For:	Method Of Transferring Gaming Data On A Global Computer Network)))	I hereby certify that this correspondence is be with the United States Postal Service as fir postage prepaid, in an envelope addre Commissioner for Patents, Attn: B Amendment, Washington, D.C. 20231, on \$2002.	st class mail, ssed to the ox Non-Fee	
			Signature: <u>Anst R. Gownas</u> Janet L. Newmaker	br	

AMENDMENT TRANSMITTAL

Commissioner for Patents Washington, D.C. 20231

Attn: Box Non-Fee Amendment

Dear Sir:

Transmitted herewith is a "Response To Restriction/Election Requirement" for this application.

The Applicant is other than a small entity.

The proceedings herein are for a patent application, and the provisions of 37 C.F.R. § 1.136 apply.

The Applicant believes that no extension of time is required. This conditional petition is being made, however, to provide for the possibility that the Applicant has inadvertently overlooked the need for a petition for extension of time.

CHICAGO 237849v1 47079-00077

The fee for claims (37 C.F.R. § 1.16(b)-(d)) has been calculated as shown below.

	Claims Remaining	Highest No. Paid For	Extra	Small Entity	Large Entity
Total	22	36	0 x	\$ 9 = \$	\$ 18 = \$ 0
Independent	4	8	0 x	\$ 42 = \$	\$ 84 = \$ 0
Multiple Dependent Claim Presented				\$ 140 = \$	\$ 280 = \$ 0
TO	TAL ADDITIO		\$ 0		

There is no additional fee for claims.

The Commissioner is hereby authorized to charge any additional fees which may be required, or credit any overpayment, to Deposit Account No. 10-0447 (47079-00077). A duplicate copy of this Transmittal is enclosed for that purpose.

Respectfully submitted,

Date: September 30, 2002

Daniel J. Burnham Reg. No. 39,618 Jenkens & Gilchrist

225 West Washington Street, Suite 2600

Chicago, IL 60606-3418

(312) 425-3900

Attorney for Applicant

REMARKS

Claims 1-21, 35 and 36 remain in the application for prosecution. Claims 22-34 have been cancelled. Submitted herewith is a clean set of pending claims. The Applicant confirms that the inventorship for the remaining claims has not changed.

The Applicant provisionally elects the invention of Group I, which includes claims 1-10, 21, 35 and 36. The Applicant makes this election, however, with traverse. It is the Applicant's belief that the claims of Group I should be grouped with the claims of Group II as the two are directed to closely related subject matter. As noted in MPEP § 806.05, related inventions "may be" subject to a restriction requirement, and the Applicant respectfully requests the Examiner to combine the claims of Group I and Group II.

In essence, the claims of Group II are directed to an apparatus that performs the process of method claim 1 within Group I. The Applicant notes that had he simply changed the term "computer" in claim 11 to "terminal," then claim 1 of Group I and claim 11 of Group II would have been nearly identical. Further, apparatus claim 11 is nearly identical to apparatus claim 21 in Group I. The functions to be performed by the microprocessor in claim 11 are nearly identical to the steps of claim 1 or the elements of claim 21.

The claims in these two groups seem to be so closely related that the burden on the Examiner of combining these two groups is minimal, compared to the burden on the Applicant for paying for and maintaining two patents on subject matter that is so closely related. The Applicant recognizes that the Examiner is given much deference in these situations when rendering a restriction requirement. The Applicant has cancelled claims in Groups III, IV and V and these claims may be pursued in continuing applications. The Applicant, however, respectfully requests that the Examiner combine Groups I and II.

2

Conclusion

The Applicant believes the claims are allowable over the prior art of record and are in condition for allowance.

If there are any matters which may be resolved or clarified through a telephone interview, the Examiner is respectfully requested to contact the Applicant's undersigned attorney at the number indicated.

Respectfully submitted,

Date: September 30, 2002

Daniel J. Burnham Reg. No. 39,618 Jenkens & Gilchrist

225 West Washington Street, Suite 2600

Chicago, IL 60606-3418

(312) 425-3900

Attorney for Applicant



Clean Set Of Pending Claims U.S. Patent Application No. 09/688,501

RECEIVED OCT - 9 2002

TECHNOLOGY CENTER R3700

1. A method for transferring gaming data to a remote terminal located outside a gaming establishment comprising:

receiving at said remote terminal information from a gaming site on a global computer network identifying a plurality of gaming machines at said gaming establishment;

transmitting data from said remote terminal selecting at least one of said gaming machines for remote information transfer;

receiving at said remote terminal a text or graphical outcome resulting from a play of said at least one of said gaming machines; and

generating a payout if said outcome meets predetermined criteria.

- 2. The method of Claim 1, wherein said selected gaming machine comprising a slot machine and wherein said outcome includes a reel position.
- 3. The method of Claim 1, wherein said step of receiving information includes receiving information selecting at least two of said plurality of gaming machines for remote play.
- 4. The method of claim 3 wherein said step of receiving information includes receiving a gaming machine identifier.
- 5. The method of claim 3 wherein said step of receiving information includes receiving a gaming machine type.
- 6. The method of claim 3 wherein said step of receiving information includes receiving player preferences.
- 7. The method of claim 1 wherein said selected gaming machine comprises a video poker machine including a display for displaying a poker hand.

CHICAGO 236389v1 47079-00077

8. The method of claim 1 wherein said outcome comprises information identifying the value of said payout; and

further comprising the step of using said payout information to simulate a display of said outcome at said remote location.

9. The method of claim 1 wherein said selected gaming machine comprises a slot machine and wherein said outcome comprises information identifying a reel position of said gaming machine; and

further comprising the step of using said outcome information to display said reel position at said remote location.

- 10. The method of claim 1 and further including the steps of receiving a player identifier; and transmitting said player identifier for identification of said player.
- 11. A remote computer for the remote play of a local gaming machine located within a gaming establishment, the remote computer being located outside said gaming establishment, said remote computer comprising:

a microprocessor;

memory connected to said microprocessor and including instructions for controlling said microprocessor; and

said microprocessor being operative with said instructions in said memory to:

receive information identifying a plurality of local gaming machines located within said gaming establishment,

transmit data selecting at least one of said plurality of local gaming machines for remote play,

receive a text or graphical outcome resulting from a local play of said selected gaming machines, and

generate a payout if said outcome meets predetermined criteria.

- 12. The remote computer of claim 11 wherein said selected gaming machine comprises a slot machine and wherein said outcome includes a reel position.
- 13. The remote computer of claim 11 wherein said operation of receiving information includes receiving information selecting at least two of said plurality of gaming machines for remote play.
- 14. The remote computer of claim 11 wherein said operation of receiving information includes receiving a gaming machine identifier.
- 15. The remote computer of claim 14 wherein said operation of receiving information includes receiving a gaming machine type.
- 16. The remote computer of claim 14 wherein said operation of receiving information includes receiving player preferences.
- 17. The remote computer of claim 11 wherein said selected gaming machine comprises a video poker machine including a display for displaying a poker hand.
- 18. The remote computer of claim 11 wherein said outcome comprises data identifying the value of said payout; and
 - further comprising the operation of using said payout data to simulate a display of said outcome at said remote location.
- 19. The remote computer of claim 11 wherein said outcome comprises information identifying a reel position of said selected gaming machine; and
 - further comprising the operation of using said outcome data to display said reel position at said remote location.

20. The remote computer of claims 11 further including the operations of: receiving a player identifier; and

transmitting said player identifier for identification of said player.

21. A remote computer located outside a gaming establishment, said remote computer comprising:

means for receiving information identifying a plurality of local gaming machines each engaged in play within said gaming establishment;

means for transmitting data from selecting at least a one of said plurality of local gaming machines for information transfer;

means for receiving a text or graphical outcome resulting from a play of said selected local gaming machines; and

means for generating a payout if said outcome meets predetermined criteria.

35. A remote gaming method comprising:

accessing, via a remote terminal, a gaming site on a global computer network connected to said remote terminal;

providing, via said remote terminal, personal identification information to said gaming site;

selecting, via said remote terminal, a game of chance located at a gaming establishment for remote play, said remote terminal being located outside said gaming establishment;

placing, via said remote terminal, a wager for playing said selected game; and

receiving randomly-generated text or graphical outcome data at said remote terminal for said selected game, said outcome data being generated by one of a gaming server and a gaming machine at said gaming establishment and relayed to said gaming site.

Clean Set Of Pending Claims U.S. Patent Application No. 09/688,501

- 36. A remote gaming method using a gaming server, a remote terminal, and a gaming site on a global computer network, said gaming server being located at a gaming establishment, said remote terminal being located outside said gaming establishment, said gaming site being provided on said global computer network, the method comprising:
 - receiving, at said gaming server, personal identification information, game selection information, and wager information from a player accessing said gaming site via said remote terminal, said remote terminal being connected to said global computer network;
 - randomly generating outcome data at one of said gaming server and a gaming machine communicatively coupled to said gaming server, said outcome data being generated for a game selected according to said game selection information, said gaming machine being located at said gaming establishment;

receiving said outcome data at said gaming server; and

transmitting said outcome data from said gaming server to said gaming site for display to said player on said remote terminal in text or graphical form.



UNITED STATES PATENT AND TRADEMARK OFFICE



B

UNITED STATES DEPARTMENT OF COMMERCE
United States Patent and Trademark Office
Address: COMMISSIONER OF PATENTS AND TRADEMARKS
Washington, D.C. 20231
www.uspto.gov

APPLICATION NO.	F	LING DATE	FIRST NAMED INVENTOR	ATTORNEY DOCKET NO.	CONFIRMATION NO.
09/688,501		10/16/2000	Shridhar P. Joshi	47079-00077	3225
30223	7590	12/17/2002			
		HRIST, P.C.		EXAM	INER
225 WEST V SUITE 2600				RADA, A	ALEX P
CHICAGO,	IL 60606)		ART UNIT	PAPER NUMBER
				3714	
				DATE MAIL ED: 12/17/2002	•

Please find below and/or attached an Office communication concerning this application or proceeding.

PTO-90C (Rev. 07-01)

<u>.</u>		*C
	Application No.	Applicant(s)
	09/688,501	JOSHI, SHRIDHAR P.
Office Action Summary	Examiner	Art Unit
	Alex P. Rada	3714
The MAILING DATE of this communication a	appears on the cover sheet v	vith the correspondence address
A SHORTENED STATUTORY PERIOD FOR REI THE MAILING DATE OF THIS COMMUNICATIOI - Extensions of time may be available under the provisions of 37 CFR after SIX (6) MONTHS from the mailing date of this communication. - If the period for reply specified above is less than thirty (30) days, a - If NO period for reply is specified above, the maximum statutory peri - Failure to reply within the set or extended period for reply will, by sta - Any reply received by the Office later than three months after the may earmed patent term adjustment. See 37 CFR 1.704(b). Status	N. t 1.136(a). In no event, however, may a reply within the statutory minimum of th iod will apply and will expire SIX (6) MC atute, cause the application to become A	reply be timely filed rty (30) days will be considered timely. NTHS from the mailing date of this communication. BANDONED (35 U.S.C. § 133).
1)⊠ Responsive to communication(s) filed on 0	7 October 2002 .	
	This action is non-final.	
3) Since this application is in condition for alloclosed in accordance with the practice und	owance except for formal ma	
Disposition of Claims		
4)⊠ Claim(s) <u>1-21, 35 and 36</u> is/are pending in		
4a) Of the above claim(s) is/are without	drawn from consideration.	
5) Claim(s) is/are allowed.		
6)⊠ Claim(s) <u>1-21,35 and 36</u> is/are rejected.		
7) Claim(s) is/are objected to.		
8) Claim(s) are subject to restriction and Application Papers	d/or election requirement.	
9)☐ The specification is objected to by the Exam	iner.	,
10) The drawing(s) filed on is/are: a) ac	ccepted or b) Objected to by	the Examiner.
Applicant may not request that any objection to	o the drawing(s) be held in abe	yance. See 37 CFR 1.85(a).
11)☐ The proposed drawing correction filed on		disapproved by the Examiner.
If approved, corrected drawings are required in		
12) The oath or declaration is objected to by the	Examiner.	
Priority under 35 U.S.C. §§ 119 and 120		
13) Acknowledgment is made of a claim for fore	eign priority under 35 U.S.C	§ 119(a)-(d) or (f).
a) ☐ All b) ☐ Some * c) ☐ None of:		
 Certified copies of the priority docum 	ents have been received.	
2. Certified copies of the priority docum	ents have been received in	Application No
 Copies of the certified copies of the papplication from the International See the attached detailed Office action for a 	Bureau (PCT Rule 17.2(a))	
14) Acknowledgment is made of a claim for dome	•	
a) The translation of the foreign language		
15) Acknowledgment is made of a claim for dom	•	
Attachment(s)		
 Notice of References Cited (PTO-892) Notice of Draftsperson's Patent Drawing Review (PTO-948) Information Disclosure Statement(s) (PTO-1449) Paper Not 	5) Notice of	v Summary (PTO-413) Paper No(s) f Informal Patent Application (PTO-152)

U.S. Patent and Trademark Office PTO-326 (Rev. 04-01)

Office Action Summary

Part of Paper No. 6

Art Unit: 3714

i,

Page 2

DETAILED ACTION

Election/Restrictions

1. Applicant's election with traverse of Group I, which includes claims 1-10, 21, 35, and 36 in Paper No. 4 is acknowledged. The traversal is on the ground(s) that Group I should be grouped with the claims of Group II as the two are directed to closely related subject matter. The claims of Group II are directed to an apparatus that performs the process of method claim 1 within Group I. The applicant notes that the simple change of the term "computer" in claim 11 to "terminal," then claims 1 of Group I and claim 11 of Group II would have been nearly identical and the apparatus of claim 11 is nearly identical to apparatus claim 21 in Group I, in which the functions to be performed by the microprocessor in claim 11 are nearly identical to the steps of claim 1 or the elements of claim 21. This is found to be persuasive and therefore Groups I and II have been joined. The original requirement between the other groups is still deemed proper and is therefore made FINAL.

Specification

- 2. The disclosure is objected to because of the following informalities: the <u>Brief Description</u> of the Several Views of the Drawing(s) is missing in the specification. See MPEP § 608.01(f). Appropriate correction is required.
- 3. The disclosure is objected to because it contains an embedded hyperlink and/or other form of browser-executable code. Applicant is required to delete the embedded hyperlink and/or other form of browser-executable code. See MPEP § 608.01.

Art Unit: 3714

1

Page 3

Claim Rejections - 35 USC § 102

4. The following is a quotation of the appropriate paragraphs of 35 U.S.C. 102 that form the basis for the rejections under this section made in this Office action:

A person shall be entitled to a patent unless -

- (e) the invention was described in (1) an application for patent, published under section 122(b), by another filed in the United States before the invention by the applicant for patent or (2) a patent granted on an application for patent by another filed in the United States before the invention by the applicant for patent, except that an international application filed under the treaty defined in section 351(a) shall have the effects for purposes of this subsection of an application filed in the United States only if the international application designated the United States and was published under Article 21(2) of such treaty in the English language.
- 5. Claims 1-21, 35, and 36 are rejected under 35 U.S.C. 102(e) as being anticipated by Walker '437.
- 6. Walker discloses: a means for receiving information identifying a plurality of local gaming machines, a means for transmitting data from a game machine, a means for receiving a text or graphical outcome, a microprocessor, a memory connected to the microprocessor, transmitting text and graphical outcome and a means for generating a payout as recited in claims 1, 11, 21, 35, and 36; the gaming machine comprising a slot machine and the outcome includes a reel position as recited in claims 2 and 12; the receiving information includes receiving information selecting at least two of the gaming machine for remote play as recited in claims 3 and 13; the receiving information includes receiving a game machine identifier, machine type, and player preferences as recited in claims 4-6 and 14-16; the game machine comprising a video poker machine as recited in claims 7 and 17; the outcome comprising information identifying the value of the payout and using the payout information to simulate a display do the outcome at the remote location as recited in claims 8 and 18; the slot machine comprises information identifying a reel position of the gaming machine and the outcome information to display the reel position at

Art Unit: 3714

ď,

the remote location as recited in claims 9 and 19; and the transmitting the player identifier for identification of the player as recited in claims 10 and 20.

Conclusion

7. The prior art made of record and not relied upon is considered pertinent to applicant's disclosure.

Lvov `011 discloses an electronic gaming system that includes a central computer station, a plurality of peripheral computer station, and a data exchange network.

Saffari `561 discloses a mechanism to enable use of a disabled game resident on multiple platform gamin machines.

Wiltshire `602 discloses a compute gaming system and method of operation thereof are provided the both drastically reduce the cost of gaming station and allow contemporaneous access to multiple game program from a single station.

Vuong `552 discloses a networked based gaming system that enable a plurality of players to place wagers on a real-time game of change being conducted in a casino via a distributed network system.

Walker `983 discloses a method and device for automated repetitive play of a gaming device.

Baba `371 discloses improper registration of the data of participating teams is prevented in an online-participation game system.

Franchi `533 discloses a casino operation system for controlling the flow of the funds and monitoring gambling activities in a casino or a gaming establishment.

Page 4

Art Unit: 3714

Page 5

Muta `003 discloses a control of a GUI screen at a server in a remote location obtained without requiring the prior installment of special remote controlling software in a remote controlling machine.

Any inquiry concerning this communication or earlier communications from the examiner should be directed to Alex P. Rada whose telephone number is 703-308-7135. The examiner can normally be reached on Monday - Friday, 08:00-16:00.

If attempts to reach the examiner by telephone are unsuccessful, the examiner's supervisor, Tom Hughes can be reached on 703-308-1806. The fax phone numbers for the organization where this application or proceeding is assigned are 703-872-9302 for regular communications and 703-872-9303 for After Final communications.

Any inquiry of a general nature or relating to the status of this application or proceeding should be directed to the receptionist whose telephone number is 703-308-1148.

TECHNOLOGY CENTER 3700

ADL apr

December 11, 2002

Patent Owner NexRF Exhibit 2003, Page 95 of 938

Notice of References Cited Application/Control No. 09/688,501 Examiner Art Unit Alex P. Rada Applicant(s)/Patent Under Reexamination JOSHI, SHRIDHAR P. Page 1 of 1

U.S. PATENT DOCUMENTS

*		Document Number Country Code-Number-Kind Code	Date MM-YYYY	Name	Classification
	Α	US-6,361,437	03-2002	Walker et al.	463/23
	В	US-6,117,011	09-2000	Lvov, Denis Ernestovich	463/25
	C	US-6,264,561	07-2001	Saffari et al.	463/42
	D	US-6,409,602	06-2002	Wiltshire et al.	463/42
	Ε	US-5,762,552	06-1998	Vuong et al.	463/25
	F	US-6,012,983	01-2000	Walker et al.	463/20
	O	US-6,406,371	06-2002	Baba et al.	463/42
	Н	US-5,770,533	06-1998	Franchi, John Franco	463/42
	-	US-6,286,003	09-2001	Muta, Hidemasa	707/10
	J	US-			
	κ	US-			
	L	US-			
	М	US-			

FOREIGN PATENT DOCUMENTS

*		Document Number Country Code-Number-Kind Code	Date MM-YYYY	Country	Name	Classification
	N					
	0					
	Р					
	Q					
	R					
	s					
	Т					

NON-PATENT DOCUMENTS


*		Include as applicable: Author, Title Date, Publisher, Edition or Volume, Pertinent Pages)
	υ	
	٧	
	w	
	x	

A copy of this reference is not being furnished with this Office action. (See MPEP § 707.05(a).) Dates in MM-YYYY format are publication dates. Classifications may be US or foreign.

U.S. Patent and Trademark Office PTO-892 (Rev. 01-2001)

Notice of References Cited

Part of Paper No. 6





Sheet 1 of #2

Docket No.: 47079-00077 **Unassigned** Form PTO-1449 Modified List of Patents and Publications **Applicants:** Shridhar P. Joshi Cited by Applicant (Use several sheets if necessary) Filing Date: Group: **U.S. Patent Department of Commerce** October 16, 2000 Patent and Trademark Office **U.S. PATENT DOCUMENTS** Document No. Date Subclas **Examiner** Name Class Initial S APQ A-1 4,856,787 08/15/1989 Itkis A-2 12/24/1996 Menashe 5,586,937 PRA A-3 10/20/1998 Goldberg et al 5,823,879 ASR 6,001,016 12/14/1999 Walker et al A-4 ARC A-5 6,012,984 01/11/2000 Roseman APR APR A-6 6,104,815 08/15/2000 Alcorn et al FOREIGN PATENT DOCUMENTS Date Translation Document No. Country Examiner Initial Yes No B-1 **OTHER DOCUMENTS** Author, Title, Date, Pertinent Pages, Etc. Examiner Initials C-1

Date Examined:	Examinen:	
		12-9-02

CHICAGO 137593 v 1, 47079.00077



PATENT

IN THE UNITED STATES PATENT AND TRADEMARK OFFICE

In Re Application Of:)	Atty. Docket No.: 47079-00077		
Shridhar P. Joshi)	Examiner: Alex P. Rada	ENTER	
Appli	cation No.: 09/688,501)	Group Art Unit: 3714)GY ÇENT ER R9700	
Filed:	October 16, 2000)	CERTIFICATE OF MAILING		
For:	Method Of Transferring Gaming Data On A Global Computer Network)))	I hereby certify that this correspondence is being deposited with the United States Postal Service as first class mail, postage prepaid, in an envelope addressed to the Commissioner for Patents, Attn: Box Non-Fee Amendment, Washington, D.C. 20231, on March 10, 2003.		
			Signature: Janet J. Neumaker	<u>. </u>	

REPLY TO OFFICE ACTION

Commissioner for Patents Washington, D.C. 20231

Attn: Box Non-Fee Amendment

Dear Sir:

This is in response to the Office Action dated December 17, 2002. The shortened statutory period for response is three months from the mailing date, i.e., by March 17, 2003, and this response is being submitted within that time period. Please enter the following claim amendments and remarks into the record for this application.

CHICAGO 250584v1 47079-00077



stomer No. 30223 PATENT

IN THE UNITED STATES PATENT AND TRADEMARK OFFICE

) Atty. Docket No.: 4/0/9-000//			
) Examiner: Alex P. Rada			
) Group Art Unit: 3714			
) CERTIFICATE OF MAILING			
) I hereby certify that this correspondence is being deposited with the United States Postal Service as first class mail, postage prepaid, in an envelope addressed to the Commissioner for Patents, Attn: Box Non-Fee Amendment, Washington, D.C. 20231, on March 10, 2003. Signature: Amendment L. Mourandon. Janet L. Newmaker			

AMENDMENT TRANSMITTAL

Commissioner for Patents Washington, D.C. 20231

Attn: Box Non-Fee Amendment

Dear Sir:

Transmitted herewith is a "Reply To Office Action" for this application.

The Applicant is other than a small entity.

The proceedings herein are for a patent application, and the provisions of 37 C.F.R. § . 1.136 apply.

The Applicant believes that no extension of time is required. This conditional petition is being made, however, to provide for the possibility that the Applicant has inadvertently overlooked the need for a petition for extension of time.

CHICAGO 250805v1 47079-00077

TECHNOLOGY CENTER R3700

The fee for claims (37 C.F.R. § 1.16(b)-(d)) has been calculated as shown below.

	Claims Remaining	Highest No. Paid For	Extra	Small Entity	Large Entity
Total	26	36	0 x	\$ 9=\$	\$ 18 = \$ 0
Independent	5	8	0 x	\$ 42 = \$	\$ 84 = \$ 0
Multiple Dependent Claim Presented				\$ 140 = \$	\$ 280 = \$ 0
то	TAL ADDITIO		\$ 0		

There is no additional fee for claims.

The Commissioner is hereby authorized to charge any additional fees which may be required, or credit any overpayment, to Deposit Account No. 10-0447 (47079-00077). A duplicate copy of this Transmittal is enclosed for that purpose.

Respectfully submitted,

Michael L. White Reg. No. 39,421 (773) 961-1267

Attorney for Applicant

AMENDMENTS TO THE SPECIFICATION

Page 3, line 15, add the following heading and paragraphs.

BRIEF DESCRIPTION OF THE DRAWINGS

FIG. 1 is a block schematic diagram of a global computing network connecting a personal computer through a web site to a game server.

FIG. 2a and 2b is a flow chart describing the process by which a player uses a remote terminal to wager on a gaming establishment's gaming machine.

Page 5, line 22, through page 6, line 16, amend the paragraphs as follows.

Transmission Control Protocol/Internet Protocol ("TCP/IP") controls transmission of data on the Internet to provide World Wide Web communication to users. To insure that data is sent to and received by the appropriate receiver on the Internet, every device communicating on the Internet is assigned a unique address called an Internet Protocol ("IP") address. Elements of the IP address identify the location in the network that a device is connected. Other parts of the IP address identify the specific device. The IP address number has a three-digit element that identifies the state of the resident and an additional seven digits, three of which identify the local exchange of the resident and four digits that specifically identify the home of the resident. The IP address is presently a thirty-two bit binary address, readily processed by computers, but cumbersome for use by human users. Consequently, the majority of IP addresses are assigned mnemonics to make them more "user friendly." The mnemonic consists of two parts: a host name and a domain name. It is this representation of the IP address that is commonly used by Internet users to access Web sites. Conventionally within the World Wide Web, the mnemonic "WWW" is used to represent the host name. The remaining portion of the mnemonic represents



the domain or network where the host resides. For example, <u>www.uspto.gov</u>, identifies a host named "www" in the domain (network) "uspto.gov".

The standard protocol used by Internet components to address each other and usually is used as a Uniform Resource Locator ("URL"). This terminology appears as the opening element in the web site address. For example, the term "http" in http://www.uspto.gov, the Uniform Resource Locator indicates that the request is for "http" formatted data, (i.e., a web page as opposed to, for example, an electronic mail message). The home page for the data resides on the "www" HTTP server on the "uspto.gov" LAN (or domain). The name of the file (to be found most likely in the file server supported by the uspto.gov LAN) is "homepage.html."

0.2

AMENDMENTS TO THE CLAIMS

Please cancel claims 1-21, 35 and 36. Please add new claims 37-62 as follows.

- 1-21. (Cancelled)
- 22-34. (Withdrawn)
- 35-36. (Cancelled)
- 37. (New) A remote gaming method comprising:
 - accessing, via a remote terminal, a gaming site on a global computer network connected to said remote terminal;
 - providing, via said remote terminal, personal identification information to said gaming site;
 - selecting, via said remote terminal, a game of chance on a gaming machine located at a gaming establishment for remote play, said remote terminal being located outside said gaming establishment;
 - placing, via said remote terminal, a wager for playing said selected game; and receiving randomly-generated text or graphical outcome data at said remote terminal for said selected game, said outcome data being generated by one of a gaming server and a gaming machine at said gaming establishment and relayed to said gaming site.
- 38. (New) A remote gaming method using a gaming server, a remote terminal, and a gaming site on a global computer network, said gaming server being located at a gaming establishment, said remote terminal being located outside said gaming establishment, said gaming site being provided on said global computer network, the method comprising:

receiving, at said gaming server, personal identification information, game selection information, and wager information from a player accessing said gaming site via said remote terminal, said remote terminal being connected to said global computer network;

randomly generating outcome data at one of said gaming server and a gaming machine communicatively coupled to said gaming server, said outcome data being generated for a game selected according to said game selection information, said gaming machine being located at said gaming establishment;

receiving said outcome data at said gaming server; and

transmitting said outcome data from said gaming server to said gaming site for display to said player on said remote terminal in text or graphical form.

39. (New) A method for playing a gaming machine located inside a gaming establishment from a remote terminal located outside the gaming establishment comprising:

establishing a communication link between said remote terminal and a gaming site on a global computer network, said gaming site in communication with a gaming server for collecting outcome data from gaming machines located inside the gaming establishment;

selecting a gaming machine at said gaming establishment using said remote terminal;

making a wager to play the selected gaming machine;

receiving outcome data, including game outcome, at said remote terminal resulting from a

play of said gaming machine; and

generating a payout if said game outcome meets predetermined criteria.

- 40. (New) The method of claim 39 wherein said outcome data comprises information identifying the value of said payout; and further comprising the step of using said payout information to simulate a display of said game outcome at said remote location.
- 41. (New) The method of claim 39 further comprising using said outcome data to simulate a display of said game outcome on said remote terminal.
- 42. (New) The method of claim 39, wherein said selected gaming machine comprises a slot machine and wherein said game outcome data includes a reel position.
- 43. (New) The method of claim 39 wherein said selected gaming machine comprises a video poker machine including a display for displaying a poker hand.
- 44. (New) The method of claim 39 wherein said step of receiving outcome data includes receiving outcome data from a plurality of gaming machines for remote play.
- 45. (New) The method of claim 44 wherein said step of receiving outcome data includes receiving a gaming machine identifier.
- 46. (New) The method of claim 44 wherein said step of receiving outcome data includes receiving a gaming machine type.
- 47. (New) The method of claim 44 wherein said step of receiving outcome data includes receiving player preferences.
- 48. (New) The method of claim 39 wherein said selected gaming machine comprises a slot machine and wherein said game outcome comprises information identifying a reel position of said gaming machine; and further comprising the step of using said outcome information to display said reel position on said remote terminal.
- 49. (New) The method of claim 39 and further including the steps of receiving a player identifier; and transmitting said player identifier for identification of said player.



- 50. (New) The method of claim 39 wherein said game outcome results from the server initiating game play on the selected gaming machine.
- 51. (New) The method of claim 39 wherein said game outcome results from the manual game play on the selected gaming machine.
- 52. (New) A remote computer for the remote play of a local gaming machine located within a gaming establishment and connected to a gaming server, the remote computer being located outside said gaming establishment, said remote computer connected to a gaming site through a global computing network served by said gaming server, said remote computer computer comprising:

a microprocessor;

memory connected to said microprocessor and including instructions for controlling said microprocessor; and

said microprocessor being operative with said instructions in said memory to:

receive information identifying a plurality of local gaming machines located within said gaming establishment from a gaming server;

transmit data selecting of at least one said plurality of local gaming machines for remote play;

receive a text or graphical outcome resulting from a local play of each said selected local gaming machine; and

generate a payout if said outcome meets predetermined criteria.

53. (New) The remote computer of claim 52 wherein said selected gaming machine comprises a slot machine and wherein said outcome includes a reel position.

- 54. (New) The remote computer of claim 52 wherein said operation of receiving information includes receiving information selecting at least two of said plurality of local gaming machines for remote play.
- 55. (New) The remote computer of claim 52 wherein said operation of receiving information includes receiving a gaming machine identifier.
- 56. (New) The remote computer of claim 52 wherein said operation of receiving information includes receiving a gaming machine type.
- 57. (New) The remote computer of claim 52 wherein said operation of receiving information includes receiving player preferences.
- 58. (New) The remote computer of claim 52 wherein said selected gaming machine comprises a video poker machine including a display for displaying a poker hand.
- 59. (New) The remote computer of claim 52 wherein said outcome comprises data identifying the value of said payout; and further comprising the operation of using said payout data to simulate a display of said outcome at said remote location.
- 60. (New) The remote computer of claim 52 wherein said outcome comprises information identifying a reel position of said selected gaming machine; and further comprising the operation of using said outcome data to display said reel position at said remote location.
- 61. (New) The remote computer of claim 52 further including the operations of: receiving a player identifier; and transmitting said player identifier for identification of said player.
- 62. (New) A remote computer located outside a gaming establishment, said gaming establishment having a plurality of gaming machines linked by a gaming server, said remote computer connected to a gaming site through a global computing network served by said gaming server comprising:



- means for receiving information identifying a plurality of local gaming machines each engaged in play within said gaming establishment;
- means for transmitting data from selecting at least one of said plurality of local gaming machines for information transfer;
- means for receiving a text or graphical outcome resulting from a play of said selected local gaming machines; and

means for generating a payout if said outcome meets predetermined criteria.



REMARKS

Claims 37-62 are pending in this application. Claims 1-21, 35 and 36 have been cancelled. Claims 37-62 have been added.

Specification

The Examiner noted that the Brief Description of the Drawings was missing from the specification. The drawing description section has been added to the specification, listing and describing FIGS. 1, 2a and 2b.

The specification was objected to because the specification contained hyperlinks. The hyperlinks have been deleted from the specification.

Claim Rejections - 35 U.S.C. § 102

Claims 1-10, 21, 35 and 36 were rejected under 35 U.S.C. § 102 as being anticipated by U.S. Patent No. 6,361,437 to Walker ("Walker"). The Office Action alleges that Walker discloses the invention. The Applicant respectfully disagrees on the basis that significant claim features and limitations are missing from Walker.

The present invention can be distinguished from Walker by the fact that the present invention utilizes a worldwide computer network (e.g., the Internet) to remotely connect to a gaming establishment's gaming machines. To accomplish this, the present invention uses an internet website that connects remote terminals over the Internet to a gaming establishment's server which, in turn, is in communication with the gaming establishment's gaming machines.

In contrast, Walker utilizes a Local Area Network (LAN) to connect the gaming establishment's gaming machines through the gaming establishment's slot network server. Walker states:

The remote wagering terminals 5 also communicate with the slot network server 4 being coupled to the slot network server 4 via a remote wagering terminal network 10. The remote wagering terminal network 10 is a conventional local area network that is controlled by the server 4. (Column 4, lines 19-23.)

The local area network described by Walker is **not** a global computing network (Internet), as it only serves terminals that are directly connected to this LAN. Local area networks typically are installed within a very limited geographical range, generally within a building, or, as in this case, within the gaming establishment itself. The remote terminals, the gaming machines, and the slot network server, all connected by a LAN, are all generally located within the gaming establishment. This is in sharp contrast to the present invention which utilizes a global computing network that allows any personal computer to access a gaming establishment's gaming machines from anywhere in the world. The remote terminals described in Walker's patent must be connected to a local area network, preventing them from being used on a global basis.

Furthermore, the remote terminals described by Walker have player tracking card readers and even potentially coin hoppers. Walker states:

Each remote wagering terminal 5 includes a keypad 7 and a player tracking card reader 8. (Column 4, lines 23-25.)

... each remote wagering terminal 5 has a starting controller 580, a hopper controller 590, and a hopper 600. As with each slot machine 2, these components are coupled to the CPU 510. (Column 8, lines 9-12.)

Walker's terminals, because of their specialized equipment (i.e., player tracking card readers and potentially coin hoppers), are intended for use in a limited area where such peripheral devices can be maintained by the gaming establishment, and confirms the localized nature of the remote terminals. This is in contrast to use of the Internet and an internet gaming site to relay

game outcomes from a gaming machine through a gaming server to a personal computer anywhere in the world.

To further overcome this rejection, all remaining independent claims recite a "gaming site" and a "gaming server" to enable gaming machine outcome data to be delivered to a remote terminal over a "global computing network". For example, independent claim 37 states:

... accessing, via a remote terminal, a gaming site on a global computer network connected to said remote terminal; . . . said outcome data being generated by one of a gaming server and a gaming machine at said gaming establishment and relayed to said gaming site.

Claim 38 also recites the key components required for an Internet connected wagering method, which states in apart:

A remote gaming method using a <u>gaming server</u>, a remote terminal, and a <u>gaming site</u> on a <u>global computer network</u>, said gaming server being located at a gaming establishment, said remote terminal being located outside said gaming establishment, said <u>gaming site</u> being provided on said global computer network...

Claim 39 also recites the key components required for an Internet connected wagering method, which states in apart:

... establishing a communication link between said remote terminal and \underline{a} gaming site on a global computer network, said gaming site in communication with a server for collecting outcome data from gaming machines located inside the gaming establishment; ...

Claim 52 also recites the components required for the Internet connection of the remote terminals to the gaming machines:

A remote computer for the remote play of a local gaming machine . . . connected to a gaming server, said remote computer connected to a gaming site through a global computing network . . .

Claim 62 also recites the components required for the Internet connection of the remote terminals to the gaming machines:

A remote computer located outside a gaming establishment . . . having a plurality of gaming machines linked by a gaming server, said remote computer connected to a gaming site through a global computing network served by said gaming server . . .

The Applicant maintains that the use of a worldwide global computing network (e.g., the Internet) and a gaming site on that network to deliver gaming machine game outcomes from a gaming establishment to remote terminals anywhere in the world is a novel and non-obvious feature over Walker.

Conclusion

The Applicant believes the claims are in condition for allowance, and action towards that end is earnestly solicited.

If there are any matters which may be resolved or clarified through a telephone interview, the Examiner is respectfully requested to contact the Applicant's undersigned attorney at the number indicated.

Respectfully submitted,

Date: March <u>5</u>, 2003

Michael L. White Reg. No. 39,421 (773) 961-1267

Attorney for Applicant





UNITED STATES PATENT AND TRADEMARK OFFICE

UNITED STATES DEPARTMENT OF COMMERCE United States Patent and Trademark Office Address COMMISSIONER OF PATENTS AND TRADEMARKS P.O. Bez 1450 Alexandra, Vignia 22313-1450 www.uspo.gov

APPLICATION NO.	FILING DATE	FIRST NAMED INVENTOR	ATTORNEY DOCKET NO.	CONFIRMATION NO.
09/688,501	10/16/2000	Shridhar P. Joshi	47079-00077	3225
30223 75	590 06/05/2003			
	GILCHRIST, P.C.		EXAMI	NER
225 WEST WA SUITE 2600	ASHINGTON		RADA, A	ALEX P
CHICAGO, IL	60606			
			ART UNIT	PAPER NUMBER
			3714	of "
			DATE MAILED: 06/05/2003	8

Please find below and/or attached an Office communication concerning this application or proceeding.

PTO-90C (Rev. 07-01)

Office Action Summary

U.S. Patent and Trademark Office

PTO-326 (Rev. 04-01)

Part of Paper No. 8

Art Unit: 3714

Page 2

DETAILED ACTION

Response to Amendment

In response to the amendment filed March 17, 2003 in which the applicant provides corrections to the disclosure, cancels claims 1-21 and 35-36, claims 22-34 withdrawn, adds new claims 37-62, and claims 37-62 are pending in this office action.

Claim Rejections - 35 USC § 102

1. The following is a quotation of the appropriate paragraphs of 35 U.S.C. 102 that form the basis for the rejections under this section made in this Office action:

A person shall be entitled to a patent unless -

(e) the invention was described in a patent granted on an application for patent by another filed in the United States before the invention thereof by the applicant for patent, or on an international application by another who has fulfilled the requirements of paragraphs (1), (2), and (4) of section 371(c) of this title before the invention thereof by the applicant for patent.

The changes made to 35 U.S.C. 102(e) by the American Inventors Protection Act of 1999 (AIPA) and the Intellectual Property and High Technology Technical Amendments Act of 2002 do not apply when the reference is a U.S. patent resulting directly or indirectly from an international application filed before November 29, 2000. Therefore, the prior art date of the reference is determined under 35 U.S.C. 102(e) prior to the amendment by the AIPA (pre-AIPA 35 U.S.C. 102(e)).

- 2. Claims 37 and 38 are rejected under 35 U.S.C. 102(e) as being anticipated by Roseman '984.
- Roseman discloses accessing via a remote terminal on a global computer network
 (internet) connected to the remote terminal, providing personal identification information to the

Art Unit: 3714

gaming site, selecting a game of chance for remote play, placing a wager for playing the selected game, and receiving randomly-generated text or graphical outcome data at the remote terminal for the selected game and the outcome data being relayed to the gaming site as recited in claims 37 and 38.

- 4. Claims 39-46, 48, 50-56, 58-60, and 62 are rejected under 35 U.S.C. 102(e) as being anticipated by Wiltshire `602.
- 5. Wiltshire discloses a communication link between the remote terminal and a gaming site on a global computer network (internet), the gaming site in communication with a gaming server for outcome data from gaming machines located at a gaming establishment, selecting a gaming machine, making a wager to play the selected gaming machine, receiving outcome data including game outcome at the remote terminal resulting from play of the gaming machine, generating a payout, a microprocessor, and the memory connected to the microprocessor as recited in claims 39, 52, and 62; the outcome data having information identifying the value of the payout and simulate a display of the game outcome at the remote location as recited in claims 40 and 59; the outcome data to simulate a display of the game outcome on the remote terminal as recited in claim 41; the selected gaming machine is a slot machine wherein the outcome data includes reel position as recited in claims 42, 48, 53, and 60; the selected gaming machine is a video poker machine including a display for displaying a poker hand as recited in claims 43 and 58; the receiving outcome data includes receiving outcome data from a plurality of gaming machine form remote play as recited in claim 43; the outcome data includes receiving outcome data from a plurality of gaming machines for remote play as recited in claim 44; the outcome data includes a gaming machine identifier and gaming machine type as recited in claim 45-46 and 55-56; the

Page 3

Art Unit: 3714

Page 4

game outcome results from the server initiating game play on the selected gaming machine as recited in claim 50; the outcome results from the manual game play on the selected gaming machine as recited in claim 51; receiving information includes receiving information selecting at least two plurality of local gaming machines for remote play as recited in claim 54 (see whole document).

Claim Rejections - 35 USC § 103

- 6. The following is a quotation of 35 U.S.C. 103(a) which forms the basis for all obviousness rejections set forth in this Office action:
 - (a) A patent may not be obtained though the invention is not identically disclosed or described as set forth in section 102 of this title, if the differences between the subject matter sought to be patented and the prior art are such that the subject matter as a whole would have been obvious at the time the invention was made to a person having ordinary skill in the art to which said subject matter pertains. Patentability shall not be negatived by the manner in which the invention was made.
- 7. Claims 47, 49, 57, and 61 is rejected under 35 U.S.C. 103(a) as being unpatentable over Wiltshire `602 in view of Walker `437.
- 8. Wiltshire discloses the claimed invention as discussed above except for the outcome data including receiving player preferences as recited in claims 47 and 57; a player identifier and transmitting the player identifier for identification of the player as recited in claims 49 and 61.

Walker teaches player preference data. By having player preferences and player identifiers, one of ordinary skill in the art would determine which game player is playing a particular gaming machine. Therefore, it would have been obvious to one of ordinary skill in the art at the time of the applicant's invention was made to modify Wiltshire to include outcome data including receiving player preferences as taught by Walker '437. To do so would distinguish and determine which game player is playing a particular gaming machine.

Art Unit: 3714

Response to Arguments

9. Applicant's arguments with respect to claims 39-62 have been considered but are moot in view of the new ground(s) of rejection.

Conclusion

10. Applicant's amendment necessitated the new ground(s) of rejection presented in this Office action. Accordingly, **THIS ACTION IS MADE FINAL**. See MPEP § 706.07(a). Applicant is reminded of the extension of time policy as set forth in 37 CFR 1.136(a).

A shortened statutory period for reply to this final action is set to expire THREE MONTHS from the mailing date of this action. In the event a first reply is filed within TWO MONTHS of the mailing date of this final action and the advisory action is not mailed until after the end of the THREE-MONTH shortened statutory period, then the shortened statutory period will expire on the date the advisory action is mailed, and any extension fee pursuant to 37 CFR 1.136(a) will be calculated from the mailing date of the advisory action. In no event, however, will the statutory period for reply expire later than SIX MONTHS from the date of this final action.

11. The prior art made of record and not relied upon is considered pertinent to applicant's disclosure.

Spaur '920, Xidos '149, and Karmarkar '709 all disclose different types of Internet gaming.

S. THOMAS HUGHES
SUPERVISORY PATENT EXAMINER
TECHNOLOGY CENTER 3700

Page 5

Art Unit: 3714

Page 6

Any inquiry concerning this communication or earlier communications from the examiner should be directed to Alex P. Rada whose telephone number is 703-308-7135. The examiner can normally be reached on Monday - Friday, 08:00-16:00.

If attempts to reach the examiner by telephone are unsuccessful, the examiner's supervisor, Tom Hughes can be reached on 703-308-1806. The fax phone numbers for the organization where this application or proceeding is assigned are 703-872-9302 for regular communications and 703-872-9303 for After Final communications.

Any inquiry of a general nature or relating to the status of this application or proceeding should be directed to the receptionist whose telephone number is 703-308-1148.

Anz apr

May 28, 2003

Notice of References Cited	Application/Control No. O9/688,501 Applicant(s)/Patent Un Reexamination JOSHI, SHRIDHAR F		
Notice of References Offer	Examiner	Art Unit	Page 1 of 1
	Alex P. Rada	3714	

U.S. PATENT DOCUMENTS

*		Document Number Country Code-Number-Kind Code	Date MM-YYYY	Name	Classification
*	Α	US-6,361,437	03-2002	Walker et al.	463/23
*	В	US-6,409,602	06-2002	Wiltshire et al.	463/42
	С	US-6,196,920	03-2001	Spaur et al.	463/42
	D	US-5,851,149	12-1998	Xidos et al.	463/42
	Ε	US-6,508,709	01-2003	Karmarkar, Jayant S.	463/42
	F	US-			
	G	US-			
	н	US-			
	ŀ	US-			
	J	US-			
	κ	US-		·	
	L	US-			
-	М	US-			

FOREIGN PATENT DOCUMENTS

*		Document Number Country Code-Number-Kind Code	Date MM-YYYY	Country	Name	Classification
	N					
	0					
	Р					
	α					
	R					
	s					
	T					

NON-PATENT DOCUMENTS

*		Include as applicable: Author, Title Date, Publisher, Edition or Volume, Pertinent Pages)
	υ	
	>	
	W	
	x	

*A copy of this reference is not being furnished with this Office action. (See MPEP § 707.05(a).) Dates in MM-YYYY format are publication dates. Classifications may be US or foreign.

U.S. Patent and Trademark Office PTO-892 (Rev. 01-2001)

Notice of References Cited

Part of Paper No. 8





BOX AF RESPONSE UNDER 37 C.F.R. § 1.116 **EXPEDITED PROCEDURE EXAMINING GROUP 3714**

IN THE UNITED STATES PATENT AND TRADEMARK OFFICE

Application No.

09/688,501

Applicant

Shridhar P. Joshi

Filed

October 16, 2000

Title

Method Of Transferring Gaming Data On RECEIVED

A Global Computer Network

SEP 1 0 2003

TC/A.U. Examiner 3714

Alex P. Rada

TECHNOLOGY CENTER R3700

Docket No.

47079-00077

Customer No.

30223

CERTIFICATE OF MAILING

I hereby certify that this correspondence is being deposited with the United States Postal Service as first class mail, postage prepaid, in an envelope addressed to the Commissioner for Patents, Mail Stop AF, P.O. Box 1450, Alexandria, VA 22313-1450, on September 4, 2003.

Commissioner for Patents Mail Stop AF P.O. Box 1450

Alexandria, VA 22313-1450

ant & Lewmaker Signature: \angle

Janet L. Newmaker

AMENDMENT AFTER FINAL

Dear Sir:

This is in response to the Office Action dated June 5, 2003. The shortened statutory period for response is three months from the mailing date, i.e., by September 5, 2003, and this response is being submitted within that time period. Please enter the following claim amendments and remarks into the record for this application.

Amendments to the claims are reflected in the listing of claims that begins on page 2 of this paper.

Remarks/Arguments begin on page 12 of this paper.

Page 1 of 16







BOX AF RESPONSE UNDER 37 C.F.R. § 1.116 EXPEDITED PROCEDURE EXAMINING GROUP 3714

IN THE UNITED STATES PATENT AND TRADEMARK OFFICE

Application No.

09/688,501

Applicant

Shridhar P. Joshi

Filed Title October 16, 2000 Method Of Transferring Gaming Data On

A Global Computer Network

RECEIVED
SEP 1 0 2003
TECHNOLOGY CENTER R3700

TC/A.U.

3714

Examiner

Alex P. Rada

Docket No.

47079-00077

Customer No.

30223

CERTIFICATE OF MAILING

I hereby certify that this correspondence is being deposited with the United States Postal Service as first class mail, postage prepaid, in an envelope addressed to the Commissioner for Patents, Mail Stop AF, P.O. Box 1450, Alexandria, VA 22313-1450, on September 4, 2003.

Commissioner for Patents

Mail Stop AF P.O. Box 1450

Alexandria, VA 22313-1450

Signature: <u>Amet R. Vieumabon</u> Janet L. Newmaker

AMENDMENT TRANSMITTAL

Dear Sir:

Transmitted herewith is an "Amendment After Final" for this application.

The Applicant is other than a small entity.

The proceedings herein are for a patent application, and the provisions of 37 C.F.R. § 1.136 apply.

The Applicant believes that no extension of time is required. This conditional petition is being made, however, to provide for the possibility that the Applicant has inadvertently overlooked the need for a petition for extension of time.

The fee for claims (37 C.F.R. § 1.16(b)-(d)) has been calculated as shown below.

	Claims Remaining	Highest No. Paid For	Extra	Small Entity	Large Entity
Total	26	36	0 x	\$ 9=\$	\$ 18 = \$ 0
Independent	5	8	0 x	\$ 42 = \$	\$ 84 = \$ 0
Multiple Dependent Claim Presented				\$ 140 = \$	\$ 280 = \$ 0
TOTAL ADDITIONAL FEE					\$ 0

There is no additional fee for claims.

The Commissioner is hereby authorized to charge any additional fees which may be required, or credit any overpayment, to Deposit Account No. 10-0447 (47079-00077). A duplicate copy of this Transmittal is enclosed for that purpose.

Respectfully submitted,

Date: September 4, 2003

Daniel J. Burnham Reg. No. 39,618

Jenkens & Gilchrist

225 West Washington Street, Suite 2600

Chicago, IL 60606-3418

(312) 425-3900

Attorney for Applicant

Listing of Claims:

This listing of claims will replace all prior versions and listing of claims in the application.

- 1-21. (Cancelled)
- 22. (Withdrawn) A method for transferring gaming data on a global computer network comprising:

receiving player identification information from outside of a gaming establishment; analyzing said player identification information;

requesting player input regarding a random event;

receiving and analyzing said input;

generating a random number within said gaming establishment;

interpreting said random number to determine a text or graphical outcome; and transmitting said outcome to a player through said global computer network.

- 23. (Withdrawn) The method of Claim 22, wherein said random event takes place in a microprocessor within a gaming machine located within said gaming establishment.
- 24. (Withdrawn) The method of Claim 22, wherein said random event takes place in a microprocessor within a gaming establishment server.

- 25. (Withdrawn) The method of Claim 22, wherein said global computer network is the Internet.
- 26. (Withdrawn) A method of receiving transferred data via a global computer network, comprising:

accessing a global computer network from outside a gaming establishment; inputting identification information into said global computer network;

gaining access to a server within said gaming establishment;

requesting the generation of a random number, said random number being generated from within said gaming establishment; and

receiving a text or graphical outcome of said random number generation via said global computer network.

- 27. (Withdrawn) The method of Claim 26, wherein said global computer network is the Internet.
- 28. (Withdrawn) The method of Claim 26, wherein said generation of said random number is accomplished at a gaming machine within said gaming establishment.
- 29. (Withdrawn) The method of Claim 26, wherein said generation of said random number is accomplished at a gaming establishment server.

Page 3 of 16

- 30. (Withdrawn) The method of Claim 26, wherein the step of receiving is accomplished via said global computer network.
- 31. (Withdrawn) The method of Claim 26, wherein the step of receiving is accomplished through the Internet.
- 32. (Withdrawn) An interactive site on a global computer network comprising:a page including one or more game choices to allow a player to participate in a remote random event;

data means to input data;
outcome means to receive text or graphical outcomes of a remote random event; and
notification means to notify said player of said outcomes.

- 33. (Withdrawn) The interactive web site of Claim 32, wherein said page is an Internet-based World Wide Web page.
- 34. (Withdrawn) The interactive web site of Claim 32, wherein said remote random event occurs in a slot machine.

35-36. (Cancelled)

Page 4 of 16

- 37. (Currently Amended) A remote gaming method comprising:
 - accessing, via a remote terminal, a gaming site on a global computer network connected to said remote terminal;
 - providing, via said remote terminal, personal identification information to said gaming site;
 - selecting, via said remote terminal, a game of chance on a gaming machine located at a gaming establishment for remote play, said remote terminal being located outside said gaming establishment;

placing, via said remote terminal, a wager for playing said selected game; and receiving randomly-generated text or graphical outcome data at said remote terminal for said selected game, said outcome data being generated by the a gaming server and a gaming machine at said gaming establishment and relayed to said gaming site.

38. (Currently Amended) A remote gaming method using a gaming server, a remote terminal, and a gaming site on a global computer network, said gaming server being located at a gaming establishment, said remote terminal being located outside said gaming establishment, said gaming site being provided on said global computer network, the method comprising:

receiving, at said gaming server, personal identification information, game selection information, and wager information from a player accessing said gaming site via said remote terminal, said remote terminal being connected to said global computer network;

C

randomly generating outcome data at one of said gaming server and a gaming machine communicatively coupled to said gaming server, said outcome data being generated for a game selected according to said game selection information, said gaming machine being located at said gaming establishment;

receiving said outcome data at said gaming server; and

transmitting said outcome data from said gaming server to said gaming site for display to said player on said remote terminal in text or graphical form.

39. (Previously Presented) A method for playing a gaming machine located inside a gaming establishment from a remote terminal located outside the gaming establishment comprising:

establishing a communication link between said remote terminal and a gaming site on a global computer network, said gaming site in communication with a gaming server for collecting outcome data from gaming machines located inside the gaming establishment;

selecting a gaming machine at said gaming establishment using said remote terminal; making a wager to play the selected gaming machine;

receiving outcome data, including game outcome, at said remote terminal resulting from a play of said gaming machine; and

generating a payout if said game outcome meets predetermined criteria.

Page 6 of 16

- 40. (Previously Presented) The method of claim 39 wherein said outcome data comprises information identifying the value of said payout; and further comprising the step of using said payout information to simulate a display of said game outcome at said remote location.
- 41. (Previously Presented) The method of claim 39 further comprising using said outcome data to simulate a display of said game outcome on said remote terminal.
- 42. (Previously Presented) The method of claim 39, wherein said selected gaming machine comprises a slot machine and wherein said game outcome data includes a reel position.
- 43. (Previously Presented) The method of claim 39 wherein said selected gaming machine comprises a video poker machine including a display for displaying a poker hand.
- 44. (Previously Presented) The method of claim 39 wherein said step of receiving outcome data includes receiving outcome data from a plurality of gaming machines for remote play.
- 45. (Previously Presented) The method of claim 44 wherein said step of receiving outcome data includes receiving a gaming machine identifier.
- 46. (Previously Presented) The method of claim 44 wherein said step of receiving outcome data includes receiving a gaming machine type.

Page 7 of 16

Application No. 09/688,501
Reply to final Office Action dated June 5, 2003

()

47. (Previously Presented) The method of claim 44 wherein said step of receiving outcome data includes receiving player preferences.

48. (Previously Presented) The method of claim 39 wherein said selected gaming machine comprises a slot machine and wherein said game outcome comprises information identifying a reel position of said gaming machine; and further comprising the step of using said outcome information to display said reel position on said remote terminal.

49. (Previously Presented) The method of claim 39 and further including the steps of receiving a player identifier; and transmitting said player identifier for identification of said player.

50. (Previously Presented) The method of claim 39 wherein said game outcome results from the server initiating game play on the selected gaming machine.

51. (Previously Presented) The method of claim 39 wherein said game outcome results from the manual game play on the selected gaming machine.

52. (Previously Presented) A remote computer for the remote play of a local gaming machine located within a gaming establishment and connected to a gaming server, the remote computer being located outside said gaming establishment, said remote computer connected to a gaming site through a global computing network served by said gaming server, said remote computer comprising:

a microprocessor;

C

memory connected to said microprocessor and including instructions for controlling said microprocessor; and

said microprocessor being operative with said instructions in said memory to:

receive information identifying a plurality of local gaming machines located within said gaming establishment from a gaming server;

transmit data selecting of at least one said plurality of local gaming machines for remote play;

receive a text or graphical outcome resulting from a local play of each said selected local gaming machine; and

generate a payout if said outcome meets predetermined criteria.

53. (Previously Presented) The remote computer of claim 52 wherein said selected gaming machine comprises a slot machine and wherein said outcome includes a reel position.

Page 9 of 16

Application No. 09/688,501
Reply to final Office Action dated June 5, 2003

54. (Previously Presented) The remote computer of claim 52 wherein said operation of receiving information includes receiving information selecting at least two of said plurality of local gaming machines for remote play.

55. (Previously Presented) The remote computer of claim 52 wherein said operation of receiving information includes receiving a gaming machine identifier.

56. (Previously Presented) The remote computer of claim 52 wherein said operation of receiving information includes receiving a gaming machine type.

57. (Previously Presented) The remote computer of claim 52 wherein said operation of receiving information includes receiving player preferences.

- 58. (Previously Presented) The remote computer of claim 52 wherein said selected gaming machine comprises a video poker machine including a display for displaying a poker hand.
- 59. (Previously Presented) The remote computer of claim 52 wherein said outcome comprises data identifying the value of said payout; and further comprising the operation of using said payout data to simulate a display of said outcome at said remote location.

Page 10 of 16

- 60. (Previously Presented) The remote computer of claim 52 wherein said outcome comprises information identifying a reel position of said selected gaming machine; and further comprising the operation of using said outcome data to display said reel position at said remote location.
- 61. (Previously Presented) The remote computer of claim 52 further including the operations of: receiving a player identifier; and transmitting said player identifier for identification of said player.
- 62. (Previously Presented) A remote computer located outside a gaming establishment, said gaming establishment having a plurality of gaming machines linked by a gaming server, said remote computer connected to a gaming site through a global computing network served by said gaming server comprising:
 - means for receiving information identifying a plurality of local gaming machines each engaged in play within said gaming establishment;
 - means for transmitting data from selecting at least one of said plurality of local gaming machines for information transfer;
 - means for receiving a text or graphical outcome resulting from a play of said selected local gaming machines; and
 - means for generating a payout if said outcome meets predetermined criteria.

REMARKS

Claims 37-62 are pending in this application. Claims 1-21, 35 and 36 were previously cancelled. Claims 22-34 were previously withdrawn. Claims 39-62 were previously added. Claims 37 and 38 are currently amended.

Claim Rejections Over Roseman - 35 U.S.C. § 102

Claims 37 and 38 were rejected under 35 U.S.C. § 102 (e) as being anticipated by U.S. Patent No. 6,012,984 to Roseman ("Roseman"). The Office Action alleges that Roseman discloses the invention. The Applicant respectfully disagrees on the basis that significant claim features and limitations are missing from Roseman.

The present invention can be distinguished from Roseman by the fact that claims 37 and 38 utilize *a gaming machine* to provide random game outcomes to a gaming server. Claim 37 states ". . . said outcome data being generated by the gaming machine at said gaming establishment . . ." Claim 38 states ". . . generating outcome data at a gaming machine communicatively coupled to said gaming server . . ."

Roseman, in contrast, does not use a gaming machine, only a gaming server, to determine the random game outcome. Roseman states that "... the game server can be an extensible game engine for allowing the game server to service a plurality of different types of games, such as bingo, ... as well as provide a plurality of different difficulty levels, themes or other variations in a particular game." (Roseman, column 3, lines 21-26.) Roseman further states that "FIG. 1 depicts a system 10 that comprises a computer network system for providing large arena gaming." (Roseman, column 4, lines 21-22.) By inspection, Roseman's FIG. 1 depicts that the

Page 12 of 16

described large arena gaming system has no gaming machine. Roseman is silent with respect to using a gaming machine to determine game outcomes.

Consequently, Roseman is missing a fundamental limitation included in independent claims 37 and 38, i.e., a gaming machine to determine game outcomes.

Claim Rejections Over Wiltshire - 35 U.S.C. § 102

Claims 39-46, 48, 50-56, 58-60 and 62 were rejected under 35 U.S.C. § 102 (e) as being anticipated by U.S. Patent No. 6,409,602 to Wiltshire ("Wiltshire").

The cited claims can be distinguished from Wiltshire since the claims require *a gaming machine* to provide a random game outcome to the gaming server. Independent claims 39, 52 and 62 (and all their dependent claims 40-46, 48, 50, 51, 53-56 and 58-60) use a gaming machine to determine a random game outcome. Independent claim 39 requires "... a gaming server for collecting outcome data from gaming machines located inside the gaming establishment ..." Independent claim 52 requires receiving "... a text or graphical outcome resulting from a local play of each said selected local gaming machine ..." Dependent claim 62 requires "... means for receiving a text or graphical outcome resulting from a play of said selected local gaming machines..."

In contrast, Wiltshire does not use a gaming machine to determine game outcomes. Wiltshire states that "... the gaming programs and the associated gaming display generation programs are executed entirely on the server/host computer, with only input wagering and output screen display related operations being executed on the client/terminal computers ..." (Wiltshire, column 2, lines 45-49.) Wiltshire further states that "[a] computer gaming system 100, in accordance to one embodiment of the invention, is shown in FIG. 1A." (Wiltshire,

Page 13 of 16

column 3, lines 61-62.) Inspection of Wiltshire's FIG. 1A shows no gaming machine. Wiltshire is silent with respect to using a gaming machine to determine game outcomes.

Consequently, Wiltshire is missing a fundamental limitation included in independent claims 39, 52 and 62 (and all their associated dependent claims), i.e., a gaming machine to determine game outcomes.

Claim Rejections Over Wiltshire In View Of Walker - 35 U.S.C. § 103

Claims 47, 49, 57 and 61 were rejected under 35 U.S.C. § 103 (a) as being unpatentable over Wiltshire in view of U.S. Patent No. 6,361,437 to Walker ("Walker"). The Office Action alleges that Wiltshire discloses the claimed invention except for ". . . the outcome data including receiving player preferences as recited in claims 47 and 57; a player identifier and transmitting the player identifier for identification of the player as recited in claims 49 and 61." The Applicant believes, for the following reasons, that the present invention is novel and nonobvious over Wiltshire in view of Walker.

The Proposed Modification Cannot Change The Principle Of Operation Of The Reference

Wiltshire's principle objective is to "drastically reduce the cost of gaming stations." (Wiltshire, Abstract.) Wiltshire emphasizes the point in the summary of the invention stating, "[t]he present invention provides a computer gaming system and method of operation thereof that both drastically reduces the cost and substantially increases the tamper resistance of individual gaming stations." (Wiltshire, column 2, lines 22-25.)

To accomplish this objective, Wiltshire's operating principle is for the gaming programs to be "executed entirely on the server/host computer." (Wiltshire, Abstract.) Wiltshire further states that "[t]his functionality is implemented by executing various gaming and related game

Page 14 of 16

management programs exclusively on a server/host computer . . ." (Wiltshire, column 2, lines 35-37.) Wiltshire summarizes, stating, "[s]ince the gaming programs and the associated gaming display generation programs are executed entirely on the server/host computer . . . the cost of the hardware and software required for each client/terminal computer is greatly reduced." (Wiltshire, column 2, lines 45-51.)

Any suggestion to modify Wiltshire's central server/host computer with the addition of gaming machines to determine game outcome completely changes Wiltshire's principle of operation. Such a suggestion destroys Wiltshire's operating principle of centralizing the execution of game programs on a single central computer. The proposed modification of adding gaming machines increases the cost of the gaming system. This is directly counter to Wiltshire's expressed desire to reduce costs with one centralized central computer. In addition, adding gaming machines increases the potential for tampering with the gaming machines themselves. This, too, is directly counter to Wiltshire's expressed desire to increase security with one centralized central computer. In fact, Wiltshire's entire design principle centers on the elimination of gaming machines. Consequently, this proposed modification changes Wiltshire's principle of operation by executing gaming programs on a gaming machine rather than on the central server/host computer as taught by Wiltshire.

The Wiltshire Reference Teaches Away

Not only does the proposed modification change the principle of operation of the Wiltshire reference, it also teaches away from Wiltshire. Wiltshire teaches executing the gaming programs on a central host/server computer to reduce costs and to increase security. To accomplish these objectives, Wiltshire requires that ". . . the gaming programs are executed

Page 15 of 16

Application No. 09/688,501 Reply to final Office Action dated June 5, 2003

entirely on a server/host computer . . ." (Wiltshire, Abstract.) The suggested modification

requires the addition of gaming machines in communication with a central computer to

determine game outcomes. This teaches away from Wiltshire's express objective of eliminating

gaming machines to decrease system costs and increase system security. Consequently,

Wiltshire's invention teaches away from the use of gaming machines to execute and determine

game outcomes.

Conclusion

For all the reasons listed and described above, the Applicant believes that the claims are

novel and nonobvious over the prior art. The Applicant further believes the claims are in

condition for allowance, and action towards that end is earnestly solicited.

If any matters may be resolved or clarified through a telephone interview, the Examiner is

respectfully requested to contact the Applicant's undersigned attorney at the number shown.

Respectfully submitted,

Date: August 28, 2003

Michael L. White

Reg. No. 39,421

(773) 961-1267

Attorney for Applicant





UNITED STATES PATENT AND TRADEMARK OFFICE

UNITED STATES DEPARTMENT OF COMMERCE United States Patent and Trademark Office Address: COMMISSIONER FOR PATENTS FO. Esc. 1459 Accarding Vignia 22313-1450 www.uspto.gov

APPLICATION NO.	F	FILING DATE	FIRST NAMED INVENTOR	ATTORNEY DOCKET NO.	CONFIRMATION NO.
09/688,501		10/16/2000	Shridhar P. Joshi	47079-00077	3225
30223	7590	09/23/2003			
		HRIST, P.C.		EXAMI	NER
225 WEST SUITE 2600		GION		RADA, A	LEX P
CHICAGO,	IL 6060	6		ART UNIT	PAPER NUMBER
				3714	
				DATE MAILED: 09/23/2003	10

Please find below and/or attached an Office communication concerning this application or proceeding.

	Application No.	Applicant(s)	
Advisory Action	09/688,501	JOSHI, SHRIDHAR	P.
navious navious	Examiner	Art Unit	
	Alex P. Rada	3714	
The MAILING DATE of this communication appe	ears on the cover sheet with the c	correspondence add	ress
THE REPLY FILED 08 September 2003 FAILS TO PLA Therefore, further action by the applicant is required to a final rejection under 37 CFR 1.113 may only be either: (condition for allowance; (2) a timely filed Notice of Appe Examination (RCE) in compliance with 37 CFR 1.114.	ivoid abandonment of this applic 1) a timely filed amendment whi	cation. A proper report of the contract of the	ply to a cation in
PERIOD FOR RE	EPLY [check either a) or b)]		
a) \square The period for reply expires 3 months from the mailing date of	f the final rejection.		
b) The period for reply expires on: (1) the mailing date of this Advevent, however, will the statutory period for reply expire later the ONLY CHECK THIS BOX WHEN THE FIRST REPLY WAS 706.07(f).	an SIX MONTHS from the mailing date o	f the final rejection.	
Extensions of time may be obtained under 37 CFR 1.136(a). The dathave been filed is the date for purposes of determining the period of extensions of the shortened (b) above, if checked. Any reply received by the Office later than three meaning patent term adjustment. See 37 CFR 1.704(b).	sion and the corresponding amount of the d statutory period for reply originally set in	fee. The appropriate ex the final Office action; or	tension fee under (2) as set forth in
1. A Notice of Appeal was filed on Appellant 37 CFR 1.192(a), or any extension thereof (37 CF			
2. The proposed amendment(s) will not be entered by	ecause:		
(a) X they raise new issues that would require furth	er consideration and/or search ((see NOTE below);	
(b) they raise the issue of new matter (see Note	below);		
(c) they are not deemed to place the application issues for appeal; and/or	in better form for appeal by mat	terially reducing or	simplifying the
(d) 🛛 they present additional claims without cance	ling a corresponding number of	finally rejected clair	ms.
NOTE: See Continuation Sheet.			
3. Applicant's reply has overcome the following rejection	ction(s):		
 Newly proposed or amended claim(s) would canceling the non-allowable claim(s). 	be allowable if submitted in a s	separate, timely file	d amendment
5. ☐ The a) ☐ affidavit, b) ☐ exhibit, or c) ☐ request for application in condition for allowance because:		sidered but does No	OT place the
6. The affidavit or exhibit will NOT be considered be raised by the Examiner in the final rejection.	cause it is not directed SOLELY	to issues which we	ere newly
7. For purposes of Appeal, the proposed amendment explanation of how the new or amended claims we			and an
The status of the claim(s) is (or will be) as follows	:		
Claim(s) allowed:			
Claim(s) objected to:			
Claim(s) rejected: 37-62			
Claim(s) withdrawn from consideration:			

SUPERVISORY PATENT EXAMINER **TECHNOLOGY CENTER 3700** U.S. Patent and Trademark Office PTOL-303 (Rev. 04-01)

Advisory Action

8. \square The proposed drawing correction filed on ____ is a) \square approved or b) \square disapproved by the Examiner.

9. Note the attached Information Disclosure Statement(s)(PTO-1449) Paper No(s)

10. Other: ____

Part of Paper No. 10

Continuation of 2. NOTE: The proposed changes of "said outcome data being generated by a gaming server and a gaming machine at said gaming establishment" to "said oucome data being generated by the gaming machine at said gaming establishment" raises new issues and would require futher searching and consideration.

OIPE COM 21 7000 PE

10-29-03

PTO/SB/30 (08-00) KS T

Approved for use through 10/31/02. OMB 0651-0031
U.S. Patent and Trademark Office: U.S. DEPARTMENT OF COMMERCE
ork Reduction Act of 1995, no persons are required to respond to a collection of information unless it displays a valid OMB control number.

WE TBACE ...

REQUEST

FOR

CONTINUED EXAMINATION (RCE) TRANSMITTAL

Subsection (b) of 35 U.S.C. § 132, effective on May 29, 2000, provides for continued examination of a utility or plant application filed on or after June 8, 1995.

See The American Inventors Protection Act of 1999 (AIPA).

Application Number	09/688,501	(
Filing Date	October 16, 2000	
First Named Inventor	Shridar P. Joshi	
Group Art Unit	3714	
Examiner Name	Alex P. Rada	
Attorney Docket Number	47079-00077	

This is a request for Continued Examination (RCE) under 37 C.F.R. § 1.114 of the above-identified application.

NOTE: 37 C.F.R. § 1.114 is effective on May 29, 2000. If the above identified application was filed prior to May 29, 2000, applicant may wish to consider filing a continued prosecution application (CPA) under 37 C.F.R. § 1.53 (d) (PTO/SB/29) instead of a RCE to be eligible for the patent term adjustment provisions of the AIPA. See Changes to Application Examination and Provisional Application Practice, Final Rule, 65 Fed. Reg. 50092 (Aug. 16, 2000); Interim Rule, 65 Fed. Reg. 14865 (Mar. 20, 2000), 1233 Off. Gaz. Pat. Office 47 (Apr. 11, 2000), which established RCE practice.

1. Subr	mission required under 37 C.F.R. §					
a. Previously submitted i. Consider the amendment(s)/reply under 37 C.F.R. § 1.116 previously filed on September 4, 2003 (Any unentered amendment(s) referred to above will be entered). ii. Consider the arguments in the Appeal Brief or Reply Brief previously filed on RECEIVED b. Enclosed i. Amendment/Reply ii. Affidavit(s)/Declaration(s) iii. Information Disclosure Statement (IDS) iv. Other Petition For Extension Of Time				/ED		
2. Misc	ellaneous					
a	a. Suspension of action on the above-identified application is requested under 37 C.F.R. § 1.103(c) for a period of					
Mana	SIGNATURE OF APPLICANT, ATTORNEY					
Name Signature	(Print/Type) Daniel J. Burrham	Registra Date	October 27, 2003	39,618		
CEXTIFICATE OF MAILING OR TRANSMISSION						
service (Exp	I hereby certify that this correspondence is being deposited with the United States Postal Service "EXPRESS MAIL POST OFFICE TO ADDRESSEE" service (Express Mail No. EL 831842246 US) under 37 C.F.R. 1.10 on the date indicated below and is addressed to: Commissioner For Patents, Mail Stop RCE, P.O. Box 1450, Alexandria, VA 22313-1450.					
Name	(Print/Type) Janet L. Newmaker					
Signature	Janet L. Generater	Date	October 27, 2003			
urden Hour	Statement: This form is estimated to take 0.2 hours to complete. Time will vary d	lepending upon	the needs of the individual ca	ase. Any comments on the		

Burden Hour Statement: This form is estimated to take 0.2 hours to complete. Time will vary depending upon the needs of the individual case. Any comments on the amount of time you are required to complete this form should be sent to the Chief Information Officer, U.S. Patent and Trademark Office, Washington, DC 20231. DO NOT SEND FEES OR COMPLETED FORMS TO THIS ADDRESS. SEND Fees and Completed Forms to the following address: Commissioner for Patents, Box RCE, Washington, DC 20231.

O O	Under the Paperwork Reduction Act of 1995, no per	sons are required to respon	U.S. Patent and Trademark Offi	PTO/SB/29 (10-05) use through 10/31/2002. OMB 0651-0031 ce: U.S. DEPARTMENT OF COMMERCE ss it displays a valid OMB control number.
PARTER	タ 鬼訳が FOR EXTENSION OF	TIME UNDER	37 CFR 1.136(a)	Docket Number (Optional) 47079-00077
	2004-	In re Application of	Shridhar P. Joshi	
		Application Number	09/688,501	Filed 10/16/00
		For Method Of	Fransferring Gaming Data On	A Global Computer Network
		Group Art Unit 3	714	Examiner Alex P. Rada
	This is a request under the provisions of 3 reply in the above identified application.	7 CFR 1.136(a) to e	tend the period for filing	а
	The requested extension and appropriate r (check time period desired):	non-small-entity fee	are as follows	
	One month (37 CFR 1.17(a)	(1))		\$
	∑ Two months (37 CFR 1.17(a))	1)(2))		\$420.00
	Three months (37 CFR 1.17	(a)(3))		\$
	Four months (37 CFR 1.17(a	a)(4))		\$
	Five months (37 CFR 1.17(a	1)(5))		\$
	Applicant claims small entity status. above is reduced by one-half, and the			nt shown
	A check in the amount of the fee is	enclosed.		
	Payment by credit card. Form PTO	-2038 is attached.		
	The Commissioner has already been application to a Deposit Account.		_	RECEI 3 1 2003
	The Commissioner is hereby author or credit any overpayment, to Depos have enclosed a duplicate copy of the lam the applicant/inventor	ized to charge any fo sit Account Number nis sheet.	ees which may be require 10-0447/ <u>47079-00077</u> . †	ed, UCT 3 1 2003 ECHNOLOGY CEN
	I am the applicant/inventor			OTIAL TITLE
	assignee of record of the er Statement under 37 CF		7 CFR 3.71. ed. (Form PTO/SB/96).	
	attorney or agent of record.			
	attorney or agent under 37 Registration numb	CFR 1.34(a). er if acting under 37	CFR 1.34(a)	
	WARNING: Information on this for included on this form. Provide cred			
	October 27, 2003		your	12/2
10/30/200	Date 3 Babrahai 00000055 09688501		figr	nature
02 FC:125	2 420.00 GP		Daniel .	J. Burnham
				ed or printed name
	NOTE: Signatures of all of the inventors or assignees of more than one signature is required, see below.	of record of the entire inte	rest or their representative(s) a	re required. Submit multiple forms if

Total of 1 form is submitted.

Burden Hour Statement: This form is estimated to take 0.1 hours to complete. Time will vary depending upon the needs of the individual case. Any comments on the amount of time you are required to complete this form should be sent to the Chief Information Officer, U.S. Patent and Trademark Office, Washington, DC 20231. DO NOT SEND FEES OR COMPLETED FORMS TO THIS ADDRESS. SEND TO: Commissioner for Patents, Washington, DC 20231.

CHICAGO 269236v1 47079-00077







on &

United States Patent and Trademark Office

UNITED STATES DEPARTMENT OF COMMERCE United States Patent and Trademark Office Address: COMMISSIONER FOR PATENTS P.O. Box, 1459 Alexandria, Virginia 22313-1450 www.uspto.gov

APPLICATION NO.	FILING DATE	FIRST NAMED INVENTOR	ATTORNEY DOCKET NO.	CONFIRMATION NO.
09/688,501	10/16/2000	Shridhar P. Joshi	47079-00077	3225
30223	7590 12/17/2003		EXAM	INER
	GILCHRIST, P.C.		RADA,	ALEX P
225 WEST W	ASHINGTON			
SUITE 2600			ART UNIT	PAPER NUMBER
CHICAGO, II	L 60606		3714	
			DATE MAILED, 12/17/200	

DATE MAILED: 12/17/2003

13

Please find below and/or attached an Office communication concerning this application or proceeding.

PTO-90C (Rev. 10/03)

				4
,	Application No).	Applicant(s)	
_	09/688,501	J	IOSHI, SHRIDHA	R P.
Office Action Summary	Examiner	-	Art Unit	
	Alex P. Rada	3	3714	
The MAILING DATE of this communication ap	ppears on the cove	er sheet with the cor	respondence ad	dress
Period for Reply A SHORTENED STATUTORY PERIOD FOR REP THE MAILING DATE OF THIS COMMUNICATION - Extensions of time may be available under the provisions of 37 CFR 1 after SIX (6) MONTHS from the mailing date of this communication. - If the period for reply specified above is less than thirty (30) days, a re - If NO period for reply is specified above, the maximum statutory period - Failure to reply within the set or extended period for reply will, by statu - Any reply received by the Office later than three months after the maili earmed patent term adjustment. See 37 CFR 1.704(b). Status	I. 1.136(a). In no event, howeply within the statutory mand will expirate will expirate, cause the application ling date of this communication.	vever, may a reply be timely inimum of thirty (30) days w a SIX (6) MONTHS from the to become ABANDONED (rilled rill be considered timet mailing date of this co (35 U.S.C. § 133).	
1) Responsive to communication(s) filed on 27				
2a) ☐ This action is FINAL . 2b) ☑ Thi	is action is non-fin	al.		
3) Since this application is in condition for allow closed in accordance with the practice under				e merits is
Disposition of Claims				
4) Claim(s) 39-62 is/are pending in the applicati	ion.			
4a) Of the above claim(s) is/are withdr	rawn from conside	eration.		
5) Claim(s) is/are allowed.				
6)⊠ Claim(s) <u>39-62</u> is/are rejected.				
7) Claim(s) is/are objected to.				
8) Claim(s) are subject to restriction and	vor election requir	ement.		
Application Papers				
9) The specification is objected to by the Examir				
10) ☐ The drawing(s) filed on is/are: a) ☐ ac				
Applicant may not request that any objection to th	•	•	* *	ED 4 404(4)
Replacement drawing sheet(s) including the corre	•			• •
11) The oath or declaration is objected to by the I	Examiner. Note ti	le attached Office A	ction of form P	10-152.
Priority under 35 U.S.C. §§ 119 and 120 12) Acknowledgment is made of a claim for forei		25.11.0.0.0.140(-)	(d) (6)	
a) All b) Some * c) None of: 1. Certified copies of the priority docume 2. Certified copies of the priority docume 3. Copies of the certified copies of the pri application from the International Bure * See the attached detailed Office action for a lis 13) Acknowledgment is made of a claim for domes since a specific reference was included in the f 37 CFR 1.78. a) The translation of the foreign language p 14) Acknowledgment is made of a claim for domes reference was included in the first sentence of	ents have been receints have been receintly documents leau (PCT Rule 17 st of the certified estic priority under first sentence of the provisional application priority under	ceived. ceived in Application have been received 2(a)). copies not received 35 U.S.C. § 119(e) he specification or in tion has been recei 35 U.S.C. §§ 120 a	n No in this National to a provisional an Application ved. nd/or 121 since	l application) Data Sheet. a specific
Attachment(s) 1) Notice of References Cited (PTO-892)	ΑιΓ	Interview Summary (P	TO-413) Paper No	(s)
2) Notice of References Cited (P10-692) 2) Notice of Draftsperson's Patent Drawing Review (PTO-948) 3) Information Disclosure Statement(s) (PTO-1449) Paper No(s)	5)	Notice of Informal Pate Other:		

U.S. Patent and Trademark Office PTOL-326 (Rev. 11-03)

Office Action Summary

Part of Paper No. 13

Art Unit: 3714

Page 2

DETAILED ACTION

Response to Amendment

In response to the Request for Continuing Examination (RCE) filed October 27, 2003 in which the applicant has amended claims 37 and 38, and claims 37-62 are pending in this office action.

Claim Rejections - 35 USC § 102

1. The following is a quotation of the appropriate paragraphs of 35 U.S.C. 102 that form the basis for the rejections under this section made in this Office action:

A person shall be entitled to a patent unless -

(e) the invention was described in a patent granted on an application for patent by another filed in the United States before the invention thereof by the applicant for patent, or on an international application by another who has fulfilled the requirements of paragraphs (1), (2), and (4) of section 371(c) of this title before the invention thereof by the applicant for patent.

The changes made to 35 U.S.C. 102(e) by the American Inventors Protection Act of 1999 (AIPA) and the Intellectual Property and High Technology Technical Amendments Act of 2002 do not apply when the reference is a U.S. patent resulting directly or indirectly from an international application filed before November 29, 2000. Therefore, the prior art date of the reference is determined under 35 U.S.C. 102(e) prior to the amendment by the AIPA (pre-AIPA 35 U.S.C. 102(e)).

- 2. Claims 37 and 38 are rejected under 35 U.S.C. 102(e) as being anticipated by Roseman '984.
- 3. Roseman discloses accessing via a remote terminal, a game site on a global computer network (internet) connected to the remote terminal, providing personal identification

Art Unit: 3714

Page 3

information to the gaming site, selecting a game of chance for remote play, placing a wager for playing the selected game, and receiving randomly-generated text or graphical outcome data at the remote terminal for the selected game (game server), in which the examiner interprets the selected game to be the game server being a game machine itself on a gaming site having a plurality of games, and the outcome data being generated by the gaming machine (gaming server) and relayed to the gaming site as recited in claims 37 and 38.

Claim Rejections - 35 USC § 103

- 4. The following is a quotation of 35 U.S.C. 103(a) which forms the basis for all obviousness rejections set forth in this Office action:
 - (a) A patent may not be obtained though the invention is not identically disclosed or described as set forth in section 102 of this title, if the differences between the subject matter sought to be patented and the prior art are such that the subject matter as a whole would have been obvious at the time the invention was made to a person having ordinary skill in the art to which said subject matter pertains. Patentability shall not be negatived by the manner in which the invention was made.
- 5. Claims 37-62 are rejected under 35 U.S.C. 103(a) as being unpatentable over Walker `016 in view of Wiltshire `602.
- 6. Walker discloses a communication link between the remote terminal and a gaming site, the gaming site in communication with a gaming server for outcome data from gaming machines located at a gaming establishment, selecting a gaming machine, making a wager to play the selected gaming machine, receiving outcome data including game outcome at the remote terminal resulting from play of the gaming machine (column 2, lines 51-65), generating a payout, a microprocessor, and the memory connected to the microprocessor as recited in claims 37-39, 52, and 62; the outcome data having information identifying the value of the payout and simulate

Art Unit: 3714

Page 4

a display of the game outcome at the remote location (column 5, lines 33-37) as recited in claims 40 and 59; the outcome data to simulate a display of the game outcome on the remote terminal (column 5, lines 33-37) as recited in claim 41; the selected gaming machine is a slot machine wherein the outcome data includes reel position (column 5, lines 33-37) as recited in claims 42, 48, 53, and 60; the selected gaming machine is a video poker machine including a display for displaying a poker hand (column 5, lines 33-37) as recited in claims 43 and 58; the receiving outcome data includes receiving outcome data from a plurality of gaming machine form remote play (column 6, lines 45-56) as recited in claim 44; the outcome data includes a gaming machine identifier and gaming machine type (figure 5 and column 6, lines 31-44) as recited in claim 45-46 and 55-56; the outcome data including receiving player preferences (column 6, lines 8-30) as recited in claims 47 and 57; a player identifier and transmitting the player identifier for identification of the player (column 6, lines 8-30) as recited in claims 49 and 61.

Walker does not expressly disclose the communication link between the remote terminal and a gaming site on a global computer network (Internet) and receiving text or graphical outcome data at the remote terminal for the selected game as recited in claims 37-39, 52, and 62; the game outcome results from the server initiating game play on the selected gaming machine as recited in claim 50; the outcome results from the manual game play on the selected gaming machine as recited in claim 51; receiving information includes receiving information selecting at least two plurality of local gaming machines for remote play as recited in claim 54.

Wiltshire teaches a communication link between the remote terminal and a gaming site on a global computer network (column 5, lines 31-44) and receiving text or graphical outcome data at the remote terminal from the selected game (column7, lines 7-45), the game outcome

Art Unit: 3714

Page 5

resulting from the server initiating game play on the selected gaming machine (column 8, lines 42-65), the outcome results from the manual game play on the selected gaming machine, and receiving information includes receiving information selecting at least two plurality of local gaming machines for remote play (column 8, lines 42-65). By having a communication link between the remote terminal and a gaming site on a global computer network (Internet) and receiving text or graphical outcome data at the remote terminal for the selected game, one of ordinary skill in the art would allow game players to participate in different casino type games from a secure and tamper proof computer gaming system.

Therefore, it would have been obvious to one of ordinary skill in the art at the time of the invention was made to modify Walker to include a communication link between the remote terminal and a gaming site on a global computer network and receiving text or graphical outcome data at the remote terminal for the selected game, the game outcome resulting from the server initiating game play on the selected gaming machine, the outcome results from the manual game play on the selected gaming machine, and receiving information includes receiving information selecting at least two plurality of local gaming machines for remote play as taught by Wiltshire. To do so would allow game players to participate in different casino type games from a secure and tamper proof computer gaming system

Conclusion

7. The prior art made of record and not relied upon is considered pertinent to applicant's disclosure.

Art Unit: 3714

Page 6

Falciglia '849, Soltesz '069, Robb '580, Schneier '557, and Paravia all discloses different types of gaming system played on a global computer network.

Any inquiry concerning this communication or earlier communications from the examiner should be directed to Alex P. Rada whose telephone number is 703-308-7135. The examiner can normally be reached on Monday - Friday, 08:00-16:00.

If attempts to reach the examiner by telephone are unsuccessful, the examiner's supervisor, Tom Hughes can be reached on 703-308-1806. The fax phone number for the organization where this application or proceeding is assigned is 703-872-9306.

Any inquiry of a general nature or relating to the status of this application or proceeding should be directed to the receptionist whose telephone number is 703-308-1148.

Apr Apr

SUPERVISORY PATENT EXAMINER
TECHNOLOGY CENTER 3700

Notice of References Cited	Application/Control No. O9/688,501 Applicant(s)/Pa Reexamination JOSHI, SHRID		
Notice of References Cited	Examiner	Art Unit	
	Alex P. Rada	3714	Page 1 of 1

U.S. PATENT DOCUMENTS

*		Document Number Country Code-Number-Kind Code	Date MM-YYYY	Name	Classification
*	Α	US-6,012,984	01-2000	Roseman, Stuart	463/42
*	В	US-6,409,602	06-2002	Wiltshire et al.	463/42
*	С	US-6,001,016	12-1999	Walker et al.	463/42
	D	US-6,508,710	01-2003	Paravia et al.	463/42
	Ε	US-6,264,557	07-2001	Schneier et al.	463/29
	F	US-5,830,069	11-1998	Soltesz et al.	463/42
	G	US-5,971,849	10-1999	Falciglia, Sal	463/16
	н	US-6,488,580	12-2002	Robb, Robert W.	463/23
	1	US-			
	J	US-			
	к	US-			
	L	US-			
	М	US-			

FOREIGN PATENT DOCUMENTS

*		Document Number Country Code-Number-Kind Code	Date MM-YYYY	Country	Name	Classification
	N					
	0					
	Ρ					
	σ					
	R					
	ø					
	Т					

NON-PATENT DOCUMENTS

*		Include as applicable: Author, Title Date, Publisher, Edition or Volume, Pertinent Pages)
	C	
	٧	
	8	
	x	

*A copy of this reference is not being furnished with this Office action. (See MPEP § 707.05(a).)

Dates in MM-YYYY format are publication dates. Classifications may be US or foreign.

U.S. Patent and Trademark Office PTO-892 (Rev. 01-2001)

Notice of References Cited

Part of Paper No. 13



IN THE UNITED STATES PATENT AND TRADEMARK OPFICE

Application No.

09/688,501

Applicants

Shridhar P. Joshi

Filed

October 16, 2000

Title

Method Of Transferring Gaming Data On A Global Computer

Network

TC/A.U.

3714

Examiner

Alex P. Rada

Docket No.

47079-00077

Customer No.

30223

CERTIFICATE OF MAILING

I hereby certify that this correspondence is being deposited with the United States Postal Service as first class mail, postage prepaid, in an envelope addressed to the Commissioner for Patents, P.O. Box 1450, Alexandria,

VA 22313-1450**/, o**n February 10, 2004.

Commissioner for Patents P.O. Box 1450

Alexandria, VA 22313-1450

Signature:

SECOND INFORMATION DISCLOSURE STATEMENT UNDER 37 C.F.R. §§ 1.97 AND 1.98

Dear Sir:

In compliance with the duty of disclosure under 37 C.F.R. § 1.56, it is respectfully requested that this Second Information Disclosure Statement be entered, and the references listed on enclosed Form PTO-1449 be considered by the Examiner and made of record. In accordance with 37 C.F.R. § 1.98(d), copies of the listed references are enclosed.

In accordance with 37 C.F.R. §§ 1.97(g) and (h), this Second Information Disclosure Statement is not to be construed as a representation that a search has been made, or an admission that the information disclosed is, or is considered to be, prior art with respect to the present application or material to patentability, as defined in 37 C.F.R. § 1.56.

CHICAGO 278139v1 47079-00077

In accordance with 37 C.F.R. § 1.97(e)(1), attorney for the Applicant hereby certifies that each item of information contained in this Second Information Disclosure Statement was cited in

a communication from a foreign patent office in a counterpart foreign application not more than

three months prior to the filing of this Second Information Disclosure Statement, as evidenced by

the enclosed Search Report published December 19, 2003, for European Application No. EP 01

40 2524.

ļ

This Second Information Disclosure Statement is being filed after the mailing date of the

first Office Action, but before the mailing date of either a final Office Action under 37 C.F.R. §

1.113 or a Notice of Allowance under 37 C.F.R. § 1.311. In view of the preceding certification,

no fee is believed to be due. Should any fee be deemed necessary (except payment of the issue

fee), however, the Commissioner is hereby authorized to charge any additional fees which may

be required, or credit any overpayment, to Deposit Account No. 10-0447 (47079-00077USPT).

A duplicate copy of this Statement is enclosed for that purpose.

Respectfully submitted,

Date: February 10, 2004

Sorinel Cimpoes Reg. No. 48,311

Jenkens & Gilchrist, P.C.

225 West Washington Street, Suite 2600

Chicago, Illinois 60606-3418

Attorneys for Applicant

(312) 425-8542

2

m PTO-1	449 (mod	lified)		Application No.:	09/688,501		
LIST OF ART CITED BY APPLICANT				Filing Date:	October 16, 2000		
				First Named Inventor:	Shridhar P. Joshi		
				Group Art Unit:	3714		
				Examiner:	Alex P. Rada		
Sheet I of I			Attorney Docket No.:	47079-00077USP	т		
			U.S. PA				
Examiner Initial	Ref.	Document Number	Date	Name	FC/MOTOGY CENTER	Sub- Class	Filing Date (if Application)
	A7				Aco CE	1/1/2	
				/	ECHINO 19	100°	
					or or	04	
					ENTER	O.,	
						100 OO	
			FOREIGN	PATENT DOCUMENTS	5		
Examiner Initial	Ref.	Document Number	Date	Country	Class	Sub- Class	Translation Yes/No
	B1	EP 0 843 272 A1	05/20/1998	Europe	G06F	19/00	N/A
	B2	EP 0 829 834 A2	03/18/1998	Europe	G07F	17/32	N/A
	В3						
	B4						,
	B5						
	B6						
	В7						
	В8	·					
		OTHER DOCU	MENTS (incl	uding author, title, date, p	ertinent pages, etc.)		
Examiner Initial	Ref.	Document Information					
				,			

DATE CONSIDERED

CHICAGO 278143v1 47079-00077

EXAMINER

^{*}Examiner: Initial if citations considered, whether or not citation is in conformation with MPEP 609; draw line through citation if not in conformance and not considered. Include copy of this form with next communication to Applicant.

Europäisches Patentamt

European Patent Office

Office européen des brevets



(11) EP 0 843 272 A1

(12)

EUROPEAN PATENT APPLICATION

published in accordance with Art. 158(3) EPC

(43) Date of publication: 20.05.1998 Bulletin 1998/21

(21) Application number: 95937249.1

(22) Date of filing: 10.11.1995

(51) Int. Cl.⁶: **G06F 19/00**// G06F161:00

(86) International application number: PCT/RU95/00241

(87) International publication number: WO 97/05557 (13.02.1997 Gazette 1997/08)

(84) Designated Contracting States:
AT BE CH DE DK ES FR GB GR IE IT LI LU MC NL
PT SE

(30) Priority: 27.07.1995 RU 95112888 27.07.1995 RU 95112823

(71) Applicant: Lvov, Denis Ernestovich St. Petersburg, 195067 (RU) (72) Inventor: Lvov, Denis Ernestovich St. Petersburg, 195067 (RU)

(74) Representative: Kador & Partner Cornellusstrasse 15 80469 München (DE)

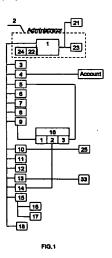
(54) ELECTRONIC GAME SYSTEM, A METHOD OF MANAGING AND REGULATING SAID SYSTEM

(57) The electronic gaming system (ESG) and the method of system control and adjustment relates to computerized gaming and service systems that implement a computerized programmable control and can be used in local and global networks to establish casinos.

The EGS consists of a central computer station (1) (CCS), peripheral computer stations (25) (PCS) with communications provided between them, a data transmission network (32) (DTN). The CCS consists of a players registration system (3), a game accounts managing system (4), an information tabulating, scoring and searching system (5), a system for recording gaming situations (6), a system for scoring players by the results of the game (7), a wagering and betting system (8), an executive gaming system (9), a data exchange system (10). The CCS also includes an electronic payments system (11), an information protection system (12), a secure communications system (13), a game selection system (14), a mailing system (15). The DTN provides interaction of PCSs with the CCS in an arbitrary combination of PCS types and comprises a communications station (20) and a data transmission network (32).

The method of control and adjustment of said system provides the following actions: a player is identified at his registration by a set of key attributes that are encoded and sent to the central computer station (CCS) where they are compared to the individual information of the protection system. The information is individually encoded and sent as a message to the administrator and the subjects of the system that are present. The

player selects a starting composition of his playing team, selects and indicates the selection criteria, after which the EGS is automatically adjusted. The player is connected to one or more games and is scored by each of them. If the set of key attributes does not coincide, a registration failure is logged in the electronic protocol. The number of registration attempts is limited, and, when exceeded, a warning of an EGS intrusion is generated, and the player's accounts are blocked.



Printed by Xerox (UK) Business Services 2.16.3/3.4

Description

FIELD OF THE INVENTION.

The invention relates to electronic games and service systems used in local and global networks for establishing casinos, in administrative and production systems, as well as in stock exchange systems and other communications and marketing systems requiring their parts to interact.

DESCRIPTION OF THE PRIOR ART

The patent "Multi-player type video game playing system" (EP, A1, 0387862, 19.09.90, A63F9/22) is known that describes a playing system consisting of a cylinder-shaped screen with several radially arranged projectors. Each of the projectors is directed at a specific section of the screen. Several player's operating sections are arranged radially toward the screen. The sections, however, can be locally arranged around only one processor and do not provide for connecting service companies to the system as its subjects.

Gaming sets of equipment for gaming centers are known (LP, B, 3-70993, 11.11.91 and JP, B, 3-70994, 11.11.91) that are designed for playing on several group-forming gaming machines with a possibility of settling game accounts for games with several players. They, however, do not permit establishing of a protected network that is not limited by distance and that provides for a possibility of serving several companies and/or players belonging to the system (possibility of money transactions included) at a diversity of the game basis for wagering, betting and other game events.

Electronic settlement of accounts via networks that provide communications with financial institutions is known, for instance, "Apparatus and method for providing credit for operating a gaming machine" (US, A, 5038022, 06.08.91) and "Installation permettant de participer à distance et en direct à des jeux de casino" (FR, A1, 2666672, 13.03.92). They, however, do not permit establishing of a geographically unlimited gaming system consisting of a plurality of subjects that envisages a simultaneous modeling of the gaming situation and settling the accounts by the results of the game through a financial institution.

Patents "A communication terminal used as a game machine" (EP, A2, 0477775, 04.01.92) and "Game of skill or chance playable by several participants remote from each other in conjunction with a common event" (US, A, 5083800, 28.01.92) are known that use telephone lines and terminals. The authors, however, did not envisage establishing of a protected network with service possibilities, including that of money transactions, on a broad gaming basis with various combinations of playing teams.

The patent "Game playing system" (US, A, 4958835, 25.09.90, A63F9/22) is known that describes a system with a plurality of gaming machines interconnected by a communications channel that enables them to exchange data using an identification code for each machine. Upon each reception of data the identifying device of the system checks whether the data belongs to the transmitting machine. In case the data cannot be identified, the game account is reset and incriminated, and the real account owner is searched for by addressing gaming machines of the system. This system, however, can completely upset a player's game in case of system failure which may entail a money loss on player's bank account and decreases the system reliability.

The patent "Game scoring method" (US, A, 4900027, 19.10.88, G06F15/44) is known describing a computer-based scoring method in which each player is assigned an identifying digital number entered in conjunction with "WE" or "THEY" key depression, thereafter digital numbers indicating scores earned are entered in conjunction with "WE" or "THEY" key. At the end of a game the computer displays a total score for each individual player together with his identifying number. However, it heavily narrows the possibility of selecting a desirable composition of players for a given gaming situation and provides no privacy of players' accounts. The patent "Method of lookahead pipeline for processing object records in a video system" (US, A, 4894774, 16.01.90, G06F15/44) is known. It describes a method that permits to search an associated database list that contains information on all the objects meeting the preset criteria. An associated list of criteria on this or that object is compiled by which the object is searched for among those available, its position and dimensions on the display are specified together with the address of stored graphic data and the address of the communications index that specifies the address of the next entry in the associated list. After that the list is consected utively searched for those entries that satisfy the preset criteria. This method, however, provides no opportunity for a player to select a team that meets his criteria for a given gaming situation and to join the situation together with the desired team of players.

A computerized gaming system for playing poker, described in Patent US, A, 4926327, 15.05.90, G06F15/44, is the closest by its engineering essence to the suggested electronic gaming system (EGS). The former consists of a central computer unit (CCU) and a group of individual player consoles (IPC) interconnected with the CCU. The CCU is equipped with means enabling all players to initiate a set of wagers, a circuit to initiate all poker game events with a simultaneous data exchange, a circuit to evaluate each player's cards and determine the order of finish of the players, a circuit to divide the total amount wagered. Each IPC is equipped with a processor, a circuit to receive and display the

cards assigned to an individual player, a circuit permitting each player to respond to the game events initiated by the processor, a circuit to receive and display wagering data. The system enables a plurality of players to simultaneously wager within the initiation time period equal to the period a player is permitted to wager. The system provides for a multivariant poker game that complies with the parameters set either automatically by the system or manually by the players. It also performs a final scoring for each player after the game is finished. The system permits to install a plurality of IPCs within a local territory, enables each player to monitor game events, and restricts the surrounding people from observing the game results on the IPC display through use of a funnel-shaped screen. The system can be used in casinos. This computer system, however, can offer players only one type of gaming situation and is limited in territory by the possibilities of a given local network. Besides, it provides no opportunity for establishing a protected network that is unlimited by its territory and can serve all its subjects, both players and companies that require a broad gaming basis enabling them to wager in any combinations, perform money transactions through financial institution once the game is over, etc.

A computerized statistical football game described in patent US, A, 4918603, 17.04.90, G06F15/44 can serve as the closest example of the suggested method of system control and adjustment by its engineering essence. The game has means for setting up individual football franchises, for selecting starting player rosters, for scoring performances for each football player. The invention belongs to gaming systems, being able to control gaming situations depending on variations in football team composition and the process of selection and exchange of football players, as well as the process of scoring performances for each football player after they were exchanged between the teams. This method, however, envisages no possibility for a gaming system user to compose a football team with a guaranteed participation of only those subjects that were identified and checked for their affiliation to the system. Besides, it cannot provide privacy of information on the gaming situation within a selected game and on its final results.

DISCLOSURE OF THE INVENTION

The invention solves the problem of creating an electronic gaming system that provides a broad variety of gaming situations and helps acquire habits of solving logical and strategic problems, betting and forecasting the results of various gaming situations in interaction with other players, for instance, in totalisator or while playing roulette, as well as wagering in gambling combination games the player participates in, like card games, checkers, chess, etc. The system meets the requirement that a player be able to join a gaming situation any time of day or night disregarding the working hours of an establishment, casino for instance, to play several games at a time or to combine playing with other activities without the necessity to leave the premises comfortable to the user and go someplace else. The possibility of betting real money through player's bank accounts that guarantees confidentiality of his wins, accuracy and verifiability of settlements as well as player's personal safety combined with an opportunity to communicate stimulates him to join a game. All the above is realized in a virtual computer world with participation of real players or groups of players selected by the user who can assess them on the basis of the available information. At the same time all the players remain personally unknown to the participants of the gaming situation.

The basic problem of the invention is also solved by devising a method of controlling and adjusting such systems as described above. The operation of computerized gaming systems, for instance, of casino type, requires integration of functionally similar gaming and servicing situations necessary and/or desirable for a player to join such a system. Moreover, it is required that a specific gaming situation be joined only by those of all the system subjects that are registered in the system and have had their honesty checked. The system must prevent a possibility of an intended intrusion and ensure confidentiality of all gaming events and settlements while providing a high invariance level of offered gaming situations and their combinations.

The electronic gaming system consists of a central computer station (CCS), peripheral computer stations (PCS) and a data transmission network (DTN) to interconnect them.

The CCS includes a computer of the administrator and is equipped with the following systems: a players registration system, a game accounts managing system, an information tabulating, storing and searching system, a system for recording gaming situations, a system for final scoring by the results of the game, a wagering and betting system, an executive gaming system, a data exchange system.

The players registration system is designed to register all new subjects who join the system, those already logged on, or those who leave the system. Thus, the system ensures control over a certain restricted group of included subjects.

The game accounts managing system controls the players' game accounts, executes settlements between the players and the CCS and performs operations on their bank accounts.

The information tabulating, storing and searching system serves to accumulate and process the information on players, gaming situations, selection criteria, etc. and keeps special records of communications sessions that permit to check the validity and correctness of administrator actions and the reliability of system protection.

The system for recording gaming situations keeps records on each of the player-initiated games and stores the cur-

rent gaming situations to permit their restoration in case of a communications failure. Thus, the information in the system is preserved even in case of emergency, enabling a player to check the validity and correctness of settlements.

The wagering and betting system provides a possibility to bet and wager prior to the beginning of a game.

The executive gaming system performs a direct control over the blocks that realize the gaming process, provides information input and output as well as other actions necessary to play a game.

Unlike the state-of-the-art central gaming computers, the CCS comprises an electronic payments system, an information protection system, a secure communications system, a game selection system and a mailing system.

The executive gaming system realizes various gaming situations on the basis of the EGS database.

The secure communications system provides personal communications of PCS with the CCS administrator or with other PCSs by means of electronic communications.

The communications can also be organized between any two or more arbitrarily formed PCS groups.

15

35

The game selection system includes a database on all the gaming situations and permits to select a game by any preset (indicated) criterion, to join the selection, to participate in several games at a time by switching over from one to another.

The electronic payments system provides information exchange with financial institutions, such as banks, and executes electronic payments by means of telecommunications.

The information protection system protects personal, financial and general network information used by the players against an unauthorized intrusion, as well as demarcation and redistribution of information and information access among the EGS subjects.

The secure communications system provides a direct real-time interactive communications between the system subjects, as well as between a player and the administrator or between groups of players. The system enables a player to overcome the time restriction imposed by working hours of a casino since the latter actually turns into an electronic gaming system.

The CCS and PCSs include mailing systems providing a personal electronic mail for PCSs and/or topical electronic billboards, reference systems and a data exchange system. The reference system supplies information on the players that are present in the EGS, a game rating of each of the potential players and offers an opportunity to select a partner by any of the preset criteria.

The mailing system is designed to provide an exchange of personal messages between the users and other electronic mail services and to update the electronic billboards. Players' personal messages are transmitted in the form of secure packages and can be processed by addressees both in CCS-connected or CCS-disconnected status, since they require no immediate reaction.

The personal E-mail system provides individual correspondence among players, between players and the administrator or other system subjects within the EGS limits. The system also provides topically-grouped in-system electronic billboards. Such a structure ensures a protected information exchange for the subjects included into the system.

The data exchange system provides a protected data exchange between the CCS and PCSs.

The reference system enables a user to easily find the necessary information on the gaming system, thus preventing potential errors on his part that could cause a loss of information or disclosure of his personality. The reference system assists in and simplifies the use of the gaming system.

The PCS comprises modems and computers of the players and those of the financial PCSs. The financial PCSs have their own bank accounts. Optionally, they can be equipped with means of radio communications, modems, network and/or radio modems, desktop and/or laptop computers. The modem and computers comprised in a PCS can be stand-alone and/or integrated into a LAN with a terminal. Operation of the CCS in the data exchange network permits it to interact with any arbitrary combination of PCS types. The data transmission network consists of a communications station interacting with both radio and network modems.

So, the EGS provides administration, data exchange and execution of gaming processes while ensuring security, privacy and a broad variety of games and services. Moreover, it monitors the players' accounts and will never allow a player to lose more than is deposited on his bank account.

The method of system control and adjustment consists of players registration, selection of a playing team starting composition and scoring each player in a given game.

The distinction of the suggested method lies in the fact that a player is identified at his registration by a set of key attributes that are transmitted to the CCS protection system in an encoded form. The information supplied by a player is individually encoded and sent to the administrator as well as the present (installed) subjects of the EGS. Having registered, the player selects a starting composition of teams (groups). To do so, he gets acquainted with the information search system, selects and directly indicates the required criteria, and passes them on to the CCS which performs an automatic adjustment of the EGS. Then the player joins one or more games selected from the game database list. The player is scored by the results of each game he participates in. In case the set of attributes entered by a player does not coincide with the one stored, a registration failure is registered in the electronic protocol and the administrator is informed thereof. The number of registration attempts is limited, and when it is exceeded, the EGS is warned of an intru-

sion. In this case the bank and/or other player's accounts are blocked. After the registration the gaming image of the player can be modified on his request in accordance with the suggested common rules. A player can monitor any of the selected games by switching the games over on his display and can interactively influence the regime of the games installed in the EGS.

With games installed, a player can select any information in the process of the game and send it to any subject included into the EGS.

In accordance with the above method, the confidentiality of data transmission, the security of the system and the privacy of bank accounts can be observed by players and the system-included subjects that provide services only when the EGS is comprehensively controlled and adjusted at all stages of its subjects interaction. The above factors are also provided through use of an information encoding system with individual for each player encoding keys in all of his communications sessions with casino programs.

The suggested electronic gaming system permits to establish an unlimited-by-territory closed-for-public network with confidential services open to all of its included subjects, both players and companies. The system offers a broad gaming basis and provides for money transactions by the results of one or several selected games through players' bank accounts.

The suggested method prevents an unauthorized access to the system and guarantees privacy of all actions undertaken in the process of or after the gaming situations that are formulated in accordance with the player's requests together with the team members selected by him.

20 BRIEF DESCRIPTION OF THE DRAWINGS

The invention is illustrated by drawings that show:

- Fig.1 structure of the central computer station;
- Fig.2 structure of possible types of peripheral computer stations;
- Fig.2a option 1: a single peripheral computer station;
- 30 Fig.2b option 2: a peripheral computer station of financial companies;
 - Fig.2c option 3: a mobile peripheral computer station using radio communications;
 - Fig.2d option 4: a network peripheral computer station;
- Fig.3 structure of the data transmission network;
 - Fig.4 EGS interaction diagram;
- 40 Fig.5 displayed list of actions for entering the system;
 - Fig.6 displayed structured information from the game selection database;
 - Fig.7 displayed structured information for selecting players;
 - Fig.8 displayed rating of players;
 - Fig.9 table for selecting players by preset criteria;
- 50 Fig. 10 displayed scoring table and account information;
 - Fig.11 diagram of the sequence of system-controlling actions;
 - Fig. 12 diagram of the players registration mode;
 - Fig. 13 diagram of the starting players composition selection mode;
 - Fig. 14 diagram of the game joining and monitoring mode;

Fig.15 - diagram of player account management and settlements;

Fig.16 - displayed "images" of players.

INVENTION EMBODIMENT OPTIONS

50

55

The electronic gaming system consists of a CCS (1) that comprises a modern device (21), a server (22), a computer of the administrator (23) and a terminal (24), all operating as a single administrative system (2), see Fig. 1.

The CCS structure is a combination of soft- and hardware that stores, collects and controls the information of a computerized gaming system, for instance, of casino type.

The CCS consists of a players registration system (3), a game accounts managing system (4), an information tabulating, storing and searching system (5), a system for recording gaming situations (6), a system for final scoring by the results of the game (7), a wagering and betting system (8), an executive gaming system (9), a data exchange system (10), see Fig.1, 2a-d.

The EGS is equipped with peripheral computer stations (PCS) (25) that comprise a system for admitting players (26) to the CCS and a gaming interface system (27), see Fig.2a-d.

Unlike the state-of-the-art central gaming computers, the CCS (1) also comprises an electronic payments system (11), an information protection system (12), a secure communications system (13), a game selection system (14), an executive gaming system (9). The CCS realizes the gaming situations from the database (16') of the executive gaming system (9), see Fig.1. The interaction between the CCS (1) and a PCS (25) is carried out through a data transmission network (32), see Fig.4, comprising a communications station (20) that can communicate both with radio modems (28'), see Fig.2c, and network modems (28), see Fig.2a,b,d. The EGS can also feature, for instance, mailing systems (15), see Fig.1 and 2a-d, that are included into the CCS (1) and PCSs (25).

The EGS can, for instance, have either a single a secure communications system (13) or a secure communications system combined with a mailing system (15). The a secure communications system provides electronic communications of a PCS with the administrator computer (23) at the CCS (1), or communications of PCSs (25) among themselves, see Fig.4. The a secure communications system (13) can provide communications of any two or more arbitrarily formed groups (29) of PCSs (25), see Fig.4.

The game selection system (14) comprises a database (16") that describes all types of gaming situations and permits selection of any of them, see Fig.6.

The information tabulating, storing and searching system includes a database (16") that describes the composition of players and their rating, and permits to select players by any preset criterion, see Fig.8, 9. The PCS includes computers (30) or a computer network (31) and modems (28) of both players and bank and/or other deposit accounts, see Fig.2a-d. The CCS consists of a terminal (24) and a server (22) of the administrator (2), connected to a modem device (21), see Fig.1. The CCS (1) provides interaction of PCSs (25) in any arbitrary combination through the data transmitting network (32). The PCS (25) includes a modem (28) and computers (30, 31) that can be both desk- and laptop. The computers included into the PCS (25) can be either stand-alone, see Fig.2a, or connected to a LAN, see Fig.2d, having a terminal and a modem (28), see Fig.2d.

All the systems operate in an interactive mode and are based, by the general classification, on methods of comparison, classification and identification of images (MCCII) that treat comparison as a measuring operation performed by a measuring and computing complex (MCC). The MCC has an hierarchic structure since each system solves its own problem, independently classifies a specific action with this or that type of problem, and interactively passes its decision to an appropriate system. The EGS adequately identifies and organizes the operation of the whole system performing the role of an MCC using MCCII, collects and processes the data obtained as a result of a complex examination of the situation. When necessary, the main gaming functions can be set by a player during a game, or by the administrator in the administrative mode of system operation. A model formulated in terms of fuzzy logic is applied to use the database. Using the rules for composing fuzzy relationships, a diagnostic decision for each data set is worked out that assumes the form of an affirmation, negation or question on further gaming process when applied to the most suitable variant. Versions of such a system are known from publications, for instance,

А.С.Клешеев, М.Ю.Черняховская. Системы представления

проблемно-ориентированных знаний [Systems for problem-oriented knowledge representation]. Известия АН СССР, 1982, N 5, cc.43-63.

The database is represented by a set of data organized by the SDSA (structured description of subject area) principle with each set physically located as a separate system on the disk

(Н.Т.Рустамов, Г.Т.Ибрагимов. Описание инструментальных

средств для построения советующих распознающих систем [Description of tools

10

15

5

for constructing advising identification systems]. УЭНПО "Кибернетика", АН СССР, Ташкент, 1991 г.

20

Formal language means are used for administrative-type information systems, for instance "DESKTOP SYSTEM"

(С.П.Ботуз. Методы и средства отображения

25

многомерных параметрических зависимостей [Methods and means for representation of multi-dimensional parametric dependencies]. Сб.науч.трудов: Информационные технологии искусственного интеллекта. М. ГосИФТП, 1994 г. УДК 681.51/513.2).

35

30

To realize the suggested method of system control and adjustment, each player, who wishes to participate in the system, performs the following operations from his peripheral computer station (PCS) (25) through a telephone line: activates (36) the PCS, establishes connection (37) with the central computer station CCS (1), starts the player registration system (38), see Fig.11. Each player has a bank and game deposit accounts (34) included into the EGS, as well as his permanent and operational identifying attributes (code, encoding key, password, pseudonym, gaming image) logged in the system. In order to join the system, a player must have a computer connected through a modern to a telephone line and a special software. A physical connection with the GCS, followed by an automatic connection through the telephone line to the CCS (1), is established by registration, see Fig. 11. If the registration is successful (39), the GCS monitor is activated (40) and interaction with the working block of the system (41) becomes possible. The player receives the necessary information (42) from the reference system, selects a game he is interested in (43) and controls the gaming process (44). All the financial settlements resulting from the game are performed by the system (45). In case of a registration failure (46) the PCS is blocked (47), and the system provides an opportunity to personally address (48) the administrator by connecting the player with the administrator, see Fig.11. At this point the player's registration session is stooped.

To accomplish registration, see Fig.12, a player activates the registration system (50) by clicking a corresponding item on the PCS-displayed menu and enters, upon request, his identifying attributes (51), i.e. his code, password and pseudonym, in sequence. The registration system compares the received information with the identifying attributes stored in the CCS database. If they coincide (52), a successful registration (53) is logged in the electronic protocol, player's business cards are sent to his constant partners and the administrator (54), and the player is connected to the working block to perform all further actions. Thus, the registration procedure is successfully completed (55). A special system for encoding information with an individual for each player encoding key is used to provide security and privacy of communications between a player and the casino.

If the identifying attributes do not coincide (56) with those stored in the CCS database, the attempt is logged in the electronic protocol as a registration failure (57) and is compared with the number of allowed attempts (58). If the number of attempts is exhausted (59), the player is urgently connected to the administrator (60) for a dialog. After the dialog the CCS sends a request "is the personality of the player identified?"(58). If the answer is "yes" (61), a successful registration of the player is automatically logged in the protocol (53), and he is connected to the working block (41). If the answer is "no" (62), an intrusion attempt is logged (63), the player's account is blocked (64) to prevent theft of money. The registration is aborted (65).

In case the number of registration attempts is not exhausted (66) the player enters his identification attributes once again (51). If the registration was accomplished successfully, the player can use the registration system for changing his identifying attributes - pseudonym, password, see Fig.5, and his gaming image, see Fig.16. The player's pseudonym and gaming image can be changed in strict compliance with the preset rules which protects other players against fraud. The player's password can be changed at his will by selecting an arbitrary combination of numerals and letters, both Latin and Cyrillic, or any other characters offered by the computer keyboard.

The registration system is also actuated to log a player's temporary exit from the casino or his final quitting of the system. In such cases appropriate mandatory entries are logged in the protocol and the CCS database. Any data exchange in the EGS is performed through information protection means (12) that encode and decode the information in players' computers.

After a player is connected to the working block (41) in the protected display mode, he can actuate any mode of this block and switch over between several modes. A player can switch over to information or gaming mode, start one or several games, or start selecting players for his team.

In the players searching mode the user actuates the search system (67), specifies his criteria (68) and receives a request "are needed candidatures available?" (69). If the answer is "yes", he can select his partners from the list (70). Then the player's business cards are sent to the selected persons (71), and the partners enter a dialog exchange (72) to specify the criterion of the initiator, for instance, what gaming table the initiator would like to join, see Fig.7, or what players by pseudonym, gaming image or rating he is willing to invite, see Fig.9. Then the system requests "do all partners agree?" (73). If the answer is "yes", the team is considered to be formed (74). If the answer is "no", the system requests "abort players selection?" (75). If the answer is "yes", the selection process is stopped. If the answer is "no", the system repeats its request "do all partners agree?" (73). The required rating of players can be either assigned by the initiator himself or can be chosen by him from the players rating table, see Fig.8, offered by the information system (42). The rating is selected by a probability percent of partner's wins in a specific type game. If the EGS contains games with the specified criteria, the system offers the list of games and the game selection process starts (77), see Fig.14. Prior to the start the player selects his partner by clicking the required line, see Fig.9. The latter receives the player's business card, and then the partners enter a dialog information exchange (72). If the EGS contains no players meeting the set criteria, the initiator sends his invitations to those present (76) and then decides whether to stop partners selection or not.

To select a game, see Fig.14, the player initiates the game selection process (77), selects a game among those offered (78), see Fig.6, and receives a request "is the game active?" (79). If the answer is "yes", the player joins the specified game (79a). If the answer is "no", he is prompted to start the players selection mode (80) followed by a request "is the team formed?" (81). If the answer is "yes", the game starts, if "no" - the game selection procedure is repeated (78).

After the game is finished each of the players is scored and their accounts are settled, see Fig.15. This is done by summing up the points earned during the game (82), converting them into a money equivalent (83) and entering the wins and losses into players' accounts (84). In this case the player receives a request "are bank accounts activated?" (85). If the answer is "yes", electronic payments through banks are executed (86) to accomplish the settlements. If the answer is "no", a corresponding payment line is displayed for the player, see Fig.10. Thus the settlements are accomplished.

The EGS operates as follows: to initiate the EGS, each system subject has to go through the registration procedure by entering his code, pseudonym and password. After the data is entered the player is assigned a registration number with his identifying attributes logged in the CCS. Using his PCS, a player can enter the system through a telephone line any time of day suitable to him. Connection to the system is accomplished by starting one of the programs of the players registration system that dials through a modern the casino phone number and connects to the casino administrator computer. After the connection is established the registration system requests the player to enter his pseudonym, password and code, see Fig.5. Then the system compares the input data with the player's identifying attributes stored in the administrator computer. If they fully coincide, the customer is considered identified and is given the opportunity to use his deposit account that can be either a game or bank account. To perform specific gaming actions, a player chooses a game pseudonym by requesting appropriate data from the information tabulating, storing and searching system through the PCS interface, see Fig.5, selects the gaming team by entering appropriate data into the EGS through his PCS interface, see Fig.7,8 and 9, selects his game by entering appropriate data into the game selection system through

his PCS interface, see Fig.6. To form a desired gaming team, a EGS user sends a request or an advertisement to the mailing system or uses for this purpose other EGS communications systems. To preserve safety and confidentiality, all information exchange between the CCS and a PCS, and among the PCSs is protected by the information protection system, by security means of the data exchange system and - when settling accounts - additionally by security means of the electronic payments system. Each system uses a specific numeric identifier for each player. To perform all the necessary actions, a player gets acquainted with the rules and prompts stored in the reference system. After the game is over, the player's PCS interface displays a table with the results of the game and the operations performed on his deposit account, see Fig.10, 2b.

The game selection mode (see Fig.14) requires the following actions: the player initiates the game selection system (77) that displays the available games through the player's PCS and permits him to select one (78) by clicking it. Partners can be selected either before or after this procedure. So, after the game is installed, the players selection mode is initiated by starting the players search system (67), or the player switches over to join the selected game (79).

Throughout his presence in the EGS a player can dynamically switch over between different activated games and modes, and/or participate in one or several games at a time. The player can either monitor a gaming process or join it in an interactive mode. A player is also offered a possibility to wager or place bets with other players before the game starts or to monitor the process of scoring the points by the game results. All gaming events are logged in the recording system of the EGS. The scoring of points, see Fig.15, is done throughout the gaming process, with its results reflected in the player's game deposit account. After the game is over the account managing system converts the scored points into a money equivalent and the resulting sum is either added or subtracted from the player's bank account deposited with the EGS, provided the account was activated prior to the start of the game. After that electronic payments with the bank are executed (87).

So, each system user can play with any other user of said system at any time with an option of simultaneous participation in several games, and settle accounts by the results of the game through his bank without the necessity to abandon his current occupation.

A player does not have to leave his office or home and is not restricted by the casino working hours, i.e. he can play any time of day or night. Games are played anonymously with full privacy of data in the system and system protection against intrusion provided. Accounts are settled at will either in conventional points or by cashless operations with bank accounts, thus increasing security and forbidding a player to loose more money than is deposited on his account. All gaming events are logged, thus enabling a player to check the validity of all gaming actions and preventing possibility of fraud.

INDUSTRIAL APPLICABILITY

The invention can be successfully used for modeling real interrelationship among subjects of free market economy.

The method of system control and adjustment relates to electronic network systems that use programmable control. The suggested gaming system can be applied for computerized modeling of real interrelationship among subjects of free market economy after the information pertaining to the processes to be modeled and a list of possible situations are entered into the system database.

40 Claims

45

50

- 1. An electronic gaming system consisting of a central computer station (1), composed of an administrator computer (23), a players registration system (3), a game accounts managing system (4), an information tabulating, storing and searching system (5), a system for recording gaming situations (6), a system for scoring by the results of the game (7), a wagering and betting system (8), an executive gaming system (9), a data exchange system (10); and peripheral computer stations (25), each comprising a system for admitting players to the central computer station (26), a gaming interface system (27); and distinctive by the fact that the central computer station (1) is equipped with an electronic payments system (11), an information protection system (12), a secure communications system (13), a game selection system (14), with the executive gaming system (9) realizing gaming situations from the database (16') of the executive gaming system (9) and the central computer station (1) interacting with peripheral computer stations (25) through a data exchange network (32) equipped with a communications station (20).
- 2. The electronic gaming system of claim 1 distinctive by the fact that the central computer station (1) and peripheral computer stations (25) include mailing systems (15).
- The electronic gaming system of claim 1or 2 distinctive by the fact that the secure communications system (13) comprises a personal communications system (33).

- 4. The electronic gaming system of claim 3 distinctive by the fact that peripheral computer stations (25) are connected by electronic communications with the administrator computer (23) or between themselves through a personal communications system (33).
- The electronic gaming system of claim 4 distinctive by the fact that any two or more arbitrarily formed groups of peripheral stations (25) are interconnected by electronic communications through the personal communications system (33).
- 6. The electronic gaming system of claim 1 distinctive by the fact that the game selection system (14) includes a data10 base (16"), describing and selecting different types of gaming situations in any combination of games for players.
 - 7. The electronic gaming system of claim 1 or 6 distinctive by the fact that the information tabulating, storing and searching system includes a database describing and forming players teams and players rating (16") by any player-preset criterion.
 - 8. The electronic gaming system of claim 1 distinctive by the fact that the peripheral computer stations (25) include computers (30) and modems (28) for both players and bank and/or other deposit game accounts.

15

30

35

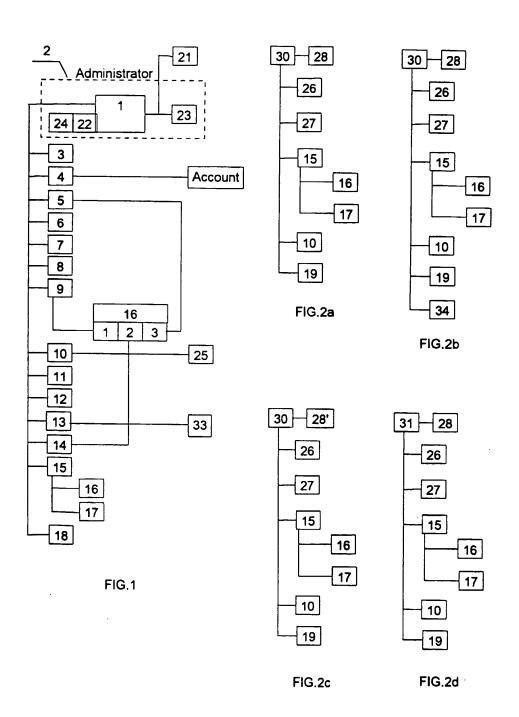
45

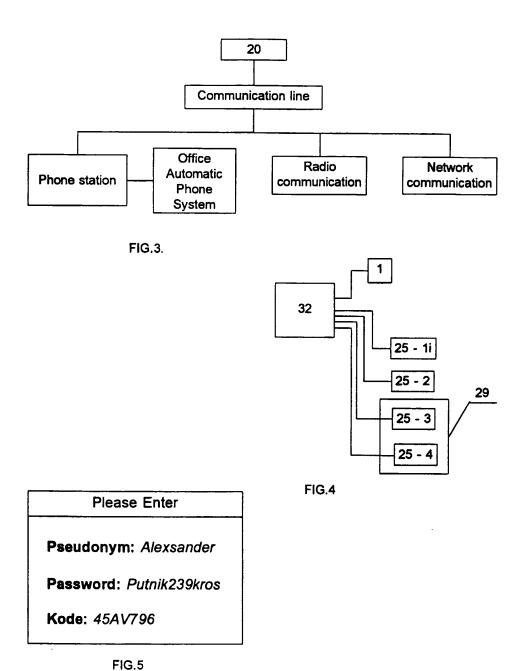
50

55

- 9. The electronic gaming system of claim 1 distinctive by the fact that the central computer station (1) consists of a terminal (24) and a server (22) of the administrator (2) connected to a modern device (21).
 - 10. The electronic gaming system of claim 1 distinctive by the fact that peripheral computer stations (25) are interconnected in any arbitrary combination by means of the central computer station (1) and a data transmission network (32).
 - 11. A method of system control and adjustment implying that players are registered, the starting composition of players is selected, each player is scored in the selected game, and distinctive by the fact that each player is identified at his registration by a set of key attributes that are passed on to a central computer station (1) in an encoded form where they are compared with the individualized information in the information protection system (12),; the information supplied by the player being individually encoded and sent as a message to the administrator (2) and the system subjects present; the starting composition of players is selected on the basis of the criteria offered by the information tabulating, storing and searching system (5) by directly indicating the specific criteria followed by an automatic adjustment of the computerized gaming system; the player is included into one or more games selected by him from a database list of players (16") and each player is scored by the results of each selected game with an automatic control of money transactions on bank and other player's accounts.
 - 12. The method of claim 11 distinctive by the fact that in case the set of key attributes does not coincide at player identification, a registration failure is logged in the electronic protocol and the administrator (2) is advised thereof.
- 40 13. The method of claim 11 distinctive in the fact that a limited number of identification attempts is assigned, and in case it is exceeded the electronic gaming system is warned of an intrusion and the bank and other player accounts are blocked.

10





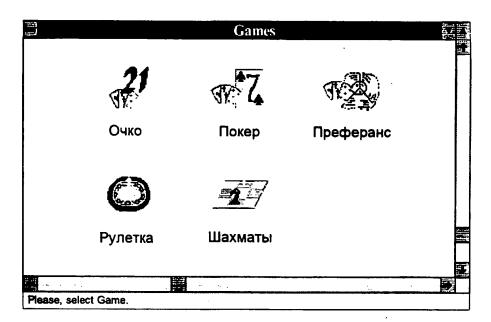


FIG.6

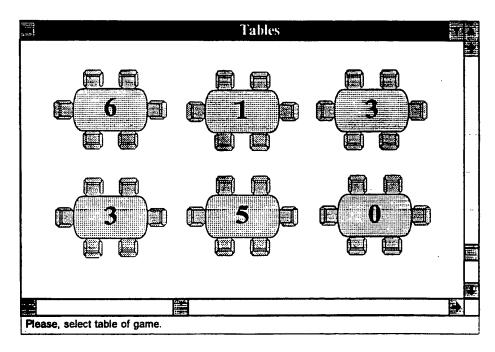


FIG.7

4	Users	General Rating	Rating of "Noxep"	Rating of "Oчко"	Rating of "Pynetka"
1	Alexander	78	34	66	12
2	Boris Sergeevich	63	36	56	22
3	Victor	61	34	56	22
4	Dmitry	45	12	71	2
5	Ivan	45	12	71	2
6	Pal Palych	5	3	7	24

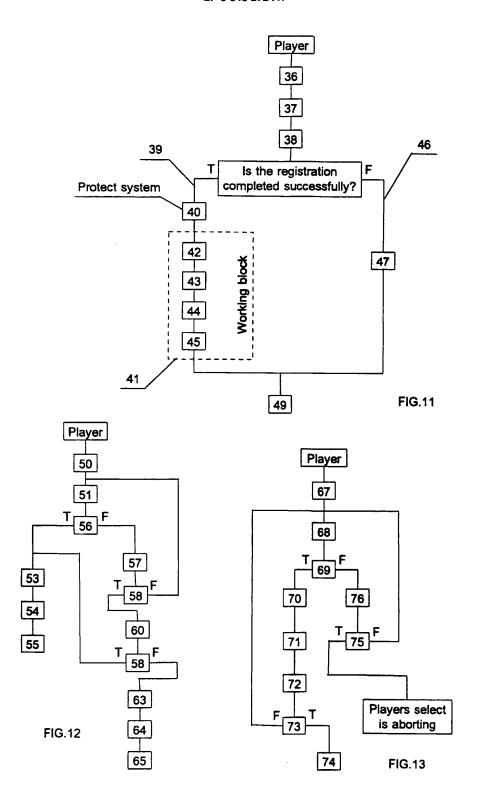
FIG.8

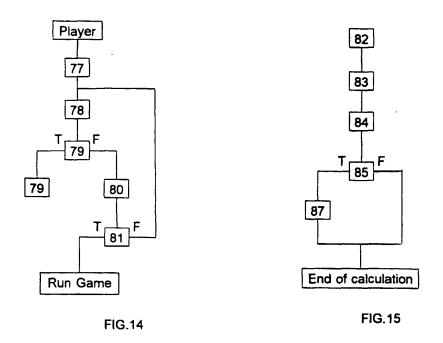
N	Users	Rating of "Nokep"
1	Victor	34
2	Ivan	12
3	Pal Palych	3

FIG.9

N	Users	Score	Current account
1	Alexander	45	345786
2	Boris Sergeevich	-4	
3	Victor	8	
4	Dmitry	3	
5	Ivan	-20	
6	Pal Palych	-32	

FIG.10





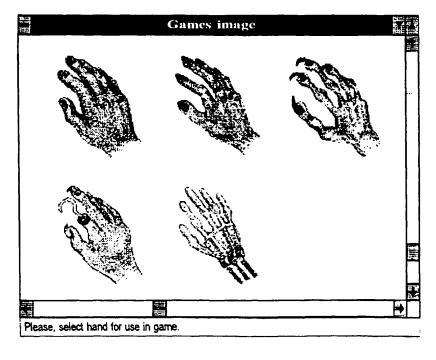


FIG.16

INTERNATIONAL SEARCH REPORT International application No. PCT/RU 95/00241 CLASSIFICATION OF SUBJECT MATTER IPC6 G06F 19/00//G06F 161:00 According to International Patent Classification (IPC) or to both national classification and IPC Minimum documentation searched (classification system followed by classification symbols) IPC6: G06F 19/00//G06F 161:00 INT5: G06F15/28, 15/30, 15/44, A63F 9/22, 9/24 Documentation searched other than minimum documentation to the extent that such documents are included in the fields searched Electronic data base consulted during the international search (name of data base and, where practicable, search terms used) C. DOCUMENTS CONSIDERED TO BE RELEVANT Category* Citation of document, with indication, where appropriate, of the relevant passages Relevant to claim No. Α WO, A1, 93/20526 (CALCULUS MICROSYSTEMS 1-10, 11-13 CORPORATION), 14 October 1993 (14.10.93) A US, A, 5359510 (ANTHONY L. SABALIAUSKAS), 1-10,11-13 25 October 1994 (25.10.94) US, A, 4494197 (SEYMOUR TROY), 15 January 1985 (15.01.85) Α 1-10,11-13 A US, A, 4467424 (RICHARD A. HEDGES), 1-10,11-13 21 August 1984 (21.08.84) US, A, 4910677 (JOSEPH W. REMEDIO), Α 1-10,11-13 20 March 1990 (20.03.90) Further documents are listed in the continuation of Box C. See patent family annex. later document published after the international filing date or priority date and not in conflict with the application but cited to understand the principle or theory underlying the invention Special categories of cited documents: "A" document defining the general state of the art which is not considered to be of particular relevance document of particular relevance; the claimed invention cannot be considered novel or cannot be considered to involve an inventive step when the document is taken alone "E" earlier document but published on or after the international filing date "L" document which may throw doubts on priority claim(s) or which is cited to establish the publication date of another citation or other special reason (as specified) document of particular relevance; the claimed invention cannot be considered to involve an inventive step when the document is combined with one or more other such documents, such combination being obvious to a person skilled in the art **~**0" document referring to an oral disclosure, use, exhibition or other means document published prior to the international filing date but later than the priority date claimed "&" document member of the same patent family Date of the actual completion of the international search Date of mailing of the international search report 29 February 1996 (29.02.96) 5 March 1996 (05.03.96) Name and mailing address of the ISA/ RII Authorized officer Facsimile No. Telephone No.

Form PCT/ISA/210 (second sheet) (July 1992)

Europäisches Patentamt

European Patent Office

Office européen des brevets



(11) EP 0 829 834 A2

(12)

EUROPEAN PATENT APPLICATION

(43) Date of publication:

18.03.1998 Bulletin 1998/12

(21) Application number: 97115733.4

(22) Date of filing: 10.09.1997

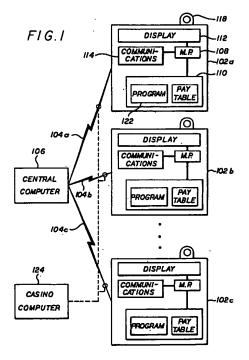
(51) Int. Cl.⁶: **G07F 17/32**

- (84) Designated Contracting States:
 AT BE CH DE DK ES FI FR GB GR IE IT LI LU MC
 NL PT SE
- (30) Priority: 10.09.1996 US 711847
- (71) Applicant: International Game Technology Reno, Nevada 89511-8986 (US)
- (72) Inventors:Berg, David A.Reno, Nevada 89502 (US)

- Luciano, Robert A., Jr.
 Reno, Nevada 89509 (US)
 Saffari, Ali
 Reno, Nevada 89509 (US)
- (74) Representative:
 Pellkofer, Dieter Dr. et al
 Manitz, Finsterwald & Partner
 Patent- und Rechtsanwälte
 Robert-Koch-Strasse 1
 80538 München (DE)

(54) Central random number generation for gaming system

(57) A garning system is provided in which a central computer broadcasts a plurality of random number seeds serially for simultaneous receipt of each seed by a plurality of garning terminals. Each garning terminal uses the seed to generate a random number which determines the win/loss outcome. Two terminals configured to play the same game which receive the same random number seed will generate the same random number.



EP 0 829 834 A2

Printed by Xerox (UK) Businese Services 2.15.12/3.4

The present invention relates to a gaming system in which win/loss determination for a particular gaming station is determined by information transmitted from a 5 central computer to a plurality of gaming stations and in particular to a device in which users perceive their gaming decisions as influencing the outcome, even though the outcome is determined from a central computer.

1

BACKGROUND INFORMATION

A number of gaming systems include gaming stations or terminals, typically electronic terminals, although partially-mechanical terminals are also possible. Examples of electronic gaming terminals include electronic slot machines, electronic poker-playing machines, electronic keno machines and the like. In a typical situation, a plurality of such machines are provided and a user activates or initiates play on one or 20 more of such machines by an action such as inserting a coin in a coin slot, inserting a credit card and/or smart card, making a selection by a push button, touch screen, etc., e.g. to make a wager. After play is initiated by a user, the gaming terminal determines whether the user has won or lost and outputs this information and/or makes a payoff to the user.

In some situations it is desired that the win/loss determination at given electronic terminals should be determined at a central location, such as a central computer coupled to two or more gaming terminals. Such central determination of win/loss may be mandated by governmental regulations or may be desired in order for a casino or other entity to maintain proper records, control the gaming, reduce or prevent cheating, etc.

In such a centrally-controlled operation, the perception of the user can be important. It is believed that in many situations, the maximum entertainment value of such gaming is achieved when players or users subjectively believe that their manner of play and/or decision to play/not play at a particular time and/or at a particular station influences the win/loss outcome. For example. players often want to feel that they have a better chance of winning if they play selectively at those places or those times when they "feel lucky." It is believed that the entertainment value of gaming is reduced if the players believe that, at the time the game is played, the decision as to whether they win or lose has already been made, and/or is centrally made. Similarly, players wish to believe that two persons playing the same game on two different machines will not necessarily achieve the same win/loss results.

Accordingly, it would be advantageous to provide a system m which the win/loss decision at any of a plurality of electronic terminals is determined by a central computer, (in the sense that, for two machines playing the same game, when they are played in an identical fashion, if one machine is a winner the other will also be

a winner) and yet to increase entertainment value by providing players with a situation in which they perceive that the decision whether and when to play changes the win/loss outcome.

2

It would be further advantageous to provide a system in which some of the gaming terminals are configured for playing games different from those of other terminals. For example, some terminals may be configured as slot machine-type games while others may be configured as poker-type games. Some gaming terminals may be configured to simulate three-reel 22-position slot machines while others may be configured to simulate five-reel machines each with hundreds or thousands of reel positions (so-called "virtual reel" machines). It would be advantageous to provide this type of gaming environment while still achieving the centrally-generated random number feature, preferably without the need to duplicate elements of the central computer and/or communication links therewith.

SUMMARY OF THE INVENTION

According to the present invention, a central computer outputs random numbers or game outcome seeds (such as random number seeds) to a plurality of gaming terminals with the central computer outputting numerous game outcome seeds, one after another, preferably on a periodic basis wherein each seed which is broadcast can be received by a plurality of gaming terminals, preferably substantially simultaneously. Each gaming terminal can output a win or loss outcome based on any game outcome seed received from the central computer. Which of the seeds is used for making the win/loss determination at a given gaming terminal depends upon the time at which a user selects or activates that terminal, such as by placing a wager, pushing a button, making a touch screen selection, pulling a lever arm, and the like. In one embodiment, the central computer outputs game outcome seeds at a high frequency, preferably sufficiently rapidly that it would be unlikely for any two machines to be activated or selected at the same time. For example, if random number seeds are broadcast to all connected gaming terminals once every 250 milliseconds, any two gaming terminals would receive the same random number seed only if the players at those two machines activated the machines within 250 milliseconds of one another. Because this near-simultaneous activation would typically be a rare event, the entertainment value of the game will be enhanced because it will be the perception of the players that their decision as to whether and when to play a given machine affects the win/loss outcome (regardless of the fact that the ultimate win/loss determination for any given machine is made at a central computer which simultaneously controls win/loss decisions of a plurality of connected gaming terminals).

BRIEF DESCRIPTION OF THE DRAWINGS

Fig. 1 is a block diagram of a gaming system according to one embodiment of the present invention:

Fig. 2 depicts a format for transmitting a random number seed according to an embodiment of the present invention;

Fig. 3 is a flow chart of a process for generating and broadcasting periodic random numbers according to an embodiment of the present invention;

Fig. 4 is a flow chart for using centrally generated random number seeds received from a central computer for playing a poker game according to an embodiment of the present invention;

Fig. 5 is a flow chart of a process for using a centrally generated random number seed for playing a keno game according to an embodiment of the present invention;

Fig. 6 is a flow chart of a process for using a centrally generated random number seed for playing a slot machine game according to an embodiment of the present invention.

DETAILED DESCRIPTION OF THE PREFERRED EMBODIMENTS

As depicted in Fig. 1 according to one embodiment of the invention, each of a plurality of gaming terminals 102a, 102b, 102c is coupled via communication links 30 104a, 104b, 104c to a central computer 106. A number of types of gaming terminals can be used. In the depicted embodiment, each gaming terminal has a microprocessor 108 coupled to a memory 110, a display or other output device 112, and a communications facility 114. The terminal 102 also includes a device for permitting the user to use or activate the device such as by placing a wager, e.g., using coin slot 118 or other activation device such as a credit card slot, a bill verifier, a smart card receiving slot, a keyboard for receiving an identifier code, one or more buttons by which a user may initiate and/or control play which, if desired, may include touch screen ("virtual") buttons, e.g., presented on the display screen 112, and/or a slot machine-style lever (not shown). The microprocessor 108 operates in 45 accordance with a program 122 stored in memory 110 (or stored in a separate memory such as an EEPROM or flash memory). Although it is possible to provide for all terminals which are coupled to the central computer 106 to be configured to play the same type of game, preferably, the terminals 102 and the programs 122 therein, are configured so that different terminals may be used for playing different types of games, e.g., such that some terminals may be used for playing a slot machine-style game, others may be used for playing a 55 poker-style game, others may be used for playing a keno-style game, and the like. In one embodiment, some or all terminals may be configured so that they

may be used for playing any of a plurality of different games, as selected by casino personnel and/or as selected by the user. In the depicted embodiment, the memory 110 of each terminal 102 stores pay table information, i.e., information which determines, for a given game result, whether that result represents a winning result or a losing result and, if a winning result, the type and/or amount of the payout for such win. If desired, different terminals 102 may be provided with different pay tables, even for terminals which are configured to play the same game. The general manner of constructing a program to control a microprocessor so as to permit a user to play various games and output results is wellknown in the art and the manner of constructing the program to further implement the present invention will be understood by those of skill in the programming art after understanding the present disclosure.

The communications device 114 can be any of a plurality of devices known to those of skill in the art for receiving data communication and placing it in a format suitable for transmission to the microprocessor 108. In one embodiment, as described below, communication between the terminals 102 and the central computer 106 is two-way communication so that the communications device 114 also acts to transmit information from the microprocessor to the central computer 106.

The communication links 104 can be of various types, including coaxial cable, telephone cable, optical fiber, microwave communication links, infrared communication links, and the like. In one embodiment, a second computer 124 is coupled to the communication links 104a, 104b, 104c for monitoring the communications, e.g., for bookkeeping and/or security purposes, which may be a computer specific to a particular casino or other geographic location or a subdivision thereof.

Although it is possible, in one embodiment, to provide a system in which the central computer 106 outputs random numbers which are directly used by each of the gaming terminals 102, (if necessary, with translation to a format and/or range suitable for use with a particular game) this configuration can be difficult to implement in a situation in which different types of games use different ranges of random numbers or in which some games may use more or fewer random numbers than others. For example, for a standard poker game, the deal requires the device to generate five (different) random numbers in the range of one through 52 (each number corresponding to one of the cards in a deck) and the draw requires generation of a variable number of random numbers which are different from the original five. The system can be configured either to use a single seed to generate all 5-10 random numbers or can use two or more seeds, e.g. by using one seed for each generated random number (taking care not to repeat numbers already generated.) In a standard keno machine, the microprocessor should generate a plurality of (different) random numbers, e.g. in the range of one through 80. Typically, the player picks as many numbers as

desired.

It would also be possible to provide several systems, each with a central random number generator and coupled terminals, e.g. with each system configured to play a different game, albeit at the cost of requiring more 5 apparatus than might otherwise be needed.

In one embodiment one central computer 106 outputs game outcome "seeds" which are then used by the microprocessors 108 in each of the connected terminals to generate a random number which is appropriate for the particular game being played at that terminal. Transmission of game outcome seeds, (typically, a random number seed) rather than transmitting random numbers which are directly used by the gaming terminals, is believed to reduce the computational load on the central computer (which may additionally have security, bookkeeping or other duties) and the load on the communications links, albeit at the cost of additional computing at the gaming terminals.

Preferably, the relationship between the game outcome seed and the generated random number is deterministic in the sense that for any two gaming terminals which are configured for playing the same game, the random numbers generated by those two terminals will be the same if they are based upon the same seed, even though the microprocessors 108 in the two terminals are operating independently from one another. Procedures for generating a random number in a particular numerical range from a given random number seed are well known to those of skill in the programming art. The random number seed which is generated by the central computer 106 should have a range large enough to produce results in the gaming terminals which appear, at least subjectively to the users, to be random, but small enough to permit effective communication at a high frequency. In one embodiment, the random number seed is an 8-bit binary number (and thus is itself a random number). In one embodiment, the central system provides an associated identification tag for each seed that is transmitted, e.g. so that the seed can be identified and traced back later to check for or analyze instances

Fig. 2 depicts one format for transmitting a random number seed although other formats can be used, as will be apparent to those of skill in the art. The random 45 number seed is embedded in a 16-bit-wide field. In the depicted embodiment, the first three bits 202 signify an address, with 000 indicating a global address. The next two bits 204 are a function code indicating what type of communication the present 16-bit field represents. Preferably, at least one of the codes identifies this communication as a random number seed broadcast. The next eight bits 206 are the random number seed, in one embodiment, divided into first and second 4-bit nibbles, each organized with the least significant bit first. The final three bit field 208 is an error detection/correction field such as a cyclical redundancy check (CRC) field or a parity field. In one embodiment, the data is encrypted

by the central computer before transmitting over the links 104a, 104b, 104c and decrypted in the terminals 102 (and, optionally, the casino computer 124) according to decryption keys which may be downloaded, from time to time, or otherwise changed. Encryption assists in preventing cheating.

In one embodiment, the central computer may communicate information other than random number seeds. For example, the computer may poll various gaming terminals or other devices to verify status, retrieve stored data, detect signs of cheating or other irregularities and the like. Although a polling system is described, it is also possible to use an interrupt system, as will be apparent to those of skill in the art.

In one embodiment, the central computer may be configured to detect cheating by receiving status verification data from gaming terminals. In one embodiment a gaming terminal, in response to a poll, sends an electronic signature characteristic of its EEPROM or other component which the central computer can compare to the known correct or authorized signature stored in memory. In another embodiment, the central computer receives reports of wins or payouts from the various terminals. Since the central computer 106 can, if desired, keep a record of which random number seeds were generated at which times (and, if desired, associated identification tags) and can, if desired, keep information necessary to replicate the operation of any connected terminal, it is possible to use the central computer to determine, in response to a reported win, whether there was a random number seed broadcast to that terminal that should have resulted in a win.

The amount of spacing between sequentially-transmitted random number seeds depends on various factors. Although it is possible to configure a gaming terminal to wait for the first seed (or nin seed) which is received after a coin drop (or other activation), in one embodiment it is preferred to avoid the wait by buffering or storing received seed and using the last seed (or nthto-last seed) received before activation of play on the terminal. In either case, the smaller the period between successive seeds, the less likely it is that two machines which are activated at about the same time will use the same random number seed. This is believed to provide for greater entertainment value and also to lessen the likelihood that a large number of terminals will receive the same top-winning random number seed and thus output a top-winning payout. Thus, if a new seed is transmitted every 250 milliseconds, two machines would have to be activated within 250 milliseconds of each other in order to use the same random number. On the other hand, more rapid generation of random number seeds places a greater computational burden on both the central computer 106 and the gaming terminals. Preferably, the spacing between successive random number seeds is sufficiently small to substantially prevent a single player from consistently activating two or more machines so as to use the same random

number seed. In one embodiment, random number seeds are broadcast by the central computer 106 such that successive seeds are spaced apart by about one second or less, preferably by about 500 milliseconds or less, more preferably by about 350 milliseconds or less, and even more preferably by about 250 milliseconds or less. In one embodiment, if there are two or more identical winning outcomes (e.g., if two or more systems get the same seed), the multiple winners will share in a pooled prize.

A number of methods can be used for generating periodic timing signals for broadcast of random number seeds. The embodiment depicted in Fig. 3 makes use of a periodic interrupt cycle of 10 milliseconds (1 centisecond). In this embodiment, the number of centiseconds to expire between broadcasts is stored in memory. When a period of 250 milliseconds is desired, the value stored in memory will thus be 25. At the beginning of the procedure this value (e.g. 25) is copied from memory into a counter 302. The counter is decremented 303 and 20 then the computer waits until an interrupt occurs 304. After the interrupt has occurred (i.e. after the passage of 10 milliseconds) it is determined whether the current value of the counter is zero 306. If not 308 the procedure returns to the "decrement counter" step 303. If the counter has been decremented to zero it is determined whether a broadcast flag has been set 310. This permits using a flag to delay broadcast of a random number seed, e.g. if the central computer and/or communication link is engaged in a different, higher priority task. If the 30 broadcast flag is not set, the computer returns to wait for the next interrupt cycle 304. Once the broadcast flag is set, the computer will generate a random number seed (using any of the plurality of random generation procedures well known to those of skill in the programming art) and broadcast the seed 312, properly formatted (Fig. 2) over the communication links 104.

Fig. 4 depicts a manner of using a random number seed in connection with a poker-type game. The procedure begins with activation of play in response to a user input 410 (such as a coin drop, a real or virtual button push, etc.). The gaming terminal microprocessor then determines 412 whether the communication link with the central computer appears to be currently active i.e. whether a random number seed has been received within the last 250 milliseconds. If the link appears to be lost, an appropriate "link lost" procedure will be implemented. Various options are available for this procedure. The microprocessor may freeze the operation of the terminal 414 preventing any further input or output, may, if desired, return money, or credit the account of the user 416 (or alternately may retain the wager), may notify the central computer and/or the casino, may display a signal light, generate a sound, and the like. In one embodiment, the microprocessor continues to monitor 55 for re-establishment of the link 418 (optionally within a predetermined period) and upon regaining the link, automatically continues play.

If it appears that the link is still good, the microprocessor uses the next-received random number seed (or, if desired, a previously-received random number seed, such as the next-to-most-recently received seed, a seed randomly selected from among the ten most recently received seeds or the like) and, on the basis of this seed, generates five different random numbers 422 in the range of 1 through 52. The microprocessor then displays images of playing cards 424 which correspond to the five random numbers that were generated. The microprocessor waits for a period of time to permit the user to select which, if any, of the cards to discard, optionally permitting another wager 426. Following the discard selection, the microprocessor must select draw cards to replace the discarded cards. These draw cards will be selected by generating between one and four random numbers (depending on the number of cards discarded) in the range of 1-52, but not including cards previously included in the deal. Although it would be possible to use the same seed that was used in connection with the deal, in one embodiment it is preferred to use a different seed for the random number generation for draw cards. It is believed that using a second random number both increases the perception of user choice (and thus increases the entertainment value) and also provides for a smaller likelihood of cheating. Accordingly, the device once again determines whether the communication link is still active 428. If the communication link is not active, the procedure branches to a link loss operation which may be identical to the first link loss operation or may be different for the deal and draw situations. If there has not been a loss of communication, the microprocessor uses the next random number seed received from the central computer to generate random numbers corresponding to draw cards to replace the discarded cards 432. The microprocessor then compares the five-card hand with a pay table to determine whether the hand is sufficiently good to justify a win or payoff 434. If there is a win determination, the microprocessor may take various actions such as crediting the account of the user, making an appropriate entry in a user's smart card, controlling a pay-out hopper to place coins into a pay-out tray, placing an appropriate pay-out display on the display screen, generating sounds, lights, and the like. The microprocessor then returns to the original state.

Fig. 5 is a flowchart similar in some respects, to the flowchart Fig. 4 but showing a procedure for playing a Keno game. In Fig. 5, after the user initiates play e.g. by making a wager 510, and choosing up to ten numbers in the range 1-80 512, the microprocessor checks to see whether the communication link is good 514. If not, the microprocessor institutes a "link lost" procedure which may include, e.g. freezing the gaming terminal 516 (i.e. refusing to accept further user input or to provide normal gaming output.) If the communication link is good (or if a lost link is recovered) the microprocessor uses the next seed received from the central computer to cal-

culate twenty different random numbers in the range of 1-80 518. The microprocessor then determines wins and losses by comparing the number of matches between the user-selected numbers and the generated numbers to a pay table and outputs the results e.g. by reporting to the central computer and/or casino computer, placing an appropriate indication on the display screen, crediting the user's account or smart card, outputting coins or other pay-out and the like 520.

Fig. 6 is a flowchart of a procedure similar to that depicted in Fig. 5 but used for playing a slot machine type game. In the embodiment of Fig. 6 after the user makes a wager 610 such as by inserting a coin in a coin slot, pushing a real or a virtual button, pulling a lever, and the like, the microprocessor determines whether the communication link is good 612. If the communication link is not good, the microprocessor institutes a "link lost" procedure which may include, e.g. freezing the gaming terminal 614. If the communication link is good and/or if a lost communication link is reestablished, the 20 microprocessor uses the next seed received from the central computer to calculate three different random numbers 616. Each of the random numbers is in a range corresponding to the number of stop positions on the three slot machine reels (or virtual reels, in the case 25 of an electronic slot machine). If there are more than three reels or virtual reels, more than three numbers will be generated. The microprocessor then displays the results such as by displaying a symbol associated with the stop position for each reel (or virtual reel) and deter- 30 mines wins/loss by comparing the symbols at the stop positions with the pay table and outputs the results 618. It should be recognized that other schemes for selecting reel stop positions using a random number may be apparent to one of skill in the art.

In light of the above description number of advantages the present invention can be seen. The invention provides for central generation of win/loss information for a plurality of gaming terminals, but still preserves entertainment value by providing the perception that selection of when and whether to play a particular terminal affects the outcome. Communication of the information is provided in such a way as to permit accounting, taking appropriate action when a communication link is lost, and guarding against cheating.

A number of variations and modifications of the invention can be used. Some aspects of the invention can used without using other aspects. For example, it is possible to provide rapid spaced-apart random number seeds without making transmission of the seeds strictly periodic. It is possible to transmit different seeds to different groups of terminals. It is possible to transmit different information at the same time by multiplexing messages over communication links. It is possible to provide for remote garning such as gaming using a dial-up terminal, communication over a global communication systems such as the Internet, communicating over telephone lines, television or other broadcast cable

ines.

Although the invention has been described by way of a preferred embodiment in certain variations and modifications other variations can also be used, the invention being defined by the following claims:

Claims

1. A method for using a gaming system comprising:

providing a central computer;

coupling said central computer to at least one gaming terminal having a terminal processor configured for playing a game;

transmitting a series of game outcome seeds from said central computer substantially simultaneously to each gaming terminal;

initiating play at a first of said plurality of gaming terminals by calculating a first random number in a range selected for said game of said first gaming terminal, in response to a user action occurring at a first time, wherein said first random number is based on a game outcome seed received at said first gaming terminal from said central computer at said first time; initiating play at a second of said plurality of gaming terminals by calculating a second random number in a range selected for said game at said gaming terminal, in response to a user action occurring at a second time, wherein said second random number is based on a game outcome seed received at said second gaming terminal from said central computer at said second time: and

wherein said terminal processors are configured such that when said first and second terminals are configured for playing an identical game when play is initiated on both at predetermined times and when said first and second game outcome seeds are identical, said first and second random numbers calculated by the terminal processors of said first and second gaming terminals will be identical.

- A method as claimed in claim 1 wherein said period is less than about 250 milliseconds.
 - A method as claimed in claim 1 wherein said central computer is coupled to a plurality of gaming terminals
 - The method as claimed in claim 3 wherein said games of at least two of said plurality of gaming terminals are different.
 - A method as claimed in claim 1 wherein said transmitting of a series of game outcome seeds occurring at predetermined times.

30

45

- 6. A method as claimed in claim 1 wherein said transmitting game outcome seeds are spaced apart by at least a predetermined period.
- 7. A method as claimed in claim 1 wherein said step of 5 transmitting over a communication link selected from among coaxial, telephone cable, fiber optics, microwave links, and infrared links.
- 8. A method as claimed in claim 7 wherein said communication link is used for transmitting a second type of information different from said random number seed.
- 9. A method as claimed in claim 8 wherein said second type of communication includes a polling signal transmitted from said central computer to at least a first of said gaming terminals.
- 10. A method as claimed in claim 8 wherein said sec- 20 ond type of communication link includes information sent from said gaming terminal to said central computer.
- 11. A method as claimed in claim 1 wherein said game 25 of at least one of said plurality of gaming terminals uses first and second random numbers based on first and second random number seeds received at said gaming terminal at first and second different times.
- 12. A method as claimed in claim 1 further comprising detecting loss of a communication link between said central computer and said gaming terminal.
- 13. A method as claimed in claim 12 further comprising suspending game play in response to said step of detecting.
- 14. A method as claimed in claim 12 further comprising returning or crediting wagers placed but not yet played in response to said detecting.
- 15. Apparatus for a gaming system comprising:

a central computer;

a plurality of gaming terminals coupled to said central computer by communication links, each terminal having a terminal processor configured for playing a game;

said central computer being programmed to transmit a series of random number seeds from said central computer substantially simultaneously to each of said plurality of gaming terminals, said transmitting of each of said random 55 number seeds being spaced apart by at least a predetermined period:

said terminal processor of each gaming termi-

nal being programmed to calculate at least a first random number in a range selected for said game of said gaming terminal in response to a user action based on a random number seed received from said central computer;

wherein said terminal processors are configured such that when first and second terminals are configured for playing identical games and when said first and second terminals receive identical random number seeds identical first and second random numbers will be calculated by the terminal processors of said first and second gaming terminals.

15 16. Apparatus for using a gaming system comprising:

a central computer:

a plurality of gaming terminal means, each terminal means having a terminal processor means configured for playing a game;

means for coupling said central computer to said plurality of said gaming terminals;

means for transmitting a series of random number seeds from said central computer substantially simultaneously to each of said plurality of gaming terminals, said transmitting of each of said random number seeds being spaced apart by at least a predetermined period:

means, in a first of said gaming terminals, for initiating play by calculating a first random number in a range selected for said game of said first gaming terminal, in response to a user action occurring at a first time, wherein said first random number is based on a random number seed received at said first gaming terminal from said central computer at said first time:

means in a second of said plurality of gaming terminals, for initiating play by calculating a second random number in a range selected for said game at said gaming terminal, in response to a user action occurring at a second time, wherein said second random number is based on a random number seed received at said second gaming terminal from said central computer at said second time;

wherein said terminal processors are configured such that when such first and second terminals are configured for playing identical games and when such first and second random number seeds are identical, said first and second random numbers calculated by the terminal processors of said first and second gaming terminals will be identical.

17. The apparatus of claim 16 wherein said means for transmitting a series of random number seeds includes a processor in said central computer and a stored computer program.

- Apparatus as claimed in claim 16 wherein said means in said first of said plurality of gaming terminals includes a processor and a stored computer program.
- 19. A method for using a gaming system comprising:

providing a central computer;
providing a plurality of gaming terminals;
transmitting a series of random number seeds
from said central computer to each of said plurality of gaming terminals;
15
receiving a user input at least a first of said
gaming terminals at a first time;
calculating a random number at said first gaming terminal based on one of said series of random number seeds wherein one of said
20
random number seeds is selected by said first
terminal on the basis of the time of its receipt
relative to said first time.

20. A method for playing a poker style game comprising:

providing a central computer;

providing a plurality of electronic terminals, each of said plurality of electronic terminals including a microprocessor and a memory wherein said memory stores a program for playing a poker style game and a pay table for determining a win/loss result;

transmitting a plurality of random number 35 seeds from said central computer to said electronic gaming terminal;

receiving a first user input at said first electronic terminal:

determining, in said first electronic terminal, whether the communication link between said first electronic terminal and said central computer is operable;

when said communication link is operable, calculating five deal random numbers in the range of 1-52 based on the next random number seed received from said central computer after said step of determining whether said communication link is operable;

displaying, on a display screen, coupled to said 60 electronic terminal, images of five cards corresponding to said five random numbers;

receiving an indication of a wager from said user in said first electronic terminal; receiving from said user an indication of cards which said user chooses to discard in said first electronic terminal:

determining whether said communication link

is operable;

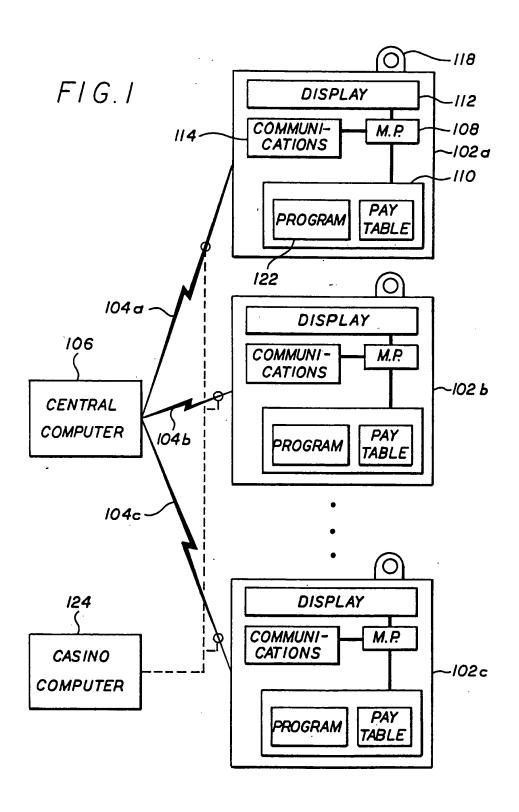
if said communication link is operable, calculating a number of draw random numbers equal to the number of cards selected as discard cards by said user in the range between 1-52, none of which are equal to said five deal random numbers to provide five hand random numbers based on the next seed received from said central computer after said step of determining whether said communication link is operable; determining a win/loss result by comparing said five hand numbers to said pay table and outputting the result thereof.

15 21. A method for using the gaming system comprising:

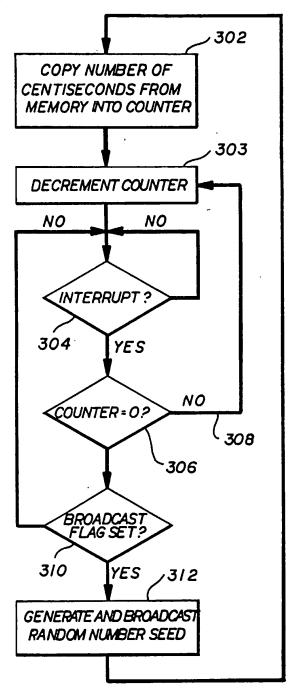
providing a central computer means for selecting random number seeds which are determinative of winning symbols or combinations of symbols:

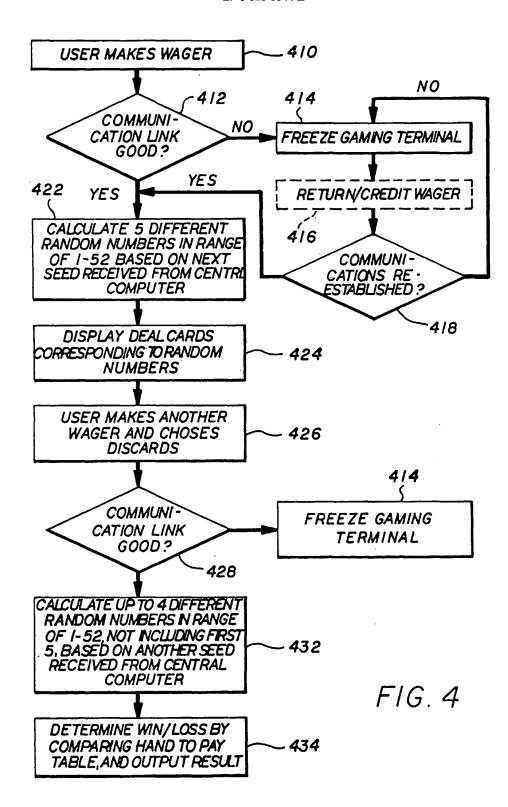
providing a plurality of electronic gaming terminals connected on-line to said central computer wherein said random number seeds are communicated from said central computer to said electronic terminals wherein the selection of random number seeds by said central computer is independent of any activation, play, or other manipulation by any user of an electronic terminal:

said electronic gaming terminal means incorporating a microprocessor that makes random selections of symbols for players, allows said players to make such selections, or draws symbols from a central repository which are communicated to such central computer and displays on a video screen winning symbols or combinations thereof wherein said electronic terminal does not select said winning symbols and wherein said winning symbols are determined on the basis of at least one random number seed communicated from said central computer to said electronic gaming terminal, said random number seed being one of a plurality of seeds transmitted from said central computer to said electronic terminal and when the decision regarding which of said plurality of random number seeds is used for determining said winning symbols is a function of when a user wagers or otherwise activates said electronic terminal.



F1G.3





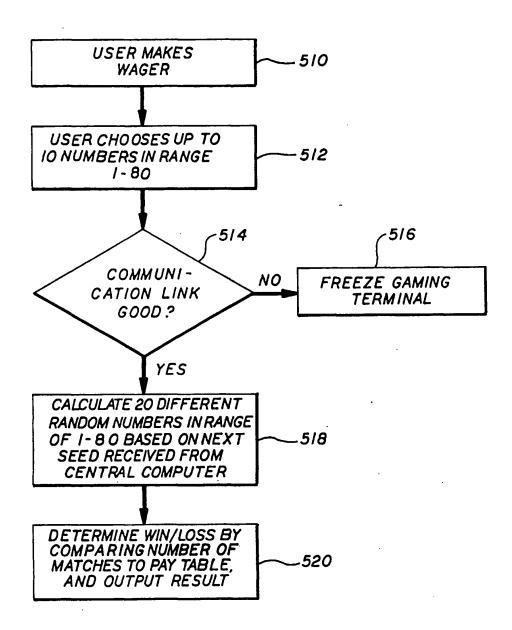
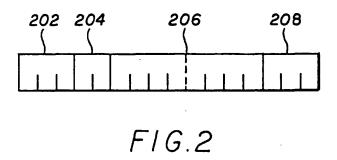
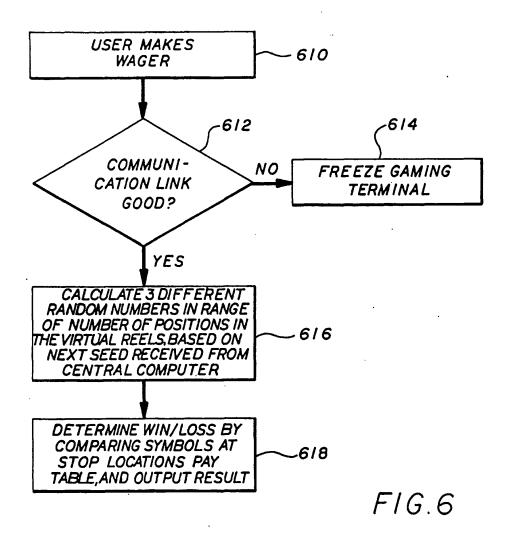


FIG.5







I hereby certify that this correspondence is being deposited with the U.S. Postal Service with sufficient postage as First Class Mail, in an envelope addressed to: Commissioner for Patents, P.O. Box 1450, Alexandria, VA 22313-1450, on the date shown below.

Dated: March 18, 2004

gnature: Jusan 13. Jens

IN THE UNITED STATES PATENT AND TRADEMARK OFFICE

re Patent Application of:

hridhar P. Joshi

Application No.: 09/688501

Art Unit: 3714

Filed: October 16, 2000

Examiner: Alex P. Rada

For: METHOD OF TRANSFERRING GAMING

DATA ON A GLOBAL COMPUTER

NETWORK

RECEIVED

REPLY TO OFFICE ACTION

MAR 3 0 2004

TECHNOLOGY CENTER R3700

Commissioner for Patents P.O. Box 1450 Alexandria, VA 22313-1450

Dear Sir:

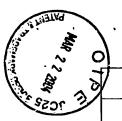
INTRODUCTORY COMMENTS

This is in response to the Office Action dated December 17, 2003. The shortened statutory period for reply is three months from the mailing date, i.e., by March 17, 2004. This response is being submitted with a petition for a one-month extension of time.

Amendments to the Claims are reflected in the listing of claims which begins on page 2 of this paper.

Remarks/Arguments begin on page 12 of this paper.

HOUSTON 305037v1 47079-00077



				-			
AMEN	DMENT T	[RANSMI	TTAL LE	TTER		Docket No. 47079-00077USPT	
Applicatio		Filing Date Examin October 16, 2000 Alex P. R			Examiner	Art Unit	
09/6885	3714						
oplicant(s): Shri	dhar P. Joshi						
vention: METHO	DD OF TRANS	FERRING GA	MING DATA	ON A GL	OBAL COM	IPUTER NETWORK	
	TC	THE COMMI	SSIONER FO	OR PATE	NTS		
ransmitted here	with is an ame	ndment in the	above-identif	ied applic	ation.		
he fee has been	calculated an	d is transmitted	d as shown b	elow.			
			S AS AMENI	DED			
	Claims Remaining After Amendment	Highest Number Previously Paid	Number Extra Claims Present	Ra	nte		
Total Claims	26	- 62 =	0	x	18	0	
Independent Claims	4	- 4 =	0	×	86	0	
Multiple Depend	ent Claims (ch	eck if applicabl	e)				
Other for Inless	o anaciful.	Extension for res	enance within fi	irst month		110.00	
Other fee (pleas				ast month			
TOTAL ADDIT	ONAL FEE FO	OR THIS AME	NDMENT:			110.00	
x Large Entity				Sn	nall Entity		
No additiona	Il fee is require	d for this ame	ndment.				
	ge Deposit According to the community of this should be community of this should be community or the community of the communi	count No. eet is enclosed		n the amo	unt of \$	<u> </u>	
X A check in the	ne amount of \$	110.00	to cover	the filing	fee is encl	osed.	
Payment by	credit card. F	orm PTO-2038	is attached.				
X The Director	is hereby auth	norized to char	ge and credit	Deposit A	Account No	10-0447	
		olicate copy of					
x Credit a	ny overpayme	nt.					
Charge a	any additional fi	ling or application	on processing	fees requi	red under 3	7 CFR 1.16 and 1.17.	
7	\sim 1	•					
- Mariel	Mayupu			Da	ated:	March 18, 2003	
Daniel G. Nguyen 1 1 Attorney Reg. No.: 42,933							
JENKENS & GILCHRIST, A PROFESSIONAL CORPORATION							
225 W. Washington, Ste. 2600							
Chicago, Illinois 60606-3418 (312) 425-8513 RECEIVED							
, , , , , , , ,							
					MAR	3 0 2004	
				TE	CHNOLOG	Y CENTER R3700	
				11.	-OF INCLU	II CENTEN H3/UU	

HOUSTON 305034v1 47079-00077

AMENDMENTS TO THE CLAIMS

Listing of Claims:

This listing of claims will replace all prior versions and listing of claims in the application.

1-21. (Cancelled)

22. (Withdrawn) A method for transferring gaming data on a global computer network comprising:

receiving player identification information from outside of a gaming establishment;

analyzing said player identification information;

requesting player input regarding a random event;

receiving and analyzing said input;

generating a random number within said gaming establishment;

interpreting said random number to determine a text or graphical outcome; and

transmitting said outcome to a player through said global computer network.

23. (Withdrawn) The method of Claim 22, wherein said random event takes place in a

microprocessor within a gaming machine located within said gaming establishment.

24. (Withdrawn) The method of Claim 22, wherein said random event takes place in a

microprocessor within a gaming establishment server.

25. (Withdrawn) The method of Claim 22, wherein said global computer network is the Internet.

26. (Withdrawn) A method of receiving transferred data via a global computer network, comprising:

accessing a global computer network from outside a gaming establishment;

inputting identification information into said global computer network;

gaining access to a server within said gaming establishment;

requesting the generation of a random number, said random number being generated from within said gaming establishment; and

receiving a text or graphical outcome of said random number generation via said global computer network.

- 27. (Withdrawn) The method of Claim 26, wherein said global computer network is the Internet.
- 28. (Withdrawn) The method of Claim 26, wherein said generation of said random number is accomplished at a gaming machine within said gaming establishment.
- 29. (Withdrawn) The method of Claim 26, wherein said generation of said random number is accomplished at a gaming establishment server.
- 30. (Withdrawn) The method of Claim 26, wherein the step of receiving is accomplished via said global computer network.

31. (Withdrawn) The method of Claim 26, wherein the step of receiving is accomplished through the Internet.

32. (Withdrawn) An interactive site on a global computer network comprising:

a page including one or more game choices to allow a player to participate in a remote random event;

data means to input data;

outcome means to receive text or graphical outcomes of a remote random event; and notification means to notify said player of said outcomes.

- 33. (Withdrawn) The interactive web site of Claim 32, wherein said page is an Internet-based World Wide Web page.
- 34. (Withdrawn) The interactive web site of Claim 32, wherein said remote random event occurs in a slot machine.

35-36. (Cancelled)

37. (Currently Amended) A remote gaming method comprising:

accessing, via a remote terminal, a gaming site on a global computer network connected to said remote terminal;

providing, via said remote terminal, personal identification information to said gaming site;

selecting, via said remote terminal, a game of chance on a gaming machine located at a gaming establishment for remote play, said remote terminal being located outside said gaming establishment;

placing, via said remote terminal, a wager for playing said selected game; and receiving randomly-generated text or graphical outcome data at said remote terminal for said selected game, said outcome data being generated by the gaming machine at said gaming establishment and relayed to said gaming site through a gaming server connected to said gaming site.

38. (Previously Amended) A remote gaming method using a gaming server, a remote terminal, and a gaming site on a global computer network, said gaming server being located at a gaming establishment, said remote terminal being located outside said gaming establishment, said gaming site being provided on said global computer network, the method comprising:

receiving, at said gaming server, personal identification information, game selection information, and wager information from a player accessing said gaming site via said remote terminal, said remote terminal being connected to said global computer network;

randomly generating outcome data at a gaming machine communicatively coupled to said gaming server, said outcome data being generated for a game selected

according to said game selection information, said gaming machine being located at said gaming establishment;

receiving said outcome data at said gaming server; and

transmitting said outcome data from said gaming server to said gaming site for display to said player on said remote terminal in text or graphical form.

39. (Previously Presented) A method for playing a gaming machine located inside a gaming establishment from a remote terminal located outside the gaming establishment comprising:

establishing a communication link between said remote terminal and a gaming site on a global computer network, said gaming site in communication with a gaming server for collecting outcome data from gaming machines located inside the gaming establishment;

selecting a gaming machine at said gaming establishment using said remote terminal; making a wager to play the selected gaming machine;

receiving outcome data, including game outcome, at said remote terminal resulting from a play of said gaming machine; and

generating a payout if said game outcome meets predetermined criteria.

- 40. (Previously Presented) The method of claim 39 wherein said outcome data comprises information identifying the value of said payout; and further comprising the step of using said payout information to simulate a display of said game outcome at said remote location.
- 41. (Previously Presented) The method of claim 39 further comprising using said outcome data to simulate a display of said game outcome on said remote terminal.

6

42. (Previously Presented) The method of claim 39, wherein said selected gaming machine

comprises a slot machine and wherein said game outcome data includes a reel position.

43. (Previously Presented) The method of claim 39 wherein said selected gaming machine

comprises a video poker machine including a display for displaying a poker hand.

44. (Previously Presented) The method of claim 39 wherein said step of receiving outcome

data includes receiving outcome data from a plurality of gaming machines for remote play.

45. (Previously Presented) The method of claim 44 wherein said step of receiving outcome

data includes receiving a gaming machine identifier.

46. (Previously Presented) The method of claim 44 wherein said step of receiving outcome

data includes receiving a gaming machine type.

47. (Previously Presented) The method of claim 44 wherein said step of receiving outcome

data includes receiving player preferences.

48. (Previously Presented) The method of claim 39 wherein said selected gaming machine

comprises a slot machine and wherein said game outcome comprises information identifying a

reel position of said gaming machine; and further comprising the step of using said outcome

information to display said reel position on said remote terminal.

7

49. (Previously Presented) The method of claim 39 and further including the steps of receiving a player identifier; and transmitting said player identifier for identification of said player.

- 50. (Previously Presented) The method of claim 39 wherein said game outcome results from the server initiating game play on the selected gaming machine.
- 51. (Previously Presented) The method of claim 39 wherein said game outcome results from the manual game play on the selected gaming machine.

52. (Previously Presented) A remote computer for the remote play of a local gaming machine located within a gaming establishment and connected to a gaming server, the remote computer being located outside said gaming establishment, said remote computer connected to a gaming site through a global computing network served by said gaming server, said remote computer comprising:

a microprocessor;

memory connected to said microprocessor and including instructions for controlling said microprocessor; and

said microprocessor being operative with said instructions in said memory to:

receive information identifying a plurality of local gaming machines located within said gaming establishment from a gaming server;

transmit data selecting of at least one said plurality of local gaming machines for remote play;

receive a text or graphical outcome resulting from a local play of each said selected local gaming machine; and

generate a payout if said outcome meets predetermined criteria.

- 53. (Previously Presented) The remote computer of claim 52 wherein said selected gaming machine comprises a slot machine and wherein said outcome includes a reel position.
- 54. (Previously Presented) The remote computer of claim 52 wherein said operation of receiving information includes receiving information selecting at least two of said plurality of local gaming machines for remote play.

55. (Previously Presented) The remote computer of claim 52 wherein said operation of

receiving information includes receiving a gaming machine identifier.

56. (Previously Presented) The remote computer of claim 52 wherein said operation of

receiving information includes receiving a gaming machine type.

57. (Previously Presented) The remote computer of claim 52 wherein said operation of

receiving information includes receiving player preferences.

58. (Previously Presented) The remote computer of claim 52 wherein said selected gaming

machine comprises a video poker machine including a display for displaying a poker hand.

59. (Previously Presented) The remote computer of claim 52 wherein said outcome

comprises data identifying the value of said payout; and further comprising the operation of

using said payout data to simulate a display of said outcome at said remote location.

60. (Previously Presented) The remote computer of claim 52 wherein said outcome

comprises information identifying a reel position of said selected gaming machine; and further

comprising the operation of using said outcome data to display said reel position at said remote

location.

61. (Previously Presented) The remote computer of claim 52 further including the operations

of: receiving a player identifier; and transmitting said player identifier for identification of said

player.

10

HOUSTON 305037v1 47079-00077

62. (Currently Amended) A remote computer located outside a gaming establishment, said gaming establishment having a plurality of gaming machines linked by a gaming server, said remote computer connected to a gaming site through a global computing network served by said gaming server comprising:

means for receiving information identifying a plurality of local gaming machines each engaged in play within said gaming establishment;

means for transmitting data from <u>said remote computer for</u> selecting at least one of said plurality of local gaming machines for information transfer;

means for receiving a text or graphical outcome resulting from a play of said selected local gaming machines; and

means for generating a payout if said outcome meets predetermined criteria.

REMARKS

Claims 37-62 were pending in this application. Claims 1-21, 35 and 36 were previously cancelled. Claims 22-34 were previously withdrawn. Claims 39-62 were previously added.

Claims 37 is currently amended in order to clarify that the outcome data is relayed to the gaming site through a gaming server connected to said gaming site. Support for the amendment may be found throughout the specification in general and at least on page 8, lines 7-9.

Claim 62 is currently amended in order to clarify that data is being transmitted from a remote computer. Support for the amendment may be found throughout the specification in general and at least on page 13, lines 3-5.

Claim Rejections Over Roseman - 35 U.S.C. § 102

Claims 37 and 38 were rejected under 35 U.S.C. § 102(e) as being anticipated by U.S. Patent No. 6,012,984 to Roseman ("Roseman"). The Office Action alleges that Roseman discloses the invention. In particular, as the Applicant understands it, the Examiner urges that the Roseman gaming server may be interpreted as a "gaming machine." (Office Action, page 3, lines 3-5.) Even assuming the Examiner is correct, the Applicant respectfully traverses the rejection on the basis that significant claim features and limitations are still missing from Roseman.

Claim 37, for example, can be distinguished from Roseman by the fact that it uses a gaming machine to generate random game outcomes that are subsequently relayed to a gaming site. The claim presently states "...said outcome data being generated by the gaming machine at said gaming establishment and relayed to said gaming site." The outcomes are then received by remote terminals that have accessed the gaming site. Thus, Claim 37 requires a gaming machine that is a separate element from the gaming site.

Roseman, in contrast, does not use a gaming machine to generate the random outcomes. Instead, Roseman uses a gaming server that provides web pages to a plurality of

clients terminals (see, e.g., col. 5, lines 12-23). In this regard, the Roseman gaming server essentially functions as a gaming site. Therefore, to the extent the Roseman gaming server may be considered a "gaming machine," as urged by the Examiner, the Roseman "gaming machine" and the Roseman gaming site are one and the same. Consequently, Roseman is missing a fundamental limitation included in independent Claim 37, i.e., a gaming machine that is a separate element from the gaming site.

Claim 38 can also be distinguished from Roseman by its use of a gaming machine that is separate from a gaming site. In addition, Claim 38 states "...generating outcome data at a gaming machine communicatively coupled to said gaming server..." Thus, the gaming server in Claim 38 is also a separate element from the gaming machine. To the extent the Roseman gaming server may be considered a "gaming machine," as urged by the Examiner, the gaming server and the "gaming machine" would not be separate elements.

Accordingly, for at least the reasons stated above, withdrawal of the rejection against Claims 37 and 38 over Roseman is respectfully requested.

Claim Rejections Over Wiltshire In View Of Walker - 35 U.S.C. § 103(a)

Claims 37-62 were rejected under 35 U.S.C. § 103(a) as being unpatentable over U.S. Patent No. 6,001,016 to Walker ("Walker") in view of U.S. Patent No. 6,409,602 to Wiltshire ("Wiltshire"). The Examiner alleges that Walker discloses the claimed invention except that:

Walker does not expressly disclose the communication link between the remote terminal and a gaming site on a global computer network (Internet) and receiving text or graphical outcome data at the remote terminal for the selected came as recited in claims 37-39, 52, and 62; the game outcome results from the server initiating game play on the selected gaming machine as recited in claim 50; the outcome results from the manual game play on the selected gaming machine as recited in claim 51; receiving information includes receiving information selecting at least two plurality of local gaining machines for remote play as recited in claim 54. Office Action, page 4, lines 13-19.

The Examiner contends, however, that Wiltshire teaches these aspects of the claimed invention, and that it would have been obvious to one of ordinary skill in the art at the time the invention was made to modify Walker with the teachings of Wiltshire in order to allow players to participate in different casino types games from a secure and tamperproof computer gaming system. Even assuming that there is motivation to combine Walker and Wiltshire, the Applicant

respectfully traverses the rejection on the basis that significant claim features and limitations are missing from the proposed combination.

For example, all of the independent claims (Claims 37-39, 52, and 62) recite a gaming site that is connected to or otherwise in communication with a gaming server (or the use of these elements). That is, the claims require a gaming site that is separate from the gaming server. The relevant portions of the claims are reproduced below for the Examiner's convenience. Note that Claim 62 is written in means-plus-function form and must be construed to cover the corresponding structures disclosed in the specification, including the gaming site and the gaming server. 35 U.S.C. § 112, ¶ 6.

- Claim 37: "...receiving randomly-generated text or graphical outcome data at said remote terminal for said selected game, said outcome data being generated by the gaming machine at said gaming establishment and relayed to said gaming site through a gaming server connected to said gaming site."
- Claim 38: "...transmitting said outcome data from said gaming server to said gaming site for display to said player on said remote terminal in text or graphical form."
- Claim 39: "...said gaming site in communication with a gaming server for collecting outcome data from gaming machines located inside the gaming establishment..."
- Claim 52 (preamble): "...said remote computer connected to a gaming site through a global computing network served by said gaming server..."
- Claim 62: "...means for receiving a text or graphical outcome resulting from a play of said selected local gaming machines..."

In contrast, neither Walker nor Wiltshire discloses a gaming site that is separate from a gaming server (or the use of these elements). Walker merely discloses a server that is connected to multiple slot machines over a local area network (see, e.g., col. 3, lines 60-63; col. 4, lines 2-5; and Figure 1). Likewise, Wiltshire merely discloses a server that is connected to a plurality of remote clients machine via a network interface and communication pathways (see, e.g., col. 3, lines 61-66; and Figure 1D). Nowhere does Walker or Wiltshire (or any other art of

record), taken alone or in combination, disclose both a gaming site and a gaming server as elements, as recited in the independent claims.

Furthermore, all the independent claims expressly state that the remote terminal or remote computer is located **outside the gaming establishment**. In contrast, Walker appears to teach that that the remote wagering terminal is located right there on the premises of the gaming establishment. For example, Walker teaches that "each" remote wagering terminal has a hopper for dispensing coins (see, e.g., col. 7, lines 54-56). Such a hopper would be need to be maintained and refilled from time to time with an appropriate amount of coins. It would be extremely difficult to effect such maintenance unless the remote wagering terminal was located right there on the premises. This positions is further supported by the statement in Walker that the player will be provided with a "map of all slots machines" (see, e.g., col. 9, lines 36-38. Such a map would only be useful if the player (hence, the remote wagering terminal) was right there on the premises.

As for Claims 40-51 and 53-61, although they recite independently allowable subject matter, these claims depend from independent Claims 37-39, 52, and 62, and are therefore allowable for at least the reasons stated above.

Accordingly, withdrawal of the rejection against Claims 37-62 over Walker in view of Wiltshire is respectively requested.

CONCLUSION

In view of the above, each of the presently pending claims in this application is believed to be in immediate condition for allowance. Accordingly, the Examiner is respectfully requested to pass this application to issue.

Dated:

Respectfully submitted,

Daniel G. Nguyen

Registration No.: 42,933

JENKENS & GILCHRIST, A PROFESSIONAL

CORPORATION

225 W. Washington, Ste. 2600

Chicago, Illinois 60606-3418

(312) 425-3900

(312) 425-3909 (Fax)

20
6885
ري 2
900
8

Under the Paperwork Reduction Act of 1995, no persons are required to respond to a collection of in	formation unless if displays a valid OMB control number
ETITION FOR EYTENSION OF TIME LINDER 37 CER 1 136/2)	Docket No. (Optional)

In re Application of Shridhar P. Joshi Application Number	PETITION FOR EXTENSION OF	TIME UNDER	37 CFR 1.136(a)	4707	79-00077USPT
Application Number 09/688501 METHOD OF TRANSFERRING GAMING DATA ON A GLOBAL For: COMPUTER NETWORK Art Unit 3714 Examiner Alex P. Rada This is a request under the provisions of 37 CFR 1.136(a) to extend the period for filing a reply in the above dentified application. The requested extension and appropriate non-small-entity fee are as follows (check time period desired): X One month (37 CFR 1.17(a)(1)) Two months (37 CFR 1.17(a)(2)) Three months (37 CFR 1.17(a)(3)) Four months (37 CFR 1.17(a)(4)) Five months (37 CFR 1.17(a)(4)) Five months (37 CFR 1.17(a)(5)) Applicant claims small entity status. See 37 CFR 1.27. Therefore, the fee amount shown above is reduced by one-half, and the resulting fee is: \$ X A check in the amount of the fee is enclosed. Payment by credit card. Form PTO-2038 is attached. The Director has already been authorized to charge fees in this application to a Deposit Account. X The Director is hereby authorized to charge any fees which may be required, or credit any overpayment, to Deposit Account Number 10-0447 I have enclosed a duplicate copy of this sheet. I am the applicant/inventor. assignee of record of the entire interest. See 37 CFR 3.71. Statement under 37 CFR 3.73(b) is enclosed. (Form PTO/SB/96). attorney or agent of record. Registration Number X attorney or agent of record. Registration Number Signature of all the inventors or assignees of record of the entire interest or their representative(s) are required. Submit multiple forms if more than easignature is required, see below.	0 183 (kg	In re Applicati	ion of Shridhar	P. Joshi		
For: COMPUTER NETWORK Art Unit 3714 Examiner Alex P. Rada This is a request under the provisions of 37 CFR 1.136(a) to extend the period for filling a reply in the above dentified application. The requested extension and appropriate non-small-entity fee are as follows (check time period desired): One month (37 CFR 1.17(a)(1))	Editor & Mark	Application N			1	October 16, 2000
This is a request under the provisions of 37 CFR 1.136(a) to extend the period for filing a reply in the above dentified application. The requested extension and appropriate non-small-entity fee are as follows (check time period desired): X	The state of				SAMING D	ATA ON A GLOBAL
dentified application. The requested extension and appropriate non-small-entity fee are as follows (check time period desired): X	850r 70	Art Unit	3714	Exami	ner	Alex P. Rada
The requested extension and appropriate non-small-entity fee are as follows (check time period desired): X One month (37 CFR 1.17(a)(1)) RECEIVED \$ 110.00 Two months (37 CFR 1.17(a)(2)) MAR 3 0 2004 \$ \$ \$ \$ \$ \$ \$ \$ \$ \$ \$ \$ \$ \$ \$ \$ \$ \$		of 37 CFR 1.13	36(a) to extend the	period for	r filing a re	ply in the above
Two months (37 CFR 1.17(a)(2)) Three months (37 CFR 1.17(a)(3)) Four months (37 CFR 1.17(a)(4)) Five months (37 CFR 1.17(a)(5)) TECHNOLOGY CENTER R3700 Applicant claims small entity status. See 37 CFR 1.27. Therefore, the fee amount shown above is reduced by one-half, and the resulting fee is: \$ X A check in the amount of the fee is enclosed. Payment by credit card. Form PTO-2038 is attached. The Director has already been authorized to charge fees in this application to a Deposit Account. X The Director is hereby authorized to charge any fees which may be required, or credit any overpayment, to Deposit Account Number I have enclosed a duplicate copy of this sheet. I am the applicant/inventor. assignee of record of the entire interest. See 37 CFR 3.71. Statement under 37 CFR 3.73(b) is enclosed. (Form PTO/SB/96). attorney or agent under 37 CFR 1.34(a). Registration number if acting under 37 CFR 1.34(a). Registration number if acting under 37 CFR 1.34(a). Date (713) 951-3354 Telephone Number Daniel G. Nguyen Typed or printed name NOTE: Signatures of all the Inventors or assignees of record of the entire interest or their representative(s) are required. Submit multiple forms if more than one signature is required, see below	• •	riate non-small-e	entity fee are as fol	lows (che	ck time pe	eriod desired):
Three months (37 CFR 1.17(a)(3)) Four months (37 CFR 1.17(a)(4)) Five months (37 CFR 1.17(a)(5)) Applicant claims small entity status. See 37 CFR 1.27. Therefore, the fee amount shown above is reduced by one-half, and the resulting fee is: \$ X A check in the amount of the fee is enclosed. Payment by credit card. Form PTO-2038 is attached. The Director has already been authorized to charge fees in this application to a Deposit Account. X The Director is hereby authorized to charge any fees which may be required, or credit any overpayment, to Deposit Account Number I have enclosed a duplicate copy of this sheet. I am the applicant/inventor. assignee of record of the entire interest. See 37 CFR 3.71. Statement under 37 CFR 3.73(b) is enclosed. (Form PTO/SB/96). attorney or agent of record. Registration Number X attorney or agent under 37 CFR 1.34(a). Registration number if acting under 37 CFR 1.34(a). Registration number if acting under 37 CFR 1.34(a). Daniel G. Nguyen Typed or printed name NOTE: Signatures of all the inventors or assignees of record of the entire interest or their representative(s) are required. Submit multiple forms if more than one signature is required, see below	X One month (37 CFR 1.17	7(a)(1))			\$	110.00
Four months (37 CFR 1.17(a)(4)) Five months (37 CFR 1.17(a)(5)) Applicant claims small entity status. See 37 CFR 1.27. Therefore, the fee amount shown above is reduced by one-half, and the resulting fee is: \$ X A check in the amount of the fee is enclosed. Payment by credit card. Form PTO-2038 is attached. The Director has already been authorized to charge fees in this application to a Deposit Account. X The Director is hereby authorized to charge any fees which may be required, or credit any overpayment, to Deposit Account Number I have enclosed a duplicate copy of this sheet. I am the applicant/inventor. assignee of record of the entire interest. See 37 CFR 3.71. Statement under 37 CFR 3.73(b) is enclosed. (Form PTO/SB/96). attorney or agent of record. Registration Number X attorney or agent under 37 CFR 1.34(a). Registration number if acting under 37 CFR 1.34(a) Account Number Date (713) 951-3354 Telephone Number Typed or printed name NOTE: Signatures of all the Inventors or assignees of record of the entire interest or their representative(s) are required. Submit multiple forms if more than one signature is required, see below	Two months (37 CFR 1.1	17(a)(2))	RECEI	VEL) <u> </u>	
Four months (37 CFR 1.17(a)(4)) Five months (37 CFR 1.17(a)(5)) TECHNOLOGY CENTER R3700 Applicant claims small entity status. See 37 CFR 1.27. Therefore, the fee amount shown above is reduced by one-half, and the resulting fee is: \$ X A check in the amount of the fee is enclosed. Payment by credit card. Form PTO-2038 is attached. The Director has already been authorized to charge fees in this application to a Deposit Account. X The Director is hereby authorized to charge any fees which may be required, or credit any overpayment, to Deposit Account Number 10-0447 I have enclosed a duplicate copy of this sheet. I am the applicant/inventor. assignee of record of the entire interest. See 37 CFR 3.71. Statement under 37 CFR 3.73(b) is enclosed. (Form PTO/SB/96). attorney or agent of record. Registration Number X attorney or agent under 37 CFR 1.34(a). Registration number if acting under 37 CFR 1.34(a) Ageistration number if acting under 37 CFR 1.34(a) Date (713) 951-3354 Telephone Number Typed or printed name NOTE: Signatures of all the inventors or assignees of record of the entire interest or their representative(s) are required. Submit multiple forms if more than one signature is required, see below	Three months (37 CFR 1	.17(a)(3))	MAR 3 0	2004	\$	
Applicant claims small entity status. See 37 CFR 1.27. Therefore, the fee amount shown above is reduced by one-half, and the resulting fee is: \$ X A check in the amount of the fee is enclosed. Payment by credit card. Form PTO-2038 is attached. The Director has already been authorized to charge fees in this application to a Deposit Account. X The Director is hereby authorized to charge any fees which may be required, or credit any overpayment, to Deposit Account Number 10-0447 I have enclosed a duplicate copy of this sheet. I am the applicant/inventor. assignee of record of the entire interest. See 37 CFR 3.71. Statement under 37 CFR 3.73(b) is enclosed. (Form PTO/SB/96). attorney or agent of record. Registration Number attorney or agent under 37 CFR 1.34(a). Registration number if acting under 37 CFR 1.34(a) March 18, 2004 Date (713) 951-3354 Daniel G. Nguyen Typed or printed name NOTE: Signatures of all the inventors or assignees of record of the entire interest or their representative(s) are required. Submit multiple forms if more than one signature is required, see below	Four months (37 CFR 1.					<u> </u>
reduced by one-half, and the resulting fee is: \$ X A check in the amount of the fee is enclosed. Payment by credit card. Form PTO-2038 is attached. The Director has already been authorized to charge fees in this application to a Deposit Account. X The Director is hereby authorized to charge any fees which may be required, or credit any overpayment, to Deposit Account Number 10-0447 I have enclosed a duplicate copy of this sheet. I am the applicant/inventor. assignee of record of the entire interest. See 37 CFR 3.71. Statement under 37 CFR 3.73(b) is enclosed. (Form PTO/SB/96). attorney or agent of record. Registration Number X attorney or agent under 37 CFR 1.34(a). Registration number if acting under 37 CFR 1.34(a) 42,933 March 18, 2004 Date (713) 951-3354 Telephone Number NOTE: Signatures of all the inventors or assignees of record of the entire interest or their representative(s) are required. Submit multiple forms if more than one signature is required, see below	Five months (37 CFR 1.1	7(a)(5))	rechnology ce	NIER KS	700 s	
assignee of record of the entire interest. See 37 CFR 3.71. Statement under 37 CFR 3.73(b) is enclosed. (Form PTO/SB/96). attorney or agent of record. Registration Number x attorney or agent under 37 CFR 1.34(a). Registration number if acting under 37 CFR 1.34(a) March 18, 2004 Date (713) 951-3354 Daniel G. Nguyen Telephone Number NOTE: Signatures of all the inventors or assignees of record of the entire interest or their representative(s) are required. Submit multiple forms if more than one signature is required, see below	The Director is hereby authoriz overpayment, to Deposit Acco	zed to charge ar unt Number	ny fees which may 10-0447	•	•	
Statement under 37 CFR 3.73(b) is enclosed. (Form PTO/SB/96). attorney or agent of record. Registration Number x attorney or agent under 37 CFR 1.34(a). Registration number if acting under 37 CFR 1.34(a) 42,933 March 18, 2004 Date (713) 951-3354 Telephone Number NOTE: Signatures of all the inventors or assignees of record of the entire interest or their representative(s) are required. Submit multiple forms if more than one signature is required, see below	applicativitivettor					
Attorney or agent under 37 CFR 1.34(a). Registration number if acting under 37 CFR 1.34(a) March 18, 2004 Date (713) 951-3354 Telephone Number NOTE: Signatures of all the Inventors or assignees of record of the entire interest or their representative(s) are required. Submit multiple forms if more than one signature is required, see below					/SB/96).	
March 18, 2004 Date (713) 951-3354 Telephone Number NOTE: Signatures of all the inventors or assignees of record of the entire interest or their representative(s) are required. Submit multiple forms if more than one signature is required, see below	attorney or agent	of record. Regi	stration Number			
March 18, 2004 Date (713) 951-3354 Telephone Number NOTE: Signatures of all the inventors or assignees of record of the entire interest or their representative(s) are required. Submit multiple forms if more than one signature is required, see below	attorney or agent		· •		000	
Date Sighature (713) 951-3354 Daniel G. Nguyen Telephone Number NOTE: Signatures of all the Inventors or assignees of record of the entire interest or their representative(s) are required. Submit multiple forms if more than one signature is required, see below	•	er if acting under	37 CFR 1.34(a) _	<u>42</u>	,933 \	
Telephone Number NOTE: Signatures of all the inventors or assignees of record of the entire interest or their representative(s) are required. Submit multiple forms if more than one signature is required, see below				ml -	Signature	
NOTE: Signatures of all the inventors or assignees of record of the entire interest or their representative(s) are required. Submit multiple forms if more than one signature is required, see below					niel G. Ng	uyen
than one signature is required, see below	·			• •	•	
Total of forms are submitted.	NOTE: Signatures of all the inventors or assignature is required, see below	nees of record of the e	entire interest or their repre	esentative(s)	are required.	Submit multiple forms if more
	Total of 1	forms are subm	itted.			

I hereby certify that this correspondence is being deposited with the U.S. Postal Service with sufficient postage as First Class Mail, in an envelope addressed to: Commissioner for Patents, P.O. Box 1450, Alexandria, VA 22313-1450, on the date shown below.

1

Dated: March 18, 2004

03/23/2004 JADDO1

PTO/SB/21 (08-03)

Approved for use through 07/31/2006. OMB 0651/4031
U.S. Patent and Trademark Office: U.S. DEPARTMENT OF COMMERCE

and to a collection of information unless it displays a valid OMB control number. Application Number 09/688501 Filing Date **TRANSMITTAL** October 16, 2000 First Named Inventor **FORM** Shridhar P. Joshi Art Unit (to be used for all correspondence after initial filing) Examiner Name Alex P. Rada Attorney Docket Number 23 47079-00077USPT Total Number of Pages in This Submission ENCLOSURES (Check all that apply) After Allowance Communication x | Fee Transmittal Form Drawing(s) to Group Appeal Communication to Board of x Fee Attached Licensing-related Papers Appeals and Interferences Appeal Communication to Group x Amendment/Reply Petition (Appeal Notice, Brief, Reply Brief) Petition to Convert to a After Final Proprietary Information Provisional Application Power of Attorney, Revocation Affidavits/declaration(s) Status Letter Change of Correspondence Address Other Enclosure(s) (please X Other Endow: x Extension of Time Request Terminal Disclaimer Express Abandonment Request Request for Refund Check for \$110 #158088 Certificate of Mailing 1.8 CD, Number of CD(s) Information Disclosure Statement Certified Copy of Priority Document(s) Remarks Response to Missing Parts/ Incomplete Application RECEIVED Response to Missing Parts under 37 CFR 1.52 or 1.53 MAR 3 0 2004 TECHNOLOGY CENTER R3700 SIGNATURE OF APPLICANT, ATTORNEY, OR AGENT JENKENS & GILCHRIST, A PROFESSIONAL CORPORATION Firm Daniel G. Nguyen Reg. No. 42,933 Individual name Signature March 18, 2004

HOUSTON 305033v1 47079-00077

Date

DE JOSEPHER PROPERTY

PTO/SB/17 (10-03)
Approved for use through 7/31/2006. OMB 0651-0032
U.S. Patent and Trademark Office; U.S. DEPARTMENT OF COMMERCE bond to a collection of information unless it displays a valid OMB control employed.

Under the	Paperwork Reduction A	4CT 01 1995	, no persons	are requi	rea to r	espona t	D a con	ection o				DO OMB CO	iuroi numbe
FF	FTRAN	12L	/ITT	'ΔΙ						lete if Kr			
	FEE TRANSMITTAL				Application Number			"	09/688501				
	for FY	/ 20	111			Filing	Date			October 1	16, 200	0	_
Effective 10/01/2003, Patent fees are subject to annual revision.				First I	Vamed	Inver	ntor	Shridhar	P. Josh	i			
Ellec	tive 10/01/2003, Paterit let	es are subje	a to annuar r	evision.		Exam	iner Na	ame		Alex P. R	ada		
Apı	plicant claims small en	tity status.	See 37 CF	R 1.27		Art Ur	nit			3714			
TOTAL A	MOUNT OF PAYME	NT	(\$) 11	0.00				cket No	,	47079-00	077US	PΤ	
			<u> </u>			1 1110111	,		<u> </u>	-			
MEI	Credit N		7 7	"				ree	CALCUL	ATION (co	nunuea)	· · · · · · · · · · · · · · · · · · ·	
X Check		Money Order	Other	None	3. A	DDITIO	ONAL	FEES					
Depos	sit Account:												
Deposit	40.04					e Entity		Entity	-				
Account Number	10-04	147			Fee Code	Fee (\$)	Fee Code	Fee (\$)		Fee Desc	ription		Fee Paid
Deposit [Jenkens & G	ilchrist			1051	130	2051	65	Sumbaraa	lata filipa fo	o or oath		
Account Name	Professional C									– late filing fe			-
	is authorized to: (chec				1052	50	2052	25	sheet.	 late provision 	яагшид і	iee or cover	
Charge	fee(s) indicated below	X Cre	dit any overpa	ayments	1053	130	1053	130	Non-English	h specificatio	n		
X Charge	any additional fee(s) or an	v undernav	ment of feets	,	1812	2,520	1812	2,520	-	equest for <i>ex p</i>		mination	
H	, 230,000 to 100(0) to th	., snacipay		,	1804	920*	1804	920*		publication of			
	fee(s) indicated below, ex	•	e filing fee		1604	920	1604		Examiner a	ction			
to the above	-identified deposit accou	int.			1805	1,840*	1805	1,840*	Examiner a	publication of	or SIR and	Γ	
	FEE CALCU	LATION			1251	110	2251	55	Extension for	or reply within	n first mon	th	110.00
	FILING FEE				1252	420	2252	210		or reply within			
Large Entity Fee Fee		e Descript	lon Fo	e Paid	1253	950	2253	475		or reply within			
Code (\$)	Code (\$)	e Descript	<u></u>	Fraid	1254	1,480	2254	740	Extension f	or reply within	n fourth me	onth	
1001 770	1	ity filing fee	ļ		1255	2,010	2255			or reply within	i fifth mon	th	
1002 340		sign filing fe			1401	330	2401	165	Notice of A		_		<u> </u>
1003 530		nt filing fee			1402 1403	330 290	2402	165	-	of in support o	f an appea	al	<u> </u>
1004 770 1005 160		ssue filing visional filii			1403	1.510	1451	145		r oral hearing nstitute a pub	lic use or	oceeding	
1005 100	'				1452	110	2452	55		evive – unav		Accounty	HTT
	SUBTOTAL	(1) (\$)	0.00	1453	1,330	2453	665		evive - uninte			-
2. EXTRA	CLAIM FEES FOR	UTILITY	AND RE	ISSUE	1501	1,330	2501	665	Utility issue	fee (or reiss	ie)		
	Extra Claim	Fee fi	rom _	e Paid	1502	480	2502	240	Design issu	ie fee			111
Total Claims	-20** =]x["" ———	70.00	1503	640	2503	320	Plant issue	fee			()
Independent	.3" =	Ī×Ī	▔▔▗├▔		1460	130	1460	130	Petitions to	the Commiss	sioner		
Claims Multiple Depe	ndent	-	╡╌	\dashv	1807	50	1807	50	Processing	fee under 37	CFR 1.17	' (q)	ш
Large Entity	Small Entity				1806	180	1806	180	Submission	of Information	n Disclos	ure Stmt	Π
Fee Fee	Fee Fee	Fee Dos	scription		8021	40	8021	40	Recording 6	each patent a	ssignmen	t per	
Code (\$) 1202 18	Code (\$) 2202 9 Claims in						1			mes number of mission after			
1202 18 1201 86		n excess of dent claims	1 20 s in excess o	f3	1809	770	2809	385	(37 CFR 1.	129(a))			
1203 290	'		claim, if not		1810	770	2810	385		dditional inve 37CFR 1.129		•	
1204 86	2204 43 ** Reissi	ue indepen	dent claims	•	1801	770	2801	385		Continued E		n (RCE)	
400E 40	1	riginal pate			1802	900	1802	900	Request for	r expedited e:			
1205 18		ue claims ir ver original	n excess of 2 patent	20		fee (spe	ı		of a design	application			
	SUBTOTAL			0.00		uced by I		ling For	Paid	SIIDTO	TAL (3)	/e)	110.00
**or number	previously paid, if great		ssues, see a		rea.	uceu uy t	Jasic Fi	my ret	Falu	30810	· ~L (3)	(4)	110.00
SUBMITTED										(Complete	(if applies	ble))	
Name (Print/)	1	11/02		····		ration No		,933		1		51-3354	
	Janiel G. Ng	Syell				ey/Agent)		,500		reseptions	` .		
Signature	1/ \	$\sim M_{-}$. 7	te-	,			Date	March	18, 200	4

HOUSTON 305031v1 47079-00077

PTO/SB/92 (08-03) Approved for use through 07/31/2006. OMB 0651-0031
U.S. Patent and Trademark Office; U.S. DEPARTMENT OF COMMERCE and to a collection of information unless it displays a valid OMB control number.

Attorney Docket No.: 47079-00077USPT

Application No. (if known): 09/688501

Certificate of Mailing Under 37 CFR 1.8

I hereby certify that this correspondence is being deposited with the United States Postal Service with sufficient postage as first class mail in an envelope addressed to:

> Commissioner for Patents P.O. Box 1450 Alexandria, VA 22313-1450

March 18, 2004

RECEIVED

MAR 3 0 2004

TECHNOLOGY CENTER R3700

Susan B. Jensen

Typed or printed name of person signing Certificate

Note:

Each paper must have its own certificate of mailing, or this certificate must identify each submitted paper.

One Month Request for Extension of Time Under 37 CFR 1.136(a) (1

First Preliminary Amendment (16 pages)

Amendment Transmittal (1 page) Transmittal (1 page)

Fee Transmittal (1 page)

Check in the amount of \$110.00 #158088

HOUSTON 305028V1 47079-00077



UNITED STATES PATENT AND TRADEMARK OFFICE

UNITED STATES DEPARTMENT OF COMMERCE United States Patent and Trademark Office Address: COMMISSIONER FOR PATENTS P.O. Box 1450 Alexandria, Virginia 22313-1450 www.uspto.gov

APPLICATION NO. FILING DATE FIRST NAMED INVENTOR ATTORNEY DOCKET NO. CONFIRMATION NO. 09/688,501 10/16/2000 Shridhar P. Joshi 47079-00077 3225 30223 06/16/2004 **EXAMINER** JENKENS & GILCHRIST, P.C. RADA, ALEX P 225 WEST WASHINGTON PAPER NUMBER ART UNIT **SUITE 2600** CHICAGO, IL 60606 3714

DATE MAILED: 06/16/2004

Please find below and/or attached an Office communication concerning this application or proceeding.

	Application No.	Applicant(s)						
Office Action Summany	09/688,501	JOSHI, SHRIDHAR P.						
Office Action Summary	Examiner	Art Unit						
TI MANUALO DATE AND	Alex P. Rada	3714						
The MAILING DATE of this communication app Period for Reply	ears on the cover sheet with the c	orrespondence address						
THE MAILING DATE OF THIS COMMUNICATION. - Extensions of time may be available under the provisions of 37 CFR 1.13 after SIX (6) MONTHS from the mailing date of this communication. - If the period for reply specified above is less than thirty (30) days, a reply of NO period for reply is specified above, the maximum statutory period when the period for reply will, by statute,	 Extensions of time may be available under the provisions of 37 CFR 1.136(a). In no event, however, may a reply be timely filed after SIX (6) MONTHS from the mailing date of this communication. If the period for reply specified above is less than thirty (30) days, a reply within the statutory minimum of thirty (30) days will be considered timely. If NO period for reply is specified above, the maximum statutory period will apply and will expire SIX (6) MONTHS from the mailing date of this communication. Failure to reply within the set or extended period for reply will, by statute, cause the application to become ABANDONED (35 U.S.C. § 133). Any reply received by the Office later than three months after the mailing date of this communication, even if timely filed, may reduce any 							
Status								
1) Responsive to communication(s) filed on 22 M	arch 2004.							
	action is non-final.							
3) Since this application is in condition for allowar	ice except for formal matters, pro	secution as to the merits is						
closed in accordance with the practice under E	x parte Quayle, 1935 C.D. 11, 45	3 O.G. 213.						
Disposition of Claims								
4) ☐ Claim(s) 37-62 is/are pending in the application 4a) Of the above claim(s) is/are withdray 5) ☐ Claim(s) is/are allowed. 6) ☐ Claim(s) 37-62 is/are rejected. 7) ☐ Claim(s) is/are objected to. 8) ☐ Claim(s) are subject to restriction and/or	vn from consideration.							
Application Papers								
9) The specification is objected to by the Examiner 10) The drawing(s) filed on is/are: a) access applicant may not request that any objection to the of Replacement drawing sheet(s) including the correction of the order	epted or b) objected to by the Edrawing(s) be held in abeyance. See on is required if the drawing(s) is obj	937 CFR 1.85(a). ected to. See 37 CFR 1.121(d).						
Priority under 35 U.S.C. § 119								
 12) Acknowledgment is made of a claim for foreign priority under 35 U.S.C. § 119(a)-(d) or (f). a) All b) Some * c) None of: 1. Certified copies of the priority documents have been received. 2. Certified copies of the priority documents have been received in Application No 3. Copies of the certified copies of the priority documents have been received in this National Stage application from the International Bureau (PCT Rule 17.2(a)). * See the attached detailed Office action for a list of the certified copies not received. 								
Attachment(s)								
Notice of References Cited (PTO-892) Notice of Draftsperson's Patent Drawing Review (PTO-948) Information Disclosure Statement(s) (PTO-1449 or PTO/SB/08) Paper No(s)/Mail Date	4) Interview Summary Paper No(s)/Mail Da 5) Notice of Informal Pa 6) Other:							

U.S. Patent and Trademark Office PTOL-326 (Rev. 1-04)

Office Action Summary

Part of Paper No./Mail Date 20040612

Art Unit: 3714

Page 2

DETAILED ACTION

Response to Amendment

In response to the amendment filed March 22, 2004 in which the applicant cancels claims 1-21 and 35-36, withdrawn claims 22-34, amends claims 37 and 62, and claims 37-62 are pending in this office action.

Claim Rejections - 35 USC § 103

- 1. The following is a quotation of 35 U.S.C. 103(a) which forms the basis for all obviousness rejections set forth in this Office action:
 - (a) A patent may not be obtained though the invention is not identically disclosed or described as set forth in section 102 of this title, if the differences between the subject matter sought to be patented and the prior art are such that the subject matter as a whole would have been obvious at the time the invention was made to a person having ordinary skill in the art to which said subject matter pertains. Patentability shall not be negatived by the manner in which the invention was made.
- 2. Claims 37 and 38 are rejected under 35 U.S.C. 103(a) as being unpatentable over Roseman '984 in view of Goldberg '366.
- 3. Roseman discloses the following:

Accessing via a remote terminal, a game site on a global computer network (internet) connected to the remote terminal, providing personal identification information to the gaming site, selecting a game of chance for remote play, placing a wager for playing the selected game, and receiving randomly-generated text or graphical outcome data at the remote terminal for the selected game (game server), in which the examiner interprets the selected game to be the game server being a game machine itself on a gaming site having a

Art Unit: 3714

plurality of games, and the outcome data being generated by the gaming machine

Page 3

(gaming server) and relayed to the gaming site as recited in claims 37 and 38.

Roseman does not expressly disclose the following:

A communication link between the remote terminal and a gaming site as

recited in claims 37.

Goldberg teaches the following:

A communication link between the remote terminal (318) and a gaming site (308) as recited in claims 37. By having a communication link between the remote terminal and a gaming site, one of ordinary skill in the art would allow game players to participate in different casino type games from a secure gaming system.

Therefore, it would have been obvious to one of ordinary skill in the art at the time of the invention was made to modify Roseman to include communication link between the remote terminal and a gaming site as taught by Goldberg to allow game players to participate in different casino type games from a secure gaming system.

- 4. Claims 37-62 are rejected under 35 U.S.C. 103(a) as being unpatentable over Walker `016 in view of Goldberg and Wiltshire `602.
- 5. Walker discloses the following:

A communication link between the remote terminal and a gaming site, the gaming site in communication with a gaming server for outcome data from gaming machines located at a gaming establishment, selecting a gaming machine, making a wager to play the selected gaming machine, receiving outcome data

Art Unit: 3714

Page 4

including game outcome at the remote terminal resulting from play of the gaming machine (column 2, lines 51-65), generating a payout, a microprocessor, and the memory connected to the microprocessor as recited in claims 37-39, 52, and 62.

The outcome data having information identifying the value of the payout and simulate a display of the game outcome at the remote location (column 5, lines 33-37) as recited in claims 40 and 59.

The outcome data to simulate a display of the game outcome on the remote terminal (column 5, lines 33-37) as recited in claim 41.

The selected gaming machine is a slot machine wherein the outcome data includes reel position (column 5, lines 33-37) as recited in claims 42, 48, 53, and 60.

The selected gaming machine is a video poker machine including a display for displaying a poker hand (column 5, lines 33-37) as recited in claims 43 and 58.

The receiving outcome data includes receiving outcome data from a plurality of gaming machine form remote play (column 6, lines 45-56) as recited in claim 44.

The outcome data includes a gaming machine identifier and gaming machine type (figure 5 and column 6, lines 31-44) as recited in claim 45-46 and 55-56.

The outcome data including receiving player preferences (column 6, lines 8-30) as recited in claims 47 and 57.

A player identifier and transmitting the player identifier for identification of the player (column 6, lines 8-30) as recited in claims 49 and 61.

Art Unit: 3714

Walker does not expressly disclose the following:

Communication link between the remote terminal and a gaming site on a global computer network (Internet) and receiving text or graphical outcome data at the remote terminal for the selected game as recited in claims 37-39, 52, and 62.

Page 5

The game outcome results from the server initiating game play on the selected gaming machine as recited in claim 50.

The outcome results from the manual game play on the selected gaming machine as recited in claim 51.

Receiving information includes receiving information selecting at least two plurality of local gaming machines for remote play as recited in claim 54.

Goldberg teaches the following:

A communication link between the remote terminal (318) and a gaming site (308) as recited in claims 37-39, 52, and 62.

Wiltshire teaches the following:

Receiving text or graphical outcome data at the remote terminal from the selected game (column7, lines 7-45) as recited in claim 37-39, 52, and 62.

The game outcome resulting from the server initiating game play on the selected gaming machine (column 8, lines 42-65) as recited in claim 50

The outcome results from the manual game play on the selected gaming machine, and receiving information includes receiving information selecting at least two plurality of local gaming machines for remote play (column 8, lines 42-65) as recited in claim 51. By having a communication link between the remote terminal and a gaming site on a global computer network (Internet) and receiving

Art Unit: 3714

text or graphical outcome data at the remote terminal for the selected game, one of ordinary skill in the art would allow game players to participate in different casino type games from a secure and tamper proof computer gaming system.

Page 6

Therefore, it would have been obvious to one of ordinary skill in the art at the time of the invention was made to modify Walker to include a communication link between the remote terminal and a gaming site on a global computer network and receiving text or graphical outcome data at the remote terminal for the selected game, the game outcome resulting from the server initiating game play on the selected gaming machine, the outcome results from the manual game play on the selected gaming machine, and receiving information includes receiving information selecting at least two plurality of local gaming machines for remote play as taught by Goldberg and Wiltshire to allow game players to participate in different casino type games from a secure and tamper proof computer gaming system

Response to Arguments

6. Applicant's arguments with respect to claims 37-62 have been considered but are moot in view of the new ground(s) of rejection.

Conclusion

7. The prior art made of record and not relied upon is considered pertinent to applicant's disclosure.

Goldberg `560 and Vuong `552 disclose different types of network type games.

Any inquiry concerning this communication or earlier communications from the examiner should be directed to Alex P. Rada whose telephone number is 703-308-7135. The examiner can normally be reached on Monday - Friday, 08:00-16:00.

If attempts to reach the examiner by telephone are unsuccessful, the examiner's primary, Jessica Harrison can be reached on 703-308-2217. The fax phone number for the organization where this application or proceeding is assigned is 703-872-9306.

Information regarding the status of an application may be obtained from the Patent Application Information Retrieval (PAIR) system. Status information for published applications may be obtained from either Private PAIR or Public PAIR. Status information for unpublished applications is available through Private PAIR only. For more information about the PAIR system, see http://pair-direct.uspto.gov. Should you have questions on access to the Private PAIR system, contact the Electronic Business Center (EBC) at 866-217-9197 (toll-free).

APR

JESSICA HARRISON PRIMARY EXAMINER

Applicant(s)/Patent Under Reexamination Application/Control No. 09/688,501 JOSHI, SHRIDHAR P. Notice of References Cited Examiner Art Unit Page 1 of 1 Alex P. Rada 3714

U.S. PATENT DOCUMENTS

*		Document Number Country Code-Number-Kind Code	Date MM-YYYY	Name	Classification
	Α	US-5,762,552	06-1998	Vuong et al.	463/25
	В	US-6,183,366	02-2001	Goldberg et al.	463/42
	С	US-6,204,560	07-2001	Goldberg et al.	463/42
	D	US-			-
	Е	US-			
	F	US-			
•	G	US-			
	Н	US-			
	_	US-			
	J	US-			
	К	US-			
	L	US-			
	М	US-			

FOREIGN PATENT DOCUMENTS

*		Document Number Country Code-Number-Kind Code	Date MM-YYYY	Country	Name	Classification
	N					
	0					
	Р					
	α					
	R					
	s					
	Т					

NON-PATENT DOCUMENTS

*		Include as applicable: Author, Title Date, Publisher, Edition or Volume, Pertinent Pages)
	U	
	V	
	w	
	х	

*A copy of this reference is not being furnished with this Office action. (See MPEP § 707.05(a).) Dates in MM-YYYY format are publication dates. Classifications may be US or foreign.

U.S. Patent and Trademark Office PTO-892 (Rev. 01-2001)

Notice of References Cited

Part of Paper No. 20040612

5	Search Notes					

Application No.	Applicant(s)	
09/688,501	JOSHI, SHRIDHAR F	.
Examiner	Art Unit	
Alex P. Rada	3714	

SEARCHED							
Class	Subclass	Date	Examiner				
463	16-25 29,40-42	6/24/2004	APR				

INTERFERENCE SEARCHED												
Class	Subclass	Date	Examiner									
		. <u> </u>										


SEARCH NOTES (INCLUDING SEARCH STRATEGY)										
	DATE	EXMR								
		<u> </u>								
· · · · · · · · · · · · · · · · · ·										
	L	L								

	Indoor of Oleine												Application No.											Applicant(s)							
Index of Claims												09/688,501											JOSHI, SHRIDHAR P.								
															Examiner										Art Unit						
		11000										_			Alex P. Rada										3714						
			√	Rejected (Through numera Cancelled														N	N	on-	Elect		Α	Appeal							
			11	Alle	owe	ed			+		Re	estri	cte	t				l Interferer				nce		0	Objected						
	Cla	im				Date	- e			7	Cla	aim				ate	-				Claim			Date						1	
			4		Τ														П	T											
	Final	Original	6/12/04								Final	Original	6/12/04										Original								
		1			\perp			\dashv	4-]		51 52	7					_	\exists				01 02		-	\vdash		\Box	_	-]
		3			\pm							53	1									1	03								<u> </u>
		4		Д.	I	ļ.		4	_	4		54	7		_	_	\dashv		_	\dashv	_	1	04 05		4	+	_	\square	4	+]
		<u>5</u>	-	-	+	\vdash	H	+	+	1		55 56	1	-	\dashv	\dashv	\dashv	-	\dashv	\dashv	\dashv		06	\vdash		-	\vdash	\vdash	+	╁	†
		7						1]		57	V							1		1	07								1
		<u>8</u> 9		-+-	+-	\vdash	\vdash	\dashv	+	┨		58 59	1	_	-	-	-			+	-		08 09	Н	-		\vdash	Н	\dashv	-	-
		10		\vdash	+-	\vdash	Н	\dashv	\top	┪		60	1	_		7	\dashv	\neg	7	1	\dashv		10		1		H	H	\dashv	+	1
		11]		61	1						\Box	1		1	11			1		П	\Box	1]
		12 13			╁	╁╌	\vdash	_ <u></u>	+	-		62 63	V	_		-			-	-	-	1	12 13	Н	+	+	ļ .	┝╌	+		1
	<u> </u>	14		\vdash	+	\vdash		\dashv	+	1		64	╁	Н	\exists	7	\dashv	\neg	7	+	_	1	14	H	\top	+	1	\vdash	\dashv	+-	1
		15			\bot					1		65								\Box		1	15		\blacksquare	\bot			\Box	Щ.]
		16 17		-	┼	-	\vdash	\dashv	+	┨		66 67	-	-		\dashv	-	\dashv	\dashv	\dashv	4	1	16 17	\vdash	+	+	╁	\vdash	+	+-	-
	-	18	H		╁	╁	\vdash	\dashv	+	1	\vdash	68	-									1	18		_	+		H	\perp		†
		19					П	\Box]		69										1	19		\perp	\perp				\perp]
	-	20	-	\vdash	+	+	\vdash	\dashv		┨	-	70 71	⊢		\dashv	-	\dashv	_	\dashv	\dashv	\dashv	1	20 21	Н	-	╁	╁╴			+	1
		22	_		+	\vdash	\Box	十	\top	1		72	\vdash									1	22			<u> </u>]
		23			\perp			\Box]		73								\Box	\Box		23		\perp	1	_		\Box]
		24 25		$\vdash \vdash$		\vdash	\vdash	\dashv	+	-		74 75	-		-	-	\dashv		\dashv	-			24 25	Н		+	┢	\vdash	-+	+-	-
		26		$\vdash \vdash$	+	\vdash	\vdash	\dashv	+	1		76	H			_	\neg	_	\dashv	\dashv	\dashv	1	26	H	\top	+			_	\top	1
		27			I			\Box	I]		77				\Box	\Box		\Box		\Box	T 1	27	П	\perp	\bot		П	\Box]
		28 29		\vdash	+	\vdash	\vdash	\dashv	+	-	_	78 79	╀	-	\dashv	\dashv	\dashv	-	-	\dashv	\dashv		28 29	H		+	\vdash	Н	\dashv	+-	-
	<u> </u>	30			$^{+}$			士		1		80								寸	\exists	1	30		士	1					j
		31			I		П	\Box]		81_				\Box			\Box	\Box	_	1	31	П	\perp	\Box		П	\Box		1
		32 33	_	\vdash	-	 	\vdash	\dashv	+	4	_	82 83	┝	<u> </u>	Н	\dashv	-					1	32 33	H	-+	╁	╁	\vdash	-	+-	4
		34				T		\neg		1		84	亡				-						34]
		35			\bot			\perp		4		85				\dashv				_			35		_		L				4
		36 37	1	\vdash	+	╁	\vdash	\dashv	+	-		86 87	├		-	\dashv	_	_	-	\dashv	-		36 37	Н	+	╁	\vdash	H	- +	╁	<u></u>
		38	Ī							1		88										1	38]
		39	1	H	<u> </u>		\square	\dashv	\bot	-	<u></u>	89	L			\Box			_	_	_		39	Н		+		Н	\dashv	+	4
	-	40 41	1		+		H		-	-	-	90	+	H	Н	-	\dashv	\vdash	\dashv	+			40 41	H	+	+	H	H	+	+	+
		42	V			Ľ			\perp	1		92	\Box			7				\exists		1	42			工					1
		43	1	H	T		П	4	$-\Box$	-	<u> </u>	93			Щ	_[_		\Box	_[_		43	Н	\perp	1		\sqcup	\dashv	+	4
		44	1	\vdash	+	╁	\vdash	\dashv	+	\dashv		94 95	╁	H	Н	\dashv		-	-	ᅱ	\dashv	 	44 45	\vdash	-+-	+	+	$\vdash \vdash$	-+	+	1
		46	1							1		96										1	46			工					1
		47	1		1	\vdash	П	_Ţ	- -	-	_	97 98	1		Ц	\dashv			_	_[_		47 48	Ц	\perp	-	1	\sqcup	$\vdash \downarrow$	4	4
	-	48 49	1	+	+	\vdash	$\vdash \vdash$	+	+	1	-	99	\vdash	H	Н	\dashv	-		\dashv	+	\dashv		49	H	+	+	+	$\vdash \vdash$	\vdash	+	1
			 		-1-	+	1 1	-+	-	٦ .	$\overline{}$	400	-	$\overline{}$	-	-+	_	-		- 1	\neg		Ē	-		1	1	-1	\vdash	\neg	7

98 99 100

50 √

148 149 150





Docket No.: 47079-00077USPT

(PATENT)

IN THE UNITED STATES PATENT AND TRADEMARK OFFICE

In re Patent Application of:

Shridhar P. Joshi

Application No.: 09/688501

Art Unit: 3225

Filed: October 16, 2000

Examiner: Alex P. Rada

For: METHOD OF TRANSFERRING GAMING

DATA ON A GLOBAL COMPUTER

NETWORK

AMENDMENT IN RESPONSE TO NON-FINAL OFFICE ACTION

MS Amendment Commissioner for Patents P.O. Box 1450 Alexandria, VA 22313-1450

Dear Sir:

INTRODUCTORY COMMENTS

In response to the Office Action dated June 16, 2004, please amend the above-identified U.S. patent application as follows:

Amendments to the Claims are reflected in the listing of claims which begins on page 2 of this paper.

Remarks/Arguments begin on page 7 of this paper.

CHICAGO 293560v1 47079-00077



<u>}</u>							
9 AMEN	DMENT 1	[RANSMI	TTAL LE	TTER	Docket No. 47079-00077USPT		
Applicatio	n No.	Filing I	Date	Examiner	Art Unit		
09/6885	501	October 1	6, 2000	Alex P. Rad	a 3225		
Applicant(s): Shri	dhar P. Joshi		_				
Invention: METHO	DD OF TRANS	FERRING GA	MING DATA	ON A GLOBAL CO	MPUTER NETWORK		
TO THE COMMISSIONER FOR PATENTS							
Transmitted herewith is an amendment in the above-identified application.							
The fee has been	calculated an						
-	Claims	CLAIM Highest	S AS AMENI	DED			
	Remaining After Amendment	Number Previously Paid	Number Extra Claims Present	Rate			
Total Claims	62	- 62 =	0	×	0.00		
Independent Claims	5	- 8 =	0	х	0.00		
Multiple Depend	lent Claims (ch	eck if applicabl	e)				
Other fee (pleas	e specify):						
TOTAL ADDIT	ONAL FEE FO	OR THIS AME	NDMENT:	200 - 200 1 1 1 1 1 1 1 1 1 1 1 1 1 1 1 1 1 1	0.00		
x Large Entity				Small Entity			
x No additiona	I fee is require	d for this amer	ndment.	 -			
	ge Deposit Acc			n the amount of \$			
A check in th	ne amount of \$		to cover	the filing fee is enc	losed.		
=	credit card. Fo			•			
X The Director	•	orized to char	ge and credit	Deposit Account N	o. <u>10-0447</u>		
	ny overpaymer	nt.					
			n processing	fees required under :	37 CFR 1.16 and 1.17.		
	$\mathcal{I}_{\mathcal{I}}$	•		•			
Daniel G. Nguy	On guyen			Dated:	September 8, 2004		
Attorney Reg. N							
JENKENS & GI 225 W. Washin	· ·		AL CORPOR	ATION			
Chicago, Illinois		,					
(713) 951-3354							
					ostage as First Class Mail, in 22313-1450, on the date		
Dated: September 8, 2	004	Signature:	Jan O-	Sus_ (Sus	an B. Jensen)		
				-()			

CHICAGO 294239v1 47079-00077

		App	PTO/SB/21 (c proved for use through 07/31/2006. OMB 0651 emark Office; U.S. DEPARTMENT OF COMMI
Under the Paperwork Reduction Act of 1995, no po	ersons are required		mation unless it displays a valid OMB control nu
TD ANOMITS	- 4 1	Filing Date	09/688501
TRANSMITT	AL	First Named Invento	October 16, 2000
FORM		Art Unit	Shridhar P. Joshi
(to be used for all correspondence af	ter initial filing)		3225
		Examiner Name	Alex P. Rada
Total Number of Pages in This Submi	ssion 13	Attorney Docket Nur	47079-00077USPT
	NCLOSURE	S (Check all that a	oply)
Fee Transmittal Form	Drawing	n(s)	After Allowance communication
			to Technology Center (TC) Appeal Communication to Board
Fee Attached	Licensin	ng-related Papers	Appeals and Interferences
X Amendment/Reply	Petition		Appeal Communication to TC (Appeal Notice, Brief, Reply Brief)
After Final		to Convert to a nal Application	Proprietary Information
Affidavits/declaration(s)	Power of	f Attorney, Revocation	Status Letter
		of Correspondence Address	
Extension of Time Request	Termina	I Disclaimer	X Other Enclosure(s) (please Identify below):
Express Abandonment Request	Reques	st for Refund	Return Receipt Postcard, and Amendment Transmittal
Information Disclosure Statement	CD, Nur	mber of CD(s)	
Certified Copy of Priority			
Document(s)	Remarks		
Response to Missing Parts/ Incomplete Application	L	J	
Response to Missing Parts under 37 CFR 1.52 or 1.53			
under 57 OFK 1.52 of 1.55			
SIGNA	TURE OF APP	LICANT, ATTORNEY, O	DR AGENT
		OFESSIONAL CORP	-
or Daniel G. Nguyen		OI LOGIONAL CORF	OIMITON
10.00			
Signature Same V	guyn		
Date September 8, 2004	ļ		

	nce is being deposited with the U.S. Postal Service with sufficient postage as First Class Mail, in ndment, Commissioner for Patents, P.O. Box 1450, Alexandria, VA 22313-1450, on the date
Dated: September 8, 2004	Signature: Susan B. Jensen)

CHICAGO 294242v1 47079-00077

AMENDMENTS TO THE CLAIMS

Claims 1-21. (Previously Cancelled)

Claims 22-34. (Previously Withdrawn)

Claims 35-36. (Previously Cancelled)

- 37. (Currently Amended) A remote gaming method comprising:
 - accessing, via a remote terminal, a gaming site on a global computer network connected to said remote terminal;
 - providing, via said remote terminal, personal identification information to said gaming site;
 - selecting, via said remote terminal, a game of chance on a gaming machine from a plurality of gaming machines located at a gaming establishment for remote play, said remote terminal being located outside said gaming establishment;
 - placing, via said remote terminal, a wager for playing said selected game; and
 - receiving randomly-generated text or graphical outcome data at said remote terminal for said selected game, said outcome data being generated by the gaming machine one of said plurality of gaming machines at said gaming establishment and relayed to said gaming site through a gaming server connected to said gaming site.
- 38. (Currently Amended) A remote gaming method using a gaming server, a remote terminal, and a gaming site on a global computer network, said gaming server being located at a gaming establishment, said remote terminal being located outside said gaming establishment, said gaming site being provided on said global computer network, the method comprising:
 - receiving, at said gaming server, personal identification information, game selection information, and wager information from a player accessing said gaming site via said remote terminal, said remote terminal being connected to said global computer network;
 - randomly generating outcome data at a gaming machine one of a plurality of gaming machines communicatively coupled to said gaming server, said outcome data being generated for a game selected according to said game selection information,

said gaming machine plurality of gaming machines being located at said gaming establishment;

receiving said outcome data at said gaming server; and

transmitting said outcome data from said gaming server to said gaming site for display to said player on said remote terminal in text or graphical form.

39. (Previously Presented) A method for playing a gaming machine located inside a gaming establishment from a remote terminal located outside the gaming establishment comprising:

establishing a communication link between said remote terminal and a gaming site on a global computer network, said gaming site in communication with a gaming server for collecting outcome data from gaming machines located inside the gaming establishment;

selecting a gaming machine at said gaming establishment using said remote terminal; making a wager to play the selected gaming machine;

receiving outcome data, including game outcome, at said remote terminal resulting from a play of said gaming machine; and

generating a payout if said game outcome meets predetermined criteria.

- 40. (Previously Presented) The method of claim 39 wherein said outcome data comprises information identifying the value of said payout; and further comprising the step of using said payout information to simulate a display of said game outcome at said remote location.
- 41. (Previously Presented) The method of claim 39 further comprising using said outcome data to simulate a display of said game outcome on said remote terminal.
- 42. (Previously Presented) The method of claim 39, wherein said selected gaming machine comprises a slot machine and wherein said game outcome data includes a reel position.
- 43. (Previously Presented) The method of claim 39 wherein said selected gaming machine comprises a video poker machine including a display for displaying a poker hand.
- 44. (Previously Presented) The method of claim 39 wherein said step of receiving outcome data includes receiving outcome data from a plurality of gaming machines for remote play.

45. (Previously Presented) The method of claim 44 wherein said step of receiving outcome data includes receiving a gaming machine identifier.

- 46. (Previously Presented) The method of claim 44 wherein said step of receiving outcome data includes receiving a gaming machine type.
- 47. (Previously Presented) The method of claim 44 wherein said step of receiving outcome data includes receiving player preferences.
- 48. (Previously Presented) The method of claim 39 wherein said selected gaming machine comprises a slot machine and wherein said game outcome comprises information identifying a reel position of said gaming machine; and further comprising the step of using said outcome information to display said reel position on said remote terminal.
- 49. (Previously Presented) The method of claim 39 and further including the steps of receiving a player identifier; and transmitting said player identifier for identification of said player.
- 50. (Previously Presented) The method of claim 39 wherein said game outcome results from the server initiating game play on the selected gaming machine.
- 51. (Previously Presented) The method of claim 39 wherein said game outcome results from the manual game play on the selected gaming machine.
- 52. (Previously Presented) A remote computer for the remote play of a local gaming machine located within a gaming establishment and connected to a gaming server, the remote computer being located outside said gaming establishment, said remote computer connected to a gaming site through a global computing network served by said gaming server, said remote computer comprising:

a microprocessor;

memory connected to said microprocessor and including instructions for controlling said microprocessor; and

said microprocessor being operative with said instructions in said memory to:

receive information identifying a plurality of local gaming machines located within said gaming establishment from a gaming server;

transmit data selecting of at least one said plurality of local gaming machines for remote play;

- receive a text or graphical outcome resulting from a local play of each said selected local gaming machine; and
- generate a payout if said outcome meets predetermined criteria.
- 53. (Previously Presented) The remote computer of claim 52 wherein said selected gaming machine comprises a slot machine and wherein said outcome includes a reel position.
- 54. (Previously Presented) The remote computer of claim 52 wherein said operation of receiving information includes receiving information selecting at least two of said plurality of local gaming machines for remote play.
- 55. (Previously Presented) The remote computer of claim 52 wherein said operation of receiving information includes receiving a gaming machine identifier.
- 56. (Previously Presented) The remote computer of claim 52 wherein said operation of receiving information includes receiving a gaming machine type.
- 57. (Previously Presented) The remote computer of claim 52 wherein said operation of receiving information includes receiving player preferences.
- 58. (Previously Presented) The remote computer of claim 52 wherein said selected gaming machine comprises a video poker machine including a display for displaying a poker hand.
- 59. (Previously Presented) The remote computer of claim 52 wherein said outcome comprises data identifying the value of said payout; and further comprising the operation of using said payout data to simulate a display of said outcome at said remote location.
- 60. (Previously Presented) The remote computer of claim 52 wherein said outcome comprises information identifying a reel position of said selected gaming machine; and further comprising the operation of using said outcome data to display said reel position at said remote location.

61. (Previously Presented) The remote computer of claim 52 further including the operations of: receiving a player identifier; and transmitting said player identifier for identification of said player.

- 62. (Previously Amended) A remote computer located outside a gaming establishment, said gaming establishment having a plurality of gaming machines linked by a gaming server, said remote computer connected to a gaming site through a global computing network served by said gaming server comprising:
 - means for receiving information identifying a plurality of local gaming machines each engaged in play within said gaming establishment;
 - means for transmitting data from said remote computer for selecting at least one of said plurality of local gaming machines for information transfer;
 - means for receiving a text or graphical outcome resulting from a play of said selected local gaming machines; and
 - means for generating a payout if said outcome meets predetermined criteria.

REMARKS

Claims 37-62 were pending in this application. Claims 1-21, 35 and 36 were previously cancelled. Claims 22-34 were previously withdrawn. Claims 39-62 were previously added.

Claims 37 and 38 are currently amended in order to clarify that the game of chance is selected from a plurality of gaming machines residing at the gaming establishment. Support for the amendment may be found throughout the specification in general and at least on page 8, line 23 to page 9, line 2. No new matter was added.

Claim Rejections Under 35 U.S.C. § 103(a)

Claims 37-62 were rejected under 35 U.S.C. § 103(a) as being unpatentable over U.S. Patent No. 6,001,016 to Walker ("Walker") in view of U.S. Patent Nos. 6,409,602 to Wiltshire ("Wiltshire") and 6,183,366 to Goldberg ("Goldberg"). Claims 37 and 38 were further rejected under 35 U.S.C. § 103(a) as being unpatentable over U.S. Patent No. 6,012,984 to Roseman ("Roseman") in view of Goldberg. In each case, the Examiner states that a primary reference (Walker and Roseman) fails to disclose a communication link between the remote terminal and a gaming site, but that a secondary reference (Goldberg) teaches the communication link, and it would have been obvious to modify the primary references to include this aspect of the invention. The Applicant respectfully traverses these rejections on the basis that, even if there is motivation to combine (which there is not), significant claim features and limitations are still missing from the proposed combinations.

The Applicant's invention, as recited in independent claims 37-39, 52, and 62, is directed to a remote gaming method, and a computer therefor, where players at gaming terminals located outside a gaming establishment may play gaming machines located inside the gaming establishment. The invention allows players to play a real gaming machine (i.e., not a virtual gaming machine) without having to be present at the gaming establishment. Prior to the Applicant's invention, players had to actually travel to the gaming establishment in order to play a real gaming machine. As one might imagine, there are tremendous advantages to being able to play a real gaming machine from one's home, including savings in time, costs, and the overall convenience and comfort factor.

7

The Examiner contends that the Applicant's claimed invention is obvious. This, despite the fact that in the more than 10 years the Internet has been widely available, no one came up with the Applicant's invention. The closest thing that the Examiner has found so far is the remote gaming system of Walker. However, Walker also failed to come up with the claimed invention, even though the technological capability surely existed at the time Walker was filed. As explained in the previous response, Walker's "hopper" and "map" would seem to require that players actually be at the gaming establishment. Nowhere does Walker teach or suggest otherwise. Therefore, contrary to the Examiner's contention, Applicant respectfully submits that the claimed invention is anything but obvious.

In any case, combining Walker, Goldberg, and Wiltshire does not produce the claimed invention (the Roseman-Goldberg combination is addressed later herein). All of the independent claims (claims 37-39, 52, and 62) recite **two** intermediate nodes – a gaming server and a gaming site – between the gaming machine and the remote gaming terminal. The gaming machine generates outcome data (e.g., reel position, win/lose indicator, amount won or lost, etc.) and passes the data through the **two** intermediate nodes to the gaming terminal. The relevant portions of the claims are reproduced below for the Examiner's convenience. Note that claim 62 is written in means-plus-function form and must be construed under 35 U.S.C. § 112, ¶ 6, to cover the corresponding structures disclosed in the specification, including the gaming server and the gaming site.

- Claim 37: "...receiving randomly-generated text or graphical outcome data at said remote terminal for said selected game, said outcome data being generated by the gaming machine at said gaming establishment and relayed to said gaming site through a gaming server connected to said gaming site."
- Claim 38: "...transmitting said outcome data from said gaming server to said gaming site for display to said player on said remote terminal in text or graphical form."
- Claim 39: "...said gaming site in communication with a gaming server for collecting outcome data from gaming machines located inside the gaming establishment..."
- Claim 52 (preamble): "...said remote computer connected to a gaming site through a global computing network served by said gaming server..."

Claim 62: "...means for receiving a text or graphical outcome resulting from a play of said selected local gaming machines..."

Neither Walker, Goldberg, nor Wiltshire teaches the concept of using two intermediate nodes. On the contrary, Walker uses only one intermediate node, namely, a slot network server. (See, e.g., Walker, FIG. 1). Likewise, Goldberg also uses only one intermediate node, namely, a gaming site. As for Wiltshire, this reference does not appear to contain any intermediate nodes. (See, e.g., Wiltshire, FIG. 1D). Therefore, modifying Walker (a single-node system) with the teachings of Goldberg (another single-node system) and Wiltshire (a zero-node system) would produce a system that still has at most only one intermediate node.

The Examiner proposes to simply throw a couple of single-node systems together and thereby produce the two-node system of the claimed invention. However, when patentability turns on the question of obviousness, the mere fact that a device in a cited reference could have been modified to yield a device within the claimed invention does not make the modification obvious unless the prior art suggested the desirability of the modification. In re Gordon, 221 USPQ 1125, 1127 (Fed. Cir. 1984). The Examiner can satisfy the burden of showing the obviousness of the modification "only by showing some objective teaching in the prior art or that knowledge generally available to one of ordinary skill in the art would lead that individual to combine the relevant teachings of the references." In re Fritch, 23 USPQ2d 1780, 1783 (Fed. Cir. 1992).

In the present case, there is no motivation to add the Goldberg gaming site to the Walker system, at least not as a separate node. None of the references provide any reason or suggestion for keeping the gaming site separate from the slot network server. Moreover, the trend in high-technology has been steadily moving toward integration, not segregation. This is clearly seen from Goldberg itself in that the gaming site has a game controller incorporated therein, not as a separate node. (See Goldberg, FIG. 3). The numerous benefits of such integration are well-documented, including higher cost savings, better resource management, and a simpler, more streamlined approach overall. Therefore, if a person of ordinary skill in the art were to add the Goldberg gaming site to the Walker system, he or she would do so by combining the two nodes into one. Given the wholesale changes that would have to be made regardless, there is little or no benefit to be gained by keeping them separate.

As for Roseman, this reference (like Wiltshire) also uses zero intermediate nodes. Therefore, the combination of Roseman and Goldberg would again not produce the two-node system of the claimed invention. And in any case, the only potential benefit to adding the Goldberg gaming site is to make Roseman's gaming machine/server accessible via html pages. However, Roseman's gaming machine/server is already accessible via html pages (see, e.g., col. 5, lines 12-45) and would derive little or no benefit from the addition of the Goldberg gaming site. Indeed, the Examiner's proposed combination might negate the advantages of having a single, integrated gaming machine/server generate the html pages in the first place, including reducing the total number of machines/servers needed. Therefore, the Applicant respectfully submits no person of ordinary skill in the art would follow the course outlined by the Examiner.

Nevertheless, in order to expedite allowance of this application, claims 37 and 38 have been amended to clarify that the game of chance is selected from a plurality of gaming machines residing at the gaming establishment. Both Roseman and Goldberg teach a single gaming machine, i.e., a game server in Roseman and a game controller in Goldberg. Therefore, even if there is motivation to combine, the combination of Roseman and Goldberg would not produce the invention as now claimed in amended claims 37 and 38.

Accordingly, for at least the reasons stated above, withdrawal of the rejections against independent claims 37-39, 52, and 62 under 35 U.S.C. § 103(a) is respectfully requested.

As for claims 40-51 and 53-61, although they may recite independently allowable subject matter, these claims depend from independent claims 37-39, 52, and 62, and are therefore allowable for at least the reasons stated above.

CONCLUSION

In view of the above, each of the presently pending claims in this application is believed to be in immediate condition for allowance. Accordingly, the Examiner is respectfully requested to pass this application to issue.

Dated: September 8, 2004

Respectfully submitted,

Daniel G. Nguyen

Registration No.: 42,933

JENKENS & GILCHRIST, A PROFESSIONAL

CORPORATION

225 W. Washington, Ste. 2600 Chicago, Illinois 60606-3418

(713) 951-3354

(713) 951-3314 Facsimile

Attorneys For Applicant

	· · ·								oplication	or Do	cket Num	oer ·
	PATENT A		N FEE DE			N RECO	RD		09/0	88,	,501	
		CLAIMS AS	(Column		(Colun	nn 2)		SMALL EI	YTITY	OR	OTHER SMALL I	
TOT	AL CLAIMS							RATE	FEE		RATE	FEE
FOR			NUMBER F	ILED	NUMBE	R EXTRA		BASIC FEE	370.00	OR	BASIC FEE	740.00
TOT	AL CHARGEAE	LE CLAIMS	39 min	us 20=	•			X\$ 9=		OR	X\$18=	
INDE	PENDENT CL	AIMS	€ min	ius 3 =	•			X42=		OR	X84=	
MUL	TIPLE DEPENC	DENT CLAIM P	RESENT					+140=	٨	OR	+280=	Λ
• If t	he difference i	n column 1 is	less than ze	ro, ente	r "0" in c	olumn 2		TOTAL	00	OR	TOTAL	pa
91	10/04 CL	_AIMS AS A	MENDED		IT mn 2)	(Column 3)	<u>)</u>	SMALL	ENTITY	OR	OTHER SMALL	
NTA		CLAIMS REMAINING AFTER		NUN PREV	HESTER HBER HOUSLY FOR	PRESENT EXTRA		RATE	ADDI- TIONAL FEE		RATE	ADDI- TIONAL FEE
AMENDMENT	Total	* 39	Minus	** 3	$\overline{}$	=	1	X\$ 9=		OR	X\$18=	
SEN.	Independent	* 8	Minus :	***	8	=	1	X42=		OR	X84=-	
Ā	FIRST PRESE	NTATION OF M	ULTIPLE DEF	PENDEN	IT CLAIM			+140=	 -	OR	000	
					•			TOTAL		OR	TOTAL	
						(Caluma 2	١.	ADDIT. FEE		٠	ADDIT. FEE	
NT B		(Column 1) CLAIMS REMAINING AFTER AMENDMENT		HIG NU PREV	umn 2) HEST MBER MOUSLY D FOR	PRESENT EXTRA		RATE	ADDI- TIONAL FEE		RATE	ADDI- TIONAL FEE
DME	Total	*	Minus	**		=		X\$ 9=		OF	X\$18=	
AMENDMENT	Independent	•	Minus	***		. =]	X42=		OF	X84=	
₹	FIRST PRESE	NTATION OF N	NULTIPLE DE	PENDE	VT CLAIM		_ ل	+140=	-	OF	+280=	
						:		TOTA	╂	- OF	TOTA	
								ADDIT. FE	E L	_1 0,	` ADDIT. FE	E L
		(Column 1)			umn 2) SHEST	(Column	3)		ADDI-	7		ADDI-
AMENDMENT C		REMAINING AFTER AMENDMENT		PRE	IMBER VIOUSLY ID FOR	PRESENT EXTRA		RATE	TIONAL		RATE	TIONA FEE
DME	Total	•	Minus	**]-	╛	X\$ 9=		OF	X\$18=	
MEN	Independent		Minus	***]=	4	X42=		OI	R X84=	
P	FIRST PRESI	ENTATION OF	MULTIPLE DE	PENDE	NT CLAIR	и []		+140=		Of	+280=	
	If the entry in colu	umn 1 is less tha	n the entry in co	lumn 2, v	rite "0" in (column 3.	 .	TOTA	ul -			
	If the entry in cold If the "Highest No "If the "Highest No The "Highest No	umber Previously	Paid For IN II	415 SFM	C is reas ii	han 3 enter "		ADDIT. FE		_	ADDIT. 11	: t

FORM PTO-875 (Rev. 8/01)

\$10.5 USO 5001 465-1541 5919

Patent and Trademark Office, U.S. DEPARTMENT OF COMMERC

FORM PTO-875 (Rev. 8/01)

Patent Owner NexRF Exhibit 2003, Page 231 of 938

Paters and Trademark Office, U.S. DEPARTMENT OF COMMERC



UNITED STATES PATENT AND TRADEMARK OFFICE

UNITED STATES DEPARTMENT OF COMMERCE United States Patent and Trademark Office Address: COMMISSIONER FOR PATENTS P.O. Box 1450 Alexandra. Virginia 22313-1450 www.uspto.gov

APPLICATION NO.	FILING DATE	FIRST NAMED INVENTOR	ATTORNEY DOCKET NO.	CONFIRMATION NO.
09/688,501	10/16/2000	Shridhar P. Joshi	47079-00077	3225
30223	7590 09/28/2004		EXAM	INER
	GILCHRIST, P.C.		RADA, A	ALEX P
225 WEST W SUITE 2600	ASHINGTON		ART UNIT	PAPER NUMBER
CHICAGO, I	L 60606		3714	

DATE MAILED: 09/28/2004

Please find below and/or attached an Office communication concerning this application or proceeding.

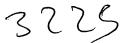


COMMISSIONER FOR PATENTS UNITED STATES PATENT AND TRADEMARK OFFICE P.O. Box 1450 ALEXANDRIA, VA 22313-1450 www.uspto.gov

		Notice of Non-Compliant Amendment (37 CFR 1.121)
37 CFR correcte "Amene	1.121. It ed section iments to	document filed on 9/10/04 is considered non-compliant because it has failed to meet the requirements of a order for the amendment document to be compliant, correction of the following item(s) is required. Only the non-compliant amendment document must be resubmitted (in its entirety), e.g., the entire to the claims" section of applicant's amendment document must be re-submitted. 37 CFR 1.121(h).
THE FO	LLOWI 1. Amer	NG CHECKED (X) ITEM(S) CAUSE THE AMENDMENT DOCUMENT TO BE NON-COMPLIANT: adments to the specification: A. Amended paragraph(s) do not include markings. B. New paragraph(s) should not be underlined. C. Other
	2. Abstr	A. Not presented on a separate sheet. 37 CFR 1.72. B. Other
	3. Amer	ndments to the drawings:
	4. Amer	A. A complete listing of <u>all</u> of the claims is not present. B. The listing of claims does not include the text of all pending claims (including withdrawn claims) C. Each claim has not been provided with the proper status identifier, and as such, the individual status of each claim cannot be identified. Note: the status of every claim must be indicated after its claim number by using one of the following 7 status identifiers: (Original), (Currently amended), (Canceled), (Withdrawn), (Previously presented), (New) and (Not entered).
		D. The claims of this amendment paper have not been presented in ascending numerical order. E. Other:
For fur	ther expla	unation of the amendment format required by 37 CFR 1.121, see MPEP Sec. 714 and the USPTO website at gov/web/offices/pac/dapp/opla/preognotice/officeflyer.pdf .
this lett non-ent change	er to sup	liant amendment is a PRELIMINARY AMENDMENT , applicant is given ONE MONTH from the mail date of ply the corrected section which complies with 37 CFR 1.121. Failure to comply with 37 CFR 1.121 will result in preliminary amendment and examination on the merits will commence without consideration of the proposed reliminary amendment(s). This notice is not an action under 35 U.S.C. 132, and this ONE MONTH time limit lie.
since the ONE Notes in order	ne amend MONTH if r to avoid	liant amendment is a reply to a NON-FINAL OFFICE ACTION (including a submission for an RCE), and ment appears to be a bona fide attempt to be a reply (37 CFR 1.135(c)), applicant is given a TIME PERIOD of from the mailing of this notice within which to re-submit the corrected section which complies with 37 CFR 1.121 abandonment. EXTENSIONS OF THIS TIME PERIOD ARE AVAILABLE UNDER 37 CFR 1.136(a).
respon status	se to a fi of the amo	nt is a reply to a FINAL REJECTION, this form may be an attachment to an Advisory Action. The period for mal rejection continues to run from the date set in the final rejection, and is not affected by the non-compliant endment. (0)

Rev. 6/04





PTO/SB/21 (04-04)
Approved for use through 07/31/2006. OMB 0651-0031
U.S. Patent and Trademark Office; U.S. DEPARTMENT OF COMMERCE required to respond to a collection of information unless it displays a valid OMB control number.

This

		Application Number	09/688501
TRANSMITTAL	ı	Filing Date	October 16, 2000
FORM		First Named Inventor	Shridhar P. Joshi
(to be used for all correspondence after initial	filing)	Art Unit	3225
		Examiner Name	Alex P. Rada
Total Number of Pages in This Submission	15	Attorney Docket Number	47079-00077USPT

	EN	ICLOSURES (Check all that app	oly)					
Fee Transi	mittal Form	Drawing(s)	After Allowance communication to Technology Center (TC)					
Fee Attached		Licensing-related Papers	Appeal Communication to Board of Appeals and Interferences					
Amendmer	nt/Reply	Petition	Appeal Communication to TC (Appeal Notice, Brief, Reply Brief)					
After	Final	Petition to Convert to a Provisional Application	Proprietary Information					
Affida	avits/declaration(s)	Power of Attorney, Revocation Change of Correspondence Address	Status Letter					
Extension	of Time Request	Terminal Disclaimer	X Other Enclosure(s) (please Identify below):					
Express At	pandonment Request	Request for Refund	Return Receipt Postcard, Amendment Transmittal, and					
Information	Disclosure Statement	CD, Number of CD(s)	Response to Notice of Non- Compliance					
Certified Control Document	opy of Priority							
Response	to Missing Parts/ Application	Remarks						
	oonse to Missing Parts							
unde	r 37 CFR 1.52 or 1.53							
	SIGNAT	URE OF APPLICANT, ATTORNEY, OF	RAGENT					
Firm or Individual name JENKENS & GILCHRIST, A PROFESSIONAL CORPORATION Daniel G. Nguyen - 42,933								
Signature	Daniel My	uyen						
Date	10/8/04							

an envelope addressed to: MS Amend	e is being deposited with the U.S. Postal Service with sufficient postage as First Class Mail, in ment, Commissioner for Patents, P.O. Box 1450, Alexandria, VA 22313-1450, on the date
Dated: 10 8 04	Signature: Susan B. Jensen)

AMU	NDMENT T	ΓRANSMI	TTAL LE	TTER	Docket No. 47079-00077USPT
Applica 09/68		Filing I October 1		Examiner Alex P. Rada	Art Unit
Applicant(s): S					1
nvention: MET	HOD OF TRANS	FERRING GA	MING DATA	ON A GLOBAL CO	MPUTER NETWORK
	To rewith is an ame en calculated an		above-identif	ied application.	
	Olai		S AS AMEN	DED	
	Claims Remaining After Amendment	Highest Number Previously Pald	Number Extra Claims Present	Rate	
Total Claims	39	- 62 =	0	x	0.00
	_	l n –	0	1	000
Independent Claims	8	- 8 =		X	0.00
Claims	ndent Claims (ch				0.00
Claims	ndent Claims (ch			*	0.00
Claims Multiple Depe	ndent Claims (ch	eck if applicabl	le)	*	0.00
Claims Multiple Depe Other fee (ple TOTAL ADD x Large Ent	ndent Claims (chase specify): TIONAL FEE Footy	eck if applicabl	NDMENT:	Small Entity	
Other fee (ple TOTAL ADD X Large Enti X No addition	ndent Claims (chase specify): TIONAL FEE Footy nal fee is require	OR THIS AME	NDMENT:	Small Entity	
Other fee (ple TOTAL ADD X Large Enti X No addition	ndent Claims (chase specify): TIONAL FEE Footy nal fee is require	OR THIS AME ed for this amer	NDMENT:		
Other fee (ple TOTAL ADD X Large Enti X No addition Please ch A duplicat	ndent Claims (chase specify): TIONAL FEE Footy nal fee is require	OR THIS AME ed for this amer	NDMENT: ndment.	Small Entity	0.00
Other fee (ple TOTAL ADD X Large Enti X No additio Please ch A duplicat A check ir	ndent Claims (chase specify): TIONAL FEE Formula fee is require arge Deposit Acces copy of this shows	OR THIS AME ed for this amer count No. eet is enclosed	NDMENT: ndment. id. to cover	Small Entity	0.00
Claims Multiple Depe Other fee (ple TOTAL ADD X Large Enti X No additio Please ch A duplicat A check in Payment I	ndent Claims (chase specify): TIONAL FEE Formula fee is require arge Deposit Acces copy of this should the amount of \$100 y credit card. For the cord is the cord	OR THIS AME ed for this amer count No. eet is enclosed orm PTO-2038 horized to char	NDMENT: ndment. id. to cover a is attached. age and credit	Small Entity In the amount of \$ the filing fee is encled to be posit Account No.	0.00
Claims Multiple Depe Other fee (ple TOTAL ADD X Large Enti X No additio Please ch A duplicat A check ir Payment I X The Direct as describ X Credit	arge Deposit Acce copy of this short the amount of \$100 y credit card. For is hereby authed below. A dup any overpayment.	OR THIS AME ed for this amer count No. eet is enclosed orm PTO-2038 horized to char blicate copy of nt.	NDMENT: ndment. id. to cover a is attached. age and credit this sheet is a	Small Entity In the amount of \$ the filing fee is encluded the second of the seco	0.00
Claims Multiple Depe Other fee (ple TOTAL ADD X Large Enti X No additio Please ch A duplicat A check ir Payment I X The Direct as describ X Credit	arge Deposit Acce copy of this short the amount of \$100 y credit card. For is hereby authed below. A dup any overpayment.	OR THIS AME ed for this amer count No. eet is enclosed orm PTO-2038 horized to char blicate copy of nt.	NDMENT: ndment. id. to cover a is attached. age and credit this sheet is a	Small Entity In the amount of \$ the filing fee is encluded the second of the seco	0.00
Claims Multiple Depe Other fee (ple TOTAL ADD X Large Ent X No additio Please ch A duplicat A check ir Payment I X The Direct as describ X Credit X Charg Daniel G. Ng	richard Claims (chase specify): TIONAL FEE Formula fee is required arge Deposit Access copy of this should be copy of this should be copy of the amount of \$100 y credit card. For is hereby author any overpayment any additional file and additiona	OR THIS AME ed for this amer count No. eet is enclosed orm PTO-2038 horized to char blicate copy of nt.	NDMENT: ndment. id. to cover a is attached. age and credit this sheet is a	Small Entity In the amount of \$ the filing fee is encluded the second of the seco	0.00 osed. 10-0447 7 CFR 1.16 and 1.17.
Claims Multiple Depe Other fee (ple TOTAL ADD X Large Enti X No additio Please ch A duplicat A check ir Payment I X The Direct as describ X Credit X Charg Daniel G. Ng Attorney Reg	richard Claims (chase specify): TIONAL FEE Formula fee is required arge Deposit Access copy of this should be copy of this should be copy of the amount of \$100 y credit card. For is hereby author any overpayment any additional file and additiona	or THIS AME or this americant No. eet is enclosed form PTO-2038 horized to charolicate copy of the or application	NDMENT: ndment. id. to cover a is attached. age and credit this sheet is con processing.	Small Entity In the amount of \$ the filing fee is encled to be posit Account Note and the enclosed. fees required under 3 Dated:	0.00 osed. 10-0447 7 CFR 1.16 and 1.17.

CHICAGO 293561v1 47079-00077



I hereby certify that this correspondence is being deposited with the U.S. Postal Service with sufficient postage as First Class Mail, in an envelope addressed to: MS Amendment, Commissioner for Patents, P.O. Box 1450, Alexandria, VA

Docket No.: 47079-00077USPT (PATENT)

Examiner: Alex P. Rada

IN THE UNITED STATES PATENT AND TRADEMARK OFFICE

In re Patent Application of:

Shridhar P. Joshi

Application No.: 09/688501

Art Unit: 3225

Filed: October 16, 2000

For: METHOD OF TRANSFERRING GAMING

DATA ON A GLOBAL COMPUTER

NETWORK

RESPONSE TO NOTICE OF NON-COMPLIANCE

MS Amendment Commissioner for Patents P.O. Box 1450 Alexandria, VA 22313-1450

Dear Sir:

INTRODUCTORY COMMENTS

In response to the Notice of Non-Compliant Response dated September 28, 2004, Applicant resubmits herewith the reply previously filed in connection with the Office Action dated June 16, 2004.

Amendments to the Claims are reflected in the listing of claims which begins on page 2 of this paper.

Remarks/Arguments begin on page 9 of this paper.

CHICAGO 296371v1 47079-00077

AMENDMENTS TO THE CLAIMS

Claims 1-21. (Previously Cancelled)

22. (Previously Withdrawn) A method for transferring gaming data on a global computer network comprising:

receiving player identification information from outside of a gaming establishment; analyzing said player identification information; requesting player input regarding a random event; receiving and analyzing said input; generating a random number within said gaming establishment; interpreting said random number to determine a text or graphical outcome; and transmitting said outcome to a player through said global computer network.

- 23. (Previously Withdrawn) The method of Claim 22, wherein said random event takes place in a microprocessor within a gaming machine located within said gaming establishment.
- 24. (Previously Withdrawn) The method of Claim 22, wherein said random event takes place in a microprocessor within a gaming establishment server.
- 25. (Previously Withdrawn) The method of Claim 22, wherein said global computer network is the Internet.
- 26. (Previously Withdrawn) A method of receiving transferred data via a global computer network, comprising:

accessing a global computer network from outside a gaming establishment;

inputting identification information into said global computer network;

gaining access to a server within said gaming establishment;

requesting the generation of a random number, said random number being generated from within said gaming establishment; and

receiving a text or graphical outcome of said random number generation via said global computer network.

27. (Previously Withdrawn) The method of Claim 26, wherein said global computer network is the Internet.

28. (Previously Withdrawn) The method of Claim 26, wherein said generation of said random number is accomplished at a gaming machine within said gaming establishment.

- 29. (Previously Withdrawn) The method of Claim 26, wherein said generation of said random number is accomplished at a gaming establishment server.
- 30. (Previously Withdrawn) The method of Claim 26, wherein the step of receiving is accomplished via said global computer network.
- 31. (Previously Withdrawn) The method of Claim 26, wherein the step of receiving is accomplished through the Internet.
- 32. (Previously Withdrawn) An interactive site on a global computer network comprising: a page including one or more game choices to allow a player to participate in a remote random event;

data means to input data;

outcome means to receive text or graphical outcomes of a remote random event; and notification means to notify said player of said outcomes.

- 33. (Previously Withdrawn) The interactive web site of Claim 32, wherein said page is an Internet-based World Wide Web page.
- 34. (Previously Withdrawn) The interactive web site of Claim 32, wherein said remote random event occurs in a slot machine.

Claims 35-36. (Previously Cancelled)

37. (Currently Amended) A remote gaming method comprising:

accessing, via a remote terminal, a gaming site on a global computer network connected to said remote terminal;

- providing, via said remote terminal, personal identification information to said gaming site;
- selecting, via said remote terminal, a game of chance on a gaming machine from a plurality of gaming machines located at a gaming establishment for remote play, said remote terminal being located outside said gaming establishment;

placing, via said remote terminal, a wager for playing said selected game; and

- receiving randomly-generated text or graphical outcome data at said remote terminal for said selected game, said outcome data being generated by the gaming machine one of said plurality of gaming machines at said gaming establishment and relayed to said gaming site through a gaming server connected to said gaming site.
- 38. (Currently Amended) A remote gaming method using a gaming server, a remote terminal, and a gaming site on a global computer network, said gaming server being located at a gaming establishment, said remote terminal being located outside said gaming establishment, said gaming site being provided on said global computer network, the method comprising:
 - receiving, at said gaming server, personal identification information, game selection information, and wager information from a player accessing said gaming site via said remote terminal, said remote terminal being connected to said global computer network;
 - randomly generating outcome data at a gaming machine one of a plurality of gaming machines communicatively coupled to said gaming server, said outcome data being generated for a game selected according to said game selection information, said gaming machine plurality of gaming machines being located at said gaming establishment;

receiving said outcome data at said gaming server; and

transmitting said outcome data from said gaming server to said gaming site for display to said player on said remote terminal in text or graphical form.

39. (Previously Presented) A method for playing a gaming machine located inside a gaming establishment from a remote terminal located outside the gaming establishment comprising:

establishing a communication link between said remote terminal and a gaming site on a global computer network, said gaming site in communication with a gaming server for collecting outcome data from gaming machines located inside the gaming establishment;

selecting a gaming machine at said gaming establishment using said remote terminal; making a wager to play the selected gaming machine;

receiving outcome data, including game outcome, at said remote terminal resulting from a play of said gaming machine; and

generating a payout if said game outcome meets predetermined criteria.

- 40. (Previously Presented) The method of claim 39 wherein said outcome data comprises information identifying the value of said payout; and further comprising the step of using said payout information to simulate a display of said game outcome at said remote location.
- 41. (Previously Presented) The method of claim 39 further comprising using said outcome data to simulate a display of said game outcome on said remote terminal.
- 42. (Previously Presented) The method of claim 39, wherein said selected gaming machine comprises a slot machine and wherein said game outcome data includes a reel position.
- 43. (Previously Presented) The method of claim 39 wherein said selected gaming machine comprises a video poker machine including a display for displaying a poker hand.
- 44. (Previously Presented) The method of claim 39 wherein said step of receiving outcome data includes receiving outcome data from a plurality of gaming machines for remote play.
- 45. (Previously Presented) The method of claim 44 wherein said step of receiving outcome data includes receiving a gaming machine identifier.
- 46. (Previously Presented) The method of claim 44 wherein said step of receiving outcome data includes receiving a gaming machine type.
- 47. (Previously Presented) The method of claim 44 wherein said step of receiving outcome data includes receiving player preferences.

48. (Previously Presented) The method of claim 39 wherein said selected gaming machine comprises a slot machine and wherein said game outcome comprises information identifying a reel position of said gaming machine; and further comprising the step of using said outcome information to display said reel position on said remote terminal.

- 49. (Previously Presented) The method of claim 39 and further including the steps of receiving a player identifier; and transmitting said player identifier for identification of said player.
- 50. (Previously Presented) The method of claim 39 wherein said game outcome results from the server initiating game play on the selected gaming machine.
- 51. (Previously Presented) The method of claim 39 wherein said game outcome results from the manual game play on the selected gaming machine.
- 52. (Previously Presented) A remote computer for the remote play of a local gaming machine located within a gaming establishment and connected to a gaming server, the remote computer being located outside said gaming establishment, said remote computer connected to a gaming site through a global computing network served by said gaming server, said remote computer comprising:

a microprocessor;

memory connected to said microprocessor and including instructions for controlling said microprocessor; and

said microprocessor being operative with said instructions in said memory to:

receive information identifying a plurality of local gaming machines located within said gaming establishment from a gaming server;

transmit data selecting of at least one said plurality of local gaming machines for remote play;

receive a text or graphical outcome resulting from a local play of each said selected local gaming machine; and

generate a payout if said outcome meets predetermined criteria.

53. (Previously Presented) The remote computer of claim 52 wherein said selected gaming machine comprises a slot machine and wherein said outcome includes a reel position.

- 54. (Previously Presented) The remote computer of claim 52 wherein said operation of receiving information includes receiving information selecting at least two of said plurality of local gaming machines for remote play.
- 55. (Previously Presented) The remote computer of claim 52 wherein said operation of receiving information includes receiving a gaming machine identifier.
- 56. (Previously Presented) The remote computer of claim 52 wherein said operation of receiving information includes receiving a gaming machine type.
- 57. (Previously Presented) The remote computer of claim 52 wherein said operation of receiving information includes receiving player preferences.
- 58. (Previously Presented) The remote computer of claim 52 wherein said selected gaming machine comprises a video poker machine including a display for displaying a poker hand.
- 59. (Previously Presented) The remote computer of claim 52 wherein said outcome comprises data identifying the value of said payout; and further comprising the operation of using said payout data to simulate a display of said outcome at said remote location.
- 60. (Previously Presented) The remote computer of claim 52 wherein said outcome comprises information identifying a reel position of said selected gaming machine; and further comprising the operation of using said outcome data to display said reel position at said remote location.
- 61. (Previously Presented) The remote computer of claim 52 further including the operations of: receiving a player identifier; and transmitting said player identifier for identification of said player.

62. (Previously Presented) A remote computer located outside a gaming establishment, said gaming establishment having a plurality of gaming machines linked by a gaming server, said remote computer connected to a gaming site through a global computing network served by said gaming server comprising:

- means for receiving information identifying a plurality of local gaming machines each engaged in play within said gaming establishment;
- means for transmitting data from said remote computer for selecting at least one of said plurality of local gaming machines for information transfer;
- means for receiving a text or graphical outcome resulting from a play of said selected local gaming machines; and
- means for generating a payout if said outcome meets predetermined criteria.

REMARKS

Claims 37-62 were pending in this application. Claims 1-21, 35 and 36 were previously cancelled. Claims 22-34 were previously withdrawn. Claims 39-62 were previously added.

Claims 37 and 38 are currently amended in order to clarify that the game of chance is selected from a plurality of gaming machines residing at the gaming establishment. Support for the amendment may be found throughout the specification in general and at least on page 8, line 23 to page 9, line 2. No new matter was added.

Claim Rejections Under 35 U.S.C. § 103(a)

Claims 37-62 were rejected under 35 U.S.C. § 103(a) as being unpatentable over U.S. Patent No. 6,001,016 to Walker ("Walker") in view of U.S. Patent Nos. 6,409,602 to Wiltshire ("Wiltshire") and 6,183,366 to Goldberg ("Goldberg"). Claims 37 and 38 were further rejected under 35 U.S.C. § 103(a) as being unpatentable over U.S. Patent No. 6,012,984 to Roseman ("Roseman") in view of Goldberg. In each case, the Examiner states that a primary reference (Walker and Roseman) fails to disclose a communication link between the remote terminal and a gaming site, but that a secondary reference (Goldberg) teaches the communication link, and it would have been obvious to modify the primary references to include this aspect of the invention. The Applicant respectfully traverses these rejections on the basis that, even if there is motivation to combine (which there is not), significant claim features and limitations are still missing from the proposed combinations.

The Applicant's invention, as recited in independent claims 37-39, 52, and 62, is directed to a remote gaming method, and a computer therefor, where players at gaming terminals located outside a gaming establishment may play gaming machines located inside the gaming establishment. The invention allows players to play a real gaming machine (i.e., not a virtual gaming machine) without having to be present at the gaming establishment. Prior to the Applicant's invention, players had to actually travel to the gaming establishment in order to play a real gaming machine. As one might imagine, there are tremendous advantages to being able to play a real gaming machine from one's home, including savings in time, costs, and the overall convenience and comfort factor.

9

The Examiner contends that the Applicant's claimed invention is obvious. This, despite the fact that in the more than 10 years the Internet has been widely available, no one came up with the Applicant's invention. The closest thing that the Examiner has found so far is the remote gaming system of Walker. However, Walker also failed to come up with the claimed invention, even though the technological capability surely existed at the time Walker was filed. As explained in the previous response, Walker's "hopper" and "map" would seem to require that players actually be at the gaming establishment. Nowhere does Walker teach or suggest otherwise. Therefore, contrary to the Examiner's contention, Applicant respectfully submits that the claimed invention is anything but obvious.

In any case, combining Walker, Goldberg, and Wiltshire does not produce the claimed invention (the Roseman-Goldberg combination is addressed later herein). All of the independent claims (claims 37-39, 52, and 62) recite two intermediate nodes – a gaming server and a gaming site – between the gaming machine and the remote gaming terminal. The gaming machine generates outcome data (e.g., reel position, win/lose indicator, amount won or lost, etc.) and passes the data through the two intermediate nodes to the gaming terminal. The relevant portions of the claims are reproduced below for the Examiner's convenience. Note that claim 62 is written in means-plus-function form and must be construed under 35 U.S.C. § 112, ¶ 6, to cover the corresponding structures disclosed in the specification, including the gaming server and the gaming site.

- Claim 37: "...receiving randomly-generated text or graphical outcome data at said remote terminal for said selected game, said outcome data being generated by the gaming machine at said gaming establishment and relayed to said gaming site through a gaming server connected to said gaming site."
- Claim 38: "...transmitting said outcome data from said gaming server to said gaming site for display to said player on said remote terminal in text or graphical form."
- Claim 39: "...said gaming site in communication with a gaming server for collecting outcome data from gaming machines located inside the gaming establishment..."
- Claim 52 (preamble): "...said remote computer connected to a gaming site through a global computing network served by said gaming server..."

Claim 62: "...means for receiving a text or graphical outcome resulting from a play of said selected local gaming machines..."

Neither Walker, Goldberg, nor Wiltshire teaches the concept of using two intermediate nodes. On the contrary, Walker uses only one intermediate node, namely, a slot network server. (See, e.g., Walker, FIG. 1). Likewise, Goldberg also uses only one intermediate node, namely, a gaming site. As for Wiltshire, this reference does not appear to contain any intermediate nodes. (See, e.g., Wiltshire, FIG. 1D). Therefore, modifying Walker (a single-node system) with the teachings of Goldberg (another single-node system) and Wiltshire (a zero-node system) would produce a system that still has at most only one intermediate node.

The Examiner proposes to simply throw a couple of single-node systems together and thereby produce the two-node system of the claimed invention. However, when patentability turns on the question of obviousness, the mere fact that a device in a cited reference could have been modified to yield a device within the claimed invention does not make the modification obvious unless the prior art suggested the desirability of the modification. *In re Gordon*, 221 USPQ 1125, 1127 (Fed. Cir. 1984). The Examiner can satisfy the burden of showing the obviousness of the modification "only by showing some objective teaching in the prior art or that knowledge generally available to one of ordinary skill in the art would lead that individual to combine the relevant teachings of the references." *In re Fritch*, 23 USPQ2d 1780, 1783 (Fed. Cir. 1992).

In the present case, there is no motivation to add the Goldberg gaming site to the Walker system, at least not as a separate node. None of the references provide any reason or suggestion for keeping the gaming site separate from the slot network server. Moreover, the trend in high-technology has been steadily moving toward integration, not segregation. This is clearly seen from Goldberg itself in that the gaming site has a game controller incorporated therein, not as a separate node. (See Goldberg, FIG. 3). The numerous benefits of such integration are well-documented, including higher cost savings, better resource management, and a simpler, more streamlined approach overall. Therefore, if a person of ordinary skill in the art were to add the Goldberg gaming site to the Walker system, he or she would do so by combining the two nodes into one. Given the wholesale changes that would have to be made regardless, there is little or no benefit to be gained by keeping them separate.

As for Roseman, this reference (like Wiltshire) also uses zero intermediate nodes. Therefore, the combination of Roseman and Goldberg would again not produce the two-node system of the claimed invention. And in any case, the only potential benefit to adding the Goldberg gaming site is to make Roseman's gaming machine/server accessible via html pages. However, Roseman's gaming machine/server is already accessible via html pages (see, e.g., col. 5, lines 12-45) and would derive little or no benefit from the addition of the Goldberg gaming site. Indeed, the Examiner's proposed combination might negate the advantages of having a single, integrated gaming machine/server generate the html pages in the first place, including reducing the total number of machines/servers needed. Therefore, the Applicant respectfully submits no person of ordinary skill in the art would follow the course outlined by the Examiner.

Nevertheless, in order to expedite allowance of this application, claims 37 and 38 have been amended to clarify that the game of chance is selected from a plurality of gaming machines residing at the gaming establishment. Both Roseman and Goldberg teach a single gaming machine, i.e., a game server in Roseman and a game controller in Goldberg. Therefore, even if there is motivation to combine, the combination of Roseman and Goldberg would not produce the invention as now claimed in amended claims 37 and 38.

Accordingly, for at least the reasons stated above, withdrawal of the rejections against independent claims 37-39, 52, and 62 under 35 U.S.C. § 103(a) is respectfully requested.

As for claims 40-51 and 53-61, although they may recite independently allowable subject matter, these claims depend from independent claims 37-39, 52, and 62, and are therefore allowable for at least the reasons stated above.

CONCLUSION

In view of the above, the Applicant believes this reponse to be in compliance and each of the presently pending claims in this application is believed to be in immediate condition for allowance. Accordingly, the Examiner is respectfully requested to pass this application to issue.

By

Dated: 10/8/04

Respectfully submitted,

Daniel G. Nguyen

Registration No.: 42,933

JENKENS & GILCHRIST, A PROFESSIONAL

CORPORATION

225 W. Washington, Ste. 2600 Chicago, Illinois 60606-3418

(713) 951-3354

(713) 951-3314 Facsimile Attorneys For Applicant



United States Patent and Trademark Office

UNITED STATES DEPARTMENT OF COMMERCE United States Patent and Trademark Office Address: COMMISSIONER FOR PATENTS P.O. Box 1450 Alexandria, Virginia 22313-1450 www.uspto.gov

CONFIRMATION NO. APPLICATION NO. FILING DATE FIRST NAMED INVENTOR ATTORNEY DOCKET NO. 47079-00077 3225 09/688,501 10/16/2000 Shridhar P. Joshi EXAMINER 30223 12/22/2004 JENKENS & GILCHRIST, P.C. RADA, ALEX P 225 WEST WASHINGTON PAPER NUMBER ART UNIT **SUITE 2600** CHICAGO, IL 60606 3714

DATE MAILED: 12/22/2004

Please find below and/or attached an Office communication concerning this application or proceeding.

DETAILED ACTION

Response to Amendment

The reply filed on October 12, 2004 is not fully responsive to the prior Office Action because of the following omission(s) or matter(s): The status identifiers for some of the claims are incorrect. Claims 1-21 and 35-36 must have a status identifier of (cancelled) and claims 22-34 must have the status identifier of (Withdrawn). The examiner notes that the status of every claim must be indicated after its claim number by using one of the following 7 permissible status identifiers: (original), (Currently Amended), (Canceled), (Withdrawn), (Previously Presented), (New) and (Not Entered). See 37 CFR 1.111. Since the above-mentioned reply appears to be *bona fide*, applicant is given ONE (1) MONTH or THIRTY (30) DAYS from the mailing date of this notice, whichever is longer, within which to supply the omission or correction in order to avoid abandonment. EXTENSIONS OF THIS TIME PERIOD MAY BE GRANTED UNDER 37 CFR 1.136(a).

Conclusion

Any inquiry concerning this communication or earlier communications from the examiner should be directed to Alex P. Rada whose telephone number is 571-272-4452. The examiner can normally be reached on Monday - Friday, 08:00-16:00.

If attempts to reach the examiner by telephone are unsuccessful, the examiner's supervisor, Derris Banks can be reached on 571-272-4419.

APR APR

> DERRIS H. BANKS SUPERVISORY PATENT EXAMINER TECHNOLOGY CENTER 3700





PTO/SB/21 (04-04)

Approved for use through 07/31/2006. OMB 0651-094-04)
U.S. Patent and Trademark Office; U.S. DEPARTMENT OF COMMERCE Under the Paperwork Reduction Act of 1995, no persons are required to respond to a collection of information unless it displays a valid OMB control number. Application Number 09/688501 Filing Date TRANSMITTAL October 16, 2000 First Named Inventor **FORM** Shridhar P. Joshi Art Unit 3225 (to be used for all correspondence after initial filing) **Examiner Name** Alex P. Rada Attorney Docket Number 47079-00077USPT Total Number of Pages in This Submission 15 ENCLOSURES (Check all that apply) After Allowance communication Fee Transmittal Form Drawing(s) to Technology Center (TC) Appeal Communication to Board of Fee Attached Licensing-related Papers Appeals and Interferences Appeal Communication to TC Amendment/Reply Petition (Appeal Notice, Brief, Reply Brief) Petition to Convert to a After Final Proprietary Information **Provisional Application** Power of Attorney, Revocation Affidavits/declaration(s) Status Letter Change of Correspondence Address Other Enclosure(s) (please Extension of Time Request Terminal Disclaimer Identify below): Return Receipt Postcard, **Express Abandonment Request** Request for Refund Amendment Transmittal, and Response to Notice of Non-Information Disclosure Statement CD, Number of CD(s) Compliance Certified Copy of Priority Document(s) Remarks Response to Missing Parts/ Incomplete Application Response to Missing Parts under 37 CFR 1.52 or 1.53 SIGNATURE OF APPLICANT, ATTORNEY, OR AGENT Firm JENKENS & GILCHRIST, A PROFESSIONAL CORPORATION Daniel G. Nguyen - 42,933 Individual name

an envelope addressed to: M	spondence is being deposited with the U.S. Postal Service with sufficient postage as First Class Mail, in S Amendment, Commissioner for Patents, P.O. Box 1450, Alexandria, VA 22313-1450, on the date
shown below.	C 0 -
Dated: January 18, 2005	Signature: Susan B. Jensen)

CHICAGO 302210v1 47079-00077

January 18, 2005

Signature

Date



AMEN]	DMENT 7	TRANSMI'	TTAL LE	TTER		ocket No. -00077USPT		
Application 09/68850		Filing I October 1		Examiner Alex P. Rad	а	Art Unit 3225		
Applicant(s): Shrid	har P. Joshi							
Invention: METHO	D OF TRANS	FERRING GA	MING DATA	ON A GLOBAL CO	MPUTER	NETWORK		
TO THE COMMISSIONER FOR PATENTS Transmitted herewith is an amendment in the above-identified application. The fee has been calculated and is transmitted as shown below.								
		CLAIM	S AS AMENI	DED				
	Claims Remaining After Amendment	Highest Number Previously Paid	Number Extra Claims Present	Rate				
Total Claims	39	- 62 =	0	х		0.00		
Independent Claims	8	- 8 =	0	х		0.00		
Multiple Depende	nt Claims (che	eck if applicabl	e)					
Other fee (please	specify):			,				
TOTAL ADDITIO	DNAL FEE FO	OR THIS AME	NDMENT:			0.00		
x Large Entity x No additional	fee is require	d for this amer	ndment	Small Entity				
Please charge	e Deposit Acc		iı	n the amount of \$		·		
A check in the	amount of \$		to cover	the filing fee is enc	losed.			
Payment by c	redit card. Fo	orm PTO-2038	is attached.		•			
		orized to char		Deposit Account Nenclosed.	o. <u>10</u>	0-0447		
	y overpaymer		•					
\sim		ing or application	on processing	fees required under 3	37 CFR 1.	16 and 1.17.		
Daniel G. Nguye				Dated:	January	18, 2005		
Attorney Reg. No								
JENKENS & GIL 225 W. Washing Chicago, Illinois (312) 425-8513	ton, Ste. 2600		AL CORPOR	ATION				
	to: MS Amendme	nt, Commissioner f	for Patents, P.O. I	al Service with sufficient po Box 1450, Alexandria, VA				
Dated: January 18, 2005	Signature	Susan	3. Jen	Susan B. Jense	en)			

CHICAGO 302211v1 47079-00077 .



I hereby certify that this correspondence is being deposited with the U.S. Postal Service with sufficient postage as First Class Mail, in an envelope addressed to: MS Amendment, Commissioner for Patents, P.O. Box 1450, Alexandria, VA 22313-1450, on the date shown below

lated: January 18, 2005 Signatu

Docket No.: 47079-00077USPT

(PATENT)

IN THE UNITED STATES PATENT AND TRADEMARK OFFICE

In re Patent Application of:

Shridhar P. Joshi

Application No.: 09/688501

Art Unit: 3225

Filed: October 16, 2000

Examiner: Alex P. Rada

For: METHOD OF TRANSFERRING GAMING

DATA ON A GLOBAL COMPUTER

NETWORK

RESPONSE TO NOTICE OF NON-COMPLIANCE

MS Amendment Commissioner for Patents P.O. Box 1450 Alexandria, VA 22313-1450

Dear Sir:

INTRODUCTORY COMMENTS

Responsive to the Communication (Detailed Action/Response to Amendment) mailed December 22, 2004, reconsideration and allowance of the present application is respectfully requested in view of the following amendments and remarks.

Amendments to the Claims are reflected in the listing of claims which begins on page 2 of this paper.

Remarks/Arguments begin on page 9 of this paper.

CHICAGO 302202v1 47079-00077

AMENDMENTS TO THE CLAIMS

Claims 1-21. (Cancelled)

22. (Withdrawn) A method for transferring gaming data on a global computer network comprising:

receiving player identification information from outside of a gaming establishment; analyzing said player identification information; requesting player input regarding a random event; receiving and analyzing said input; generating a random number within said gaming establishment; interpreting said random number to determine a text or graphical outcome; and transmitting said outcome to a player through said global computer network.

- 23. (Withdrawn) The method of Claim 22, wherein said random event takes place in a microprocessor within a gaming machine located within said gaming establishment.
- 24. (Withdrawn) The method of Claim 22, wherein said random event takes place in a microprocessor within a gaming establishment server.
- 25. (Withdrawn) The method of Claim 22, wherein said global computer network is the Internet.
- 26. (Withdrawn) A method of receiving transferred data via a global computer network, comprising:

accessing a global computer network from outside a gaming establishment;

inputting identification information into said global computer network;

gaining access to a server within said gaming establishment;

requesting the generation of a random number, said random number being generated from within said gaming establishment; and

receiving a text or graphical outcome of said random number generation via said global computer network.

27. (Withdrawn) The method of Claim 26, wherein said global computer network is the Internet.

28. (Withdrawn) The method of Claim 26, wherein said generation of said random number is accomplished at a gaming machine within said gaming establishment.

- 29. (Withdrawn) The method of Claim 26, wherein said generation of said random number is accomplished at a gaming establishment server.
- 30. (Withdrawn) The method of Claim 26, wherein the step of receiving is accomplished via said global computer network.
- 31. (Withdrawn) The method of Claim 26, wherein the step of receiving is accomplished through the Internet.
- 32. (Withdrawn) An interactive site on a global computer network comprising:
 a page including one or more game choices to allow a player to participate in a remote random event;
 data means to input data;
 outcome means to receive text or graphical outcomes of a remote random event; and
- 33. (Withdrawn) The interactive web site of Claim 32, wherein said page is an Internet-based World Wide Web page.

notification means to notify said player of said outcomes.

34. (Withdrawn) The interactive web site of Claim 32, wherein said remote random event occurs in a slot machine.

Claims 35-36. (Cancelled)

37. (Currently Amended) A remote gaming method comprising:

- accessing, via a remote terminal, a gaming site on a global computer network connected to said remote terminal;
- providing, via said remote terminal, personal identification information to said gaming site;
- selecting, via said remote terminal, a game of chance on a gaming machine from a plurality of gaming machines located at a gaming establishment for remote play, said remote terminal being located outside said gaming establishment;

placing, via said remote terminal, a wager for playing said selected game; and

- receiving randomly-generated text or graphical outcome data at said remote terminal for said selected game, said outcome data being generated by the gaming machine one of said plurality of gaming machines at said gaming establishment and relayed to said gaming site through a gaming server connected to said gaming site.
- 38. (Currently Amended) A remote gaming method using a gaming server, a remote terminal, and a gaming site on a global computer network, said gaming server being located at a gaming establishment, said remote terminal being located outside said gaming establishment, said gaming site being provided on said global computer network, the method comprising:
 - receiving, at said gaming server, personal identification information, game selection information, and wager information from a player accessing said gaming site via said remote terminal, said remote terminal being connected to said global computer network;
 - randomly generating outcome data at a gaming machine one of a plurality of gaming machines communicatively coupled to said gaming server, said outcome data being generated for a game selected according to said game selection information, said gaming machine plurality of gaming machines being located at said gaming establishment;

receiving said outcome data at said gaming server; and

transmitting said outcome data from said gaming server to said gaming site for display to said player on said remote terminal in text or graphical form.

39. (Previously Presented) A method for playing a gaming machine located inside a gaming establishment from a remote terminal located outside the gaming establishment comprising:

establishing a communication link between said remote terminal and a gaming site on a global computer network, said gaming site in communication with a gaming server for collecting outcome data from gaming machines located inside the gaming establishment;

selecting a gaming machine at said gaming establishment using said remote terminal; making a wager to play the selected gaming machine;

receiving outcome data, including game outcome, at said remote terminal resulting from a play of said gaming machine; and

generating a payout if said game outcome meets predetermined criteria.

- 40. (Previously Presented) The method of claim 39 wherein said outcome data comprises information identifying the value of said payout; and further comprising the step of using said payout information to simulate a display of said game outcome at said remote location.
- 41. (Previously Presented) The method of claim 39 further comprising using said outcome data to simulate a display of said game outcome on said remote terminal.
- 42. (Previously Presented) The method of claim 39, wherein said selected gaming machine comprises a slot machine and wherein said game outcome data includes a reel position.
- 43. (Previously Presented) The method of claim 39 wherein said selected gaming machine comprises a video poker machine including a display for displaying a poker hand.
- 44. (Previously Presented) The method of claim 39 wherein said step of receiving outcome data includes receiving outcome data from a plurality of gaming machines for remote play.
- 45. (Previously Presented) The method of claim 44 wherein said step of receiving outcome data includes receiving a gaming machine identifier.
- 46. (Previously Presented) The method of claim 44 wherein said step of receiving outcome data includes receiving a gaming machine type.
- 47. (Previously Presented) The method of claim 44 wherein said step of receiving outcome data includes receiving player preferences.

48. (Previously Presented) The method of claim 39 wherein said selected gaming machine comprises a slot machine and wherein said game outcome comprises information identifying a reel position of said gaming machine; and further comprising the step of using said outcome information to display said reel position on said remote terminal.

- 49. (Previously Presented) The method of claim 39 and further including the steps of receiving a player identifier; and transmitting said player identifier for identification of said player.
- 50. (Previously Presented) The method of claim 39 wherein said game outcome results from the server initiating game play on the selected gaming machine.
- 51. (Previously Presented) The method of claim 39 wherein said game outcome results from the manual game play on the selected gaming machine.
- 52. (Previously Presented) A remote computer for the remote play of a local gaming machine located within a gaming establishment and connected to a gaming server, the remote computer being located outside said gaming establishment, said remote computer connected to a gaming site through a global computing network served by said gaming server, said remote computer comprising:

a microprocessor;

memory connected to said microprocessor and including instructions for controlling said microprocessor; and

said microprocessor being operative with said instructions in said memory to:

receive information identifying a plurality of local gaming machines located within said gaming establishment from a gaming server;

transmit data selecting of at least one said plurality of local gaming machines for remote play;

receive a text or graphical outcome resulting from a local play of each said selected local gaming machine; and

generate a payout if said outcome meets predetermined criteria.

53. (Previously Presented) The remote computer of claim 52 wherein said selected gaming

machine comprises a slot machine and wherein said outcome includes a reel position.

54. (Previously Presented) The remote computer of claim 52 wherein said operation of

receiving information includes receiving information selecting at least two of said plurality of

local gaming machines for remote play.

55. (Previously Presented) The remote computer of claim 52 wherein said operation of

receiving information includes receiving a gaming machine identifier.

56. (Previously Presented) The remote computer of claim 52 wherein said operation of

receiving information includes receiving a gaming machine type.

57. (Previously Presented) The remote computer of claim 52 wherein said operation of

receiving information includes receiving player preferences.

58. (Previously Presented) The remote computer of claim 52 wherein said selected gaming

machine comprises a video poker machine including a display for displaying a poker hand.

59. (Previously Presented) The remote computer of claim 52 wherein said outcome

comprises data identifying the value of said payout; and further comprising the operation of

using said payout data to simulate a display of said outcome at said remote location.

60. (Previously Presented) The remote computer of claim 52 wherein said outcome

comprises information identifying a reel position of said selected gaming machine; and further

comprising the operation of using said outcome data to display said reel position at said remote

location.

61. (Previously Presented) The remote computer of claim 52 further including the operations

of: receiving a player identifier; and transmitting said player identifier for identification of said

player.

7

62. (Previously Presented) A remote computer located outside a gaming establishment, said gaming establishment having a plurality of gaming machines linked by a gaming server, said remote computer connected to a gaming site through a global computing network served by said gaming server comprising:

- means for receiving information identifying a plurality of local gaming machines each engaged in play within said gaming establishment;
- means for transmitting data from said remote computer for selecting at least one of said plurality of local gaming machines for information transfer;
- means for receiving a text or graphical outcome resulting from a play of said selected local gaming machines; and
- means for generating a payout if said outcome meets predetermined criteria.

REMARKS

Claims 37-62 were pending in this application. Claims 1-21, 35 and 36 were previously cancelled. Claims 22-34 were previously withdrawn. Claims 39-62 were previously added.

Claims 37 and 38 are currently amended in order to clarify that the game of chance is selected from a plurality of gaming machines residing at the gaming establishment. Support for the amendment may be found throughout the specification in general and at least on page 8, line 23 to page 9, line 2. No new matter was added.

Claim Rejections Under 35 U.S.C. § 103(a)

Claims 37-62 were rejected under 35 U.S.C. § 103(a) as being unpatentable over U.S. Patent No. 6,001,016 to Walker ("Walker") in view of U.S. Patent Nos. 6,409,602 to Wiltshire ("Wiltshire") and 6,183,366 to Goldberg ("Goldberg"). Claims 37 and 38 were further rejected under 35 U.S.C. § 103(a) as being unpatentable over U.S. Patent No. 6,012,984 to Roseman ("Roseman") in view of Goldberg. In each case, the Examiner states that a primary reference (Walker and Roseman) fails to disclose a communication link between the remote terminal and a gaming site, but that a secondary reference (Goldberg) teaches the communication link, and it would have been obvious to modify the primary references to include this aspect of the invention. The Applicant respectfully traverses these rejections on the basis that, even if there is motivation to combine (which there is not), significant claim features and limitations are still missing from the proposed combinations.

The Applicant's invention, as recited in independent claims 37-39, 52, and 62, is directed to a remote gaming method, and a computer therefor, where players at gaming terminals located outside a gaming establishment may play gaming machines located inside the gaming establishment. The invention allows players to play a real gaming machine (i.e., not a virtual gaming machine) without having to be present at the gaming establishment. Prior to the Applicant's invention, players had to actually travel to the gaming establishment in order to play a real gaming machine. As one might imagine, there are tremendous advantages to being able to play a real gaming machine from one's home, including savings in time, costs, and the overall convenience and comfort factor.

9

The Examiner contends that the Applicant's claimed invention is obvious. This, despite the fact that in the more than 10 years the Internet has been widely available, no one came up with the Applicant's invention. The closest thing that the Examiner has found so far is the remote gaming system of Walker. However, the Walker inventors also failed to come up with the claimed invention, even though the technological capability surely existed at the time Walker was filed. As explained in the previous response, Walker's "hopper" and "map" would seem to require that players actually be at the gaming establishment. Nowhere does Walker teach or suggest otherwise. Therefore, contrary to the Examiner's contention, Applicant respectfully submits that the claimed invention is anything but obvious.

In any case, combining Walker, Goldberg, and Wiltshire does not produce the claimed invention (the Roseman-Goldberg combination is addressed later herein). All of the independent claims (claims 37-39, 52, and 62) recite **two** intermediate nodes – a gaming server and a gaming site – between the gaming machine and the remote gaming terminal. The gaming machine generates outcome data (e.g., reel position, win/lose indicator, amount won or lost, etc.) and passes the data through the **two** intermediate nodes to the gaming terminal. The relevant portions of the claims are reproduced below for the Examiner's convenience. Note that claim 62 is written in means-plus-function form and must be construed under 35 U.S.C. § 112, ¶ 6, to cover the corresponding structures disclosed in the specification, including the gaming server and the gaming site.

- Claim 37: "...receiving randomly-generated text or graphical outcome data at said remote terminal for said selected game, said outcome data being generated by the gaming machine at said gaming establishment and relayed to said gaming site through a gaming server connected to said gaming site."
- Claim 38: "...transmitting said outcome data from said gaming server to said gaming site for display to said player on said remote terminal in text or graphical form."
- Claim 39: "...said gaming site in communication with a gaming server for collecting outcome data from gaming machines located inside the gaming establishment..."
- Claim 52 (preamble): "...said remote computer connected to a gaming site through a global computing network served by said gaming server..."

Claim 62: "...means for receiving a text or graphical outcome resulting from a play of said selected local gaming machines..."

Neither Walker, Goldberg, nor Wiltshire teaches the concept of using two intermediate nodes. On the contrary, Walker uses only one intermediate node, namely, a slot network server. (See, e.g., Walker, FIG. 1). Likewise, Goldberg also uses only one intermediate node, namely, a gaming site. As for Wiltshire, this reference does not appear to contain any intermediate nodes. (See, e.g., Wiltshire, FIG. 1D). Therefore, modifying Walker (a single-node system) with the teachings of Goldberg (another single-node system) and Wiltshire (a zero-node system) would produce a system that still has at most only one intermediate node.

The Examiner proposes to simply throw a couple of single-node systems together and thereby produce the two-node system of the claimed invention. However, when patentability turns on the question of obviousness, the mere fact that a device in a cited reference could have been modified to yield a device within the claimed invention does not make the modification obvious unless the prior art suggested the desirability of the modification. *In re Gordon*, 221 USPQ 1125, 1127 (Fed. Cir. 1984). The Examiner can satisfy the burden of showing the obviousness of the modification "only by showing some objective teaching in the prior art or that knowledge generally available to one of ordinary skill in the art would lead that individual to combine the relevant teachings of the references." *In re Fritch*, 23 USPQ2d 1780, 1783 (Fed. Cir. 1992).

In the present case, there is no motivation to add the Goldberg gaming site to the Walker system, at least not as a separate node. None of the references provide any reason or suggestion for keeping the gaming site separate from the slot network server. Moreover, the trend in high-technology has been steadily moving toward integration, not segregation. This is clearly seen from Goldberg itself in that the gaming site has a game controller incorporated in it, not as a separate node. (See Goldberg, FIG. 3). The numerous benefits of such integration are well-documented, including higher cost savings, better resource management, and a simpler, more streamlined approach overall. Therefore, if a person of ordinary skill in the art were to add the Goldberg gaming site to the Walker system, he or she would do so by combining the two nodes into one. Given the wholesale changes that would have to be made either way, there is little or no benefit to be gained by keeping them separate.

As for Roseman, this reference (like Wiltshire) also uses zero intermediate nodes. Therefore, the combination of Roseman and Goldberg would again not produce the two-node system of the claimed invention. And in any case, the only potential benefit to adding the Goldberg gaming site is to make Roseman's gaming machine/server accessible via html pages. However, Roseman's gaming machine/server is already accessible via html pages (see, e.g., col. 5, lines 12-45) and would derive little or no benefit from the addition of the Goldberg gaming site. Indeed, the Examiner's proposed combination might negate the advantages of having a single, integrated gaming machine/server generate the html pages in the first place, including the advantage of reducing the total number of machines/servers needed. Therefore, the Applicant respectfully submits no person of ordinary skill in the art would follow the course outlined by the Examiner.

Nevertheless, in order to expedite allowance of this application, claims 37 and 38 have been amended to clarify that the game of chance is selected from a plurality of gaming machines residing at the gaming establishment. Both Roseman and Goldberg teach a single gaming machine, i.e., a game server in Roseman and a game controller in Goldberg. Therefore, even if there is motivation to combine, the combination of Roseman and Goldberg would not produce the invention as now claimed in amended claims 37 and 38.

Accordingly, for at least the reasons stated above, withdrawal of the rejections against independent claims 37-39, 52, and 62 under 35 U.S.C. § 103(a) is respectfully requested.

As for claims 40-51 and 53-61, although they may recite independently allowable subject matter, these claims depend from independent claims 37-39, 52, and 62, and are therefore allowable for at least the reasons stated above.

CONCLUSION

In view of the above, the Applicant believes this response to be in compliance and each of the presently pending claims in this application is believed to be in immediate condition for allowance. Accordingly, the Examiner is respectfully requested to pass this application to issue.

Dated: January 18, 2005

Respectfully submitted,

Daniel G. Nguyen

Registration No.: 42,933

JENKENS & GILCHRIST, A PROFESSIONAL

CORPORATION

225 W. Washington, Ste. 2600 Chicago, Illinois 60606-3418

(713) 951-3354

(713) 951-3314 Facsimile

Attorneys For Applicant

	<u> </u>								- 🗐	dication (× Do	cket Numb	ier ·
PATENT APPLICATION FEE DETERMINATION RECORD 19/688,											_		
ľ	CLAIMS AS FILED - PART I (Column 1) (Column 2)								MALLEN TYPE [OR_	SMALL E	
h	TOTAL CLAIMS .								RATE	FEE		RATE	FEE
	FOF	•		NAMBER F	LED	NUMBI	EREXTRA		BASIC FEE	370.00	OR	asic fee	740.00
	TOT	AL CHARGEAS	LE CLAIMS	39 min.	ıs 20°	-			X\$ 9•	·-	OR	X\$18=	
		EPENDENT CL			us 3 =	<u> </u>			X42=		OR	X84=	
		TIPLE DEPENC					U_]	+140-	٨	ОЯ	+280=	
1	• H 1	the difference i	in coluren 1 è	iless than zer	ro, enle	y TOT in 0	olumn 2		TOTAL	pa	OR	TOTAL	pa
		LALAIS CL		AMENDED			(Column 3	9	SMALL	r Entity	OR	OTHER SMALL	
	ENTA	10/04	COLUMN 1) COMMS REMAINING AFTER		아이 NU PREV	HTTO 2) FESTING MISER MOUSLY O FOR	PRESENT EXTRA	ו	RATE	ADDI- TIONAL FEE		RATE	ADDI- TIONAL FEE
	ME	Total	· 39	Minus	3	9		1	X\$ 9•		OR	X\$18=	
	MENDM	Independent	. 8	Minus :	***	8	• -]	X42=		OR	···X84=-	
	V	FIRST PRESE	NTATION OF	MULTIPLE DEP	ENDE	TOAM	U_	٤	+140=		OR	+280=	
			•			•			ADDIT. FEE		OR	ADOIT, FEE	
			(Column 1			umn 2)	(Column 3	3)			,		ADDI-
	118		CLAIMS REMAINING AFTER AMENDMEN		PRE	HEST HESER VIOUSLY ID FOR	PRESENT		RATE	ADDI- TIONAL FEE		RATE	TIONAL
	Z	Total	. 139	Minus		39	-/		X\$ 9=		OR	X\$18=	<u> </u>
	AMENDMENT	Independent	. 8	Mous	•••	8	<u> </u>	4.	X42=		OR	X84-	<u> </u>
	ľ	FIRST PRESE	NTATION OF	MULTIPLE DE	PENDE	NT CLAIN		لــ	+140=		OR		
					•		1 '		TOTAL ADDIT. FEI		OR	ADDIT. FE	
		1-21-05	(Column 1)	(Ço	turno 2)	(Column	<u>3)</u>			-		1 100:
	5		QUAIMS REMADUM AFTER		HO NO PRE	CHEST LIMBER EVIOUSLY ND FOR	PRESENT		RATE	ADDI- TIONAL FEE		RATE	ADDI TIONA FEE
	REK	Total	• 38	Mirus	"	39	1- /		X\$ 9=		OF	X\$18-	
	SHEND	Independent	. 8	Mirus	E	ව්	•/_		X42-			X84.	
		FIRST PRES	ENTATION OF	MULTIPLE DE	PEND	ENTON	м П		+140-	1	Of	+280-	
		d the entry in col or the Trighest M	umn 1 le less in	in the only in the	Line 2, 1	mily T' in CE is least	ogivnn 3. han 20. arder	.5 0.	ADDIT. FE	£	<u> </u>	TOT. 44	
	1:	o the Yeghest M The Yeghest M The Yeghest M	umber Province lymber Province lymber Provinces	y Paid For Old Ti Paid For (Total	es sea or Indep	CE & Year ICOGOTO &	tion 3, with the	mba	found in the	eppropriate	bax in	column 1.	
	1								Patient and Ma	turne Oto	us.	SEAN THEM	OF COMME



United States Patent and Trademark Office

UNITED STATES DEPARTMENT OF COMMERCE United States Patent and Trademark Office Address: COMMISSIONER FOR PATENTS PO. Box 1450 Alexandria, Virginia 22313-1450 www.uspto.gov

APPLICATION NO.	FILING DATE	FIRST NAMED INVENTOR	ATTORNEY DOCKET NO.	CONFIRMATION NO.	
09/688,501	10/16/2000	Shridhar P. Joshi	47079-00077	3225	
30223 7	590 04/20/2005		EXAM	INER	
JENKENS &	GILCHRIST, P.C.		RADA,	RADA, ALEX P	
225 WEST WA	ASHINGTON			0.000.000	
SUITE 2600			ART UNIT	PAPER NUMBER	
CHICAGO, IL	60606		3714		
· ·					

DATE MAILED: 04/20/2005

Please find below and/or attached an Office communication concerning this application or proceeding.

PTO-90C (Rev. 10/03)

			50				
	Application No.	Applicant(s)					
	09/688,501	JOSHI, SHRIDHA	AR P.				
Office Action Summary	Examiner	Art Unit					
	Alex P. Rada	3714					
The MAILING DATE of this communication Period for Reply	n appears on the cover sheet w	vith the correspondence ad	Idress				
A SHORTENED STATUTORY PERIOD FOR R THE MAILING DATE OF THIS COMMUNICAT! - Extensions of time may be available under the provisions of 37 C after SIX (6) MONTHS from the mailing date of this communicati - If the period for reply specified above is less than thirty (30) days - If NO period for reply is specified above, the maximum statutory - Failure to reply within the set or extended period for reply will, by Any reply received by the Office later than three months after the earned patent term adjustment. See 37 CFR 1.704(b).	ION. FR 1.136(a). In no event, however, may a on. , a reply within the statutory minimum of the period will apply and will expire SIX (6) MC statute, cause the application to become A	a reply be timely filed hirty (30) days will be considered timel NNTHS from the mailing date of this c ABANDONED (35 U.S.C. § 133).					
Status							
1) Responsive to communication(s) filed on	<u>21 January 2005</u> .						
2a) ☐ This action is FINAL . 2b) ⊠	This action is non-final.						
3) Since this application is in condition for al	•	· · · · · · · · · · · · · · · · · · ·	e merits is				
closed in accordance with the practice un	der <i>Ex parte Quayle</i> , 1935 C.	D. 11, 453 O.G. 213.					
Disposition of Claims							
4) Claim(s) <u>22-34 and 37-62</u> is/are pending	in the application.		:				
4a) Of the above claim(s) 22-34 is/are with	hdrawn from consideration.						
5) Claim(s) is/are allowed.							
6)⊠ Claim(s) <u>37-62</u> is/are rejected.							
7) Claim(s) is/are objected to.							
8) Claim(s) are subject to restriction a	and/or election requirement.						
Application Papers							
9)☐ The specification is objected to by the Exa	ıminer.						
10) The drawing(s) filed on is/are: a) □] accepted or b) ☐ objected to	by the Examiner.					
Applicant may not request that any objection t	o the drawing(s) be held in abeya	ance. See 37 CFR 1.85(a).					
Replacement drawing sheet(s) including the c	orrection is required if the drawin	g(s) is objected to. See 37 CF	FR 1.121(d).				
11)☐ The oath or declaration is objected to by t	he Examiner. Note the attache	ed Office Action or form P1	ΓΟ-152.				
Priority under 35 U.S.C. § 119							
12) Acknowledgment is made of a claim for foreign priority under 35 U.S.C. § 119(a)-(d) or (f). a) All b) Some * c) None of: 1. Certified copies of the priority documents have been received. 2. Certified copies of the priority documents have been received in Application No.							
3. Copies of the certified copies of the	priority documents have bee	n received in this National	Stage				
application from the International B	ureau (PCT Rule 17.2(a)).		-				
* See the attached detailed Office action for	a list of the certified copies no	t received.					
Attachment(s)							
1) Notice of References Cited (PTO-892)	4) Interview	Summary (PTO-413)					
2) Notice of Draftsperson's Patent Drawing Review (PTO-94	8) Paper No	(s)/Mail Date	2.450)				
 Information Disclosure Statement(s) (PTO-1449 or PTO/S Paper No(s)/Mail Date 	:B/08) 5)	Informal Patent Application (PTC	J-10 <i>2)</i>				

U.S. Patent and Trademark Office PTOL-326 (Rev. 1-04)

Office Action Summary

Part of Paper No./Mail Date 20050412

DETAILED ACTION

Response to Amendment

In response to the amendment filed January 21, 2005 in which the applicant withdraws claims 22-34, previously canceled claims 1-21 and 35-36, amends claims 37-38, and claims 37-62 are pending in this office action.

Claim Rejections - 35 USC § 103

- 1. The following is a quotation of 35 U.S.C. 103(a) which forms the basis for all obviousness rejections set forth in this Office action:
 - (a) A patent may not be obtained though the invention is not identically disclosed or described as set forth in section 102 of this title, if the differences between the subject matter sought to be patented and the prior art are such that the subject matter as a whole would have been obvious at the time the invention was made to a person having ordinary skill in the art to which said subject matter pertains. Patentability shall not be negatived by the manner in which the invention was made.
- 2. Claims 37-38 are rejected under 35 U.S.C. 103(a) as being unpatentable over Wiltshire et al. (US 6,409,602) in view of Paravia et al. (US 6,508,710).
- 3. Wiltshire et al discloses the following:

Accessing via a remote terminal (client/terminal), a gaming site (310 of figure 3) on a global computer network (column 8, lines 15-34) connected to the remote terminal (client/terminal), selecting a game of chance from a plurality of gaming machine located at a gaming establishment for remote play (figures 4b-9D), the remote terminal being located outside the gaming establishment, placing a wager for playing the selected game and receiving randomly-generated text or graphical outcome data at the remote terminal for the selected game the outcome data being generated by one of the plurality of gaming machines at the gaming

Application/Control Number: 09/688,501 Page 3

Art Unit: 3714

establishment and relayed to the gaming site through a gaming server connected to the gaming site, in which the examiner interprets the server/host containing the different programs and data of the different chance game to be a functional equivalent to placing a wager for playing the selected game and receiving randomly-generated text or graphical outcome data at the remote terminal for the selected game the outcome data being generated by one of the plurality of gaming machines at the gaming establishment and relayed to the gaming site through a gaming server connected to the gaming site (column 7, lines 7-56 and figures 2-3) as recited in claims 37-38.

Wiltshire et al does expressly disclose the following:

Providing via the remote terminal, personal identification information to the gaming site as recited in claims 37-38.

Paravia et al teaches the following:

Providing via the remote terminal, personal identification information to the gaming site (column 6, lines 49-55 and item 142 of figure 2) as recited in claims 37-38. By having providing personal identification information to the gaming site, one of ordinary skill in the art would provide a verification and permission to game players that are permitted to play.

Therefore, it would have been obvious to one of ordinary skill in the art at the time of the invention was made to modify Wiltshire et al to include personal identification information to the gaming site as taught Paravia et al to provide a verification and permission to game players that are permitted to play.

Art Unit: 3714

Page 4

- 4. Claims 39-62 are rejected under 35 U.S.C. 103(a) as being unpatentable over Wiltshire et al. (US 6,409,602) in view of Walker et al. (US 6,001,016).
- 5. Wiltshire et al discloses the following:

Establishing a communication link between the remote terminal (client/terminal) and a gaming site (310 of figure 3) on a global computer network (column 8, lines 15-34), the gaming site in communication with a gaming server (server/host), selecting a gaming machine (figures 4B-9D) at the gaming establishment using the remote terminal, making a wager to play the selected gaming machine, receiving outcome data, including game outcome at the remote terminal resulting from a play of the gaming machine (figures 4B-9D), and generating a payout if the game outcome meets predetermined criteria (figure 4B, column 7, lines 7-56, and column 8, lines 15-34) as recited in claim 39.

The game outcome resulting from the server initiating game play on the selected gaming machine (column 8, lines 42-65) as recited in claim 50.

The remote computer having a microprocessor, memory connected to the microprocessor and including instruction s for controlling the microprocessor, and the microprocessor being operative with the instructions in the memory to receive information identifying a plurality of local gaming machine located within the gaming establishment from a gaming server, receive a text or graphical outcome resulting from a local play of each of the selected gaming machines and generate payout if the outcome meets predetermined criteria (figures 4B-9D, column 6, line 44 – column 7, line 6, column 7, lines 7-56, and column 8, lines 15-34) as recited in claim 52.

The gaming server having means for receiving information identifying a plurality of gaming machines (figures 4B-9D) each engaged in play within the gaming establishment, means for receiving a text or graphical outcome resulting from a ply of the selected gaming machines and means for generating a payout if the outcome meets predetermined criteria (figures 4B-9D, column 6, line 44 – column 7, line 6, column 7, lines 7-56, and column 8, lines 15-34) as recited in claim 62.

Wiltshire et al does not expressly disclose the following:

The gaming server collecting outcome data from the gamine machines located inside the gaming establishment as recited in claims 39, 52 and 62.

The outcome data having information identifying the value of the payout and simulate a display of the game outcome at the remote location as recited in claims 40 and 59.

The outcome data to simulate a display of the game outcome on the remote terminal as recited in claim 41.

The selected gaming machine is a slot machine wherein the outcome data includes reel position as recited in claims 42, 48, 53, and 60.

The selected gaming machine is a video poker machine including a display for displaying a poker hand as recited in claims 43 and 58.

The receiving outcome data includes receiving outcome data from a plurality of gaming machine form remote play as recited in claim 44.

The outcome data includes a gaming machine identifier and gaming machine type as recited in claim 45-46 and 55-56.

Art Unit: 3714

Page 6

The outcome data including receiving player preferences as recited in claims 47 and 57.

A player identifier and transmitting the player identifier for identification of the player as recited in claims 49 and 61.

Walker et al teaches the following:

The gaming server collecting outcome data from the gaming machines located inside the gaming establishment (figure 1) as recited in claims 39, 52 and 62.

The outcome data having information identifying the value of the payout and simulate a display of the game outcome at the remote location (column 5, lines 33-37) as recited in claims 40 and 59.

The outcome data to simulate a display of the game outcome on the remote terminal (column 5, lines 33-37) as recited in claim 41.

The selected gaming machine is a slot machine wherein the outcome data includes reel position (column 5, lines 33-37) as recited in claims 42, 48, 53-54, and 60.

The selected gaming machine is a video poker machine including a display for displaying a poker hand (column 5, lines 33-37) as recited in claims 43 and 58.

The receiving outcome data includes receiving outcome data from a plurality of gaming machine form remote play (column 6, lines 45-56) as recited in claim 44.

Art Unit: 3714

The outcome data includes a gaming machine identifier and gaming machine type (figure 5 and column 6, lines 31-44) as recited in claim 45-46 and 55-56.

The outcome data including receiving player preferences (column 6, lines 8-30) as recited in claims 47 and 57.

A player identifier and transmitting the player identifier for identification of the player (column 6, lines 8-30) as recited in claims 49 and 61.

The outcome results from the manual game play on the selected gaming machine (summary) as recited in claim 51. By transmitting data from the gaming machine located in the gaming establishment, one of ordinary skill in the art would provide a system that does not require human intervention and live video transmission of the game being played.

Therefore, it would have been obvious to one of ordinary skill in the art at the time of the invention was made to modify Wiltshire et al to include the gaming server collecting outcome data from the gamine machines located inside the gaming establishment, the outcome data having information identifying the value of the payout and simulate a display of the game outcome at the remote location, the outcome data to simulate a display of the game outcome on the remote terminal, the selected gaming machine is a slot machine wherein the outcome data includes reel position, the selected gaming machine is a video poker machine including a display for displaying a poker hand, the receiving outcome data includes receiving outcome data from a plurality of gaming machine form remote play, the outcome data includes a gaming machine identifier and gaming

machine type, the outcome data including receiving player preferences, and a player identifier and transmitting the player identifier for identification of the player as taught by Walker et al to provide a system that does not require human intervention and live video transmission of the game being played.

Response to Arguments

6. Applicant's arguments with respect to claims 37-62 have been considered but are moot in view of the new ground(s) of rejection.

Conclusion

Any inquiry concerning this communication or earlier communications from the examiner should be directed to Alex P. Rada whose telephone number is 571-272-4452. The examiner can normally be reached on Monday - Friday, 08:00-16:00.

If attempts to reach the examiner by telephone are unsuccessful, the examiner's acting supervisor, Jessica Harrison can be reached on 571-272-4449. The fax phone number for the organization where this application or proceeding is assigned is 703-872-9306.

AIL APR

> JESSICA HAHRISON PRIMARY EXAMINER

Application/Control No. Applicant(s)/Patent Under Reexamination 09/688,501 JOSHI, SHRIDHAR P. Notice of References Cited Examiner Art Unit Page 1 of 1 Alex P. Rada 3714 **U.S. PATENT DOCUMENTS Document Number** Date Name Classification Country Code-Number-Kind Code MM-YYYY 06-2002 US-6,409,602 Wiltshire et al. 463/42 Α Paravia et al. US-6,508,710 01-2003 463/42 В US-6,001,016 12-1999 Walker et al. 463/42 С D US-US-Ε US-F US-US-Н US-1 US-J US-Κ US-US-М FOREIGN PATENT DOCUMENTS Document Number Date Country Name Classification Country Code-Number-Kind Code MM-YYYY Ν 0 Ρ Q R s T **NON-PATENT DOCUMENTS** Include as applicable: Author, Title Date, Publisher, Edition or Volume, Pertinent Pages)

"A copy of this reference is not being furnished with this Office action. (See MPEP § 707.05(a).) Dates in MM-YYYY format are publication dates. Classifications may be US or foreign.

U.S. Patent and Trademark Office PTO-892 (Rev. 01-2001)

Notice of References Cited

Part of Paper No. 20050412

Index of Claim	s	Application No.		Applicant(s)		
1 / 1 1 1 1 1 1 1 1 1 1 1 1 1 1 1 1 1 1		09/688,501		JOSHI, SHRIDHAR P.		
		Examiner		Art Unit		
		Alex P. Rada		3714		
[
√ Rejected -	(Through numer Cancelled	ral) _N Non-Elected	d A	Appeal		
	Cancelled					
= Allowed	Restricted	I Interference	e 0	Objected		
Claim Date	Ctaim	Date	Claim	Date		
					П	
Final Original 4/13/05	Final Original 4/13/05		Original			
m Q 4	Q 4		ō			
1	51 √		101			
2	52 √ 53 √	 	102		\square	
3 4	53 √ 54 √		103		+	
5	55 √		105			
6	56 √		106			
7 8	57 √	 	107		+	
9	59 √		109		+	
10	60 √		110			
11 12	61 √		111		+-	
13	63		113		+-	
14	64		114			
15	65	 	115		\square	
17	67	 	117		+	
18	68		118			
19	69		119			
20 21	70	 	120 121		+	
22 N	72		122		+1	
23 N	73		123			
24 N 25 N	74 75		124 125			
26 N	76		126		+1	
27 N	77		127			
28 N 29 N	78 79	┤┤┤┤┤ ┤┤	128 129		+-	
30 N	80	╎╎╎ ┼┼┼┼┤┞╸	130		+	
31 N	81		131			
32 N	82 83	┾┼┼┼┼┼┼┼	132	 	+	
33 N 34 N	84	┼┤┼╎╏ ┼┼┤	133 134		+-	
35	85		135			
36	86		136		4-1	
37 🗸	87	╂┼┼┼┼┼┼┼	137		+-	
39 1	89		139		+-1	
40 1	90		140			
41 1	91 92	┞┤┼╏╏ ┼┼┼┤┡	141	 	+	
43 /	93	 	143		+	
44 🗸	94		144			
45 1	95		145		+-	
46 V 47 V	96		146 147		+-	
	1 1 1 1 1 1 1	1 1 1 1 1 1 1 1 1			1 1	
48 🗸	97 98		148			
48 V 49 V 50 V			148 149 150			

U.S. Patent and Trademark Office

Part of Paper No. 20050412

Search Notes							
		I					

Application No.	Applicant(s)	
09/688,501	JOSHI, SHRIDHAR P.	
Examiner	Art Unit	
Alex P. Rada	3714	

SEARCHED							
Class	Subclass	Date	Examiner				
463	16-25 29	6/24/2004	APR				
	40-42						
Search	Updated	4/13/2005	APR				

INTERFERENCE SEARCHED								
Class	Subclass	Date	Examiner					
	,							
	_							
			1					

SEARCH I	NOTES CH STRATEGY	()
	DATE	EXMR
		
		-
		ļ

U.S. Patent and Trademark Office

Part of Paper No. 20050412

CD 3114

JUL 2'5 2005

Application No. Os/688501	AMEN	DMENT 7	ΓRANSMI	TTAL LE	TTER		ocket No. -00077USPT		
Applicant(s): Shridhar P. Joshi Invention: METHOD OF TRANSFERRING GAMING DATA ON A GLOBAL COMPUTER NETWORK TO THE COMMISSIONER FOR PATENTS Transmitted herewith is an amendment in the above-identified application. The fee has been calculated and is transmitted as shown below. CLAIMS AS AMENDED Claims		Application No. Filing Date Examiner Art Unit							
Invention: METHOD OF TRANSFERRING GAMING DATA ON A GLOBAL COMPUTER NETWORK TO THE COMMISSIONER FOR PATENTS Transmitted herewith is an amendment in the above-identified application. The fee has been calculated and is transmitted as shown below. CLAIMS AS AMENDED Claims Remaining After Provious Extra Claims Number Number Paid Present Number Present Rate Present Present Rate Present Present Rate Present Present Present Rate Present Present Present Rate Present Pre			October 1	6, 2000	A. P. Raua		37 14		
TO THE COMMISSIONER FOR PATENTS Transmitted herewith is an amendment in the above-identified application. The fee has been calculated and is transmitted as shown below. CLAIMS AS AMENDED Remaining After Amendment Paid Previously Present Rate	Applicant(s): Shri	dhar P. Joshi					-		
Transmitted herewith is an amendment in the above-identified application. The fee has been calculated and is transmitted as shown below. CLAIMS AS AMENDED	Invention: METHO	DD OF TRANS	FERRING GA	MING DATA	ON A GLOBAL CO	MPUTER	NETWORK		
The fee has been calculated and is transmitted as shown below. CLAIMS AS AMENDED		-							
CLAIMS AS AMENDED Claims Romaining After Number Extra Claims Previously Extra Claims Present Rate									
Claims Remaining After Number Paid Number Patrolusians Rate Patrolusians Patrolusi	The lee has been	Calculated and				···			
Total Claims 26 - 36 = 0 x 0 Independent 5 - 8 = 0 x 0 Multiple Dependent 5 - 8 = 0 x 0 Multiple Dependent Claims (check if applicable) Other fee (please specify): TOTAL ADDITIONAL FEE FOR THIS AMENDMENT: 0.00 X Large Entity Small Entity X No additional fee is required for this amendment. Please charge Deposit Account No. in the amount of \$ Aduplicate copy of this sheet is enclosed. A check in the amount of \$ to cover the filing fee is enclosed. Payment by credit card. Form PTO-2038 is attached. X The Director is hereby authorized to charge and credit Deposit Account No. 10-0447 as described below. A duplicate copy of this sheet is enclosed. X Credit any overpayment. X Charge any additional filing or application processing fees required under 37 CFR 1.16 and 1.17. Daniel G. Nguyen Attorney Reg. No.: 42,933 JENKENS & GILCHRIST, A PROFESSIONAL CORPORATION 255 W. Washington, Ste. 2600 Chicago, Illinois 60606-3418 (312) 425-8513		Remaining After	Highest Number Previously	Number Extra Claims					
Multiple Dependent Claims (check if applicable) Other fee (please specify): TOTAL ADDITIONAL FEE FOR THIS AMENDMENT: \[\text{No additional fee} is required for this amendment. \] Please charge Deposit Account No in the amount of \$ A duplicate copy of this sheet is enclosed. \[\text{A check in the amount of \$ to cover the filing fee is enclosed. } \] Payment by credit card. Form PTO-2038 is attached. \[\text{X} \] The Director is hereby authorized to charge and credit Deposit Account No 10-0447 as described below. A duplicate copy of this sheet is enclosed. \[\text{X} \] Credit any overpayment. \[\text{X} \] Charge any additional filing or application processing fees required under 37 CFR 1.16 and 1.17. \[\text{Daniel G. Nguyen} \] Janiel G. Nguyen Attorney Reg. No.: 42,933 JENKENS & GILCHRIST, A PROFESSIONAL CORPORATION 225 W. Washington, Ste. 2600 Chicago, Illinois 60606-3418 (312) 425-8513 I hereby certify that this correspondence is being deposited with the U.S. Postal Service with sufficient postage as First Class Mail, in an envelope addressed to: MS Amendment, Commissioner for Patents, P.O. Box 1450, Alexandria, VA 22313-1450, on the date shown below. \[\text{Account} \tex	Total Claims						0		
Other fee (please specify): TOTAL ADDITIONAL FEE FOR THIS AMENDMENT: \[\ \ \ \ \ \ \ \ \ \ \ \ \ \ \ \ \ \ \		5	- 8 =	0	×		0		
TOTAL ADDITIONAL FEE FOR THIS AMENDMENT: Large Entity	Multiple Depend	ent Claims (ch	eck if applicabl	e)					
X Large Entity	Other fee (pleas	e specify):							
No additional fee is required for this amendment. Please charge Deposit Account No	TOTAL ADDIT	ONAL FEE FO	OR THIS AME	NDMENT:			0.00		
Please charge Deposit Account No in the amount of \$ A duplicate copy of this sheet is enclosed. A check in the amount of \$ to cover the filing fee is enclosed. Payment by credit card. Form PTO-2038 is attached. X The Director is hereby authorized to charge and credit Deposit Account No 10-0447 as described below. A duplicate copy of this sheet is enclosed. X Credit any overpayment. X Charge any additional filing or application processing fees required under 37 CFR 1.16 and 1.17. Dated: July 20, 2005 Daniel G. Nguyen Attorney Reg. No.: 42,933 JENKENS & GILCHRIST, A PROFESSIONAL CORPORATION 225 W. Washington, Ste. 2600 Chicago, Illinois 60606-3418 (312) 425-8513 I hereby certify that this correspondence is being deposited with the U.S. Postal Service with sufficient postage as First Class Mail, in an envelope addressed to: MS Amendment, Commissioner for Patents, P.O. Box 1450, Alexandria, VA 22313-1450, on the date shown below.	x Large Entity				Small Entity				
A duplicate copy of this sheet is enclosed. A check in the amount of \$ to cover the filing fee is enclosed. Payment by credit card. Form PTO-2038 is attached. X The Director is hereby authorized to charge and credit Deposit Account No 10-0447 as described below. A duplicate copy of this sheet is enclosed. X Credit any overpayment. X Charge any additional filing or application processing fees required under 37 CFR 1.16 and 1.17. Daniel G. Nguyen Attorney Reg. No.: 42,933 JENKENS & GILCHRIST, A PROFESSIONAL CORPORATION 225 W. Washington, Ste. 2600 Chicago, Illinois 60606-3418 (312) 425-8513 I hereby certify that this correspondence is being deposited with the U.S. Postal Service with sufficient postage as First Class Mail, in an envelope addressed to: MS Amendment, Commissioner for Patents, P.O. Box 1450, Alexandria, VA 22313-1450, on the date shown below.	x No additiona	I fee is require	d for this ame	ndment.					
Payment by credit card. Form PTO-2038 is attached. X The Director is hereby authorized to charge and credit Deposit Account No. 10-0447 as described below. A duplicate copy of this sheet is enclosed. X Credit any overpayment. X Charge any additional filing or application processing fees required under 37 CFR 1.16 and 1.17. Dated: July 20, 2005 Daniel G. Nguyen Attorney Reg. No.: 42,933 JENKENS & GILCHRIST, A PROFESSIONAL CORPORATION 225 W. Washington, Ste. 2600 Chicago, Illinois 60606-3418 (312) 425-8513 I hereby certify that this correspondence is being deposited with the U.S. Postal Service with sufficient postage as First Class Mail, in an envelope addressed to: MS Amendment, Commissioner for Patents, P.O. Box 1450, Alexandria, VA 22313-1450, on the date shown below.					n the amount of \$ _		·		
The Director is hereby authorized to charge and credit Deposit Account No. 10-0447 as described below. A duplicate copy of this sheet is enclosed. X Credit any overpayment. X Charge any additional filing or application processing fees required under 37 CFR 1.16 and 1.17. Dated: July 20, 2005 Daniel G. Nguyen Attorney Reg. No.: 42,933 JENKENS & GILCHRIST, A PROFESSIONAL CORPORATION 225 W. Washington, Ste. 2600 Chicago, Illinois 60606-3418 (312) 425-8513 I hereby certify that this correspondence is being deposited with the U.S. Postal Service with sufficient postage as First Class Mail, in an envelope addressed to: MS Amendment, Commissioner for Patents, P.O. Box 1450, Alexandria, VA 22313-1450, on the date shown below.	A check in th	ne amount of \$		to cover	the filing fee is enc	losed.			
as described below. A duplicate copy of this sheet is enclosed. X Credit any overpayment. X Charge any additional filing or application processing fees required under 37 CFR 1.16 and 1.17. Dated: July 20, 2005 Daniel G. Nguyen Attorney Reg. No.: 42,933 JENKENS & GILCHRIST, A PROFESSIONAL CORPORATION 225 W. Washington, Ste. 2600 Chicago, Illinois 60606-3418 (312) 425-8513 I hereby certify that this correspondence is being deposited with the U.S. Postal Service with sufficient postage as First Class Mail, in an envelope addressed to: MS Amendment, Commissioner for Patents, P.O. Box 1450, Alexandria, VA 22313-1450, on the date shown below.	Payment by	credit card. Fo	orm PTO-2038	is attached.					
Credit any overpayment. X Charge any additional filing or application processing fees required under 37 CFR 1.16 and 1.17. Dated: July 20, 2005 Daniel G. Nguyen Attorney Reg. No.: 42,933 JENKENS & GILCHRIST, A PROFESSIONAL CORPORATION 225 W. Washington, Ste. 2600 Chicago, Illinois 60606-3418 (312) 425-8513 I hereby certify that this correspondence is being deposited with the U.S. Postal Service with sufficient postage as First Class Mail, in an envelope addressed to: MS Amendment, Commissioner for Patents, P.O. Box 1450, Alexandria, VA 22313-1450, on the date shown below.						o. <u>10</u>	-0447		
Daniel G. Nguyen Attorney Reg. No.: 42,933 JENKENS & GILCHRIST, A PROFESSIONAL CORPORATION 225 W. Washington, Ste. 2600 Chicago, Illinois 60606-3418 (312) 425-8513 I hereby certify that this correspondence is being deposited with the U.S. Postal Service with sufficient postage as First Class Mail, in an envelope addressed to: MS Amendment, Commissioner for Patents, P.O. Box 1450, Alexandria, VA 22313-1450, on the date shown below.		·							
Dated: July 20, 2005 Daniel G. Nguyen Attorney Reg. No.: 42,933 JENKENS & GILCHRIST, A PROFESSIONAL CORPORATION 225 W. Washington, Ste. 2600 Chicago, Illinois 60606-3418 (312) 425-8513 I hereby certify that this correspondence is being deposited with the U.S. Postal Service with sufficient postage as First Class Mail, in an envelope addressed to: MS Amendment, Commissioner for Patents, P.O. Box 1450, Alexandria, VA 22313-1450, on the date shown below.	X Charge a	any additional fili	ing or application	on processing	fees required under 3	37 CFR 1.	16 and 1.17.		
Attorney Reg. No.: 42,933 JENKENS & GILCHRIST, A PROFESSIONAL CORPORATION 225 W. Washington, Ste. 2600 Chicago, Illinois 60606-3418 (312) 425-8513 I hereby certify that this correspondence is being deposited with the U.S. Postal Service with sufficient postage as First Class Mail, in an envelope addressed to: MS Amendment, Commissioner for Patents, P.O. Box 1450, Alexandria, VA 22313-1450, on the date shown below.	Dated: July 20, 2005								
225 W. Washington, Ste. 2600 Chicago, Illinois 60606-3418 (312) 425-8513 I hereby certify that this correspondence is being deposited with the U.S. Postal Service with sufficient postage as First Class Mail, in an envelope addressed to: MS Amendment, Commissioner for Patents, P.O. Box 1450, Alexandria, VA 22313-1450, on the date shown below.									
an envelope addressed to: MS Amendment, Commissioner for Patents, P.O. Box 1450, Alexandria, VA 22313-1450, on the date shown below.	225 W. Washington, Ste. 2600 Chicago, Illinois 60606-3418								
Change Struck at 14	I hereby certify that this correspondence is being deposited with the U.S. Postal Service with sufficient postage as First Class Mail, in an envelope addressed to: MS Amendment, Commissioner for Patents, P.O. Box 1450, Alexandria, VA 22313-1450, on the date								
Dated: July 20, 2005 Signature: Children (Gwen J. Landry-Will)	shown below. Dated: July 20, 2005	Signature	Guer Ka	ndy-Wi	(Gwen J. Landr	y-Witt)			

CHICAGO 312593v1 47079-00077



I hereby certify that this correspondence is being deposited with the U.S. Postal Service with sufficient postage as First Class Mail, in an envelope addressed to: MS Amendment, Commissioner for Patents, P.O. Box 1450, Alexandria, VA 22313-1450, on the date shown below.

Dated: July 20, 2005

Signature (Gwendolyn Landry-Witt)

Docket No.: 47079-00077USPT (PATENT)

In re Patent Application of:

Shridhar P. Joshi

Confirmation No: 3225

Application No.: 09/688501

Art Unit: 3714

Filed: October 16, 2000

Examiner: Alex P. Rada

For: METHOD OF TRANSFERRING GAMING

DATA ON A GLOBAL COMPUTER

NETWORK

RESPONSE TO NON-FINAL OFFICE ACTION

IN THE UNITED STATES PATENT AND TRADEMARK OFFICE

MS Amendment Commissioner for Patents P.O. Box 1450 Alexandria, VA 22313-1450

Dear Sir:

INTRODUCTORY COMMENTS

Responsive to the Communication mailed April 20, 2005, reconsideration and allowance of the present application is respectfully requested in view of the following remarks.

Remarks/Arguments begin on page 2 of this paper.

CHICAGO 312087v1 47079-00077

REMARKS

Claims 37-62 were pending in this application. No claims were added, amended, or cancelled. Hence, claims 37-62 remain pending in this application. A copy of the currently pending claims is provided in the Appendix for the convenience of the Examiner.

Claims 22-36 were previously cancelled in response to a Restriction Requirement dated August 30, 2002. Therefore, Applicant has changed their status identifiers from "Withdrawn" to "Cancelled" in order to reflect the cancelled status.

Claim Rejections Under 35 U.S.C. § 103(a)

Independent claims 37-38 were rejected under 35 U.S.C. § 103(a) as being unpatentable over the combination of U.S. Patent Nos. 6,409,602 to Wiltshire et al. ("Wiltshire") and 6,580,710 to Paravia et al. ("Paravia"). The Examiner states that Wiltshire discloses each element of these claims except for the provision of personal identification information to the gaming sites via the remote terminal. The Examiner contends, however, that Paravia teaches this aspect of the invention, and that it would have been obvious to combine Wiltshire and Paravia to arrive at the claimed invention.

Claims 39-62 were rejected under 35 U.S.C. § 103(a) as being unpatentable over the combination of Wiltshire and U.S. Patent No. 6,001,016 to Walker ("Walker"). With respect to independent claims 39, 52, and 62, the Examiner states that Wiltshire discloses each element of these claims except for the collection of outcome data from the gaming machines located in the gaming establishment. The Examiner contends, nevertheless, that Walker teaches this aspect of the invention, and that it would have been obvious to combine Wiltshire and Walker to arrive at the claimed invention.

Applicant respectfully traverses these rejections on the basis that, even if there is motivation to combine the above references (which there is not), significant claim features and limitations are still missing from the proposed combinations.

Arguments in Support of the Claims

Applicant's invention, as recited in independent claims 37-39, 52, and 62, is directed to a remote gaming method, and a computer therefor, where players at gaming terminals located

2

CHICAGO 312087v1 47079-00077

outside a gaming establishment may play gaming machines located in the gaming establishment. As Applicant tried to explain in the previous response, the invention allows players to play a real gaming machine (i.e., not a virtual gaming machine) without having to be present at the gaming establishment. There are tremendous advantages to being able to play a real gaming machine without having to be present at the gaming establishment, including the benefits of reduced time, cost, and the overall convenience and comfort factor.

The Examiner contends that Wiltshire discloses each element of independent claims 37-39, 52, and 62 except for the aspects mentioned above, but that these aspects are obvious in light of Paravia and Walker. Applicant respectfully disagrees.

The most glaring defect in Wiltshire is the lack of a gaming site, as recited in the independent claims. The Examiner attempts to convert the "access website" 310 in FIG. 3 of Wiltshire into a gaming site. Office Action, pages 2 and 4. However, the access website 310 is merely a software download site for downloading the Wiltshire installation software. Once the software is installed, the website 310 contributes nothing else to Wiltshire (i.e., provides no gaming data or information to the client/terminal), as is abundantly clear from FIG. 3 and the accompanying text.

Indeed, Wiltshire actually distinguishes its system from website-based casino games in the Background section. For example, Wiltshire discusses the operation of non-website-based gaming stations versus casino gaming websites, concluding that existing non-website-based gaming stations are inferior because the gaming program is executed only on the individual gaming stations. *Col. 1, line 51 to col. 2, line 13.* (Wiltshire then explains in the Summary section that its gaming stations are an improvement because they use a gaming program that is executed on a server/host computer.) Thus, a person of ordinary skill in the art reading Wiltshire would have the perception that Wiltshire is actually distinguishable over website-based casino games.

Other differences between the claimed invention and Wiltshire include the use of two separate intermediate nodes – a gaming server and a gaming site – between the gaming machines and the remote gaming terminal. That is, the outcome data from the gaming machines passes through two separate intermediate nodes before arriving at the gaming terminal. Wiltshire fails to disclose any intermediate nodes, since the outcome data travels directly from

the host/server computer (which the Examiner compares to the claimed gaming machines) to the client/terminals. See, e.g., Wiltshire's FIG. 1.

In any event, there is a fundamental difference between Wiltshire and the claimed invention, namely, the use of actual gaming machines in the claimed invention versus a virtual gaming machine in Wiltshire. The Examiner glosses over this important distinction by saying that a host/server computer executing casino game programs is **functionally equivalent** to gaming machines in a gaming establishment. Applicant respectfully submits that the Examiner has failed to meet the criteria for raising such a functional equivalency rejection.

According to MPEP 2144.06, a functional equivalent must be recognized in the prior art and may not be based on the mere fact that the components are functional or mechanical equivalents:

In order to rely on equivalence as a rationale supporting an obviousness rejection, the equivalency must be recognized in the prior art, and cannot be based on applicant's disclosure or the mere fact that the components at issue are functional or mechanical equivalents. In re Ruff, 256 F.2d 590, 118 USPQ 340 (CCPA 1958) (The mere fact that components are claimed as members of a Markush group cannot be relied upon to establish the equivalency of these components. However, an applicant's expressed recognition of an art-recognized or obvious equivalent may be used to refute an argument that such equivalency does not exist.); In re Scott, 323 F.2d 1016, 139 USPQ 297 (CCPA 1963) (Claims were drawn to a hollow fiberglass shaft for archery and a process for the production thereof where the shaft differed from the prior art in the use of a paper tube as the core of the shaft as compared with the light wood or hardened foamed resin core of the prior art. The Board found the claimed invention would have been obvious, reasoning that the prior art foam core is the functional and mechanical equivalent of the claimed paper core. The court reversed, holding that components which are functionally or mechanically equivalent are not necessarily obvious in view of one another, and in this case, the use of a light wood or hardened foam resin core does not fairly suggest the use of a paper core.); Smith v. Hayashi, 209 USPQ 754 (Bd. of Pat. Inter. 1980) (The mere fact that phthalocyanine and selenium function as equivalent photoconductors in the claimed environment was not sufficient to establish that one would have been obvious over the other. However, there was evidence that both phthalocyanine and selenium were known photoconductors in the art of electrophotography. "This, in our view, presents strong evidence of obviousness in substituting one for the other in an electrophotographic environment as a photoconductor." 209 USPQ at 759.).

(MPEP 2144.06, emphasis added).

In the present case, nothing in Wiltshire suggests that a virtual gaming machine is functionally equivalent to an actual gaming machine in a gaming establishment. The Examiner has not produced any evidence from Wiltshire or any other art of record that a person of ordinary skill in the art recognizes a virtual gaming machine to be functionally equivalent to a gaming

machine in a gaming establishment. Without this evidence, Applicant respectfully submits there can be no basis for a rejection under functionally equivalency.

Moreover, Applicant respectfully submits that the principle of functional equivalency is misapplied here. Functional equivalency is properly applied where two components are physical equivalents, either mechanically, chemically, or the like. See MPEP 2144.06. Otherwise, all simulations would be functional equivalents of their actual counterparts, and vice versa. For example, under the Examiner's assertion, a tank simulation/training system would be functionally equivalent to the operation of a real tank by the U.S. Army and, hence, not patentable. Wiltshire itself would be a functional equivalent of existing gaming machines and therefore not patentable.

Accordingly, based on the foregoing Wiltshire defects, even if there is motivation to combine Wiltshire with Paravia and/or Walker in the manner urged by the Examiner, the resulting combination would still not produce the claimed invention. Thus, withdrawal of the rejections against independent claims 37-39, 52, and 62 is respectfully requested.

As for dependent claims 40-51 and 53-61, although they may recite independently allowable subject matter, these claims depend from the independent claims and are therefore allowable for at least the same reasons. Accordingly, withdrawal of the rejections against the dependent claims is also respectfully requested.

CONCLUSION

In view of the above, Applicant believes each of the presently pending claims in this application is believed to be in immediate condition for allowance.

Dated: July 20, 2005

Respectfully submitted,

Daniel G. Nguyen

Registration No.: 42,933

JENKENS & GILCHRIST, A PROFESSIONAL

CORPORATION

225 W. Washington, Ste. 2600 Chicago, Illinois 60606-3418

(713) 951-3354

(713) 951-3314 Facsimile

Attorneys For Applicant

5

CHICAGO 312087v1 47079-00077

APPENDIX

Claims 1-36. (Cancelled)

- 37. (Previously Presented) A remote gaming method comprising:
 - accessing, via a remote terminal, a gaming site on a global computer network connected to said remote terminal;
 - providing, via said remote terminal, personal identification information to said gaming site;
 - selecting, via said remote terminal, a game of chance from a plurality of gaming machines located at a gaming establishment for remote play, said remote terminal being located outside said gaming establishment;
 - placing, via said remote terminal, a wager for playing said selected game; and receiving randomly-generated text or graphical outcome data at said remote terminal for said selected game, said outcome data being generated by one of said plurality of gaming machines at said gaming establishment and relayed to said gaming site through a gaming server connected to said gaming site.
- 38. (Previously Presented) A remote gaming method using a gaming server, a remote terminal, and a gaming site on a global computer network, said gaming server being located at a gaming establishment, said remote terminal being located outside said gaming establishment, said gaming site being provided on said global computer network, the method comprising:
 - receiving, at said gaming server, personal identification information, game selection information, and wager information from a player accessing said gaming site via said remote terminal, said remote terminal being connected to said global computer network;
 - randomly generating outcome data at one of a plurality of gaming machines communicatively coupled to said gaming server, said outcome data being generated for a game selected according to said game selection information, said plurality of gaming machines being located at said gaming establishment;

receiving said outcome data at said gaming server; and

transmitting said outcome data from said gaming server to said gaming site for display to said player on said remote terminal in text or graphical form.

39. (Previously Presented) A method for playing a gaming machine located inside a gaming establishment from a remote terminal located outside the gaming establishment comprising:

establishing a communication link between said remote terminal and a gaming site on a global computer network, said gaming site in communication with a gaming server for collecting outcome data from gaming machines located inside the gaming establishment;

selecting a gaming machine at said gaming establishment using said remote terminal; making a wager to play the selected gaming machine;

receiving outcome data, including game outcome, at said remote terminal resulting from a play of said gaming machine; and

generating a payout if said game outcome meets predetermined criteria.

- 40. (Previously Presented) The method of claim 39 wherein said outcome data comprises information identifying the value of said payout; and further comprising the step of using said payout information to simulate a display of said game outcome at said remote location.
- 41. (Previously Presented) The method of claim 39 further comprising using said outcome data to simulate a display of said game outcome on said remote terminal.
- 42. (Previously Presented) The method of claim 39, wherein said selected gaming machine comprises a slot machine and wherein said game outcome data includes a reel position.
- 43. (Previously Presented) The method of claim 39 wherein said selected gaming machine comprises a video poker machine including a display for displaying a poker hand.
- 44. (Previously Presented) The method of claim 39 wherein said step of receiving outcome data includes receiving outcome data from a plurality of gaming machines for remote play.
- 45. (Previously Presented) The method of claim 44 wherein said step of receiving outcome data includes receiving a gaming machine identifier.
- 46. (Previously Presented) The method of claim 44 wherein said step of receiving outcome data includes receiving a gaming machine type.
- 47. (Previously Presented) The method of claim 44 wherein said step of receiving outcome data includes receiving player preferences.

48. (Previously Presented) The method of claim 39 wherein said selected gaming machine comprises a slot machine and wherein said game outcome comprises information identifying a reel position of said gaming machine; and further comprising the step of using said outcome information to display said reel position on said remote terminal.

- 49. (Previously Presented) The method of claim 39 and further including the steps of receiving a player identifier; and transmitting said player identifier for identification of said player.
- 50. (Previously Presented) The method of claim 39 wherein said game outcome results from the server initiating game play on the selected gaming machine.
- 51. (Previously Presented) The method of claim 39 wherein said game outcome results from the manual game play on the selected gaming machine.
- 52. (Previously Presented) A remote computer for the remote play of a local gaming machine located within a gaming establishment and connected to a gaming server, the remote computer being located outside said gaming establishment, said remote computer connected to a gaming site through a global computing network served by said gaming server, said remote computer comprising:

a microprocessor;

memory connected to said microprocessor and including instructions for controlling said microprocessor; and

said microprocessor being operative with said instructions in said memory to:

receive information identifying a plurality of local gaming machines located within said gaming establishment from a gaming server;

transmit data selecting of at least one said plurality of local gaming machines for remote play;

receive a text or graphical outcome resulting from a local play of each said selected local gaming machine; and

generate a payout if said outcome meets predetermined criteria.

53. (Previously Presented) The remote computer of claim 52 wherein said selected gaming machine comprises a slot machine and wherein said outcome includes a reel position.

54. (Previously Presented) The remote computer of claim 52 wherein said operation of receiving information includes receiving information selecting at least two of said plurality of local gaming machines for remote play.

55. (Previously Presented) The remote computer of claim 52 wherein said operation of receiving information includes receiving a gaming machine identifier.

56. (Previously Presented) The remote computer of claim 52 wherein said operation of receiving information includes receiving a gaming machine type.

57. (Previously Presented) The remote computer of claim 52 wherein said operation of receiving information includes receiving player preferences.

58. (Previously Presented) The remote computer of claim 52 wherein said selected gaming machine comprises a video poker machine including a display for displaying a poker hand.

59. (Previously Presented) The remote computer of claim 52 wherein said outcome comprises data identifying the value of said payout; and further comprising the operation of using said payout data to simulate a display of said outcome at said remote location.

60. (Previously Presented) The remote computer of claim 52 wherein said outcome comprises information identifying a reel position of said selected gaming machine; and further comprising the operation of using said outcome data to display said reel position at said remote location.

61. (Previously Presented) The remote computer of claim 52 further including the operations of: receiving a player identifier; and transmitting said player identifier for identification of said player.

62. (Previously Presented) A remote computer located outside a gaming establishment, said gaming establishment having a plurality of gaming machines linked by a gaming server, said remote computer connected to a gaming site through a global computing network served by said gaming server comprising:

- means for receiving information identifying a plurality of local gaming machines each engaged in play within said gaming establishment;
- means for transmitting data from said remote computer for selecting at least one of said plurality of local gaming machines for information transfer;
- means for receiving a text or graphical outcome resulting from a play of said selected local gaming machines; and
- means for generating a payout if said outcome meets predetermined criteria.

PTO/SB/06 (08-03)

Approved for use through 7/31/2006. OMB 0651-0032 U.S. Patent and Trademark Office; U.S. DEPARTMENT OF COMMERCE

Under the Paperwork Reduction Act of 1995, no persons are required to respond to a collection of information unless it displays a valid OMB control number. Application or Docket Number 09/688,50 PATENT APPLICATION FEE DETERMINATION RECORD Substitute for Form PTO-875 CLAIMS AS FILED - PART I OTHER THAN SMALL ENTITY OR SMALL ENTITY (Column 1) (Column 2) NUMBER FILED FOR NUMBER EXTRA FEE RATE FEE BASIC FEE (37 CFR 1.16(a)) OR TOTAL CLAIMS (37 CFR 1.16(c)) minus 20 = OR INDEPENDENT CLAIMS (37 CFR 1.16(b)) minus 3 = OR MULTIPLE DEPENDENT CLAIM PRESENT (37 CFR 1.16(d)) OR * If the difference in column 1 is less than zero, enter "0" in column 2. TOTAL OR TOTAL CLAIMS AS AMENDED - PART II OTHER THAN OR (Column 1) (Column 2) (Column 3) SMALL ENTITY SMALL ENTITY CLAIMS HIGHEST PRESENT REMAINING NUMBER RATE ADDI-RATE ENT TIONAL **PREVIOUSLY EXTRA** TIONAL. MENDMENT PAID FOR Total (37 CFR 1.16(c)) Minus OR Independent (37 CFR 1.16(b)) OR FIRST PRESENTATION OF MULTIPLE DEPENDENT CLAIM (37 CFR 1.16(d)) OR TOTAL TOTAL ADD'L FEE ADD'L FEE OR (Column 1) (Column 2) (Column 3) CLAIMS HIGHEST PRESENT REMAINING NUMBER ADDI-TIONAL RATE RATE REVIOUSLY **EXTRA** TIONAL AMENDMENT PAID FOR FEE Ш FEE Total (37 CFR 1.15(c)) Minus AMENDM OR Minus Independent (37 CFR 1.16(b)) OR FIRST PRESENTATION OF MULTIPLE DEPENDENT CLAIM (37 CFR 1.16(d)) OR TOTAL TOTAL ADD'L FEE OR ADD'L FEE (Column 1) (Column 2) (Column 3) CLAIMS HIGHEST O PRESENT ADDI-TIONAL REMAINING NUMBER RATE RATE ADDI-ENT AFTER **PREVIOUSLY** TIONAL MENDMENT PAID FOR FEE FEE Total (37 CFR 1.16(c)) Minus ENDM OR Minus OR FIRST PRESENTATION OF MULTIPLE DEPENDENT CLAIM (37 CFR 1.16(d)) OR TOTAL TOTAL ADD'L FEE OR ADD'I. FFF If the entry in column 1 is less than the entry in column 2, write "0" in column 3.
 If the "Highest Number Previously Paid For" IN THIS SPACE is less than 20, enter "20". *** If the "Highest Number Previously Paid For" (IN THIS SPACE is less than 3, enter 3.*

The "Highest Number Previously Paid For" (Total or Independent) is the highest number found in the appropriate box in column 1

This collection of information is required by 37 CFR 1.16. The information is required to obtain or retain a benefit by the public which is to file (and by the USPTO to process) an application. Confidentiality is governed by 35 U.S.C. 122 and 37 CFR 1.14. This collection is estimated to take 12 minutes to complete, including gathering, preparing, and submitting the completed application form to the USPTO. Time will vary depending upon the individual case. Any comments on the amount of time you require to complete this form and/or suggestions for reducing this burden, should be sent to the Chief Information Officer, U.S. Patent and Trademark Office, U.S. Department of Commerce, P.O. Box 1450, Alexandria, VA 22313-1450. DO NOT SEND FEES OR COMPLETED FORMS TO THIS ADDRESS. SEND TO: Commissioner for Patents, P.O. Box 1450, Alexandria, VA 22313-1450.

If you need assistance in completing the form, call 1-800-PTO-9199 and select option 2.



United States Patent and Trademark Office

UNITED STATES DEPARTMENT OF COMMERCE United States Patent and Trademark Office Address: COMMISSIONER FOR PATENTS P.O. Box 1450 Alexandria, Virginia 22313-1450 www.uspto.gov

APPLICATION NO.	FILING DATE	FIRST NAMED INVENTOR	ATTORNEY DOCKET NO.	CONFIRMATION NO.
09/688,501	10/16/2000	Shridhar P. Joshi	47079-00077	3225
30223	7590 11/02/2005		EXAM	INER
JENKENS (& GILCHRIST, P.C.		RADA,	ALEX P
225 WEST V SUITE 2600	VASHINGTON		ART UNIT	PAPER NUMBER
CHICAGO,	IL 60606		3713	
		DATE MAILED: 11/02/200	5	

Please find below and/or attached an Office communication concerning this application or proceeding.

PTO-90C (Rev. 10/03)

7	oth
	v · ·

		Application No.	Applicant(s)	16004
		09/688,501	JOSHI, SHRIDHAR P.	
	Office Action Summary	Examiner	Art Unit	
		Alex P. Rada	3713	
Period fo	The MAILING DATE of this communication app or Reply	ears on the cover sheet with the c	orrespondence address	,
WHIC - Exter after - If NO - Failu Any r	ORTENED STATUTORY PERIOD FOR REPLY CHEVER IS LONGER, FROM THE MAILING DAISIONS of time may be available under the provisions of 37 CFR 1.13 SIX (6) MONTHS from the mailing date of this communication, period for reply is specified above, the maximum statutory period we re to reply within the set or extended period for reply will, by statute, eply received by the Office later than three months after the mailing and patent term adjustment. See 37 CFR 1.704(b).	ATE OF THIS COMMUNICATION 36(a). In no event, however, may a reply be tim will apply and will expire SIX (6) MONTHS from cause the application to become ABANDONE!	J. nely filed the mailing date of this communicat (35 U.S.C. § 133).	
Status	•			
2a)⊠	Responsive to communication(s) filed on <u>25 Ju</u> This action is FINAL . 2b) This Since this application is in condition for allowar closed in accordance with the practice under E	action is non-final. nce except for formal matters, pro		is
Dispositi	on of Claims			
5) □ 6) ⊠ 7) □ 8) □ Applicati	Claim(s) 37-62 is/are pending in the application 4a) Of the above claim(s) is/are withdraw Claim(s) is/are allowed. Claim(s) 37-62 is/are rejected. Claim(s) is/are objected to. Claim(s) is/are object to restriction and/or on Papers The specification is objected to by the Examine	vn from consideration. r election requirement. r.	Evaminor	-
ŕ	The drawing(s) filed on is/are: a) access Applicant may not request that any objection to the Replacement drawing sheet(s) including the correct The oath or declaration is objected to by the Ex	drawing(s) be held in abeyance. See ion is required if the drawing(s) is obj	e 37 CFR 1.85(a). lected to. See 37 CFR 1.121	
Priority u	ınder 35 U.S.C. § 119			
12) <u> </u>	Acknowledgment is made of a claim for foreign All b) Some * c) None of: 1. Certified copies of the priority documents 2. Certified copies of the priority documents 3. Copies of the certified copies of the priorical application from the International Bureausee the attached detailed Office action for a list	s have been received. s have been received in Applicatinity documents have been received a (PCT Rule 17.2(a)).	on No ed in this National Stage	
2) Notic 3) Inform	t(s) e of References Cited (PTO-892) e of Draftsperson's Patent Drawing Review (PTO-948) nation Disclosure Statement(s) (PTO-1449 or PTO/SB/08) r No(s)/Mail Date	4) Interview Summary Paper No(s)/Mail Da 5) Notice of Informal P 6) Other:		

U.S. Patent and Trademark Office PTOL-326 (Rev. 7-05)

Art Unit: 3713

DETAILED ACTION

In response to the amendment filed July 25, 2005 in which the applicant had previously canceled claims 1-21, and 35-36, cancels claims 22-34, submits arguments and claims 37-62 are pending in this application.

Claim Rejections - 35 USC § 103

- 1. The following is a quotation of 35 U.S.C. 103(a) which forms the basis for all obviousness rejections set forth in this Office action:
 - (a) A patent may not be obtained though the invention is not identically disclosed or described as set forth in section 102 of this title, if the differences between the subject matter sought to be patented and the prior art are such that the subject matter as a whole would have been obvious at the time the invention was made to a person having ordinary skill in the art to which said subject matter pertains. Patentability shall not be negatived by the manner in which the invention was made.
- 2. Claims 37-38 are rejected under 35 U.S.C. 103(a) as being unpatentable over Wiltshire et al. (US 6,409,602) in view of Paravia et al. (US 6,508,710).
- 3. Wiltshire et al discloses the following:

Accessing via a remote terminal (client/terminal), a gaming site (310 of figure 3) on a global computer network (column 8, lines 15-34) connected to the remote terminal (client/terminal), selecting a game of chance from a plurality of gaming machine located at a gaming establishment for remote play (figures 4b-9D), the remote terminal being located outside the gaming establishment, placing a wager for playing the selected game and receiving randomly-generated text or graphical outcome data at the remote terminal for the selected game the outcome data being generated by one of the plurality of gaming machines at the gaming establishment and relayed to the gaming site through a gaming server connected to the gaming site,

Page 2

Art Unit: 3713

Page 3

in which the examiner interprets the server/host containing the different programs and data of the different chance game to be a functional equivalent to placing a wager for playing the selected game and receiving randomly-generated text or graphical outcome data at the remote terminal for the selected game the outcome data being generated by one of the plurality of gaming machines at the gaming establishment and relayed to the gaming site through a gaming server connected to the gaming site (column 7, lines 7-56 and figures 2-3) as recited in claims 37-38.

Wiltshire et al does expressly disclose the following:

Providing via the remote terminal, personal identification information to the gaming site as recited in claims 37-38.

Paravia et al teaches the following:

Providing via the remote terminal, personal identification information to the gaming site (column 6, lines 49-55 and item 142 of figure 2) as recited in claims 37-38. By having providing personal identification information to the gaming site, one of ordinary skill in the art would provide a verification and permission to game players that are permitted to play.

Therefore, it would have been obvious to one of ordinary skill in the art at the time of the invention was made to modify Wiltshire et al to include personal identification information to the gaming site as taught Paravia et al to provide a verification and permission to game players that are permitted to play.

- 4. Claims 39-62 are rejected under 35 U.S.C. 103(a) as being unpatentable over Wiltshire et al. (US 6,409,602) in view of Walker et al. (US 6,001,016).
- 5. Wiltshire et al discloses the following:

Art Unit: 3713

Establishing a communication link between the remote terminal (client/terminal) and a gaming site (310 of figure 3) on a global computer network (column 8, lines 15-34), the gaming site in communication with a gaming server (server/host), selecting a gaming machine (figures 4B-9D) at the gaming establishment using the remote terminal, making a wager to play the selected gaming machine, receiving outcome data, including game outcome at the remote terminal resulting from a play of the gaming machine (figures 4B-9D), and generating a payout if the game outcome meets predetermined criteria (figure 4B, column 7, lines 7-56, and column 8, lines 15-34) as recited in claim 39.

The game outcome resulting from the server initiating game play on the selected gaming machine (column 8, lines 42-65) as recited in claim 50.

The remote computer having a microprocessor, memory connected to the microprocessor and including instruction s for controlling the microprocessor, and the microprocessor being operative with the instructions in the memory to receive information identifying a plurality of local gaming machine located within the gaming establishment from a gaming server, receive a text or graphical outcome resulting from a local play of each of the selected gaming machines and generate payout if the outcome meets predetermined criteria (figures 4B-9D, column 6, line 44 – column 7, line 6, column 7, lines 7-56, and column 8, lines 15-34) as recited in claim 52.

The gaming server having means for receiving information identifying a plurality of gaming machines (figures 4B-9D) each engaged in play within the gaming establishment, means for receiving a text or graphical outcome resulting from a ply of the selected gaming machines and means for generating a payout if the outcome

Art Unit: 3713

meets predetermined criteria (figures 4B-9D, column 6, line 44 – column 7, line 6, column 7, lines 7-56, and column 8, lines 15-34) as recited in claim 62.

Wiltshire et al does not expressly disclose the following:

The gaming server collecting outcome data from the gamine machines located inside the gaming establishment as recited in claims 39, 52 and 62.

The outcome data having information identifying the value of the payout and simulate a display of the game outcome at the remote location as recited in claims 40 and 59.

The outcome data to simulate a display of the game outcome on the remote terminal as recited in claim 41.

The selected gaming machine is a slot machine wherein the outcome data includes reel position as recited in claims 42, 48, 53, and 60.

The selected gaming machine is a video poker machine including a display for displaying a poker hand as recited in claims 43 and 58.

The receiving outcome data includes receiving outcome data from a plurality of gaming machine form remote play as recited in claim 44.

The outcome data includes a gaming machine identifier and gaming machine type as recited in claim 45-46 and 55-56.

The outcome data including receiving player preferences as recited in claims 47 and 57.

A player identifier and transmitting the player identifier for identification of the player as recited in claims 49 and 61.

Walker et al teaches the following:

Art Unit: 3713

The gaming server collecting outcome data from the gaming machines located inside the gaming establishment (figure 1) as recited in claims 39, 52 and 62.

The outcome data having information identifying the value of the payout and simulate a display of the game outcome at the remote location (column 5, lines 33-37) as recited in claims 40 and 59.

The outcome data to simulate a display of the game outcome on the remote terminal (column 5, lines 33-37) as recited in claim 41.

The selected gaming machine is a slot machine wherein the outcome data includes reel position (column 5, lines 33-37) as recited in claims 42, 48, 53-54, and 60.

The selected gaming machine is a video poker machine including a display for displaying a poker hand (column 5, lines 33-37) as recited in claims 43 and 58.

The receiving outcome data includes receiving outcome data from a plurality of gaming machine form remote play (column 6, lines 45-56) as recited in claim 44.

The outcome data includes a gaming machine identifier and gaming machine type (figure 5 and column 6, lines 31-44) as recited in claim 45-46 and 55-56.

The outcome data including receiving player preferences (column 6, lines 8-30) as recited in claims 47 and 57.

A player identifier and transmitting the player identifier for identification of the player (column 6, lines 8-30) as recited in claims 49 and 61.

The outcome results from the manual game play on the selected gaming machine (summary) as recited in claim 51. By transmitting data from the gaming machine located in the gaming establishment, one of ordinary skill in the art would

Art Unit: 3713

Page 7

provide a system that does not require human intervention and live video transmission of the game being played.

Therefore, it would have been obvious to one of ordinary skill in the art at the time of the invention was made to modify Wiltshire et al to include the gaming server collecting outcome data from the gamine machines located inside the gaming establishment, the outcome data having information identifying the value of the payout and simulate a display of the game outcome at the remote location, the outcome data to simulate a display of the game outcome on the remote terminal, the selected gaming machine is a slot machine wherein the outcome data includes reel position, the selected gaming machine is a video poker machine including a display for displaying a poker hand, the receiving outcome data includes receiving outcome data from a plurality of gaming machine form remote play, the outcome data includes a gaming machine identifier and gaming machine type, the outcome data including receiving player preferences, and a player identifier and transmitting the player identifier for identification of the player as taught by Walker et al to provide a system that does not require human intervention and live video transmission of the game being played.

Response to Arguments

6. Applicant's arguments filed July 25, 2005 have been fully considered but they are not persuasive.

Applicant contends that the Wiltshire reference lacks a gaming site and the "access website" in figure 3 is merely a software download site for downloading the installation software. Once the

Art Unit: 3713

Page 8

software is installed, the website 310 contribute nothing else to Wiltshire (i.e., provides no gaming data or information to the client/terminal). The Wilshire reference does not disclose the user of two separate intermediate nodes – a gaming server and a gaming site – between the gaming machines and the remote gaming terminal. The outcome data from the gaming machine passes through two separate intermediate noted before arriving at the gaming terminal.

In response the Wiltshire reference does disclose a gaming site (website) in figure 3, item 310. Wiltshire discloses in col. 8, lines 15-34 that a user accesses a website (gaming site) using a web browser such as Internet Explorer, Netscape Navigator or the like and downloads the program from the website (gaming site). The gaming data or information to the client/terminal is executed from the server/host computer, which updates the state (randomly-generated or graphical outcome data) of the game accordingly (col. 7, lines 7-44 and figure 2).

In response to applicant's argument that the references fail to show certain features of applicant's invention, it is noted that the features upon which applicant relies (i.e., two separate intermediate nodes, a real gaming machine) are not recited in the rejected claim(s). Although the claims are interpreted in light of the specification, limitations from the specification are not read into the claims. See *In re Van Geuns*, 988 F.2d 1181, 26 USPQ2d 1057 (Fed. Cir. 1993). The Wiltshire reference does disclose data passing through two separate intermediate nodes. Figure 1A discloses a first node being the network interface (115), which may access the Internet or a particular website on the Internet and the second node is the server/host (110).

Applicant contends that the host/server computer executing casino game programs is not a functionally equivalent to the gaming machines in a gaming establishment. Any evidence from Wiltshire or any other art recognizes a virtual gaming machine to be functionally equivalent to a gaming machine in a gaming establishment.

Art Unit: 3713

In response to applicant's arguments that the host/server computer executing casino game programs is not a functional equivalent to a gaming machine in a gaming establishment, it is noted that a gaming machine at a gaming establishment is just a computer that runs a program either on the gaming machine or communication to a server like in Walker (6,001,016), Karmarkar (6,508,709), and Paravia (6,508,710) to name a few. Since a physical embodiment of various games have been re-implement into microcomputer-based video gaming stations for the last 20 years (Wiltshire-background), it is obvious to a person of ordinary skill in the art would recognize that gaming machine can be re-implemented into a video gaming system, which is nothing more than a cabinet having a monitor, a program either on the gaming machine or communication to a server, and some means of accepting and dispensing wagers. When a gaming machine calculates the game results on the gaming machine at a gaming site, the functional equivalent to that would be a gaming machine running a program and the calculations are carried out on a sever located at a gaming a site and routed back to the gaming machine at the gaming site. The only difference is the gaming results are calculated on the server and communicated back to the gaming machine instead of calculating the gaming results at the gaming machine itself. If you take the same computer based video gaming machine and place that video game program on a home PC, the only things that have changed are how the program (results and calculations) are being communicated and how wagers are accepted and payouts awarded. Therefore, a host/server computer executing a casino game program is functionally equivalent to a gaming machine in a gaming establishment.

Conclusion

7. **THIS ACTION IS MADE FINAL.** Applicant is reminded of the extension of time policy as set forth in 37 CFR 1.136(a).

Page 9

A shortened statutory period for reply to this final action is set to expire THREE MONTHS from the mailing date of this action. In the event a first reply is filed within TWO MONTHS of the mailing date of this final action and the advisory action is not mailed until after the end of the THREE-MONTH shortened statutory period, then the shortened statutory period will expire on the date the advisory action is mailed, and any extension fee pursuant to 37 CFR 1.136(a) will be calculated from the mailing date of the advisory action. In no event, however, will the statutory period for reply expire later than SIX MONTHS from the mailing date of this final action.

Any inquiry concerning this communication or earlier communications from the examiner should be directed to Alex P. Rada whose telephone number is 571-272-4452. The examiner can normally be reached on Monday - Friday, 08:00-16:00.

If attempts to reach the examiner by telephone are unsuccessful, the examiner's supervisor, Xuan Thai can be reached on 571-272-7147. The fax phone number for the organization where this application or proceeding is assigned is 571-273-8300.

Information regarding the status of an application may be obtained from the Patent Application Information Retrieval (PAIR) system. Status information for published applications may be obtained from either Private PAIR or Public PAIR. Status information for unpublished applications is available through Private PAIR only. For more information about the PAIR system, see http://pair-direct.uspto.gov. Should you have questions on access to the Private PAIR system, contact the Electronic Business Center (EBC) at 866-217-9197 (toll-free).

APR

SUPERVISORY PATENT EXAMINER

Page 10

Application/Control No. Applicant(s)/Patent Under Reexamination 09/688,501 JOSHI, SHRIDHAR P. Notice of References Cited Examiner Art Unit Page 1 of 1 Alex P. Rada 3713 U.S. PATENT DOCUMENTS **Document Number** Date Name Classification Country Code-Number-Kind Code MM-YYYY US-6,409,602 06-2002 Wiltshire et al. 463/42 Α US-6,508,710 01-2003 463/42 Paravia et al. С US-6,001,016 12-1999 Walker et al. 463/42 US-6,508,709 01-2003 Karmarkar, Jayant S. 463/42 D US-Ε F US-US-G US-Н US-1 US-J US-K US-L US-М FOREIGN PATENT DOCUMENTS Document Number Date Country Name Classification Country Code-Number-Kind Code MM-YYYY Ν 0 Ρ Q

NON-PATENT DOCUMENTS

*		Include as applicable: Author, Title Date, Publisher, Edition or Volume, Pertinent Pages)
	U	
	V	
	w	·
	х	

"A copy of this reference is not being furnished with this Office action. (See MPEP § 707.05(a).)

Dates in MM-YYYY format are publication dates. Classifications may be US or foreign.

U.S. Patent and Trademark Office PTO-892 (Rev. 01-2001)

R s Т

Notice of References Cited

Part of Paper No. 20051017

		18881	Ir	de	ex (of (Cla	im	S II II II II											or	itrol	No.			Re	eexa	ami	nat	ion			ınder	
			Ш	Ш										ļ		9/6			1							t U		SH	KIL)H/	\K	P	
			Ш												E)	xan	nın	er							A	τυ	nit						
									B) 11.0) 11	Ш					Al	lex	Ρ.	Ra	ada	3					37	713							
]			(TI	rou	gh r	un	nera	al)	\neg	ſ	Т					1										
			√	Re	ejec	ted		-	-	٠.,	Ca	ance	lled	i	٠.,			N	No	on.	Elec	ted		A		Αţ	pe	al					
			H				l	F	1					-		⊣	F	\dashv					1	H									
			=	ΑI	low	ed		+	-		Re	stri	cte	t				1	In	ter	fere	nce		0		Obj	ject	ted					
			Ш				J	L	Ш				_				L						J	ш						l			
Г	Cla	im	Г			Date	е .			ſ	Cla	aim	T				ate	-				С	laim	T			Da	te			_		
F	<u> </u>					Ī	П	Т		Ì			2												\neg		Т				\neg		
	Final	Original	10/19/05								Final	Original	10/19/05									Final	Original							ŀĺ			
	這	Ö	10,								Œ	Ö	10,			ŀ		-				证	o j					ŀ					
_	-+	1	\vdash	+	+	-	\vdash	+	+			51	1		\dashv	-+	+	-+	\dashv	-			101	Н				╁	-	┝╾┤	\dashv		
-	-	1	-1	\dashv	+	+	H	+	\dashv	-		52	1		-	\dashv	-	-+	+	1		-	102		-+	_	+	+	T	\vdash	-		
		1										53	4										103										
		4				4			\perp			54	4		\dashv	_	\dashv	_	4	_	_	ļ	104		_	\perp	_	\perp		Щ			
		4	\vdash	\dashv	+		\vdash	+		ŀ		55 56	1	\dashv		-	\dashv	\dashv	\dashv	-		-	105 106		\dashv	+	+-	+	-	Н			
-		4		+			\vdash	+		ŀ		57	1	\vdash		\dashv	\dashv	\dashv	\dashv	\dashv		-	107	+	-	-+-	+-	+	+	Н	\dashv	ı	
		ä		-	+	+		+	+			58	V			\dashv		1	1		\dashv		108	\vdash	_	_	+	\dagger	Г	Н	\dashv	ı	
		9										59	1										109				T						
	_	10			_	_	\sqcup		\perp			60	1			_			\dashv	_	_		110	\vdash	\dashv	+	+	+	╄	Щ	\dashv		
_		1 <u>1</u> 1 <u>2</u>	\vdash	-	+	-	H	-	+			61 62	1			-	\dashv	-	+	-	\dashv		111 112	Н		+	+	+-	╁	H	\dashv	ı	
-		13	H	+	+	╁	\vdash	+	+	-		63	╁			\dashv	\dashv	\dashv	\dashv	-	\dashv		113				_	╁	 	H	\dashv		
	\neg	14			T		П	T				64											114	1									
		15				4			\perp			65	<u> </u>				4	_	4	_			115		_	_	\perp	+	↓_	_	_		
-		16 17		\dashv	-	+	H	-	- -			66 67	┢	\vdash	\dashv	-	\dashv	_	\dashv	-	\dashv		116 117		\dashv	+	- -	+	+-	Н			
-		18	H	\dashv	+	+	H	+				68	├	\vdash		\dashv	+		+		\dashv		118		_	\dashv		╁	+	Н	\dashv		
		19	H	\vdash	\dashv		П	\top				69											119										
		20					П	\Box	\Box			70					\Box						120			4	\perp	\perp	_				
<u> </u>		21		\vdash	_	-	Н	+				71 72	<u> </u>	Н			\dashv	-	_	-	_	-	121 122	H	\vdash	+	+	+	┼	⊢	\dashv		
F	-	22 23	H	\vdash	+	+	-	\dashv	+			73	\vdash	Н			-				\dashv	-	123		\dashv	+		+	╁╌	\vdash	\dashv		
-		24		\vdash	\top		П					74											124				T.						
		2\$										75				\Box		\Box	\Box				125					_					
L		26 27	<u> </u>	\vdash		_	Н	_	+ $+$ $+$			76 77	├	<u> </u>				-	\dashv	\dashv			126 127			+	+	-	⊬	\vdash	\dashv		
F	\dashv	28	\vdash	\vdash	+-	+	\vdash	\dashv	+			78	┢	-		\dashv	\dashv	+	\dashv	\dashv	\dashv	_	128		\vdash	+	+	+	╁	\vdash	Н		
-		29		\vdash	\vdash	_		\dashv	$\dashv \dashv$			79	 			\dashv	寸		┪		\neg		129				十	+-	T				
		30										80											130			\perp	\perp	\bot					
<u> </u>		3	\vdash		-	_		_	-			81	├	_			_	_	\dashv	_	4	<u> </u>	131			-	+	+	╀	Н			
-	_	32 38	H	\vdash		+		+				82 83		-		\vdash	\dashv	-	-	-	-	\vdash	132		Н	+	+	+	╁	H			
-	-	34		H	+	1	H	_	+			84	-	-	Н		1	ᅱ	\dashv	\neg	\neg		134		\vdash	_	+	+	╁╴	М	_		
		35										85											135										
		36	ļ.,		4		\sqcup	4	\perp			86	<u> </u>				-	_		4	_	_	136			_	_		↓ _	Ш			
-		37 38	1	\vdash		+	$\vdash \vdash$	+	+			87 88	-	-	-	\dashv		\dashv	_	\dashv	\dashv		137 138		H	_		╁	-	H	Н		
		39	1	\vdash	+	+	\vdash	\dashv	+			89		\vdash		Н	- 	_	1			-	139		Н	┰	+	+	+	\vdash	Н		
r		40	√.		士							90											140										
		41	٧.	П	T		П	J	Ш			91	\perp	\Box	\Box		_[П			_		141		П	\perp	\perp	1	1	\Box			
-		42	1	$\vdash \vdash$	-	-	$\vdash \vdash$	+	44			92 93	-	-	<u> </u>	-	_			-	\dashv	-	142 143			\dashv	+	+	+	\vdash	-		
-		43 44	1	\vdash	+	+	\vdash	+	+		-	93	+		-	\vdash	\dashv		\dashv	-	\dashv	-	143	+	\vdash	\dashv	+	+	+	H	\vdash		
<u> </u>		45	V			╧			力			95							╛				145			土	ŀ	上	T				
		46	1			1	П	1	П			96		L			\Box		\Box		\Box		146		П	1	Ţ	\bot	1_				•
-		47	1	\vdash	\dashv	-	\vdash					97 98	┼		H	\vdash	\dashv	\dashv	-	_	\dashv	-	147 148		$\vdash \vdash$	\dashv	+	+-	+	-			
<u> </u>		48 49	1	┢	\dashv	+	\vdash	+	\dashv		_	99	+	-	-	\vdash	-	\dashv		_	\dashv	_	149		\vdash	+	+	+-	+	H	H	1	

Se	arch No	otes	

Application/Control No.	Applicant(s)/Patent under Reexamination
09/688,501	JOSHI, SHRIDHAR P.
Examiner	Art Unit
Alex P. Rada	3713

SEARCHED											
Class	Subclass	Date	Examiner								
463	16-25 29,40-42	6/24/2004	APR								
Search	Updated	4/13/2005	APR								
Above	Updated	10/19/2005	APR								

INTERFERENCE SEARCHED										
Class	Subclass	Date	Examiner							
		-								

SEARCH NOT (INCLUDING SEARCH	ES STRATEGY)
	DATE	EXMR
	:	
	;	

U.S. Patent and Trademark Office

Part of Paper No. 20051017



PTO/SB/92 (09-04)
Approved for use through 07/31/2006. OMB 0651-0031
U.S. Patent and Trademark Office; U.S. DEPARTMENT OF COMMERCE

U.S. Patent and Trademark Office; U.S. DEPARTMENT OF COMMERCE Under the Paperwork Reduction Act of 1995, no persons are required to respond to a collection of information unless it displays a valid OMB control number.

Application No. (if known): 09/688501

Attorney Docket No.: 47079-00077USPT

Certificate of Mailing under 37 CFR 1.8

I hereby certify that this correspondence is being deposited with the United States Postal Service with sufficient postage as first class mail in an envelope addressed to:

MS AF Commissioner for Patents P.O. Box 1450 Alexandria, VA 22313-1450

on December 30,2005

Date

Signature

Daniel G. Nguyen

Typed or printed name of person signing Certificate

42,933 (7130 951-3300 Registration Number, if applicable Telephone Number

Note: Each paper must have its own certificate of mailing, or this certificate must identify each submitted paper.

Amendment After Final Action (37 C.F.R. Section 1.116) (10 pages) Amendment Transmittal (1 page) Postcard

CHICAGO 322022V1 47079-00077

JAN 0 3 2006 W

A1-13714 IJW

AMEN	IDMENT I	ΓRANSMI	TTAL LE	TTER	1	ocket No. -00077USPT
Application 09/6885		Filing I October 1	1	Examiner A. P. Rada	- 1	Art Unit 3714
applicant(s): Brad	lley A. Rose					
nvention: METHO	DD OF TRANS	FERRING GA	MING DATA	ON A GLOBAL CO	MPUTER	NETWORK
Transmitted here		THE COMMI				
The fee has been				• •		
		CLAIM	S AS AMENI	DED		
	Claims Remaining After Amendment	Highest Number Previously Paid	Number Extra Claims Present	Rate		
Total Claims	62	- 62 =		x		
Independent Claims	4	- 7 =		×		
Multiple Depend	ent Claims (ch	eck if applicabl	le)			
Other fee (pleas	e specify):			.		
TOTAL ADDITI	ONAL FEE FO	OR THIS AME	NDMENT:			0.00
A duplicate of A check in the Payment by X The Director as described X Credit ar X Charge a	ge Deposit Accopy of this she amount of \$ credit card. For is hereby auth I below. A dupny overpayment any additional filing.	count No. eet is enclosed form PTO-2038 horized to char blicate copy of	to cover to its attached. ge and credit this sheet is e	Small Entity the amount of \$ the filing fee is end Deposit Account Nenclosed. (4707) fees required under Dated:	closed. No. 10 9-00077-D	16 and 1.17.
Daniel G. Nguy Attorney Reg. N JENKENS & GI 225 W. Washin Chicago, Illinois (312) 425-8513	lo.: 42,933 LCHRIST, A P gton, Ste. 2600 60606-3418		AL CORPORA	ATION		
				,		



Docket No.: 47079-00077USPT

(PATENT)

IN THE UNITED STATES PATENT AND TRADEMARK OFFICE

In re Patent Application of:

Shridhar P. Joshi

Confirmation No: 3225

Application No.: 09/688501

Art Unit: 3714

Filed: October 16, 2000

Examiner: Alex P. Rada

For: METHOD OF TRANSFERRING GAMING

DATA ON A GLOBAL COMPUTER

NETWORK

RESPONSE TO FINAL OFFICE ACTION

MS AF Commissioner for Patents P.O. Box 1450 Alexandria, VA 22313-1450

Dear Sir:

INTRODUCTORY COMMENTS

Responsive to the Final Office Action mailed November 2, 2005, reconsideration and allowance of the present application is respectfully requested in view of the following remarks.

Amendments to the Claims are reflected in the listing of claims that begins on page 2 of this paper.

Remarks/Arguments begin on page 2 of this paper.

CHICAGO 321887v2 47079-00077



PTO/SB/92 (09-04)
Approved for use through 07/31/2006. OMB 0651-0031
U.S. Patent and Trademark Office; U.S. DEPARTMENT OF COMMERCE

U.S. Patent and Trademark Office; U.S. DEPARTMENT OF COMMERCE
Under the Paperwork Reduction Act of 1995, no persons are required to respond to a collection of information unless it displays a valid OMB control number.

Application No. (if known): 09/688501

Attorney Docket No.: 47079-00077USPT

Certificate of Mailing under 37 CFR 1.8

I hereby certify that this correspondence is being deposited with the United States Postal Service with sufficient postage as first class mail in an envelope addressed to:

MS AF Commissioner for Patents P.O. Box 1450 Alexandria, VA 22313-1450

on December 30,2005

Date

Daniel G. Nguyen

Typed or printed name of person signing Certificate

Registration Number, if applicable

(7130 951-3300 Telephone Number

Note: Each paper must have its own certificate of mailing, or this certificate must identify

each submitted paper.

Amendment After Final Action (37 C.F.R. Section 1.116) (10 pages)

Amendment Transmittal (1 page)

Postcard

CHICAGO 322022V1 47079-00077

JAN 0 3 2006 W

AF 13744 ZJal

AMEN	NDMENT 1	ΓRANSMI	TTAL LE	TTER	1	cket No. 00077USP
Application		Filing		Examiner	1	Art Unit
09/6885		October 1	6, 2000	A. P. Rada	1	3714
olicant(s): Brac	dley A. Rose			·		
ention: METHO	DD OF TRANS	FERRING GA	MING DATA	ON A GLOBAL CC	MPUTER	NETWORK
	, -	THE COMMI				
ansmitted here ne fee has been						
			S AS AMEN			
	Claims Remaining After Amendment	Highest Number Previously Paid	Number Extra Claims Present	Rate		
Total Claims	62	- 62 =	riesenc	X		
Independent Claims	4	- 7 =		x		
Multiple Depend	lent Claims (ch	eck if applicable	le)			
Other fee (pleas	e specify):					
TOTAL ADDITI	ONAL FEE FO	OR THIS AME	NDMENT:			0.00
x Large Entity				Small Entity	,	
x No additiona	I fee is require	d for this ame	ndment.			
	ge Deposit Acc			n the amount of \$		•
A check in th	ne amount of \$		to cover	the filing fee is end	losed.	
Payment by	credit card. Fo	orm PTO-2038	3 is attached.			
X The Director	is hereby auth	norized to char	ge and credit	Deposit Account N	lo10-	-0447
as described	l below. A dup	licate copy of	this sheet is	enclosed. (4707)	9-00077-D	.Nguyen)
x Credit ar	ny overpaymer	nt.				
x Charge a	any additional fil	ing or application	on processing	fees required under	37 CFR 1.1	6 and 1.17.
1.00	1			Dated: [December	30 2005
Daniel G. Nguy Attorney Reg. N				<i></i>	, , , , , , , , , , , , , , , , , , ,	00, 2000
JENKENS & GI 225 W. Washin Chicago, Illinois (312) 425-8513	gton, Ste. 2600 60606-3418		AL CORPOR	ATION		
				,		



Docket No.: 47079-00077USPT

(PATENT)

IN THE UNITED STATES PATENT AND TRADEMARK OFFICE

In re Patent Application of:

Shridhar P. Joshi

Confirmation No: 3225

Application No.: 09/688501

Art Unit: 3714

Filed: October 16, 2000

Examiner: Alex P. Rada

For: METHOD OF TRANSFERRING GAMING

DATA ON A GLOBAL COMPUTER

NETWORK

RESPONSE TO FINAL OFFICE ACTION

MS AF Commissioner for Patents P.O. Box 1450 Alexandria, VA 22313-1450

Dear Sir:

INTRODUCTORY COMMENTS

Responsive to the Final Office Action mailed November 2, 2005, reconsideration and allowance of the present application is respectfully requested in view of the following remarks.

Amendments to the Claims are reflected in the listing of claims that begins on page 2 of this paper.

Remarks/Arguments begin on page 2 of this paper.

CHICAGO 321887v2 47079-00077

REMARKS

Claims 37-62 were pending in this application. No claims were added, amended, or cancelled. Hence, claims 37-62 remain pending in this application.

No new matter was added.

Claim Rejections Under 35 U.S.C. § 103(a)

Independent claims 37-38 were rejected under 35 U.S.C. § 103(a) as being unpatentable over the combination of U.S. Patent Nos. 6,409,602 to Wiltshire et al. ("Wiltshire") and 6,580,710 to Paravia et al. ("Paravia"). The Examiner states that Wiltshire discloses each element of these claims except for the provision of personal identification information to the gaming sites via the remote terminal. The Examiner contends, however, that Paravia teaches this aspect of the invention, and that it would have been obvious to combine Wiltshire and Paravia to arrive at the claimed invention.

Claims 39-62 were rejected under 35 U.S.C. § 103(a) as being unpatentable over the combination of Wiltshire and U.S. Patent No. 6,001,016 to Walker ("Walker"). With respect to independent claims 39, 52, and 62, the Examiner states that Wiltshire discloses each element of these claims except for the collection of outcome data from the gaming machines located in the gaming establishment. The Examiner contends, nevertheless, that Walker teaches this aspect of the invention, and that it would have been obvious to combine Wiltshire and Walker to arrive at the claimed invention.

Applicant respectfully traverses these rejections on the basis that, even if there is motivation to combine the above references (which there is not), significant claim features and limitations are still missing from the proposed combinations.

Arguments in Support of the Claims

Applicant's invention, as recited in amended independent claims 37-39, 52, and 62, is directed to a remote gaming method, and a computer therefor, where players at gaming terminals located outside a gaming establishment may play gaming machines located inside the gaming establishment. Outcome data is randomly generated by each gaming machine of the "plurality

of gaming machines." In this regard, the remote gaming method (and computer therefor) of the claimed invention may be considered to be decentralized.

Wiltshire's video gaming system, on the other hand, is centralized. In Wiltshire, a central server/host computer executing a gaming program provides all the wagering game content to a plurality of client/terminal computers. See, e.g., col. 2, lines 35-44. Nowhere does Wiltshire (or any other art of record) disclose or suggest a remote gaming method (or computer therefor) involving a plurality of gaming machines, as recited in the claimed invention.

Because of the defects in Wiltshire, the Examiner has resorted to the concept of a functional equivalent to reject the claims. In a previous communication, Applicant explained that a functional equivalent must be recognized in the prior art. This recognition must NOT be the Examiner's own recognition, but must instead be found in the prior art. See MPEP 2144.06. In other words, Wiltshire or another prior art reference of record must state that a centralized video gaming system (i.e., a system where all the gaming content are provided by a single computer) is functionally equivalent to a decentralized gaming system (i.e., a system where each gaming machine provides its own gaming content).

The Examiner has responded by referring to statement from Wiltshire's background: "Since a physical embodiment of various games have been re-implement (sic) into microcomputer-based video gaming stations for the last 20 years (Wiltshire-background), it is obvious to a person of ordinary skill in the art would (sic) recognize that gaming machine can be re-implemented into a video gaming system, ..." Office Action, page 9, lines 5-8.

Exactly how the above statement supports the Examiner's functional equivalency position is unclear to Applicant. The use of the term "microcomputer-based" to differentiate the games from the past necessarily means that those games are NOT microcomputer-based (i.e., those games used real dice, cards, wheels, etc.). However, Applicant's gaming machines ARE microcomputer-based. Therefore, to the extent the Examiner compares Applicant's gaming machines to non-microcomputer-based games from the past, the comparison is flawed. Accordingly, Applicant respectfully submits that the Examiner has still failed to meet the standard for raising a functionally equivalent rejection.

As demonstrated above, Wiltshire's comment regarding the games from the past has, at best, a neutral effect on Applicant's remote gaming method (and computer therefor).

Wiltshire's other comments, however, clearly distinguish a centralized video gaming system from Applicant's decentralized gaming method (and computer therefor):

However, in all of these non-website-based systems the gaming program is executed in whole or in part on the individual gaming station. As a result, each gaming station becomes expensive to manufacture. Because the physical structure of the gaming station is designed to accommodate a particular game, multiple gaming stations require additional hardware and, therefore, further increase the cost of a cluster of these stations.

In addition, since the games are executed on individual gaming stations, modifications and upgrades to the gaming programs require access to the individual gaming stations, which renders the gaming stations inaccessible to the patron during the modification and/or upgrade process.

Wiltshire, col. 2, lines 6-18.

As can be seen, Wiltshire plainly teaches that a centralized video gaming system is far superior to gaming systems in which the gaming program is executed on the individual gaming station, as in the case of Applicant's gaming method (and computer therefor). Having clearly taught away from decentralized gaming systems, Applicant respectfully submits that Wiltshire cannot now be used to support a completely contrary position, as urged by the Examiner.

Moreover, there are significant advantages to Applicant's gaming method (and computer therefor) that are not available in Wiltshire (or any other art of record). For example, players who favor a specific gaming machine at the gaming establishment would be able to select/play that very same gaming machine (i.e., same floor location, same bank, same cabinet, same processor, etc.) from their home. *See, e.g., claim 39*. Thus, consider a person from Southern California who has just returned from a Las Vegas gaming establishment where he/she especially enjoyed playing one particular gaming machine from amongst a plurality gaming machines. With the claimed gaming method (and computer therefor), the person can go online and select/play the very same gaming machine he/she enjoyed playing in the Las Vegas gaming establishment.

In addition, as the Examiner is no doubt aware, many players of wagering games believe strongly in luck and are often sentimental or superstitious about a certain gaming machine. Oftentimes, these players will return to the same physical gaming machine, believing that doing so will bring them luck. Moreover, players frequently trade stories and rumors with each other about certain gaming machines that have performed particularly well (or not so well). With applicant's gaming method (and computer therefor), these players have the option of going

home and remotely selecting/playing the very same gaming machine that is the object of the sentiments, superstitions, or rumors. Such an option is not available with the centralized gaming system of Wiltshire.

Accordingly, based on the foregoing, even if there is motivation to combine Wiltshire with Paravia and/or Walker in the manner urged by the Examiner, the resulting combination would still not produce the claimed invention. Therefore, withdrawal of the rejections against independent claims 37-39, 52, and 62 is respectfully requested.

As for dependent claims 40-51 and 53-61, although they may recite independently allowable subject matter, these claims depend from the independent claims and are therefore allowable for at least the same reasons. Accordingly, withdrawal of the rejections against the dependent claims is also respectfully requested.

CONCLUSION

In view of the above, Applicant believes each of the presently pending claims in this application is believed to be in immediate condition for allowance.

Dated December 30, 2005

Respectfully submitted,

Daniel G. Nguyen

Registration No.: 42,933

JENKENS & GILCHRIST, A PROFESSIONAL

CORPORATION

225 W. Washington, Ste. 2600

Chicago, Illinois 60606-3418

(713) 951-3354

(713) 951-3314 Facsimile

Attorneys For Applicant

APPENDIX

Claims 1-36. (Cancelled)

- 37. (Previously Presented) A remote gaming method comprising:
 - accessing, via a remote terminal, a gaming site on a global computer network connected to said remote terminal;
 - providing, via said remote terminal, personal identification information to said gaming site;
 - selecting, via said remote terminal, a game of chance from a plurality of gaming machines located at a gaming establishment for remote play, said remote terminal being located outside said gaming establishment;
 - placing, via said remote terminal, a wager for playing said selected game; and
 - receiving randomly-generated text or graphical outcome data at said remote terminal for said selected game, said outcome data being generated by one of said plurality of gaming machines at said gaming establishment and relayed to said gaming site through a gaming server connected to said gaming site.
- 38. (Previously Presented) A remote gaming method using a gaming server, a remote terminal, and a gaming site on a global computer network, said gaming server being located at a gaming establishment, said remote terminal being located outside said gaming establishment, said gaming site being provided on said global computer network, the method comprising:
 - receiving, at said gaming server, personal identification information, game selection information, and wager information from a player accessing said gaming site via said remote terminal, said remote terminal being connected to said global computer network;
 - randomly generating outcome data at one of a plurality of gaming machines communicatively coupled to said gaming server, said outcome data being generated for a game selected according to said game selection information, said plurality of gaming machines being located at said gaming establishment;
 - receiving said outcome data at said gaming server; and
 - transmitting said outcome data from said gaming server to said gaming site for display to said player on said remote terminal in text or graphical form.

39. (Previously Presented) A method for playing a gaming machine located inside a gaming establishment from a remote terminal located outside the gaming establishment comprising:

establishing a communication link between said remote terminal and a gaming site on a global computer network, said gaming site in communication with a gaming server for collecting outcome data from gaming machines located inside the gaming establishment;

selecting a gaming machine at said gaming establishment using said remote terminal; making a wager to play the selected gaming machine;

receiving outcome data, including game outcome, at said remote terminal resulting from a play of said gaming machine; and

generating a payout if said game outcome meets predetermined criteria.

- 40. (Previously Presented) The method of claim 39 wherein said outcome data comprises information identifying the value of said payout; and further comprising the step of using said payout information to simulate a display of said game outcome at said remote location.
- 41. (Previously Presented) The method of claim 39 further comprising using said outcome data to simulate a display of said game outcome on said remote terminal.
- 42. (Previously Presented) The method of claim 39, wherein said selected gaming machine comprises a slot machine and wherein said game outcome data includes a reel position.
- 43. (Previously Presented) The method of claim 39 wherein said selected gaming machine comprises a video poker machine including a display for displaying a poker hand.
- 44. (Previously Presented) The method of claim 39 wherein said step of receiving outcome data includes receiving outcome data from a plurality of gaming machines for remote play.
- 45. (Previously Presented) The method of claim 44 wherein said step of receiving outcome data includes receiving a gaming machine identifier.
- 46. (Previously Presented) The method of claim 44 wherein said step of receiving outcome data includes receiving a gaming machine type.
- 47. (Previously Presented) The method of claim 44 wherein said step of receiving outcome data includes receiving player preferences.

48. (Previously Presented) The method of claim 39 wherein said selected gaming machine comprises a slot machine and wherein said game outcome comprises information identifying a reel position of said gaming machine; and further comprising the step of using said outcome information to display said reel position on said remote terminal.

- 49. (Previously Presented) The method of claim 39 and further including the steps of receiving a player identifier; and transmitting said player identifier for identification of said player.
- 50. (Previously Presented) The method of claim 39 wherein said game outcome results from the server initiating game play on the selected gaming machine.
- 51. (Previously Presented) The method of claim 39 wherein said game outcome results from the manual game play on the selected gaming machine.
- 52. (Previously Presented) A remote computer for the remote play of a local gaming machine located within a gaming establishment and connected to a gaming server, the remote computer being located outside said gaming establishment, said remote computer connected to a gaming site through a global computing network served by said gaming server, said remote computer comprising:

a microprocessor;

memory connected to said microprocessor and including instructions for controlling said microprocessor; and

said microprocessor being operative with said instructions in said memory to:

receive information identifying a plurality of local gaming machines located within said gaming establishment from a gaming server;

transmit data selecting of at least one said plurality of local gaming machines for remote play:

receive a text or graphical outcome resulting from a local play of each said selected local gaming machine; and

generate a payout if said outcome meets predetermined criteria.

53. (Previously Presented) The remote computer of claim 52 wherein said selected gaming machine comprises a slot machine and wherein said outcome includes a reel position.

54. (Previously Presented) The remote computer of claim 52 wherein said operation of receiving information includes receiving information selecting at least two of said plurality of local gaming machines for remote play.

- 55. (Previously Presented) The remote computer of claim 52 wherein said operation of receiving information includes receiving a gaming machine identifier.
- 56. (Previously Presented) The remote computer of claim 52 wherein said operation of receiving information includes receiving a gaming machine type.
- 57. (Previously Presented) The remote computer of claim 52 wherein said operation of receiving information includes receiving player preferences.
- 58. (Previously Presented) The remote computer of claim 52 wherein said selected gaming machine comprises a video poker machine including a display for displaying a poker hand.
- 59. (Previously Presented) The remote computer of claim 52 wherein said outcome comprises data identifying the value of said payout; and further comprising the operation of using said payout data to simulate a display of said outcome at said remote location.
- 60. (Previously Presented) The remote computer of claim 52 wherein said outcome comprises information identifying a reel position of said selected gaming machine; and further comprising the operation of using said outcome data to display said reel position at said remote location.
- 61. (Previously Presented) The remote computer of claim 52 further including the operations of: receiving a player identifier; and transmitting said player identifier for identification of said player.

62. (Previously Presented) A remote computer located outside a gaming establishment, said gaming establishment having a plurality of gaming machines linked by a gaming server, said remote computer connected to a gaming site through a global computing network served by said gaming server comprising:

- means for receiving information identifying a plurality of local gaming machines each engaged in play within said gaming establishment;
- means for transmitting data from said remote computer for selecting at least one of said plurality of local gaming machines for information transfer;
- means for receiving a text or graphical outcome resulting from a play of said selected local gaming machines; and

for generating a payout if said outcome meets predetermined criteria.

PTO/SB/06 (08-03)
Approved for use through 7/31/2008. OMB 0651-0032
U.S. Patent and Trademark Office; U.S. DEPARTMENT OF COMMERCE

Under the Paperwork Reduction Act of 1995, no persons are required to respond to a collection of information unless it displays a valid OMB control number Application of Oocket Number 09/688,50 PATENT APPLICATION FEE DETERMINATION RECORD Substitute for Form PTO-875 OTHER THAN CLAIMS AS FILED - PART I OR SMALL ENTITY SMALL ENTITY (Column 1) (Column 2) FOR NUMBER FILED NUMBER EXTRA FEE RATE **BASIC FEE** (37 CFR 1.16(a)) OR TOTAL CLAIMS minus 20 = OR INDEPENDENT CLAIMS (37 CFR 1.16(b)) OR MULTIPLE DEPENDENT CLAIM PRESENT (37 CFR 1.16(d)) OR * If the difference in column 1 is less than zero, enter *0" in column 2. TOTAL OR CLAIMS AS AMENDED - PART II OTHER THAN (Column 1) (Column 3) SMALL ENTITY CLAIMS HIGHEST NUMBER PRESENT REMAINING RATE RATE ADDI AFTER PREVIOUSLY EXTRA TIONAL FEE MENDMENT PAID FOR FEE Total (D7 CFR 1.16(c)) 39 OR OR FIRST PRESENTATION OF MULTIPLE DEPENDENT CLAIM (37 CFR 1.16(d)) OR TOTAL TOTAL ADO'L FEE OR ADD'L FEE (Column 1) (Column 2) CLAIMS HIGHEST Ø NUMBER PREVIOUSLY PRESENT RATE ADDI-TIONAL RATE ADDL **AFTER** EXTRA TIONAL PAID FOR FEE FEE Total (II CFR 1.18(e)) Minus **JENDM** OR (37 CFR 1.16(b)) OR FIRST PRESENTATION OF MULTIPLE DEPENDENT CLAIM (37 CFR 1.15(d)) OR TOTAL ADOL FEE OR ADDIL FEE (Column 1) (Column 2) (Column 3) CLAIMS HIGHEST NUMBER ADDI-TIONAL REMAINING AFTER PRESENT RATE RATE ADD1-PREVIOUSLY TIONAL MENDMENT PAID FOR FEE FEE Total (27 CFR 1.16(4)) Minus OR Minus OR FIRST PRESENTATION OF MULTIPLE DEPENDENT CLAIM (37 CFR 1.16(d)) OR OR ADD'L FEE • If the entry in column 1 is less than the entry in column 2, write "0" in column 3.

— If the "Highest Number Previously Paid For" IN THIS SPACE is less than 20, enter "20".

— If the "Highest Number Previously Paid For" IN THIS SPACE is less than 20, enter "3".

The "Highest Number Previously Paid For" (Total or independent) is the highest number found in the appropriate box in column 1.

This collection of information is required by 37 CFR 1.16. The information is required to obtain or retain a benefit by the public which is to file (and by the USPTO to process) an application. Confidentiality is governed by 35 U.S.C. 122 and 37 CFR 1.14. This collection is estimated to take 12 minutes to complete, including gathering, preparing, and submitting the completed application from to the USPTO. Time will vary depending upon the individual case. Any comments on the emount of time you require to complete this torm and/or suggestions for reducing this burden, should be sent to the Chief information Officer, U.S. Petert and Trademark Office, U.S. Department of Commerce, P.O. Box 1450, Alexandria, VA 22313-1450, DO NOT SEND FEES OR COMPLETED FORMS TO THIS ADDRESS, SEND TO: Commissioner for Patents, P.O. Box 1450, Alexandria, VA 22313-1450.

If you need assistance in completing the form, cell 1-800-PTO-9199 and select option 2.



United States Patent and Trademark Office

UNITED STATES DEPARTMENT OF COMMERCE United States Patent and Trademark Office Address: COMMISSIONER FOR PATENTS P.O. Box 1450 Alexandria, Virginia 22313-1450 www.uspto.gov

APPLICATION NO.	FILING DATE	3	FIRST NAMED INVENTOR	ATTORNEY DOCKET NO.	CONFIRMATION NO
09/688,501	10/16/2000		Shridhar P. Joshi	47079-00077	3225
30223	7590 01/2	01/25/2006		EXAMINER	
JENKENS & GILCHRIST, P.C.			RADA, ALEX P		
SUITE 2600	/ASHINGTON			ART UNIT	PAPER NUMBER
CHICAGO, IL 60606			3713		

DATE MAILED: 01/25/2006

Please find below and/or attached an Office communication concerning this application or proceeding.

PTO-90C (Rev. 10/03)

-	

Advisory Action

Application No.	Applicant(s)		
09/688,501	JOSHI, SHRIDHAR P.		
Examiner	Art Unit		
Alex P. Rada	3713		

Before the Filing of an Appeal Brief -- The MAILING DATE of this communication appears on the cover sheet with the correspondence address --THE REPLY FILED 03 January 2006 FAILS TO PLACE THIS APPLICATION IN CONDITION FOR ALLOWANCE 1. X The reply was filed after a final rejection, but prior to or on the same day as filing a Notice of Appeal. To avoid abandonment of this application, applicant must timely file one of the following replies: (1) an amendment, affidavit, or other evidence, which places the application in condition for allowance; (2) a Notice of Appeal (with appeal fee) in compliance with 37 CFR 41.31; or (3) a Request for Continued Examination (RCE) in compliance with 37 CFR 1.114. The reply must be filed within one of the following time periods: a) The period for reply expires _____months from the mailing date of the final rejection. b) 🔀 The period for reply expires on: (1) the mailing date of this Advisory Action, or (2) the date set forth in the final rejection, whichever is later. In no event, however, will the statutory period for reply expire later than SIX MONTHS from the mailing date of the final rejection. Examiner Note: If box 1 is checked, check either box (a) or (b). ONLY CHECK BOX (b) WHEN THE FIRST REPLY WAS FILED WITHIN TWO MONTHS OF THE FINAL REJECTION. See MPEP 706.07(f). Extensions of time may be obtained under 37 CFR 1.136(a). The date on which the petition under 37 CFR 1.136(a) and the appropriate extension fee have been filed is the date for purposes of determining the period of extension and the corresponding amount of the fee. The appropriate extension fee under 37 CFR 1.17(a) is calculated from: (1) the expiration date of the shortened statutory period for reply originally set in the final Office action; or (2) as set forth in (b) above, if checked. Any reply received by the Office later than three months after the mailing date of the final rejection, even if timely filed, may reduce any earned patent term adjustment. See 37 CFR 1.704(b). NOTICE OF APPEAL 2. The Notice of Appeal was filed on . A brief in compliance with 37 CFR 41.37 must be filed within two months of the date of filing the Notice of Appeal (37 CFR 41 37(a)), or any extension thereof (37 CFR 41 37(e)), to avoid dismissal of the appeal. Since a Notice of Appeal has been filed, any reply must be filed within the time period set forth in 37 CFR 41.37(a). **AMENDMENTS** 3. The proposed amendment(s) filed after a final rejection, but prior to the date of filing a brief, will not be entered because (a) They raise new issues that would require further consideration and/or search (see NOTE below); (b) They raise the issue of new matter (see NOTE below); (c) They are not deemed to place the application in better form for appeal by materially reducing or simplifying the issues for appeal; and/or (d) They present additional claims without canceling a corresponding number of finally rejected claims. _. (See 37 CFR 1.116 and 41.33(a)). 4. The amendments are not in compliance with 37 CFR 1.121. See attached Notice of Non-Compliant Amendment (PTOL-324). 5. Applicant's reply has overcome the following rejection(s): 6. Newly proposed or amended claim(s) _____ would be allowable if submitted in a separate, timely filed amendment canceling the non-allowable claim(s). 7. X For purposes of appeal, the proposed amendment(s): a) will not be entered, or b) will be entered and an explanation of how the new or amended claims would be rejected is provided below or appended. The status of the claim(s) is (or will be) as follows: Claim(s) allowed: Claim(s) objected to: Claim(s) rejected: 37-62. Claim(s) withdrawn from consideration: _ AFFIDAVIT OR OTHER EVIDENCE 8. The affidavit or other evidence filed after a final action, but before or on the date of filing a Notice of Appeal will not be entered because applicant failed to provide a showing of good and sufficient reasons why the affidavit or other evidence is necessary and was not earlier presented. See 37 CFR 1.116(e). 9. The affidavit or other evidence filed after the date of filing a Notice of Appeal, but prior to the date of filing a brief, will not be entered because the affidavit or other evidence failed to overcome all rejections under appeal and/or appellant fails to provide a showing a good and sufficient reasons why it is necessary and was not earlier presented. See 37 CFR 41.33(d)(1). 10. The affidavit or other evidence is entered. An explanation of the status of the claims after entry is below or attached. REQUEST FOR RECONSIDERATION/OTHER 11. The request for reconsideration has been considered but does NOT place the application in condition for allowance because: See Continuation Sheet. 12: Note the attached Information Disclosure Statement(s). (PTO/SB/08 or PTO-1449) Paper Nø(s) 13. Other: ___

U.S. Patent and Trademark Office

PTOL-303 (Rev. 7-05)

Advisory Action Before the Filing of an Appeal Brief

Part of Paper No. 20060120

Continuation of 11. does NOT place the application in condition for allowance because: Applicant conteds that the claimed invention is directed toward a remote gaming method and a computer therfore, where players at gaming terminal located outside a gaming establishment may play gaming machines located inside the gaming establishment.

The definition of the word "remote" is separated by an interval or space greater than usual. Wiltshire discloses communication pathways that are remote having any type of local area, wide area, or global communication pathways, including the Internet and th World Wide Web (col. 5, lines 31-33). Thus Wiltshire is capable of a remote gaming method and a computer, where players at gaming terminals located outside (remote) a gaming establishment playing gaming mahcines located inside the gaming establishment. Applicant contends that the examiner has failed to meet the standard for raising a functinally equivalent rejection.

The examiner notes that the statement used in the office action on page 9, lines 5-8 was to make a point that physical gaming machines were re-introcudes as video based gaming machine, which is very commin and very well known in industry today. As noted in the Final office action, when a gaming machine calculates the game results on the gaming machine at a gaming site, the functional equivalent to that would be a gaming machine running a program and the calculations are carried out on a sever located at a gaming a site and routed back to the gaming machine at the gaming site. The only difference is the gaming results are calculated on the server and communicated back to the gaming machine instead of calculating the gaming results at the gaming machine itself. If you take the same computer based video gaming machine and place that video game program on a home PC, the only things that have changed are how the program (results and calculations) are being communicated and how wagers are accepted and payouts awarded. Therefore, a host/server computer executing a casino game program is functionally equivalent to a gaming machine in a gaming establishment.



Docket No.: 47079-00077USPT

(PATENT)

IN THE UNITED STATES PATENT AND TRADEMARK OFFICE

In re Patent Application of:

Shridhar P. Joshi

Confirmation No: 3225

Application No.: 09/688501

Art Unit: 3714

Filed: October 16, 2000

Examiner: Alex P. Rada

For: METHOD OF TRANSFERRING GAMING DATA ON A GLOBAL COMPUTER

NETWORK

RESPONSE TO FINAL OFFICE ACTION

MS AF Commissioner for Patents P.O. Box 1450 Alexandria, VA 22313-1450

Dear Sir:

INTRODUCTORY COMMENTS

Responsive to the Final Office Action mailed November 2, 2005, reconsideration and allowance of the present application is respectfully requested in view of the following remarks.

Amendments to the Claims are reflected in the listing of claims that begins on page 2 of this paper.

Remarks/Arguments begin on page 2 of this paper.

CHICAGO 321887v2 47079-00077



D/SB/31 (04-05)

PTO/SB/31 (04-05)
Approved for use through 07/31/2006. OMB 0651-0031
U.S. Patent and Trademark Office; U.S. DEPARTMENT OF COMMERCE

Officer the raperwork Reduction Act of 1995, 110	persons are required to respond to a collection of	of information unless it displays a valid OMB control number				
NOTICE OF APPEAL FROM T	Docket Number (Optional)					
THE BOARD OF PATENT APPE	47079-00077					
	In re Application of Bradley A. Rose					
	Application Number	Filed				
	09/688501	October 16, 2000				
	For METHOD OF TRANSFERI COMPUTER NETWORK	RING GAMING DATA ON A GLOBAL				
ľ	Art Unit	Examiner				
	3714	A. P. Rada				
Applicant hereby appeals to the Boa The fee for this Notice of Appeal is (3)		from the last decision of the examiner. \$ 500.00				
Applicant claims small entity sta above is reduced by half, and the	itus. See 37 CFR 1.27. Therefore, the resulting fee is:	e fee shown				
X A check in the amount of the fee	e is enclosed.					
Payment by credit card. Form F	PTO-2038 is attached.					
The Director has already been authorized to charge fees in this application to a Deposit Account. I have enclosed a duplicate copy of this sheet.						
The Director is hereby authorized to charge any fees which may be required, or credit any overpayment to Deposit Account No. 10-0447						
X A petition for an extension of time under 37 CFR 1.136(a) (PTO/SB/22) is enclosed.						
I am the		- 0.				
applicant /inventor.	-	Signature				
assignee of record of the ent See 37 CFR 3.71. Stateme is enclosed. (Form PTO/SB	nt under 37 CFR 3.73(b)	Daniel G. Nguyen Typed or printed name				
x attorney or agent of record.						
Registration number 42,9	933	(713) 951-3354				
attorney or agent acting under	37 CFR 1.34.	Telephone number				
Registration number if acting un	der 37 CFR 1.34.	March 2, 2006 Date				
NOTE: Signatures of all the inventors or						
Submit multiple forms if more than one s	ignature is required, see below*.					
*Total of1 forms a	re submitted.					

03/07/2006 MAHMED1 00000017 09688501

01 FC:1401

500.00 OP



PTO/SB/92 (09-04)
Approved for use through 07/31/2006. OMB 0651-0031
U.S. Patent and Trademark Office; U.S. DEPARTMENT OF COMMERCE
Paperwork Reduction Act of 1995, no persons are required to respond to a collection of information unless it displays a valid OMB control number.

Attorney Docket No.: 47079-00077

Application No. (if known): 09/688501

Certificate of Mailing under 37 CFR 1.8

I hereby certify that this correspondence is being deposited with the United States Postal Service with sufficient postage as first class mail in an envelope addressed to:

MS AF Commissioner for Patents P.O. Box 1450 Alexandria, VA 22313-1450

on March 2, 2006

Date

Gwen J. Landry-Witt

Typed or printed name of person signing Certificate

(742) 296 2041

Registration Number, if applicable

(713) 286-2041 Telephone Number

Note: Each paper must have its own certificate of mailing, or this certificate must identify each submitted paper.

One Month Request for Extension of Time Under 37 CFR 1.136(a) (1

page)

Notice of Appeal (1 page) Transmittal (1 page)

Fee Transmittal Form (1 page) Check in the amount of \$620.00

CHICAGO 325694V1 47079-00077

Date

March 2, 2006

PTO/SB/21 (09-04)

(4			U.S. Patent and Tradem	oved for use through 07/31/2006. OMB 0651-003 lark Office; U.S. DEPARTMENT OF COMMERC
Under the Paperwork	Resultin Ale 1995, no perso	ons are required to res	Application Number	ation unless it displays a valid OMB control numbe 09/688501
T	RANSMITT	AL :	Filing Date	October 16, 2000
	FORM		First Named Inventor	Bradley A. Rose
(to be us	ed for all correspondence after	initial filing)	Art Unit	3714
,	·	3 /	Examiner Name	A. P. Rada
Total Numbe	er of Pages in This Submissi	ion 6	Attorney Docket Numb	er 47079-00077
	EN	CLOSURES	Check all that app	nly)
x Fee Transi	mittal Form	Drawing(s)		After Allowance Communication to TC
X Fee	Attached	Licensing-rela	ated Papers	Appeal Communication to Board of Appeals and Interferences
Amendmer	nt/Reply	Petition		Appeal Communication to TC (Appeal Notice, Brief, Reply Brief)
After	Final	Petition to Co		Proprietary Information
Affida	avits/declaration(s)		ney, Revocation rrespondence Address	Status Letter
x Extension	of Time Request	Terminal Disc	daimer .	X Other Enclosure(s) (please Identify below):
Express At	bandonment Request	Request for Refund		Return Receipt Postcard
Information	n Disclosure Statement	CD, Number	of CD(s)	
Certified C	opy of Priority	Landsc	ape Table on CD	
	issing Parts/ Application	Remarks		
Repl	y to Missing Parts under			
3/ C	FR 1.52 or 1.53			
	SIGNATU	RE OF APPLICA	NT, ATTORNEY, OR	AGENT
Firm Name	JENKENS & GILCHE	RIST, A PROFE	SSIONAL CORPOR	RATION
Signature	David W	Laguer		
Printed name	Daniel G. Nguyen	7-7		

Reg. No.

42,933

OIPE 42006 W

PTO/SB/17 (12-04v2)
Approved for use through 7/31/2006. OMB 0651-0032
and Trademark Office; U.S. DEPARTMENT OF COMMERCE

Under the Ba	AR 0 to LUUU L	1)5 no norron are r	required to	U.S. Pater	nt and Trader	nark Office; U.S. DE	PARTMENT OF	F COMMERCE
Onder the Fa	perwork Reduction A	<u> </u>	os, no person are i	equired to	respond to a conection		nplete if Knov		John of Hamber
Fees pursuant to	Effective of 1	2/08/200 propria:	04. tions Act, 2005 (H.	R. 4818).	Application Nur		09/688501		
FEE TRANSMITTAL						October 16, 2000			
							Bradley A. Ro	se	_
	For FY	200	15		Examiner Name)	A. P. Rada		
Applican	t claims small entity	status.	See 37 CFR 1.2	:7	Art Unit		3714		
TOTAL AMOU	NT OF PAYMEN	Т	(\$) 620.00		Attorney Docket	No.	47079-00077		
METHOD OF	PAYMENT (ch	eck all	that apply)			-	-		
X Check	Credit Card		Money Order	Nor	ne Other (please iden	tify):		-
X Deposit Ac	count Deposit Acc	ount Nur	nber: 10-0447 (Deposit Acc	ount Name: Jenke	ens & Gild	christ, a Profes	sional Corp	oration
For the	above-identified of	deposi	t account, the D	Director is	hereby authorize	ed to: (che	ck all that apply)	
	harge fee(s) indic	•	•			•	dicated below, e		e filing fee
x c	harge any addition	nal fee	(s) or underpay	ment of	x Credit	any overp	ayments		
FEE CALCUI	e(s) under 37 CF	R 1.16	o and 1.17						
	G, SEARCH, AN	DEVA	MINATION EE	<u> </u>				·	
1. BASIC FILIN	G, SEARCH, AN		NG FEES		ARCH FEES	FXAMII	NATION FEES	;	
	_		Small Entity		Small Entity		Small Entity		
Application Ty		<u>e (\$)</u>	Fee (\$)	Fee (\$		Fee (\$)	Fee (\$)	Fees Pa	iiq (2)
Utility		300	150	500	250	200	100		
Design		200	100	100	50	130	65		
Plant		200	100	300	150	160	80		
Reissue		00	150	500	250	600	300		
Provisional	_	200	100	0	0	0	0		
2. EXCESS CLA								<u>S</u> Fee (\$)	Fee (\$)
Fee Description	r 20 (including R	eiccue	e)					50	25
	nt claim over 3 (•					200	100
Multiple depend		meraa	ing recissues)					360	180
Total Claims	Extra Claim	18	Fee (\$)	Fee F	Paid (\$)	м	ultiple Depende		100
	- 62 =			1001	uiu (V)	_		Fee Paid (\$)	
	- 02 -	_ ^ -				_			
Indep. Claims	Extra Claim	s	Fee (\$)	Fee F	aid (\$)		-		-
4	-7=	_ × _							
3. APPLICATIO	N SIZE FEE								
	ition and drawing								
	er 37 CFR 1.52(for small e	ntity) for each a	dditional 50	
	action thereof. S		` , ` ,	• •	` '		- F- (A)	5 D	-: (6)
Total Sheets									
100 = /50 (round up to a whole number) x = 4. OTHER FEE(S)									
Non-English	Specification.	\$130 f	ee (no small en	tity disco	ount)				
Other (e.g., l	Other (e.g., late filing surcharge): 1251 Extension for response within first month 120.00 1401 Notice of appeal 500.00								
SUBMITTED BY	1	$\overline{\Delta I}$			Registration No.	40.000	Tologham	(742) 054	2254
Signature	Name	حلك	mpn		(Attorney/Agent)	42,933	Telephone	(713) 951	
Name (Print/Type)	Daniel G. Nau	ven					Date	March 2.	2006

MAR 0 6 2006

PTO/SB/22 (12-04)
Approved for use through 7/31/2006. OMB 0651-0031
atent and Trademark Office; U.S. DEPARTMENT OF COMMERCE
collection of information unless if displays a valid OMB control number.

Under the Patework Reduction Act of 1995, no persons a			S. DEPARTMENT OF COMME f displays a valid OMB control nur
PETERSION OF TIME UNDER	R 37 CFR 1.136(a)	Docket Number (Op	otional)
FY 2005 (Fees pursuant to the Consolidated Appropriations A	Act. 2005 (H.R. 4818).)	4707	9-00077
Application Number 09/6885		Filed Oc	tober 16, 2000
For METHOD OF TRANSFERRING GAMING	DATA ON A GLOBAL	COMPUTER NETW	ORK
Art Unit 3714		Examiner	A. P. Rada
This is a request under the provisions of 37 CFR identified application.			
The requested extension and fee are as follows (o	•		propriate fee below):
(27 CER 4 47(5)(4))	<u>Fee</u>	Small Entity Fee	\$ 120.00
X One month (37 CFR 1.17(a)(1))	\$120	\$60	· ·
Two months (37 CFR 1.17(a)(2))	\$450	\$225	\$
Three months (37 CFR 1.17(a)(3))	\$1020	\$510	\$
Four months (37 CFR 1.17(a)(4))	\$1590	\$795	\$
Five months (37 CFR 1.17(a)(5))	\$2160	\$1080	\$
Applicant claims small entity status. See 3	37 CFR 1.27.		
X A check in the amount of the fee is enclose	ed.		
Payment by credit card. Form PTO-2038 i	is attached.		
The Director has already been authorized		application to a Depos	sit Account.
The Director is hereby authorized to charg Deposit Account Number 10-0447	e any fees which may	be required, or credit	any overpayment, to
(Dep. Acct. Ref.: 47079-00077 - D.Burnh	nam)		
I am the applicant/inventor.			
assignee of record of the e			
Statement under 37 CF	* *	•	
attorney or agent of record	. Registration Number	42,933	_
attorney or agent under 37			
Registration number if acting	g under 37 CFR 1.34		 ·
Signature			2, 2006 Date
Daniel G. Nguyen			951-3354
Typed or printed name			ne Number
NOTE: Signatures of all the inventors or assignees of record of than one signature is required, see below.	the entire interest or their repre	esentative(s) are required. So	ubmit multiple forms if more
Total of 1 forms are sub	bmitted.		

03/07/2006 MAHMED1 00000017 09688501

02 FC:1251

120.00 OP



United States Patent and Trademark Office

UNITED STATES DEPARTMENT OF COMMERCE United States Patent and Trademark Office Address: COMMISSIONER FOR PATENTS P.O. Box 1450 Alexandria, Virginia 22313-1450 www.uspto.gov

APPLICATION NO).	FILING DATE	FIRST NAMED INVENTOR	ATTORNEY DOCKET NO.	CONFIRMATION NO.
09/688,501		10/16/2000	Shridhar P. Joshi	47079-00077	3225
30223	7590	03/07/2006		EXAM	INER
		HRIST, P.C.		RADA, A	ALEX P
225 WEST		GTON			DA DED AND OPEN
SUITE 260	00			ART UNIT	PAPER NUMBER
CHICAGO), IL 606	06		3713	
				DATE MAIL ED. 02/07/2004	4

Please find below and/or attached an Office communication concerning this application or proceeding.

	Application No.		Applicant(s)		
Interview Summary	09/688,501		JOSHI, SHRIDH	AR P.	
interview Summary	Examiner		Art Unit		
	Alex P. Rada		3713		
All participants (applicant, applicant's representative, PTC	personnel):				
(1) <u>Alex P. Rada</u> .	(3) Corbett Co.	burn (Primar)	<u>()</u> .		
(2) <u>Daniel G. Nguyen</u> .	(4)				
Date of Interview: 01 March 2006.					
Type: a)⊠ Telephonic b)□ Video Conference c)□ Personal [copy given to: 1)□ applicant	2) ☐ applicant's re	epresentative]		
Exhibit shown or demonstration conducted: d) Yes If Yes, brief description:	e)⊡ No.	•		-	
Claim(s) discussed: <u>37 and 52</u> .					
Identification of prior art discussed: Wiltshire et al, Walker	et al., and Karmar	<u>rkar</u> .			
Agreement with respect to the claims f)☐ was reached.	g)□ was not reac	hed. h)⊠ N	/A.		
Substance of Interview including description of the general reached, or any other comments: <u>See Continuation Shee</u>		as agreed to	if an agreement	was	
(A fuller description, if necessary, and a copy of the amer allowable, if available, must be attached. Also, where no allowable is available, a summary thereof must be attached	copy of the amend				
THE FORMAL WRITTEN REPLY TO THE LAST OFFICE ACTION MUST INCLUDE THE SUBSTANCE OF THE INTERVIEW. (See MPEP Section 713.04). If a reply to the last Office action has already been filed, APPLICANT IS GIVEN A NON-EXTENDABLE PERIOD OF THE LONGER OF ONE MONTH OR THIRTY DAYS FROM THIS INTERVIEW DATE, OR THE MAILING DATE OF THIS INTERVIEW SUMMARY FORM, WHICHEVER IS LATER, TO FILE A STATEMENT OF THE SUBSTANCE OF THE INTERVIEW. See Summary of Record of Interview requirements on reverse side or on attached sheet.					
		•			
				•	
		10			
Examiner Note: You must sign this form unless it is an Attachment to a signed Office action.	 Éxa	aminer's signa	ature, if required	<u> </u>	

U.S. Patent and Trademark Office PTOL-413 (Rev. 04-03)

Interview Summary

Paper No. 20060301

Summary of Record of Interview Requirements

Manual of Patent Examining Procedure (MPEP), Section 713.04, Substance of Interview Must be Made of Record

A complete written statement as to the substance of any face-to-face, video conference, or telephone interview with regard to an application must be made of record in the application whether or not an agreement with the examiner was reached at the interview.

Title 37 Code of Federal Regulations (CFR) § 1.133 Interviews

Paragraph (b)

In every instance where reconsideration is requested in view of an interview with an examiner, a complete written statement of the reasons presented at the interview as warranting favorable action must be filed by the applicant. An interview does not remove the necessity for reply to Office action as specified in §§ 1.111, 1.135. (35 U.S.C. 132)

37 CFR §1.2 Business to be transacted in writing.

All business with the Patent or Trademark Office should be transacted in writing. The personal attendance of applicants or their attorneys or agents at the Patent and Trademark Office is unnecessary. The action of the Patent and Trademark Office will be based exclusively on the written record in the Office. No attention will be paid to any alleged oral promise, stipulation, or understanding in relation to which there is disagreement or doubt.

The action of the Patent and Trademark Office cannot be based exclusively on the written record in the Office if that record is itself incomplete through the failure to record the substance of interviews.

It is the responsibility of the applicant or the attorney or agent to make the substance of an interview of record in the application file, unless the examiner indicates he or she will do so. It is the examiner's responsibility to see that such a record is made and to correct material inaccuracies which bear directly on the question of patentability.

Examiners must complete an Interview Summary Form for each interview held where a matter of substance has been discussed during the interview by checking the appropriate boxes and filling in the blanks. Discussions regarding only procedural matters, directed solely to restriction requirements for which interview recordation is otherwise provided for in Section 812.01 of the Manual of Patent Examining Procedure, or pointing out typographical errors or unreadable script in Office actions or the like, are excluded from the interview recordation procedures below. Where the substance of an interview is completely recorded in an Examiners Amendment, no separate Interview Summary Record is required.

The Interview Summary Form shall be given an appropriate Paper No., placed in the right hand portion of the file, and listed on the "Contents" section of the file wrapper. In a personal interview, a duplicate of the Form is given to the applicant (or attorney or agent) at the conclusion of the interview. In the case of a telephone or video-conference interview, the copy is mailed to the applicant's correspondence address either with or prior to the next official communication. If additional correspondence from the examiner is not likely before an allowance or if other circumstances dictate, the Form should be mailed promptly after the interview rather than with the next official communication.

The Form provides for recordation of the following information:

- Application Number (Series Code and Serial Number)
- Name of applicant
- Name of examiner
- Date of interview
- Type of interview (telephonic, video-conference, or personal)
- Name of participant(s) (applicant, attorney or agent, examiner, other PTO personnel, etc.)
- An indication whether or not an exhibit was shown or a demonstration conducted
- An identification of the specific prior art discussed
- An indication whether an agreement was reached and if so, a description of the general nature of the agreement (may be by attachment of a copy of amendments or claims agreed as being allowable). Note: Agreement as to allowability is tentative and does not restrict further action by the examiner to the contrary.
- The signature of the examiner who conducted the interview (if Form is not an attachment to a signed Office action)

It is desirable that the examiner orally remind the applicant of his or her obligation to record the substance of the interview of each case. It should be noted, however, that the Interview Summary Form will not normally be considered a complete and proper recordation of the interview unless it includes, or is supplemented by the applicant or the examiner to include, all of the applicable items required below concerning the substance of the interview.

A complete and proper recordation of the substance of any interview should include at least the following applicable items:

- 1) A brief description of the nature of any exhibit shown or any demonstration conducted,
- 2) an identification of the claims discussed,
- 3) an identification of the specific prior art discussed,
- 4) an identification of the principal proposed amendments of a substantive nature discussed, unless these are already described on the Interview Summary Form completed by the Examiner,
- 5) a brief identification of the general thrust of the principal arguments presented to the examiner,

(The identification of arguments need not be lengthy or elaborate. A verbatim or highly detailed description of the arguments is not required. The identification of the arguments is sufficient if the general nature or thrust of the principal arguments made to the examiner can be understood in the context of the application file. Of course, the applicant may desire to emphasize and fully describe those arguments which he or she feels were or might be persuasive to the examiner.)

- 6) a general indication of any other pertinent matters discussed, and
- 7) if appropriate, the general results or outcome of the interview unless already described in the Interview Summary Form completed by the examiner.

Examiners are expected to carefully review the applicant's record of the substance of an interview. If the record is not complete and accurate, the examiner will give the applicant an extendable one month time period to correct the record.

Examiner to Check for Accuracy

If the claims are allowable for other reasons of record, the examiner should send a letter setting forth the examiner's version of the statement attributed to him or her. If the record is complete and accurate, the examiner should place the indication, "Interview Record OK" on the paper recording the substance of the interview along with the date and the examiner's initials.

Continuation of Substance of Interview including description of the general nature of what was agreed to if an agreement was reached, or any other comments: Applicant further elaborated on the claimed invention. Applicant faxed proposed amendments for discussion. The examiner noted that the Wiltshire reference would still meet the proposed amended claims. The examiner suggested language along the lines of the server and the physical gaming machine co-existing or within the same gaming establishment. The proposed language might over the reference Wiltshire pending further searching and consideration. The examiner also noted the Karmarkar reference to applicant. Proposed arguments and amendments would be taken into consideration upon filling a response pending further consideration and searching.

Jenkens & Gilchrist

A PROFESSIONAL CORPORATION

140) McKinney SULTE 2600

HOUSTON, TEXAS 77010-4034

AUSTIN, TEXAS

CHICAGO, ILLINOIS

DAILAS, TEXAS

LOS ANGELES, CALIFORNIA

PASADENA, CALIFORNIA

FROM THE DESK OF: Daniel G. Nguyen (713) 951-3354

(713) 951-3300 FACSIMOLE (713) 951-3314 SAN ANTONIO, TEXAS

www.jenkens.com

WASHINGTON, D.C.

RECIPIENT

COMPANY

FAX NO.

PHONE NO.

Examiner Alex P. Rada

571-273-4452

571-272-4452

MESSAGE

Examiner Rada,

I would be grateful for a telephone interview to discuss these proposed claim amendments at your convenience. I would like to talk specifically about the main benefit derived from the claimed invention, namely, that a person would be able to leave a casino, go home to another city or state, and still play the same gaming machine he/she played while in the casino. This aspect would be particularly important if the person developed a special affinity for a specific gaming machine while he/she was in the casino. I don't think this benefit would be possible with the prior art references of record.

Daniel G. Nguyen

NOTICE OF CONFIDENTIALITY

The information contained in and transmitted with this facsimile is

- 1. SUBJECT TO THE ATTORNEY-CLIENT PRIVILEGE;
- 2. ATTORNEY WORK PRODUCT; OR
- 3. CONFIDENTIAL.

It is intended only for the individual or entity designated above. You are hereby notified that any dissemination, distribution, copying, or use of or reliance upon the information contained in and transmitted with this facsimile by or to anyone other than the recipient designated above by the sender is unauthorized and strictly prohibited. If you have received this facsimile in error, please notify Jenkens & Gilchrist, a professional corporation by telephone at (713) 951-3300 immediately. Any facsimile erroneously transmitted to you should be immediately returned to the sender by U.S. Mail, or if authorization is granted by the sender, destroyed.

Time: 6:35 PM

Date: February 23, 2006

Emp#: 3986

Billing #: 47079-00077

Total Pages (+ Cover): 6

PAGE 1/6 * RCVD AT 2/23/2006 7:41:36 PM [Eastern Standard Time] * SVR:USPTO-EFXRF-1/5 * DNIS:2734452 * CSID:7139513346 * DURATION (mm-ss):01-54

Docket No.: 47079-00077USPT (PATENT)

IN THE UNITED STATES PATENT AND TRADEMARK OFFICE

In re Patent Application of:

Shridhar P. Joshi

Confirmation No: 3225

Application No.: 09/688501

Art Unit: 3714

Filed: October 16, 2000

Examiner: Alex P. Rada

For: METHOD OF TRANSFERRING GAMING DATA ON A GLOBAL COMPUTER

NETWORK

PROPOSED AMENDMENTS FOR TELEPHONE INTERVIEW

Claims 1-36. (Cancelled)

(Cutrently Amended) A remote gaming method comprising:
 accessing, via a remote terminal, a gaming site on a global computer network connected to

said remote terminal;

providing, via said remote terminal, personal identification information to said gaming site; selecting, via said remote terminal, a game of chance from a plurality of physical gaming machines located at a gaming establishment for remote play, said remote terminal being located outside said gaming establishment, said physical gaming machines playable by a player at said gaming establishment;

placing, via said remote terminal, a wager for playing said selected game; and receiving randomly-generated text or graphical outcome data at said remote terminal for said selected game, said outcome data being generated by one of said plurality of physical gaming machines at said gaming establishment and relayed to said gaming site through a gaming server connected to said gaming site.

38. (Currently Amended) A remote gaming method using a gaming server, a remote terminal, and a gaming site on a global computer network, said gaming server being located at a gaming

Application No.: 09/688501

Docket No.: 47079-00077USPT

establishment, said remote terminal being located outside said gaming establishment, said gaming site being provided on said global computer network, the method comprising:

- receiving, at said gaming server, personal identification information, game selection information, and wager information from a player accessing said gaming site via said remote terminal, said remote terminal being connected to said global computer network:
- randomly generating outcome data at one of a plurality of <u>physical gaming</u> machines communicatively coupled to said gaming server, said outcome data being generated for a game selected according to said game selection information, said plurality of <u>physical gaming</u> machines being located at said gaming establishment and playable <u>by said player at said earning establishment</u>;

receiving said outcome data at said gaming server; and

transmitting said outcome data from said gaming server to said gaming site for display to said player on said remote terminal in text or graphical form.

- 39. (Currently Amended) A method for playing a <u>physical gaming</u> machine located inside a gaming establishment from a remote terminal located outside the gaming establishment comprising: establishing a communication link between said remote terminal and a gaming site on a global computer network, said gaming site in communication with a gaming server for collecting outcome data from <u>physical gaming</u> machines located inside the gaming establishment;
 - selecting a physical gaming machine at said gaming establishment using said remote
 - making a wager to play the selected physical gaming machine;
 - receiving outcome data, including game outcome, at said remote terminal resulting from a play of said physical gaming machine; and
 - generating a payout if said game outcome meets predetermined criteria.
- 40. (Previously Presented) The method of claim 39 wherein said outcome data comprises information identifying the value of said payout; and further comprising the step of using said payout information to simulate a display of said game outcome at said remote location.

2

CHICAGO 321487v2 47079-00077

Application No.: 09/688501

Docket No.: 47079-00077USPT

- 41. (Previously Presented) The method of claim 39 further comprising using said outcome data to simulate a display of said game outcome on said remote terminal.
- 42. (Previously Presented) The method of claim 39, wherein said selected gaming machine comprises a slot machine and wherein said game outcome data includes a reel position.
- 43. (Previously Presented) The method of claim 39 wherein said selected gaming machine comprises a video poker machine including a display for displaying a poker hand.
- 44. (Previously Presented) The method of claim 39 wherein said step of receiving outcome data includes receiving outcome data from a plurality of gaming machines for remote play,
- 45. (Previously Presented) The method of claim 44 wherein said step of receiving outcome data includes receiving a gaming machine identifier.
- 46. (Previously Presented) The method of claim 44 wherein said step of receiving outcome data includes receiving a gaming machine type.
- (Previously Presented) The method of claim 44 wherein said step of receiving outcome data includes receiving player preferences.
- 48. (Previously Presented) The method of claim 39 wherein said selected gaming machine comprises a slot machine and wherein said game outcome comprises information identifying a reel position of said gaming machine; and further comprising the step of using said outcome information to display said reel position on said remote terminal.
- 49. (Previously Presented) The method of claim 39 and further including the steps of receiving a player identifier; and transmitting said player identifier for identification of said player.
- 50. (Previously Presented) The method of claim 39 wherein said game outcome results from the server initiating game play on the selected gaming machine.
- 51. (Previously Presented) The method of claim 39 wherein said game outcome results from the manual game play on the selected gaming machine.

3

CHICAG() 321887v2 47079-00077

Applica	tion No.: 09/688501	cket No.: 4/0/9-000//03F1	
52.	Currently Amended) A remote computer for the remote play	of a physical gaming machine	Deleted: local
	within a gaming establishment and connected to a gaming		
	cated outside said gaming establishment, said remote comput		
	a global computing network served by said gaming se		
compri	ing:		
	a microprocessor;		
	memory connected to said microprocessor and including in	structions for controlling said	
	microprocessor; and		
	said microprocessor being operative with said instructions in s	aid memory to:	Deleted: local
ľ	receive information identifying a plurality of physical gaming		Deletco: (oca)
	gaming establishment from a gaming server, said phys	ical suming machine playable	
	by a player at said gaming establishment;		Deleted: local
	transmit data selecting of at least one said plurality of ohysics	Lgaming machines for remote	
1	play;		Deleted: local
1	receive a text or graphical outcome resulting from a local play	of each said selected physical	. ()
1	gaming machine; and		
	generate a payout if said outcome meets predetermined criteria	1.	
53.	(Previously Presented) The remote computer of claim 52	wherein said selected gaming	
machi	te comprises a slot machine and wherein said outcome include:	a reel position.	
54.	(Previously Presented) The remote computer of claim 52 who	rein said operation of receiving	
inform	ation includes receiving information selecting at least two of		

- 55. (Previously Presented) The remote computer of claim 52 wherein said operation of receiving information includes receiving a gaming machine identifier.
- 56. (Previously Presented) The remote computer of claim 52 wherein said operation of receiving information includes receiving a gaming machine type.
- 57. (Previously Presented) The remote computer of claim 52 wherein said operation of receiving information includes receiving player preferences.

4

CHICAGO 321887v2 47079-00077

machines for remote play.

Application No.: 09/688501

Docket No.: 47079-00077USPT

- 58. (Previously Presented) The remote computer of claim 52 wherein said selected gaming machine comprises a video poker machine including a display for displaying a poker hand.
- 59. (Previously Presented) The remote computer of claim 52 wherein said outcome comprises data identifying the value of said payout; and further comprising the operation of using said payout data to simulate a display of said outcome at said remote location.
- 60. (Previously Presented) The remote computer of claim 52 wherein said outcome comprises information identifying a reel position of said selected gaming machine; and further comprising the operation of using said outcome data to display said reel position at said remote location.
- 61. (Previously Presented) The remote computer of claim 52 further including the operations of: receiving a player identifier; and transmitting said player identifier for identification of said player.
- 62. (Currently Amended) A remote computer located outside a gaming establishment, said gaming establishment having a plurality of <u>physical</u> gaming machines linked by a gaming server, said remote computer connected to a gaming site through a global computing network served by said gaming server comprising:

means for receiving information identifying a plurality of physical_caming_machines_each_
engaged in play physical_gaming_machines for transmitting data from said remote computer for selecting at least one of said plurality of physical_gaming_machines for information transfer;
means for receiving a text or graphical outcome resulting from a play of said selected physical_gaming_machines; and

Deleted: local

Delated: Incal

for generating a payout if said outcome meets predetermined criteria.

I hereby certify that this paper (along with any paper referred to as being attached or enclosed) is being deposited with the U.S. Postal Service on the date shown below with sufficient postage as First Class Mail, in an envelope addressed to: Commissioner for Patents, P.O. Box 1450, Alexandria, VA 22313-1450.

Qated: April 7, 2006

ture: Daniel G. Nguyen

1FW 3714

Docket No.: 47079-00077USPT

(PATENT)

APR 10 2006

IN THE UNITED STATES PATENT AND TRADEMARK OFFICE

In re Patent Application of:

Bradley A. Rose

Application No.: 09/688501

Group Art Unit: 3714

Filed: October 16, 2000

Examiner: A. P. Rada

For: METHOD OF TRANSFERRING GAMING

DATA ON A GLOBAL COMPUTER

NETWORK

TRANSMITTAL LETTER

Commissioner for Patents P.O. Box 1450 Alexandria, VA 22313-1450

Dear Sir:

Enclosed are the following items for filing in connection with the above-referenced Patent Application:

- 1. Statement of substance of interview (6 pages)
- 2. Acknowledgement postcard

The Director is hereby authorized to charge any deficiency in the fees filed, asserted to be filed or which should have been filed herewith (or with any paper hereafter filed in this application by this firm) to our Deposit Account No. 10-0447, under Order No. 47079-00077USPT.

Dated: April 7, 2006

Respectfully submitted,

Daniel G. Nguyen

Registration No.: 42,933

JENKENS & GILCHRIST, A PROFESSIONAL

CORPORATION

225 W. Washington, Ste. 2600 Chicago, Illinois 60606-3418

(312) 425-3900

Attorneys For Applicant

CHICAGO 327593v1 47079-00077

I hereby certify that this paper (along with any paper referred to as being attached or enclosed) is being deposited with the U.S. Postal Service on the date shown below with sufficient postage as First Class Mail, in an envelope addressed to: Commissioner for Patents, P.O. Box 1450, Alexandria, XA 22313-1450.

Dated: April 7, 2006

Signature: _

Daniel G. Nguyen

Docket No.: 47079-00077USPT (PATENT)

APR 1 0 2006

IN THE UNITED STATES PATENT AND TRADEMARK OFFICE

Patent Application of:

Shridhar P. Joshi

Confirmation No: 3225

Application No.: 09/688501

Art Unit: 3714

Filed: October 16, 2000

Examiner: Alex P. Rada

For: METHOD OF TRANSFERRING GAMING

DATA ON A GLOBAL COMPUTER

NETWORK

STATEMENT OF SUBSTANCE OF INTERVIEW

Commissioner for Patents P.O. Box 1450 Alexandria, VA 22313-1450

Dear Sir:

Applicant submits this Statement of Substance of Interview in accordance with 37 CFR 1.133(b), MPEP § 502.03 and § 713.01 for a telephone interview on March 1, 2006, regarding Applicant's proposed claim amendments (reproduced herewith). During said interview, Applicant attempted to explain various player benefits that are available only through the remote gaming system/method of the claimed invention, including the ability to play the same "lucky" gaming machine in both a gaming establishment **and** from at home. No agreement was reached and the proposed amendments were not entered. Applicant thanks the Examiner for the courtesy extended during the telephone interview.

By 6

Dated: April 7, 2006

Respectfully submitted,

Daniel G. Nguyen

Registration No.: 42,933

JENKENS & GILCHRIST, A PROFESSIONAL

CORPORATION

225 W. Washington, Ste. 2600 Chicago, Illinois 60606-3418

(713) 951-3354

(713) 951-3314 Facsimile Attorneys For Applicant

CHICAGO 327583v1 47079-00077

PROPOSED AMENDMENTS DISCUSSED DURING TELEPHONE INTERVIEW

Claims 1-36. (Cancelled)

37. (Currently Amended) A remote gaming method comprising:

accessing, via a remote terminal, a gaming site on a global computer network connected to said remote terminal;

providing, via said remote terminal, personal identification information to said gaming site;

selecting, via said remote terminal, a game of chance from a plurality of <u>physical gaming</u> machines located at a gaming establishment for remote play, said remote terminal being located outside said gaming establishment, <u>said physical gaming machines</u> playable by a player at said gaming establishment;

placing, via said remote terminal, a wager for playing said selected game; and

receiving randomly-generated text or graphical outcome data at said remote terminal for said selected game, said outcome data being generated by one of said plurality of <u>physical</u> gaming machines at said gaming establishment and relayed to said gaming site through a gaming server connected to said gaming site.

38. (Currently Amended) A remote gaming method using a gaming server, a remote terminal, and a gaming site on a global computer network, said gaming server being located at a gaming establishment, said remote terminal being located outside said gaming establishment, said gaming site being provided on said global computer network, the method comprising:

receiving, at said gaming server, personal identification information, game selection information, and wager information from a player accessing said gaming site via said remote terminal, said remote terminal being connected to said global computer network;

randomly generating outcome data at one of a plurality of <u>physical gaming machines</u> communicatively coupled to said gaming server, said outcome data being generated for a game selected according to said game selection information, said plurality of <u>physical gaming machines being located at said gaming establishment and playable by said player at said gaming establishment;</u>

receiving said outcome data at said gaming server; and

transmitting said outcome data from said gaming server to said gaming site for display to said player on said remote terminal in text or graphical form.

39. (Currently Amended) A method for playing a <u>physical</u> gaming machine located inside a gaming establishment from a remote terminal located outside the gaming establishment comprising: establishing a communication link between said remote terminal and a gaming site on a global computer network, said gaming site in communication with a gaming server for collecting outcome data from <u>physical</u> gaming machines located inside the gaming establishment;

selecting a <u>physical gaming</u> machine at said gaming establishment using said remote terminal;

making a wager to play the selected physical gaming machine;

receiving outcome data, including game outcome, at said remote terminal resulting from a play of said <u>physical gaming machine</u>; and

generating a payout if said game outcome meets predetermined criteria.

- 40. (Previously Presented) The method of claim 39 wherein said outcome data comprises information identifying the value of said payout; and further comprising the step of using said payout information to simulate a display of said game outcome at said remote location.
- 41. (Previously Presented) The method of claim 39 further comprising using said outcome data to simulate a display of said game outcome on said remote terminal.
- 42. (Previously Presented) The method of claim 39, wherein said selected gaming machine comprises a slot machine and wherein said game outcome data includes a reel position.
- 43. (Previously Presented) The method of claim 39 wherein said selected gaming machine comprises a video poker machine including a display for displaying a poker hand.
- 44. (Previously Presented) The method of claim 39 wherein said step of receiving outcome data includes receiving outcome data from a plurality of gaming machines for remote play.
- 45. (Previously Presented) The method of claim 44 wherein said step of receiving outcome data includes receiving a gaming machine identifier.

46. (Previously Presented) The method of claim 44 wherein said step of receiving outcome data includes receiving a gaming machine type.

- 47. (Previously Presented) The method of claim 44 wherein said step of receiving outcome data includes receiving player preferences.
- 48. (Previously Presented) The method of claim 39 wherein said selected gaming machine comprises a slot machine and wherein said game outcome comprises information identifying a reel position of said gaming machine; and further comprising the step of using said outcome information to display said reel position on said remote terminal.
- 49. (Previously Presented) The method of claim 39 and further including the steps of receiving a player identifier; and transmitting said player identifier for identification of said player.
- 50. (Previously Presented) The method of claim 39 wherein said game outcome results from the server initiating game play on the selected gaming machine.
- 51. (Previously Presented) The method of claim 39 wherein said game outcome results from the manual game play on the selected gaming machine.

52. (Currently Amended) A remote computer for the remote play of a local physical gaming machine located within a gaming establishment and connected to a gaming server, the remote computer being located outside said gaming establishment, said remote computer connected to a gaming site through a global computing network served by said gaming server, said remote computer comprising:

a microprocessor;

memory connected to said microprocessor and including instructions for controlling said microprocessor; and

said microprocessor being operative with said instructions in said memory to:

receive information identifying a plurality of <u>local-physical gaming machines</u> located within said gaming establishment from a gaming server, <u>said physical gaming machine</u> playable by a player at said gaming establishment;

transmit data selecting of at least one said plurality of local-physical gaming machines for remote play;

receive a text or graphical outcome resulting from a local play of each said selected local <u>physical</u> gaming machine; and

generate a payout if said outcome meets predetermined criteria.

- 53. (Previously Presented) The remote computer of claim 52 wherein said selected gaming machine comprises a slot machine and wherein said outcome includes a reel position.
- 54. (Previously Presented) The remote computer of claim 52 wherein said operation of receiving information includes receiving information selecting at least two of said plurality of local gaming machines for remote play.
- 55. (Previously Presented) The remote computer of claim 52 wherein said operation of receiving information includes receiving a gaming machine identifier.
- 56. (Previously Presented) The remote computer of claim 52 wherein said operation of receiving information includes receiving a gaming machine type.
- 57. (Previously Presented) The remote computer of claim 52 wherein said operation of receiving information includes receiving player preferences.

58. (Previously Presented) The remote computer of claim 52 wherein said selected gaming machine comprises a video poker machine including a display for displaying a poker hand.

- 59. (Previously Presented) The remote computer of claim 52 wherein said outcome comprises data identifying the value of said payout; and further comprising the operation of using said payout data to simulate a display of said outcome at said remote location.
- 60. (Previously Presented) The remote computer of claim 52 wherein said outcome comprises information identifying a reel position of said selected gaming machine; and further comprising the operation of using said outcome data to display said reel position at said remote location.
- 61. (Previously Presented) The remote computer of claim 52 further including the operations of: receiving a player identifier; and transmitting said player identifier for identification of said player.
- 62. (Currently Amended) A remote computer located outside a gaming establishment, said gaming establishment having a plurality of <u>physical gaming machines linked</u> by a gaming server, said remote computer connected to a gaming site through a global computing network served by said gaming server comprising:
 - means for receiving information identifying a plurality of <u>local-physical</u> gaming machines each engaged in play <u>by a player</u> within said gaming establishment;
 - means for transmitting data from said remote computer for selecting at least one of said plurality of local-physical gaming machines for information transfer;
 - means for receiving a text or graphical outcome resulting from a play of said selected local <u>physical</u> gaming machines; and
 - for generating a payout if said outcome meets predetermined criteria.





PATENT

IN THE UNITED STATES PATENT AND TRADEMARK OFFICE

Appl. No.

09/688501

Applicant

Shridhar P. Joshi

Filed

October 16, 2000

Title

METHOD OF TRANSFERRING GAMING DATA ON A GLOBAL

COMPUTER NETWORK

Conf. No.

3225

Art Unit

3714

Examiner

Alex P. Rada

Docket No.

47079-00077

APPEAL BRIEF PURSUANT TO 37 C.F.R. § 41.37

MAIL STOP APPEAL BRIEF—PATENTS

U.S. Patent and Trademark Office Commissioner for Patents P.O. Box 1450 Alexandria, VA 22313-1450

Dear Commissioner:

This Appeal Brief is filed pursuant to Applicant's appeal to the Board of Patent Appeals and Interferences from the final rejection of claims 37-62. The due date for this Appeal Brief is May 6, 2006.

05/12/2006 TBESHAH1 00000022 100447 09688501

01 FC:1402 500.00 DA

TABLE OF CONTENTS

I.	Real Party in Interest	3
П.	Related Appeals and Interferences	4
Ш.	. Status of Claims	5
ΙV	. Status of Amendments	6
V.	Summary of Claimed Subject Matter	7
	A. Summary of Invention	7
	B. Summary of Independent Claim 37	7
	C. Summary of Independent Claim 38	8
	D. Summary of Independent Claim 39	8
	E. Summary of Independent Claim 52	8
	F. Summary of Independent Claim 62	9
	G. Summary of Dependent Claims 46, 47, 50, 56, and 57	10
VI	. Grounds of Rejection to be Reviewed on Appeal	11
VI	I. Argument	12
	A. The Law of Obviousness	12
	B. Rejection of Claims 37 and 38 under 35 U.S.C. § 103	13
	C. Rejection of Claims 39, 52, and 62 under 35 U.S.C. § 103	16
	D. Rejection of Claims 46, 47, 50, 56, and 57 under 35 U.S.C. § 103	18
VI	II. Claims Appendix	20
IX.	. Evidence Appendix	21
v	Palated Proceedings Annendix	22

I. REAL PARTY IN INTEREST

The real party in interest is WMS Gaming Inc., assignee of the above-referenced application, having a place of business at 3401 North California Avenue, Chicago, Illinois 60618.

II. RELATED APPEALS AND INTERFERENCES

There are no other appeals or interferences that will directly affect or be directly affected by or have a bearing on the Board of Patent Appeals and Interferences in the present appeal.

III. STATUS OF CLAIMS

Currently pending 37-62 have been rejected and are the claims being appealed. Claims 1-36 have been cancelled. No claims have been allowed.

IV. STATUS OF AMENDMENTS

No amendments were filed after the final rejection. All previous claim amendments have been entered.

V. SUMMARY OF CLAIMED SUBJECT MATTER

A. Summary of Invention

Applicants' invention is Generally directed to a remote gaming method in which players located outside a casino or gaming establishment may play gaming machines located inside the gaming establishment. See, e.g., p. 3, lines 5-14. As seen in FIG. 1, the remotely located players may access the gaming machines (160, 161, 162) by connecting to a casino web site (130) over the Internet (120) via a remote terminal (110). See, e.g., p. 7, line 21 to p. 8, line 6. The casino web site (130) receives randomly-generated outcome data from the gaming machines (160, 161, 162) through a casino server (140) and provides that outcome data to the remote terminal (110). See, e.g., p. 13, line 3 to p. 14, line 14. Each gaming machine (160, 161, 162) has uniquely identifying characteristics that allow the casino server (140) to distinguish data from that gaming machine (160, 161, 162) from other gaming machines. See, e.g., p. 8, lines 23-25.

To play, the remotely located players simply sign in to the casino web site (130) through the remote terminal (110) and specify one or more player preferences. See, e.g., p. 13, lines 3-12. The player preferences are then transmitted from the casino web site (130) to the casino server (140), which subsequently matches the player preferences to one or more wagering games/gaming machines (160, 161, 162) in the gaming establishment. See, e.g., p. 13, lines 19-29.

B. Summary of Independent Claim 37

Independent claim 37 is directed to a method of accessing a gaming site on a global computer network using a remote terminal. The method comprises, among other things, selecting a game of chance from a plurality of gaming machines located at a gaming establishment for remote play. The method further comprises placing a wager for playing the selected game via the remote terminal and receiving randomly-generated text or graphical outcome data at the remote terminal for the selected game. The outcome data is generated by one of the plurality of gaming machines at the gaming establishment and relayed to the gaming site through a gaming server.

C. Summary of Independent Claim 38

Independent claim 38 is directed to a remote gaming method that uses a gaming server a remote terminal, and a gaming site on a global computer network. The method comprises, among other things, randomly generating outcome data at one of a plurality of gaming machines communicatively coupled to the gaming server. The outcome data is generated for a game selected according to game selection information, the plurality of gaming machines being located at the gaming establishment. The method further comprises receiving the outcome data at the gaming server and transmitting the outcome data from the gaming server to the gaming site for display to the player on the remote terminal in text or graphical form.

The method of claim 38 differs from claim 37 in that it is from the perspective of the gaming establishment, whereas the method of claim 37 is from the perspective of the remote terminal.

D. Summary of Independent Claim 39

Independent claim 39 is directed to a method for playing a gaming machine located inside a gaming establishment from a remote terminal located outside the gaming establishment. The method comprises, among other things, establishing a communication link between the remote terminal and a gaming site on a global computer network. The gaming site is in communication with a gaming server for collecting outcome data from gaming machines located inside the gaming establishment. The method further comprises selecting a gaming machine at the gaming establishment using the remote terminal and making a wager to play the selected gaming machine. Outcome data, including game outcome, is received at the remote terminal resulting from a play of the gaming machine, and a payout is generated if the game outcome meets predetermined criteria.

The method of claim 39 differs from claims 37 and 38 in that it selects a particular gaming machine for remote play instead of a wagering game.

E. Summary of Independent Claim 52

Independent claim 52 is directed to a remote computer for the remote play of a local gaming machine located within a gaming establishment, the remote computer being located

outside the gaming establishment. The remote computer comprises a microprocessor, memory connected to the microprocessor and including instructions for controlling the microprocessor. The microprocessor is operative with the instructions in the memory to receive information identifying a plurality of local gaming machines located within the gaming establishment from a gaming server and to transmit data selecting at least one of the plurality of local gaming machines for remote play. The microprocessor is further operative with the instructions in the memory to receive a text or graphical outcome resulting from a local play of each the selected local gaming machine and generate a payout if the outcome meets predetermined criteria.

Claim 52 differs from the previous independent claims in that it is an apparatus claim, not a method claim.

F. Summary of Independent Claim 62

Independent claim 62 is also directed to a remote computer located outside a gaming establishment. The remote computer comprises means for receiving information identifying a plurality of local gaming machines each engaged in play within the gaming establishment and means for transmitting data from the remote computer for selecting at least one of the plurality of local gaming machines for information transfer. The remote computer further comprises means for receiving a text or graphical outcome resulting from a play of the selected local gaming machines and for generating a payout if the outcome meets predetermined criteria.

Claim 62 differs from claim 52 in that it is written in means-plus-function language and therefore, in accordance with 35 U.S.C. §112, sixth paragraph, must be interpreted to cover only the structures (and equivalents thereof) disclosed in the specification for performing the recited functions. For example, with respect to the "means for receiving information," the recited function is receiving information identifying a plurality of local gaming machines, and the structure disclosed for performing that function is the remote terminal (110) and associated selection buttons, mouse (112), and/or keyboard (114). See, e.g., p. 11, lines 27-30. With respect to the "means for transmitting data," the recited function is transmitting data from the remote computer for selecting at least one of the plurality of local gaming machines, and the structure disclosed for performing that function is the casino web site (130). See, e.g., p. 13, lines 13-18. As for the "means for receiving a text or graphical outcome" and "for generating a

payout," the recited functions are receiving a text or graphical outcome resulting from a play of the selected local gaming machines, and generating a payout if the outcome meets predetermined criteria, respectively. The disclosed structure for performing the recited functions is the casino server (140). See, e.g., p. 14, lines 5-14; p. 15, lines 4-14.

G. Summary of Dependent Claims 46, 47, 50, 56, and 57

Dependent claims 46 and 56 relate to an aspect of the invention where the outcome data includes a gaming machine type.

Claims 47 and 57 relate to an aspect of the invention where the outcome data includes player preferences.

Claim 50 relates to an aspect of the invention where the game outcome results from the gaming server initiating game play on the selected gaming machine.

As discussed below, each of these dependent claims includes subject matter that is not taught or suggested in the prior art.

VI. GROUNDS OF REJECTION TO BE REVIEWED ON APPEAL

Whether claims 37-38 are unpatentable under 35 U.S.C. § 103(a) over U.S. Patent Nos. 6,409,602 to Wiltshire et al. ("Wiltshire") and 6,580,710 to Paravia et al. ("Paravia").

Whether claims 39-62 are unpatentable under 35 U.S.C. § 103(a) over Wiltshire and U.S. Patent No. 6,001,016 to Walker ("Walker").

VII. ARGUMENT

A. The Law of Obviousness

Obviousness requires that all the limitations of a claim must be taught or suggested by the combined prior art references. M.P.E.P. § 2143.03 (citing *In re Royka*, 490 F.2d 981, 985, 180 U.S.P.Q. 580, 583 (C.C.P.A. 1974)). A *prima facie* case of obviousness requires three basic criteria:

First, there must be some suggestion or motivation, either in the references themselves or in the knowledge generally available to one of ordinary skill in the art, to modify the reference or to combine reference teachings. Second, there must be a reasonable expectation of success. Finally, the prior art reference (or references when combined) must teach or suggest all the claim limitations. The teaching or suggestion to make the claimed combination and the reasonable expectation of success must both be found in the prior art, not in applicant's disclosure.

M.P.E.P. § 2143 (citing *In re Vaeck*, 947 F.2d 488, 493, 20 U.S.P.Q.2d 1438, 1442 (Fed. Cir. 1991).

Although a prior art reference may be modified to meet the claimed limitation, the resultant modified reference is not obvious unless the prior art also suggests or motivates the desirability of the modification. *In re Mills*, 916 F.2d 680, 682, 16 U.S.P.Q.2d 1430, 1432 (Fed. Cir. 1990) (citing *In re Gordon*, 733 F.2d 900, 902, 221 U.S.P.Q. 1125, 1127 (Fed. Cir. 1984)). Obviousness cannot "be established using hindsight or in view of the teachings or suggestions of the invention." *Ex parte Maguire*, 2002 WL 1801466, *4 (Bd. Pat. App. & Inter. 2002) (Appendix F) (quoting *Para-Ordnance Mfg. Inc. v. SGS Importers Int'l Inc.*, 73 F.3d 1085, 1087, 37 U.S.P.Q.2d 1237, 1239 (Fed. Cir. 1995), *cert. denied*, 519 U.S. 822 (1996)). Further, the proposed modification cannot render the prior art "unsatisfactory for its intended purpose" nor can it "change the principle of operation" of a reference. M.P.E.P. § 2143.01 (citing *In re Gordon*, 733 F.2d at 902, 221 U.S.P.Q. at 1127 and *In re Ratti*, 270 F.2d 810, 813, 123 U.S.P.Q. 349, 352 (C.C.P.A. 1959)).

Obviousness also requires that a reference be considered as a whole, including those portions that teach away from the Applicant's claimed invention. See W.L. Gore & Assoc., Inc. v. Garlock, Inc., 721 F.3d 1540, 1550-51, 220 U.S.P.Q. 303, 311 (Fed. Cir. 1983) ("[T]he totality

of a reference's teaching must be considered."); see also M.P.E.P. § 2141.02 (stating that prior art must be considered in its entirety including disclosures that teach away from the claims). Indicia of teaching away in a reference gives insight into the question of obviousness. Monarch Knitting Mach. Corp. v. Sulzer Morat GMBH, 139 F.3d 877, 885, 45 U.S.P.Q.2d 1977, 1984 (Fed. Cir. 1998). A prior art reference may be considered to teach away when "a person of ordinary skill, upon reading the reference, would be discouraged from following the path set out in the reference, or would be led in a direction divergent from the path that was taken by the applicant." Monarch Knitting, 139 F.3d at 885, 45 U.S.P.Q.2d at 1984 (quoting In re Gurley, 27 F.3d 551, 553, 31 U.S.P.Q. 1130, 1131 (Fed. Cir. 1994)).

B. Rejection of Claims 37 and 38 under 35 U.S.C. § 103

1. Wiltshire and Paravia do not teach or suggest remote play of a game of chance from a plurality of "gaming machines" in a gaming establishment.

A *prima facie* case of obviousness has not been established for claims 37 and 38 because Wiltshire and Paravia fail to teach or suggest remote play of a game of chance from a plurality of "gaming machines" in a gaming establishment. Such remote play allows players to play the game of chance without having to be present at the gaming establishment.

There are inherent advantages to being able to play a game of chance from an actual, real-life gaming machine in a gaming establishment without having to be present at the gaming establishment. For example, players may have a preference for the games of chance from gaming machines at a particular gaming establishment. Possibly, the players were very "lucky" during their last visit to the gaming establishment. The invention recited in claims 37 and 38 allows the players to play a game of chance from the very same gaming machines without having to be present at the gaming establishment.

Casino operators also benefit. As stated in the specification, resources are required to operate the gaming machines, including capital investment in each gaming machine, electricity to run the gaming machines, and maintenance of wear on the gaming machines resulting from game play. See, e.g., p. 15, line 31 to p. 6, line 2. By making existing gaming machines at the gaming establishment available to players located outside the casino, the casino operators can increase revenue without investing in new gaming machines. Moreover, the existing gaming machines

have already completed regulatory review and would not need to do so again for remote play, thus providing further cost savings to the casino operators.

None of the above benefits are available in Wiltshire. This is because Wiltshire does not teach or suggest remote play of a game of chance from a plurality of gaming machines in a gaming establishment. In contrast, Wiltshire teaches a computer gaming system involving a host/server computer connected to a plurality of remote client/terminal computers. See, e.g., col. 3, lines 61-66. One or more game programs are executed on the server/host computer for playing casino games. See, e.g., col. 4, lines 35-38; col. 5, lines 45-50. The one or more game programs generate casino game images that are then transferred from the server/host computer to the client/terminal computers. See, e.g., col. 7, lines 18-22. But while the computer gaming system of Wiltshire allows remote play of a game of chance, the game of chance comes from the server/host computer, not gaming machines in a gaming establishment.

Paravia also fails to teach or suggest remote play of a game of chance from a plurality of gaming machines in a gaming establishment. To the contrary, Paravia merely teaches a system for allowing players to place wagers on various sporting events over the Internet. See, e.g., col. 9, lines 62-65. Examples of such sporting events include basketball games, auto-racing events, to boating events, political polling results, jury trials, impeachment hearings, and the like. See, e.g., col. 9, lines 25-42. Such events involve a certain level of skill (i.e., the outcomes are not purely random because the player's knowledge influences their wager) and are therefore not considered by persons having ordinary skill in the art to be games of chance. Nowhere does Paravia teach or suggest remote play of games of chance, much less games of chance from gaming machines in a gaming establishment.

2. Wiltshire's "host/server computer" executing casino software is not functionally equivalent to "gaming machines" in a gaming establishment.

The Examiner attempts to gloss over the above differences between Wiltshire's host/server computer executing casino software and the claimed games of chance on a plurality of gaming machines in a gaming establishment by stating that the two are "functionally equivalent." See, e.g., Office Action mailed November 2, 2005, p. 9, lines 10-19; Advisory Action Mailed January 25, 2006, p. 2, lines 9-17. However, when viewed from a sufficiently broad

perspective, almost anything may be functionally equivalent to almost anything else. For example, an airplane is functionally equivalent to a hot air balloon in that both are machines capable of flight, but the two function on entirely different principles. Therefore, to establish a *prima facie* case of functional equivalency, the Examiner must comply with M.P.E.P. § 2144.06, reproduced in part below:

In order to rely on equivalence as a rationale supporting an obviousness rejection, **the equivalency must be recognized in the prior art**, and cannot be based on applicant's disclosure or the mere fact that the components at issue are functional or mechanical equivalents. *In re Ruff*, 256 F.2d 590, 118 U.S.P.Q. 340 (C.C.P.A. 1958).

(Emphasis added.)

In the present case, nothing in Wiltshire suggests that a host/server computer executing casino software is recognized in the prior art as functionally equivalent to games of chance on a plurality of gaming machines in a gaming establishment. Nor has the Examiner produced any other prior art evidence that a person of ordinary skill in the art recognizes such a functional equivalency. Without this showing, Applicant respectfully submits there can be no basis for a rejection under functionally equivalency.

Moreover, the invention recited in claims 37 and 38 operates on entirely different principles than the remote gaming system of Wiltshire. For example, the claimed invention is considered to be a "distributed" system insofar as each gaming machine generates its own outcome data. Therefore, each gaming machine must be uniquely identifiable from other gaming machines in order to avoid mixing the outcome data. *See, e.g., p. 8, lines 23-25.* The remote gaming system of Wiltshire, on the other hand, is considered to be a "centralized" system insofar as all outcome data is generated by the host/server computer. As such, an entirely different set of protocols is needed, one that does not include a unique identification for the host/server computer.

3. Summary of Arguments for claims 37 and 38.

Based on the foregoing, the Examiner's position fails because (i) Wiltshire and Paravia do not teach or suggest remote play of a game of chance from a plurality of "gaming machines" in a gaming establishment, and (ii) Wiltshire's "host/server computer" executing casino software

is not functionally equivalent to "gaming machines" in a gaming establishment. Accordingly, Applicant respectfully request withdrawal of the rejection of claims 37 and 38 under 35 U.S.C. § 103.

C. Rejection of Claims 39, 52, and 62 under 35 U.S.C. § 103

1. Wiltshire and Walker fail to teach or suggest selecting a gaming machine within a gaming establishment from "a remote terminal located outside the gaming establishment."

A prima facie case of obviousness has not been established for claims 39, 52, and 62 for the reasons stated above with respect to claims 37 and 39, and also because Wiltshire and Walker fail to teach or suggest "selecting a gaming machine" in a gaming establishment from a remote terminal located outside the gaming establishment. Such an arrangement is particularly useful where a player located outside the gaming establishment has a preference for one or more of the gaming machines inside the gaming establishment, possibly because the player developed an emotional attachment to the gaming machine on a previous visit to the gaming establishment. For example, the gaming establishment may have 20 slot machines on its premises, and the player may have developed a preference for a particular one of these slot machines during his/her previous visit. The invention claimed in claims 39, 52, and 62 allows the player to select that particular slot machine for remote play after he/she leaves the gaming establishment.

As explained above, Wiltshire teaches a computer gaming system involving a host/server computer connected to a plurality of remote client/terminal computers. See, e.g., col. 3, lines 61-66. One or more game programs are executed on the server/host computer for playing casino games. See, e.g., col. 4, lines 35-38; col. 5, lines 45-50. The one or more game programs generate casino game images that are then transferred from the server/host computer to the client/terminal computers. See, e.g., col. 7, lines 18-22. The images illustrate various casino games supported by the computer gaming system. See, e.g., col. 8, lines 49-51.

Each of the available casino games is represented by an image of a "virtual button" that the player may Actually to play that casino game. See, e.g., col. 8, lines 51-55. But while the computer gaming system of Wiltshire allows players to select a casino game for remote play, nowhere does Wiltshire even teach or suggest selecting a gaming machine, much less selecting a gaming machine within a gaming establishment from a remote terminal located

outside the gaming establishment. Stated another way, Wiltshire does not distinguish between the individual gaming machines, such as slot machine A versus slot machine B (which may be the same type of slot machine), only the types of casino games, such as blackjack versus poker.

Walker also fails to teach or suggest selecting a gaming machine within the gaming establishment from a remote terminal located outside the gaming establishment. In Walker, multiple slot machines are in communication with a slot network server that, in turn, is in communication with a plurality of remote wagering terminals. See, e.g., col. 3, line 60 to col. 4, line 2. Each slot machine communicates outcome data to the slot network server, and the slot network server relays the outcome data to the remote wagering terminals. See, e.g., col. 10, lines 31-35.

However, Walker appears to teach that the remote wagering terminal is located right there on the premises of the gaming establishment. For example, Walker teaches that "each" remote wagering terminal has a hopper for dispensing coins. See, e.g., col. 7, lines 54-56. Such a hopper would need to be maintained and refilled from time to time with an appropriate amount of coins. It would be extremely difficult to effect such maintenance unless the remote wagering terminal was located right there on the premises. This positions is further supported by the statement in Walker that the player will be provided with a "map of all slots machines." See, e.g., col. 9, lines 36-38. Such a map would only be useful if the player (hence, the remote wagering terminal) was right there on the premises. In addition, Walker teaches that the player is able to enter (on the remote wagering terminal) the ID number of each slot machine because each slot machine prominently displays an ID tag. See e.g., col. 9, lines 33-38. Clearly, the player (hence, the remote wagering terminal) must be on the premises with the slot machines in order to be able to see the ID tags. Thus, Walker fails to teach or suggest selecting a gaming machine within a gaming establishment from a remote terminal located outside the gaming establishment.

2. Wiltshire and Walker fail to teach or suggest "relaying outcome data" through a gaming site.

Wiltshire fails to teach or suggest relaying outcome data through a gaming site. The Examiner contends that the "website" in FIG. 3 of Wiltshire is a gaming site. Office Action mailed November 2, 2005, p. 8, lines 6-11. However, Wiltshire teaches very clearly that the

website is merely a software download site for downloading the client/terminal software. For example, Wiltshire states that once the software is installed on the client/terminal computer, the client/terminal computer connects to the host/server computer, **not to the website**. See, e.g., col. 8, lines 27-31. Nowhere does Wiltshire teach or suggest relaying outcome data through the website. Indeed, after its mention in col. 8, lines 27-31, the website is never referenced again throughout the remainder of Wiltshire.

Walker also fails to teach or suggest relaying outcome data through a gaming site. To the contrary, as can be seen in FIG. 1, Walker teaches that the remote wagering terminals are connected directly to the slot network server via a local area network. See, e.g., col. 4, lines 2-5. Indeed, a full text search of Walker for the term "website" or even just "site" returned zero hits.

3. Summary of Arguments for claims 39, 52, and 62.

Based on the foregoing, the Examiner's position fails because (i) Wiltshire and Walker fail to teach or suggest selecting a gaming machine within a gaming establishment from a remote terminal located outside the gaming establishment, and (ii) Wiltshire and Walker fail to teach or suggest "relaying outcome data" through a gaming site. Accordingly, Applicant respectfully request withdrawal of the rejection of claims 39, 52, and 62 under 35 U.S.C. §103.

D. Rejection of Claims 46, 47, 50, 56, and 57 under 35 U.S.C. § 103

1. Walker fails to teach or suggest outcome data that includes a "gaming machine type," as required by claims 46 and 56.

A prima facie case of obviousness has not been established against dependent claims 46 and 56 because Walker fails to teach or suggest outcome data that includes a gaming machine type. For example, Walker teaches that the outcome data may include whether the player has won or lost, the amount won (if any), the amount of lost (if any), and the visual representation of the outcome of a play on the slot machine, such as the positions of the reels. See, e.g., col. 4 lines 13-17. However, nowhere does Walker teach or suggest that the outcome data may include a gaming machine type.

2. Walker fails to teach or suggest outcome data that includes "player preferences," as required by claims 47 and 57.

A prima facie case of obviousness has also not been established against dependent claims 47 and 57 because Walker fails to teach or suggest outcome data that includes player preferences. As mentioned above, Walker teaches outcome data that may include whether the player has won or lost, the amount won (if any), the amount lost (if any), and the visual representation of the outcome of a play on the slot machine, such as the positions of the reels. See, e.g., col. 4 lines 13-17. However, nowhere does Walker teach or suggest that the outcome data may include player preferences.

3. Walker fails to teach or suggest a gaming server initiating game play, as required by claims 50.

Finally, a *prima facie* case of obviousness has not been established against dependent claim 50 because Walker fails to teach or suggest the gaming server initiating game play on the selected gaming machine. For example, Walker teaches that the slot network server selects slot machines that are currently being play by players physically present at the slot machines for remote play in order to obtain live outcome data. *See, e.g., col. 10, lines 16-19*. Therefore, the players physically present at the slot machines are the ones who initiate game play, **not the slot network server**. The slot network server simply taps into the live outcome data from the slot machines and relays that data to the remote wagering terminals.

VIII. CLAIMS APPENDIX

A copy of the currently pending claims is attached as Appendix A.

IX. EVIDENCE APPENDIX

Copies of the Wiltshire, Paravia, and Walker patents are attached as Appendices B, C and D, respectively. A copy of an Office Action mailed November 2, 2005, finally rejecting the claims is attached as Appendix E. A copy of an Advisory Action mailed January 25, 2006, maintaining the rejections is attached as Appendix F.

X. RELATED PROCEEDINGS APPENDIX

None.

Customer No. 30223

Appl. No. 09/688501 Appeal Brief

CONCLUSION

For at least the foregoing reasons, the final rejection of all the appealed claims should be reversed.

A check in the amount of \$500.00 is enclosed herewith as required by 37 C.F.R. § 41.20(b)(2) for filing this Appeal Brief. The Commissioner is authorized to charge any additional fees inadvertently omitted that may be required (except the issue fee) now or during the pendency of this application to JENKENS & GILCHRIST, P.C. Deposit Account No. 10-0447 (47079-00077).

The PTO did not receive the following listed Item(s) a check 4 5 500-

Date: May 8, 2006

Respectfully submitted,

Daniel G. Nguyen Reg. No. For 2,933

JENKENS & GILCHRIST, P.C. 225 West Washington Street

Suite 2600

Chicago, IL 60606-3418

(713) 951-3354

(713) 951-3314 (fax)

ATTORNEYS FOR APPLICANTS



TRANSMITT		ket No. 00077USPT				
In re Application of: Shrid	har P. Joshi					
Application No.	Filing Date		aminer	Group Art Unit		
09/688501	October 16, 2000		P. Rada	3714		
Invention: METHOD OF TRANSFERRING GAMING DATA ON A GLOBAL COMPUTER NETWORK						
	TO THE COMMISSIONER	R OF PATEN	TS:			
filed: March 6, 2006	Appeal Brief in this applicatio	on, with respe	ect to the Notice	of Appeal		
The fee for filing this Appea x Large Entity	Brief is \$500.00 Small Entity	•				
A petition for extension	n of time is also enclosed.					
The fee for the extension	of time is			·		
A check in the amoun	t of is	enclosed.				
Charge the amount of This sheet is submitted	f the fee to Deposit Account Ned in duplicate.	No1	0-0447			
Payment by credit car	rd. Form PTO-2038 is attach	ed.				
	y authorized to charge any ac nt to Deposit Account No. d in duplicate.	Iditional fees 10-044		uired or		
Daniel May	mgm.	0	oated:N	Лау 8, 2006		
Daniel G. Nguyen Attorney Reg. No.: 42 JENKENS & GILCHRIS CORPORATION 225 W. Washington, Ste Chicago, Illinois 60606- (713) 951-3354	T, A PROFESSIONAL e. 2600					

CHICAGO 329527v1 47079-00077

APPENDIX A - CLAIMS ON APPEAL

Claims 1-36. (Cancelled)

- 37. (Previously Presented) A remote gaming method comprising:
 - accessing, via a remote terminal, a gaming site on a global computer network connected to said remote terminal;
 - providing, via said remote terminal, personal identification information to said gaming site;
 - selecting, via said remote terminal, a game of chance from a plurality of gaming machines located at a gaming establishment for remote play, said remote terminal being located outside said gaming establishment;
 - placing, via said remote terminal, a wager for playing said selected game; and receiving randomly-generated text or graphical outcome data at said remote terminal for said selected game, said outcome data being generated by one of said plurality of gaming machines at said gaming establishment and relayed to said gaming site through a gaming server connected to said gaming site.

- 38. (Previously Presented) A remote gaming method using a gaming server, a remote terminal, and a gaming site on a global computer network, said gaming server being located at a gaming establishment, said remote terminal being located outside said gaming establishment, said gaming site being provided on said global computer network, the method comprising:
 - receiving, at said gaming server, personal identification information, game selection information, and wager information from a player accessing said gaming site via said remote terminal, said remote terminal being connected to said global computer network;
 - randomly generating outcome data at one of a plurality of gaming machines communicatively coupled to said gaming server, said outcome data being generated for a game selected according to said game selection information, said plurality of gaming machines being located at said gaming establishment;

receiving said outcome data at said gaming server; and

transmitting said outcome data from said gaming server to said gaming site for display to said player on said remote terminal in text or graphical form.

- 39. (Previously Presented) A method for playing a gaming machine located inside a gaming establishment from a remote terminal located outside the gaming establishment comprising:
 - establishing a communication link between said remote terminal and a gaming site on a global computer network, said gaming site in communication with a gaming server for collecting outcome data from gaming machines located inside the gaming establishment;

selecting a gaming machine at said gaming establishment using said remote terminal; making a wager to play the selected gaming machine;

receiving outcome data, including game outcome, at said remote terminal resulting from a play of said gaming machine; and

generating a payout if said game outcome meets predetermined criteria.

- 40. (Previously Presented) The method of claim 39 wherein said outcome data comprises information identifying the value of said payout; and further comprising the step of using said payout information to simulate a display of said game outcome at said remote location.
- 41. (Previously Presented) The method of claim 39 further comprising using said outcome data to simulate a display of said game outcome on said remote terminal.
- 42. (Previously Presented) The method of claim 39, wherein said selected gaming machine comprises a slot machine and wherein said game outcome data includes a reel position.
- 43. (Previously Presented) The method of claim 39 wherein said selected gaming machine comprises a video poker machine including a display for displaying a poker hand.

- 44. (Previously Presented) The method of claim 39 wherein said step of receiving outcome data includes receiving outcome data from a plurality of gaming machines for remote play.
- 45. (Previously Presented) The method of claim 44 wherein said step of receiving outcome data includes receiving a gaming machine identifier.
- 46. (Previously Presented) The method of claim 44 wherein said step of receiving outcome data includes receiving a gaming machine type.
- 47. (Previously Presented) The method of claim 44 wherein said step of receiving outcome data includes receiving player preferences.
- 48. (Previously Presented) The method of claim 39 wherein said selected gaming machine comprises a slot machine and wherein said game outcome comprises information identifying a reel position of said gaming machine; and further comprising the step of using said outcome information to display said reel position on said remote terminal.
- 49. (Previously Presented) The method of claim 39 and further including the steps of receiving a player identifier; and transmitting said player identifier for identification of said player.
- 50. (Previously Presented) The method of claim 39 wherein said game outcome results from the server initiating game play on the selected gaming machine.
- 51. (Previously Presented) The method of claim 39 wherein said game outcome results from the manual game play on the selected gaming machine.

52. (Previously Presented) A remote computer for the remote play of a local gaming machine located within a gaming establishment and connected to a gaming server, the remote computer being located outside said gaming establishment, said remote computer connected to a gaming site through a global computing network served by said gaming server, said remote computer comprising:

a microprocessor;

memory connected to said microprocessor and including instructions for controlling said microprocessor; and

said microprocessor being operative with said instructions in said memory to:

receive information identifying a plurality of local gaming machines located within said gaming establishment from a gaming server;

transmit data selecting of at least one said plurality of local gaming machines for remote play;

receive a text or graphical outcome resulting from a local play of each said selected local gaming machine; and

generate a payout if said outcome meets predetermined criteria.

- 53. (Previously Presented) The remote computer of claim 52 wherein said selected gaming machine comprises a slot machine and wherein said outcome includes a reel position.
- 54. (Previously Presented) The remote computer of claim 52 wherein said operation of receiving information includes receiving information selecting at least two of said plurality of local gaming machines for remote play.

- 55. (Previously Presented) The remote computer of claim 52 wherein said operation of receiving information includes receiving a gaming machine identifier.
- 56. (Previously Presented) The remote computer of claim 52 wherein said operation of receiving information includes receiving a gaming machine type.
- 57. (Previously Presented) The remote computer of claim 52 wherein said operation of receiving information includes receiving player preferences.
- 58. (Previously Presented) The remote computer of claim 52 wherein said selected gaming machine comprises a video poker machine including a display for displaying a poker hand.
- 59. (Previously Presented) The remote computer of claim 52 wherein said outcome comprises data identifying the value of said payout; and further comprising the operation of using said payout data to simulate a display of said outcome at said remote location.
- 60. (Previously Presented) The remote computer of claim 52 wherein said outcome comprises information identifying a reel position of said selected gaming machine; and further comprising the operation of using said outcome data to display said reel position at said remote location.
- 61. (Previously Presented) The remote computer of claim 52 further including the operations of: receiving a player identifier; and transmitting said player identifier for identification of said player.

- 62. (Previously Presented) A remote computer located outside a gaming establishment, said gaming establishment having a plurality of gaming machines linked by a gaming server, said remote computer connected to a gaming site through a global computing network served by said gaming server comprising:
 - means for receiving information identifying a plurality of local gaming machines each engaged in play within said gaming establishment;
 - means for transmitting data from said remote computer for selecting at least one of said plurality of local gaming machines for information transfer;
 - means for receiving a text or graphical outcome resulting from a play of said selected local gaming machines; and

for generating a payout if said outcome meets predetermined criteria.



United States Patent and Trademark Office

APPLICATION NO.	FILING DATE	FIRST NAMED INVENTOR	ATTORNEY DOCKET NO.	CONFIRMATION NO
09/688,501	10/16/2000	Shridhar P. Joshi	47079-00077	3225
30223	7590 11/02/2005		EXAM	INER
	& GILCHRIST, P.C.		RADA,	ALEX P
225 WEST V SUITE 2600	VASHINGTON	neceiven	ART UNIT	PAPER NUMBER
CHICAGO,	IL 60606	NOV o # 200E	3713	
		NOV 9 7 2005	DATE MAILED: 11/02/200	5
*		CHICACKETINA		

Please find below and/or attached an Office communication concerning this application or proceeding.

DOCKETED

INIT. JR DATE: 11/4/05
Resp. toprowke
ACTION: DATE: 1/2/06
Final Rej. Die 2/2/06
Final Rej. Deadline 5/2/06

PTO-90C (Rev. 10/03)

•	Application No.	Applicant(s)
	09/688,501	JOSHI, SHRIDHAR P.
Office Action Summary	Examiner	Art Unit
-	Alex P. Rada	3713
The MAILING DATE of this communication a		correspondence address -
Period for Reply		(a) an Tillen (a) BAVO
A SHORTENED STATUTORY PERIOD FOR REP WHICHEVER IS LONGER, FROM THE MAILING Extensions of time may be available under the provisions of 37 CFR 1 after SIX (6) MONTHS from the mailing date of this communication. If NO period for reply is specified above, the maximum statutory perio Failure to reply within the set or extended period for reply will, by state Any reply received by the Office later than three months after the mail earned patent term adjustment. See 37 CFR 1.704(b).	DATE OF THIS COMMUNICATIO .136(a). In no event, however, may a reply be tid d will apply and will expire SIX (6) MONTHS from the cause the application to become ABANDON	N. mely filed n the mailing date of this communication. ED (35 U.S.C. § 133).
Status		
1) Responsive to communication(s) filed on 25		
	is action is non-final.	
3) Since this application is in condition for allow	ance except for formal matters, pr	osecution as to the ments is
closed in accordance with the practice under	Ex parte Quayle, 1935 C.D. 11, 4	33 O.G. 213.
Disposition of Claims		
4) Claim(s) 37-62 is/are pending in the applicat	ion.	
4a) Of the above claim(s) is/are withdo	awn from consideration.	
5) ☐ Claim(s) is/are allowed.	•	
6) Claim(s) <u>37-62</u> is/are rejected.		
7) Claim(s) is/are objected to. 8) Claim(s) are subject to restriction and	/or election requirement	
8) Claim(s) are subject to restriction and	701 election requirement	
Application Papers		
9)☐ The specification is objected to by the Exami	ner.	
10) The drawing(s) filed on is/are: a) a	ccepted or b) objected to by the	Examiner.
Applicant may not request that any objection to the	e drawing(s) be held in abeyance. Se	ee.37 CFR 1.85(a).
Replacement drawing sheet(s) including the corre	ection is required if the drawing(s) is of	e Action or form PTO-152
11) The oath or declaration is objected to by the	Examiner. Note the attached Office	e Action of format 10-102.
Priority under 35 U.S.C. § 119		
12) Acknowledgment is made of a claim for foreign	gn priority under 35 U.S.C. § 119(a	a)-(d) or (f).
a) ☐ All b) ☐ Some * c) ☐ None of:		r
1 Certified copies of the priority docume	nts have been received.	
2. Certified copies of the priority docume	nts have been received in Applica	tion No.
3. Copies of the certified copies of the pr	ionty documents have been received	ed in this National Stage
application from the International Bure	eau (PCT Rule 17.2(a)).	red
* See the attached detailed Office action for a li	or or the certified cobies flor receiv	· • • • • • • • • • • • • • • • • • • •
Attachment(s)	<u>"</u> П	o. (DTO 442)
1) Notice of References Cited (PTO-892) 2) Notice of Draftsperson's Patent Drawing Review (PTO-948)	4) Interview Summar Paper No(s)/Mail [Date
Notice of Draftsperson's Patent Drawing Review (F10340) Information Disclosure Statement(s) (PTO-1449 or PTO/SB/0	,0)	Patent Application (PTO-152)
Paper No(s)/Mail Date	6)	
U.S. Patent and Trademark Office PTOL-326 (Rev. 7-05) Office	Action Summary F	Part of Paper No./Mail Date 20051017

Application/Control Number: 09/688,501

Art Unit: 3713

DETAILED ACTION

In response to the amendment filed July 25, 2005 in which the applicant had previously canceled claims 1-21, and 35-36, cancels claims 22-34, submits arguments and claims 37-62 are pending in this application.

Claim Rejections - 35 USC § 103

- 1. The following is a quotation of 35 U.S.C. 103(a) which forms the basis for all obviousness rejections set forth in this Office action:
 - (a) A patent may not be obtained though the invention is not identically disclosed or described as set forth in section 102 of this title, if the differences between the subject matter sought to be patented and the prior art are such that the subject matter as a whole would have been obvious at the time the invention was made to a person having ordinary skill in the art to which said subject matter pertains. Patentability shall not be negatived by the manner in which the invention was made.
- 2. Claims 37-38 are rejected under 35 U.S.C. 103(a) as being unpatentable over Wiltshire et al. (US 6,409,602) in view of Paravia et al. (US 6,508,710).
- 3. Wiltshire et al discloses the following:

Accessing via a remote terminal (client/terminal), a gaming site (310 of figure 3) on a global computer network (column 8, lines 15-34) connected to the remote terminal (client/terminal), selecting a game of chance from a plurality of gaming machine located at a gaming establishment for remote play (figures 4b-9D), the remote terminal being located outside the gaming establishment, placing a wager for playing the selected game and receiving randomly-generated text or graphical outcome data at the remote terminal for the selected game the outcome data being generated by one of the plurality of gaming machines at the gaming establishment and relayed to the gaming site through a gaming server connected to the gaming site,

Application/Control Number: 09/688,501

Art Unit: 3713

in which the examiner interprets the server/host containing the different programs and data of the different chance game to be a functional equivalent to placing a wager for playing the selected game and receiving randomly-generated text or graphical outcome data at the remote terminal for the selected game the outcome data being generated by one of the plurality of gaming machines at the gaming establishment and relayed to the gaming site through a gaming server connected to the gaming site (column 7, lines 7-56 and figures 2-3) as recited in claims 37-38.

Wiltshire et al does expressly disclose the following:

Providing via the remote terminal, personal identification information to the gaming site as recited in claims 37-38.

Paravia et al teaches the following:

Providing via the remote terminal, personal identification information to the gaming site (column 6, lines 49-55 and item 142 of figure 2) as recited in claims 37-38. By having providing personal identification information to the gaming site, one of ordinary skill in the art would provide a verification and permission to game players that are permitted to play.

Therefore, it would have been obvious to one of ordinary skill in the art at the time of the invention was made to modify Wiltshire et al to include personal identification information to the gaming site as taught Paravia et al to provide a verification and permission to game players that are permitted to play.

- 4. Claims 39-62 are rejected under 35 U.S.C. 103(a) as being unpatentable over Wiltshire et al. (US 6,409,602) in view of Walker et al. (US 6,001,016).
- 5. Wiltshire et al discloses the following:

Establishing a communication link between the remote terminal (client/terminal) and a gaming site (310 of figure 3) on a global computer network (column 8, lines 15-34), the gaming site in communication with a gaming server (server/host), selecting a gaming machine (figures 4B-9D) at the gaming establishment using the remote terminal, making a wager to play the selected gaming machine, receiving outcome data, including game outcome at the remote terminal resulting from a play of the gaming machine (figures 4B-9D), and generating a payout if the game outcome meets predetermined criteria (figure 4B, column 7, lines 7-56, and column 8, lines 15-34) as recited in claim 39.

The game outcome resulting from the server initiating game play on the selected gaming machine (column 8, lines 42-65) as recited in claim 50.

The remote computer having a microprocessor, memory connected to the microprocessor and including instruction s for controlling the microprocessor, and the microprocessor being operative with the instructions in the memory to receive information identifying a plurality of local gaming machine located within the gaming establishment from a gaming server, receive a text or graphical outcome resulting from a local play of each of the selected gaming machines and generate payout if the outcome meets predetermined criteria (figures 4B-9D, column 6, line 44 — column 7, line 6, column 7, lines 7-56, and column 8, lines 15-34) as recited in claim 52.

The gaming server having means for receiving information identifying a plurality of gaming machines (figures 4B-9D) each engaged in play within the gaming establishment, means for receiving a text or graphical outcome resulting from a ply of the selected gaming machines and means for generating a payout if the outcome

meets predetermined criteria (figures 4B-9D, column 6, line 44 – column 7, line 6, column 7, lines 7-56, and column 8, lines 15-34) as recited in claim 62.

Wiltshire et al does not expressly disclose the following:

The gaming server collecting outcome data from the gamine machines located inside the gaming establishment as recited in claims 39, 52 and 62.

The outcome data having information identifying the value of the payout and simulate a display of the game outcome at the remote location as recited in claims 40 and 59.

The outcome data to simulate a display of the game outcome on the remote terminal as recited in claim 41.

The selected gaming machine is a slot machine wherein the outcome data includes reel position as recited in claims 42, 48, 53, and 60.

The selected gaming machine is a video poker machine including a display for displaying a poker hand as recited in claims 43 and 58.

The receiving outcome data includes receiving outcome data from a plurality of gaming machine form remote play as recited in claim 44.

The outcome data includes a gaming machine identifier and gaming machine type as recited in claim 45-46 and 55-56.

The outcome data including receiving player preferences as recited in claims 47 and 57.

A player identifier and transmitting the player identifier for identification of the player as recited in claims 49 and 61.

Walker et al teaches the following:

The gaming server collecting outcome data from the gaming machines located inside the gaming establishment (figure 1) as recited in claims 39, 52 and 62.

The outcome data having information identifying the value of the payout and simulate a display of the game outcome at the remote location (column 5, lines 33-37) as recited in claims 40 and 59.

The outcome data to simulate a display of the game outcome on the remote terminal (column 5, lines 33-37) as recited in claim 41.

The selected gaming machine is a slot machine wherein the outcome data includes reel position (column 5, lines 33-37) as recited in claims 42, 48, 53-54, and 60.

The selected gaming machine is a video poker machine including a display for displaying a poker hand (column 5, lines 33-37) as recited in claims 43 and 58.

The receiving outcome data includes receiving outcome data from a plurality of gaming machine form remote play (column 6, lines 45-56) as recited in claim 44.

The outcome data includes a gaming machine identifier and gaming machine type (figure 5 and column 6, lines 31-44) as recited in claim 45-46 and 55-56.

The outcome data including receiving player preferences (column 6, lines 8-30) as recited in claims 47 and 57.

A player identifier and transmitting the player identifier for identification of the player (column 6, lines 8-30) as recited in claims 49 and 61.

The outcome results from the manual game play on the selected gaming machine (summary) as recited in claim 51. By transmitting data from the gaming machine located in the gaming establishment, one of ordinary skill in the art would

Application/Control Number: 09/688,501

Art Unit: 3713

provide a system that does not require human intervention and live video transmission of the game being played.

Therefore, it would have been obvious to one of ordinary skill in the art at the time of the invention was made to modify Wiltshire et al to include the gaming server collecting outcome data from the gamine machines located inside the gaming establishment, the outcome data having information identifying the value of the payout and simulate a display of the game outcome at the remote location, the outcome data to simulate a display of the game outcome on the remote terminal, the selected gaming machine is a slot machine wherein the outcome data includes reel position, the selected gaming machine is a video poker machine including a display for displaying a poker hand, the receiving outcome data includes receiving outcome data from a plurality of gaming machine form remote play, the outcome data includes a gaming machine identifier and gaming machine type, the outcome data including receiving player preferences, and a player identifier and transmitting the player identifier for identification of the player as taught by Walker et al to provide a system that does not require human intervention and live video transmission of the game being played.

Response to Arguments

6. Applicant's arguments filed July 25, 2005 have been fully considered but they are not persuasive.

Applicant contends that the Wiltshire reference lacks a garning site and the "access website" in figure 3 is merely a software download site for downloading the installation software. Once the

Application/Control Number: 09/688,501

Art Unit: 3713

software is installed, the website 310 contribute nothing else to Wiltshire (i.e., provides no gaming data or information to the client/terminal). The Wilshire reference does not disclose the user of two separate intermediate nodes – a gaming server and a gaming site – between the gaming machines and the remote gaming terminal. The outcome data from the gaming machine passes through two separate intermediate noted before arriving at the gaming terminal.

In response the Wiltshire reference does disclose a gaming site (website) in figure 3, item 310. Wiltshire discloses in col. 8, lines 15-34 that a user accesses a website (gaming site) using a web browser such as Internet Explorer, Netscape Navigator or the like and downloads the program from the website (gaming site). The gaming data or information to the client/terminal is executed from the server/host computer, which updates the state (randomly-generated or graphical outcome data) of the game accordingly (col. 7, lines 7-44 and figure 2).

In response to applicant's argument that the references fail to show certain features of applicant's invention, it is noted that the features upon which applicant relies (i.e., two separate intermediate nodes, a real gaming machine) are not recited in the rejected claim(s). Although the claims are interpreted in light of the specification, limitations from the specification are not read into the claims. See *In re Van Geuns*, 988 F.2d 1181, 26 USPQ2d 1057 (Fed. Cir. 1993). The Wiltshire reference does disclose data passing through two separate intermediate nodes. Figure 1A discloses a first node being the network interface (115), which may access the Internet or a particular website on the Internet and the second node is the server/host (110).

Applicant contends that the host/server computer executing casino game programs is not a functionally equivalent to the gaming machines in a gaming establishment. Any evidence from Wiltshire or any other art recognizes a virtual gaming machine to be functionally equivalent to a gaming machine in a gaming establishment.

Page 8

Application/Control Number: 09/688,501 Page 9

Art Unit: 3713

In response to applicant's arguments that the host/server computer executing casino game programs is not a functional equivalent to a gaming machine in a gaming establishment, it is noted that a gaming machine at a gaming establishment is just a computer that runs a program either on the gaming machine or communication to a server like in Walker (6,001,016), Karmarkar (6,508,709), and Paravia (6,508,710) to name a few. Since a physical embodiment of various games have been re-implement into microcomputer-based video gaming stations for the last 20 years (Wiltshire-background), it is obvious to a person of ordinary skill in the art would recognize that gaming machine can be re-implemented into a video gaming system, which is nothing more than a cabinet having a monitor, a program either on the gaming machine or communication to a server, and some means of accepting and dispensing wagers. When a gaming machine calculates the game results on the gaming machine at a gaming site, the functional equivalent to that would be a gaming machine running a program and the calculations are carried out on a sever located at a gaming a site and routed back to the gaming machine at the gaming site. The only difference is the gaming results are calculated on the server and communicated back to the gaming machine instead of calculating the gaming results at the gaming machine itself. If you take the same computer based video gaming machine and place that video game program on a home PC, the only things that have changed are how the program (results and calculations) are being communicated and how wagers are accepted and payouts awarded. Therefore, a host/server computer executing a casino game program is functionally equivalent to a gaming machine in a gaming establishment.

Conclusion

7. THIS ACTION IS MADE FINAL. Applicant is reminded of the extension of time policy as set forth in 37 CFR 1.136(a).

Page 10

Application/Control Number: 09/688,501

Art Unit: 3713

A shortened statutory period for reply to this final action is set to expire THREE MONTHS from the mailing date of this action. In the event a first reply is filed within TWO MONTHS of the mailing date of this final action and the advisory action is not mailed until after the end of the THREE-MONTH shortened statutory period, then the shortened statutory period will expire on the date the advisory action is mailed, and any extension fee pursuant to 37 CFR 1.136(a) will be calculated from the mailing date of the advisory action. In no event, however, will the statutory period for reply expire later than SIX MONTHS from the mailing date of this final action.

Any inquiry concerning this communication or earlier communications from the examiner should be directed to Alex P. Rada whose telephone number is 571-272-4452. The examiner can normally be reached on Monday - Friday, 08:00-16:00.

If attempts to reach the examiner by telephone are unsuccessful, the examiner's supervisor, Xuan Thai can be reached on 571-272-7147. The fax phone number for the organization where this application or proceeding is assigned is 571-273-8300.

Information regarding the status of an application may be obtained from the Patent Application Information Retrieval (PAIR) system. Status information for published applications may be obtained from either Private PAIR or Public PAIR. Status information for unpublished applications is available through Private PAIR only. For more information about the PAIR system, see http://pair-direct.uspto.gov. Should you have questions on access to the Private PAIR system, contact the Electronic Business Center (EBC) at 866-217-9197 (toll-free).

ADR

571-273-4452

XUAN M. THAI SUPERVISORY PATENT EXAMINER



Notice of References Cited

Application/Control No. 09/688,501	Reexamination	Applicant(s)/Patent Under Reexamination JOSHI, SHRIDHAR P.		
Examiner	Art Unit			
Alex P. Rada	3713	Page 1 of 1		

U.S. PATENT DOCUMENTS

*		Document Number Country Code-Number-Kind Code	Date MM-YYYY	Name	Classification
	Α	US-6,409,602	06-2002	Wiltshire et al.	463/42
	В	US-6,508,710	01-2003	Paravia et al.	463/42
	С	US-6,001,016	12-1999	Walker et al.	463/42
	D	US-6,508,709	01-2003	Karmarkar, Jayant S.	463/42
	Е	US-			
	F	US-			
	G	US-			
	Н	US-			
	1	US-			
	J	US-			
	K	US-			,
	L	US-			
_	M	US-			

FOREIGN PATENT DOCUMENTS

*		Document Number Country Code-Number-Kind Code	Date MM-YYYY	Country	Name	Classification
	Ŋ				<u> </u>	
	0					
	Р					
	Q					
	R					·
	S					
	Т					

NON-PATENT DOCUMENTS

*		Include as applicable: Author, Title Date, Publisher, Edition or Volume, Pertinent Pages)
	υ	
	٧	
	W	
	х	

*A copy of this reference is not being furnished with this Office action. (See MPEP § 707.05(a).) Dates in MM-YYYY format are publication dates. Classifications may be US or foreign.

U.S. Patent and Trademark Office PTO-892 (Rev. 01-2001)

-892 (Rev. 01-2001) Notice of References Cited

Part of Paper No. 20051017



United States Patent and Trademark Office

UNITED STATES DEPARTMENT OF COMMERCE United States Patent and Trademark Office Address: COMMISSIONER FOR PATENTS P.O. Box 1450 Alexandra, Virginia 22313-1450

APPLICATION NO.	F	ILING DATE	FIRST NAMED INVENTOR	ATTORNEY DOCKET NO.	CONFIRMATION NO.	
09/688,501	09/688,501 10/16/2000		09/688,501 10/16/2000 Shridhar P. Joshi		47079-00077	3225
30223	7590	01/25/2006		EXAM	INER	
		HRIST, P.C.		RADA,	ALEX P	
225 WEST V SUITE 2600		GTON	<u> Deceine</u>	ART UNIT	PAPER NUMBER	
CHICAGO,		06	N	3713		
			JAN 3 0 2006	DATE MAILED: 01/25/2000	5	
			CHI DOCKETING	DATE MALLED, 01/25/2000		

Please find below and/or attached an Office communication concerning this application or proceeding.

DOCKETED

NIT. JZ DATE: 1/34

ACTION: Due DATE: 2/2/0

AA Deadline 5/2/06

PTO-90C (Rev. 10/03)

Advisory Action Before the Filing of an Appeal Brief

Application No.	Applicant(s)	
09/688,501	JOSHI, SHRIDHAR P.	
Examiner	Art Unit	_
Alex P. Rada	3713	

-	Alex P. Rada	3713				
The MAILING DATE of this communication appe	ars on the cover sheet with the c	correspondence add	ress			
THE REPLY FILED 03 January 2006 FAILS TO PLACE THIS						
The reply was filed after a final rejection, but prior to or on the same day as filing a Notice of Appeal. To avoid abandonment of this application, applicant must timely file one of the following replies: (1) an amendment, affidavit, or other evidence, which places the application in condition for allowance; (2) a Notice of Appeal (with appeal fee) in compliance with 37 CFR 41.31; or (3) a Request for Continued Examination (RCE) in compliance with 37 CFR 1.114. The reply must be filed within one of the following time periods:						
a) The period for reply expiresmonths from the mailing of	date of the final rejection.					
b) The period for reply expires on: (1) the mailing date of this Advisory Action, or (2) the date set forth in the final rejection, whichever is later. In no event, however, will the statutory period for reply expire later than SIX MONTHS from the mailing date of the final rejection. Examiner Note: If box 1 is checked, check either box (a) or (b). ONLY CHECK BOX (b) WHEN THE FIRST REPLY WAS FILED WITHIN TWO MONTHS OF THE FINAL REJECTION. See MPEP 706.07(f).						
Extensions of time may be obtained under 37 CFR 1.136(a). The date on been filed is the date for purposes of determining the period of extension a CFR 1.17(a) is calculated from: (1) the expiration date of the shortened st above, if checked. Any reply received by the Office later than three month earned patent term adjustment. See 37 CFR 1.704(b).	which the petition under 37 CFR 1.136(a and the corresponding amount of the fee. atutory period for reply originally set in the	ne appropriate extensit final Office action; or (2)	as set forth in (b)			
NOTICE OF APPEAL 2. The Notice of Appeal was filed on A brief in com of filing the Notice of Appeal (37 CFR 41.37(a)), or any solution in the Notice of Appeal has been filed, any reply must	extension thereof (37 CFR 41.3/(e)), to avoid dismissai	or the appeal.			
<u>AMENDMENTS</u>		e	h			
The proposed amendment(s) filed after a final rejection, (a) They raise new issues that would require further co (b) They raise the issue of new matter (see NOTE belo (c) They are not deemed to place the application in be	onsideration and/or search (see NC ow);	TE below);				
appeal; and/or (d)☐ They present additional claims without canceling a		ejected claims.				
NOTE: (See 37 CFR 1.116 and 41.33(a))			(DTÖL 204)			
4. The amendments are not in compliance with 37 CFR 1.	121. See attached Notice of Non-C	ompliant Amendmen	(PTOL-324).			
5. Applicant's reply has overcome the following rejection(s	s):	time also filed amounds	ant agreeling			
 Newly proposed or amended claim(s) would be a the non-allowable claim(s). 						
 For purposes of appeal, the proposed amendment(s): a) how the new or amended claims would be rejected is pro The status of the claim(s) is (or will be) as follows: 	·∐ will not be entered, or b) ⊠ vovided below or appended.	viii be entered and an	explanation of			
Claim(s) allowed:						
Claim(s) objected to:						
Claim(s) rejected: <u>37-62</u> . Claim(s) withdrawn from consideration:						
AFFIDAVIT OR OTHER EVIDENCE						
 The affidavit or other evidence filed after a final action, because applicant failed to provide a showing of good and was not earlier presented. See 37 CFR 1.116(e). 	nd sufficient reasons why the affida	avit or other evidence	is necessary			
The affidavit or other evidence filed after the date of filin entered because the affidavit or other evidence failed to showing a good and sufficient reasons why it is necessary.	overcome <u>all</u> rejections under appears and was not earlier presented.	sai and/or appellant i See 37 CFR 41.33(d)	(1).			
10. ☐ The affidavit or other evidence is entered. An explanati REQUEST FOR RECONSIDERATION/OTHER	on of the status of the claims after	entry is below or atta	ched.			
11. A The request for reconsideration has been considered be See Continuation Sheet.	ut does NOT place the application	in condition for allow	ance because:			
12. Note the attached Information Disclosure Statement(s)	. (PTO/SB/08 or PTO-1449) Paper	No(s)				
13. Other:	, incom	XUAN M. THAI	AMINER			
	SOLEUA	TC3700	•			

U.S. Patent and Trademark Office PTOL-303 (Rev. 7-05)

Advisory Action Before the Filing of an Appeal Brief

Part of Paper No. 20060120

Continuation of 11. does NOT place the application in condition for allowance because: Applicant conteds that the claimed invention is directed toward a remote gaming method and a computer therfore, where players at gaming terminal located outside a gaming establishment may play gaming machines located inside the gaming establishment.

The definition of the word "remote" is separated by an interval or space greater than usual. Wiltshire discloses communication pathways that are remote having any type of local area, wide area, or global communication pathways, including the Internet and th World Wide Web (col. 5, lines 31-33). Thus Wiltshire is capable of a remote gaming method and a computer, where players at gaming terminals located outside (remote) a gaming establishment playing gaming mahcines located inside the gaming establishment. Applicant contends that the examiner has failed to meet the standard for raising a functinally equivalent rejection.

The examiner notes that the statement used in the office action on page 9, lines 5-8 was to make a point that physical gaming machines were re-introcudes as video based gaming machine, which is very commin and very well known in industry today. As noted in the Final office action, when a gaming machine calculates the game results on the gaming machine at a gaming site, the functional equivalent to that would be a gaming machine running a program and the calculations are carried out on a sever located at a gaming a site and routed back to the gaming machine at the gaming site. The only difference is the gaming results are calculated on the server and communicated back to the gaming machine instead of calculating the gaming results at the gaming machine itself. If you take the same computer based video gaming machine and place that video game program on a home PC, the only things that have changed are how the program (results and calculations) are being communicated and how wagers are accepted and payouts awarded. Therefore, a host/server computer executing a casino game program is functionally equivalent to a gaming machine in a gaming establishment.



PTO/SB/92 (09-04)
Approved for use through 07/31/2006. OMB 0651-0031
U.S. Patent and Trademark Office; U.S. DEPARTMENT OF COMMERCE

Attorney Docket No.: 47079-00077

der the Paperwork Reduction Act of 1995, no persons are required to respond to a collection of information unless it displays a valid OMB control number.

Application No. (if known): 09/688501

Certificate of Mailing under 37 CFR 1.8

I hereby certify that this correspondence is being deposited with the United States Postal Service with sufficient postage as first class mail in an envelope addressed to:

Mail Stop Appeal Brief - Patents U.S. Patent and Trademark Office Commissioner for Patents P.O. Box 1450 Alexandria, VA 22313-1450

March 8, 2006 Date

Daniel	Namen
Signa	ture
Daniel G.	Nguyen
Typed or printed name of p	erson signing Certificate
42,933	(713) 951-3300
Registration Number, if applicable	Telephone Number

Note: Each paper must have its own certificate of mailing, or this certificate must identify each submitted paper.

Appeal Brief Transmittal (1 page) Appeal Brief (23 pages) Appendices A-F

CHICAGO 329529V1 47079-00077



UNITED STATES PATENT AND TRADEMARK OFFICE

UNITED STATES DEPARTMENT OF COMMERCE United States Patent and Trademark Office Address: COMMISSIONER FOR PATENTS P.O. Box 1450 Alexandria, Virginia 22313-1450 www.uspto.gov

APPLICATION NO.	FILING DATE	FIRST NAMED INVENTOR	ATTORNEY DOCKET NO.	CONFIRMATION NO.
09/688,501	10/16/2000	Shridhar P. Joshi	47079-00077	3225
30223 7:	590 07/11/2006	•	EXAM	INER
JENKENS & 225 WEST WA	GILCHRIST, P.C.			
SUITE 2600			ART UNIT	PAPER NUMBER
CHICAGO, IL	. 60606			

DATE MAILED: 07/11/2006

Please find below and/or attached an Office communication concerning this application or proceeding.

	·						
Notification of Non-Compliant Appeal Brief (37 CFR 41.37)		Application No.	Applicant(s) JOSHI, SHRIDHAR P.				
		09/688,501					
		Examiner Alex B. Bodo	Art Unit				
	T	Alex P. Rada					
The MAILING DATE of this communication appears on the cover sheet with the correspondence address							
The Appeal Brief filed on <u>11 May 2006</u> is defective for failure to comply with one or more provisions of 37 CFR 41.37.							
To avoid dismissal of the appeal, applicant must file anamended brief or other appropriate correction (see MPEP 1205.03) within ONE MONTH or THIRTY DAYS from the mailing date of this Notification, whichever is longer. EXTENSIONS OF THIS TIME PERIOD MAY BE GRANTED UNDER 37 CFR 1.136.							
1. 🗌	The brief does not contain the items required under 37 CFR 41.37(c), or the items are not under the proper heading or in the proper order.						
2. 🗌	The brief does not contain a statement of the status of all claims, (e.g., rejected, allowed, withdrawn, objected to, canceled), or does not identify the appealed claims (37 CFR 41.37(c)(1)(iii)).						
3. 🗌	At least one amendment has been filed subsequent to the final rejection, and the brief does not contain a statement of the status of each such amendment (37 CFR 41.37(c)(1)(iv)).						
4.	(a) The brief does not contain a concise explanation of the subject matter defined in each of the independent claims involved in the appeal, referring to the specification by page and line number and to the drawings, if any, by reference characters; and/or (b) the brief fails to: (1) identify, for each independent claim involved in the appeal and for each dependent claim argued separately, every means plus function and step plus function under 35 U.S.C. 112, sixth paragraph, and/or (2) set forth the structure, material, or acts described in the specification as corresponding to each claimed function with reference to the specification by page and line number, and to the drawings, if any, by reference characters (37 CFR 41.37(c)(1)(v)).						
5. 🗌	The brief does not contain a concise statement of each ground of rejection presented for review (37 CFR 41.37(c)(1)(vi))						
6. 🛚	The brief does not present an argument under a separate heading for each ground of rejection on appeal (37 CFR 41.37(c)(1)(vii)).						
7. 🗆	The brief does not contain a correct copy of the appealed claims as an appendix thereto (37 CFR 41.37(c)(1)(viii)).						
8. 🗌	The brief does not contain copies of the evidence submitted under 37 CFR 1.130, 1.131, or 1.132 or of any other evidence entered by the examiner and relied upon by appellant in the appeal , along with a statement setting forth where in the record that evidence was entered by the examiner, as an appendix thereto (37 CFR 41.37(c)(1)(ix)).						
9. 🗌	The brief does not contain copies of the decisions rendered by a court or the Board in the proceeding identified in the Related Appeals and Interferences section of the brief as an appendix thereto (37 CFR $41.37(c)(1)(x)$).						
10.🖾	Other (including any explanation in support of the above items):						
For a single ground of rejection, Appellant is required to argue all the claims together or, if Appellant wishes to argue some claims							
separately, Appellant must show why the claims are separately patentable. Merely arguing that the claims contain additional limitations is not considered a valid showing of separate patentability. Appeallant has argued claims separately without showing why they are							
is not considered a valid snowing of separate patentability. Appealiant has argued claims separately without snowing why they are separately patentable. Therefore the appeal breief is improper.							
JOHN M. HOTALING, II							
PRIMARY EXAMINER							

Notification of Non-Compliant Appeal Brief (37 CFR 41.37)

U.S. Patent and Trademark Office PTOL-462 (Rev. 7-05)

Part of Paper No. 20060629

AF 90

PTO/SB/21 (09-04)

Approved for use through 07/31/2006. OMB 0651-0031

U.S. Patent and Trademark Office; U.S. DEPARTMENT OF COMMERCE

Under the Paperwork Reduction Act of 1995, no persons are required to respond to a collection of information inless it displays a valid OMB control number. Application Number 09/688501 Filing Date **TRANSMITTAL** October 16, 2000 First Named Inventor **FORM** Shridhar P. Joshi Art Unit 3714 (to be used for all correspondence after initial filing) Examiner Name A. P. Rada Attorney Docket Number 47079-00077USPT Total Number of Pages in This Submission

L				<u></u>			
ENCLOSURES (Check all that apply)							
Fee Transr	mittal Form	Drawing(s)		After Allowance Communication to TC			
Fee Attached		Licensing-related Papers		Appeal Communication to Board of Appeals and Interferences			
Amendment/Reply		Petition		Appeal Communication to TC (Appeal Notice, Brief, Reply Brief)			
After Final		Petition to Convert to a Provisional Application		Proprietary Information			
Affidavits/declaration(s)		Power of Attorney, Revocation Change of Correspondence		Status Letter			
Extension of Time Request		Terminal Disclaimer		X Other Enclosure(s) (please Identify below):			
Express Abandonment Request		Request for Refund		Certificate of mailing Postcard			
Information Disclosure Statement		CD, Number of CD(s)					
Certified Copy of Priority Document(s)		Landscape Table on CD					
Reply to Missing Parts/ Incomplete Application		Remarks					
Reply to Missing Parts under 37 CFR 1.52 or 1.53							
SIGNATURE OF APPLICANT, ATTORNEY, OR AGENT							
Firm Name	Firm Name JENKENS & GILCHRIST, A PROFESSIONAL CORPORATION						
Signature Daniel Norman							
Printed name	Printed name Daniel G. Nguyen						
Date August 11, 2006			Reg. No.	42,933			

Docket No.: 47079-00077USPT

(PATENT)

IN THE UNITED STATES PATENT AND TRADEMARK OFFICE

In re Patent Application of: Shridhar P. Joshi

Application No.: 09/688501

Confirmation No.: 3225

Filed: October 16, 2000

Art Unit: 3714

For: METHOD OF TRANSFERRING GAMING DATA ON A GLOBAL COMPUTER

Examiner: A. P. Rada

NETWORK

RESPONSE TO NOTICE OF NON-COMPLIANT APPEAL BRIEF

Mail Stop Appeal Brief - Patents Commissioner for Patents P.O. Box 1450 Alexandria, VA 22313-1450

Dear Sir:

In response to the Notice of Non-Compliant Appeal Brief dated July 11, 2006, please reconsider Appellant's currently pending appeal brief in view of the remarks herein.

Appellant's appeal brief filed May 8, 2006, was deemed by the Examiner to be non-compliant under 37 CFR § 41.37(c)(1)(vii) (the "Arguments Section"). The Examiner explained the reason for the notice of non-compliance as follows:

For a single ground of rejection, Appellant is required to argue all the claims together or, if Appellant wishes to argue some claims separately, Appellant must show why the claims are separately patentable. Merely arguing that the claims contain additional limitations is not considered a valid showing of separate patentability. Appellant has argued claims separately without showing why they are separately patentable. Therefore the appeal brief is improper.

Notice of Non-Compliant Appeal Brief dated July 11, 2006, p. 2.

During a telephone conference on July 25, 2006, the Examiner clarified that Section VII, Item D on page 18 of the appeal brief is non-compliant because it argues one or more dependent CHICAGO 335364v1 47079-00077

Application No. 09/688501 Docket No.: 47079-00077USPT

claims without showing how those dependent claims are separately patentable over their respective independent claims. The Examiner explained that while Appellant had made a showing of separate patentability over the prior art, Appellant had failed to show why the dependent claims were "separately patentable" over the independent claims.

In a follow-up telephone conference on August 8, 2006, the Examiner reiterated his position that arguments directed separately to one or more dependent claims <u>must</u> show how those dependent claims are separately patentable over both the prior art <u>and</u> the independent claims. The Examiner further stated during the second telephone conference that a showing of separate patentability over the independent claims would necessarily provoke a Restriction Requirement for the argued dependent claims. In other words, Appellant's options were to (i) withdraw all arguments on the separate patentability of any dependent claims, or (ii) argue in a manner that would cause the Examiner to issue a Restriction Requirement. When asked, however, the Examiner stated he was not aware of any authority for his position, only that this is what he "has always been told."

Appellant is very grateful for the courtesy of the two telephone conferences, but must respectfully disagree with the Examiner's position for the following reasons: (1) it is inconsistent with the opening premise of the Arguments Section of 37 CFR § 41.37, (2) it is unreasonable in view of the provision of the Arguments Section permitting claims to be argued separately, and (3) it is contrary to the opinions of personnel at the Board of Patent Appeals and Interferences and the Office of Patent Legal Administration.

1. The Examiner's position is inconsistent with the opening premise of 37 CFR § 41.37(c)(1)(vii)

The first sentence of the Arguments Section (reproduced below) requires Appellants to state their contentions with respect to each **ground of rejection**. As the Examiner is aware, the grounds of rejection at issue on appeal are based entirely on the prior art. Therefore, in accordance with the first sentence of the Arguments Section, Appellant should be required to make a showing of separate patentability **only** with respect to the prior art. Appellant respectfully submits that requiring Appellant to also make a showing of separate patentability over the independent claims is inconsistent with the Arguments Section's opening premise.

The contentions of Appellant with respect to each ground of rejection presented for review in paragraph (c)(1)(vi) of this section, and the basis therefor, with citations of the statutes, regulations, authorities, and parts of the record relied on. Any arguments or authorities not included in the brief or a reply brief filed pursuant to § 41.41 will be refused consideration by the Board, unless good cause is shown. Each ground of rejection must be treated under a separate heading. For each ground of rejection applying to two or more claims, the claims may be argued separately or as a group. When multiple claims subject to the same ground of rejection are argued as a group by Appellant, the Board may select a single claim from the group of claims that are argued together to decide the appeal with respect to the group of claims as to the ground of rejection on the basis of the selected claim alone. Notwithstanding any other provision of this paragraph, the failure of Appellant to separately argue claims which Appellant has grouped together shall constitute a waiver of any argument that the Board must consider the patentability of any grouped claim separately. Any claim argued separately should be placed under a subheading identifying the claim by number. Claims argued as a group should be placed under a subheading identifying the claims by number. A statement which merely points out what a claim recites will not be considered an argument for separate patentability of the claim.

37 CFR \S 41.37(c)(1)(vii) (emphasis added).

2. The Examiner's position is unreasonable in view of the provision of the Arguments Section permitting claims to be argued separately

In addition, the fourth sentence of the Arguments Section (highlighted above) allows claims to be argued as a group or separately for each ground of rejection. Indeed, failure to separately argue a claim constitutes a <u>waiver</u> of arguments with respect to that claim. Thus, the Arguments Section clearly contemplates and even encourages Appellants to argue claims separately. However, if the Examiner's approach were followed, such a strategy would result in a Restriction Requirement because Appellant would be required to show separate patentability over the independent claims in the arguments. A Restriction Requirement is clearly not an outcome that the Arguments Section intended at this advance stage of the prosecution and moreover would be <u>unfair</u> to Appellant given the numerous opportunities the Examiner has already had to raise such a Restriction Requirement. Accordingly, Appellant respectfully submits that the Examiner's position is unreasonable in view of the provision of the Arguments Section permitting claims to be argued separately.

Application No. 09/688501 Docket No.: 47079-00077USPT

3. The Examiner's position contradicts the opinions of personnel at the Board of Patent Appeals and Interferences and the Office of Patent Legal Administration

On August 11, 2006, in an attempt to obtain further guidance, Appellant separately solicited second opinions from Examiner Dale Shaw at the Board of Patent Appeals and Interferences and Attorney Robert Spar in the Office of Patent Legal Administration. After hearing Appellant's explanation as outlined above, both Examiner Shaw and Attorney Spar expressed the opinion that the Arguments Section did <u>not</u> require a showing of separate patentability over the independent claims for dependent claims that are argued separately. Appellant therefore respectfully submits that the Examiner's position is contrary to the opinions of personnel at the Board of Patent Appeals and Interferences and the Office of Patent Legal Administration.

CONCLUSION

In view of the above remarks, Appellant believes the currently pending appeal brief is in compliance with all provisions of 37 CFR § 41.37 and withdrawal of the Notice of Non-Compliant Appeal Brief is respectfully requested.

Dated: August 11, 2006

Respectfully submitted,

Daniel G. Nguyen

Registration No.: 42,933

JENKENS & GILCHRIST, A PROFESSIONAL

CORPORATION

225 W. Washington, Ste. 2600

Chicago, Illinois 60606-3418

(312) 425-3900

Attorneys For Appellant



Approved for use through 07/31/2006. OMB 0651-0031
U.S. Patent and Trademark Office; U.S. DEPARTMENT OF COMMERCE
of 1995, no persons are required to respond to a collection of information unless it displays a valid OMB control number.

Application No. (if known): 09/688501

Attorney Docket No.: 47079-00077USPT

Certificate of Mailing under 37 CFR 1.8

I hereby certify that this correspondence is being deposited with the United States Postal Service with sufficient postage as first class mail in an envelope addressed to:

Mail Stop Appeal Brief - Patents Commissioner for Patents P.O. Box 1450 Alexandria, VA 22313-1450

on August 11, 2006

Date

Signature

Daniel G. Nguyen

Typed or printed name of person signing Certificate

42,933 (713) 951-3354

Registration Number, if applicable Telephone Number

Note: Each paper must have its own certificate of mailing, or this certificate must identify each submitted paper.

Response to Notice of Non-Compliant Appeal Brief (4 pages) Transmittal (1 page) Postcard (1 page)

CHICAGO 335357V1 47079-00077



UNITED STATES PATENT AND TRADEMARK OFFICE

UNITED STATES DEPARTMENT OF COMMERCE United States Patent and Trademark Office Address: COMMISSIONER FOR PATENTS P.O. Box 1450 Alexandria, Virginia 22313-1450 www.uspto.gov

APPLICATION NO.	FILING DATE	FIRST NAMED INVENTOR	ATTORNEY DOCKET NO.	CONFIRMATION NO.
09/688,501	10/16/2000	Shridhar P. Joshi	47079-00077	3225
30223 7	590 10/30/2006		EXAM	INER
JENKENS & GILCHRIST, P.C. 225 WEST WASHINGTON			RADA, A	ALEX P
SUITE 2600			ART UNIT	PAPER NUMBER
CHICAGO, II	60606		3714	

DATE MAILED: 10/30/2006

Please find below and/or attached an Office communication concerning this application or proceeding.



UNITED STATES PATENT AND TRADEMARK OFFICE

Commissioner for Patents United States Patent and Trademark Office P.O. Box 1450 Alexandria, VA 22313-1450 www.uspto.gov

BEFORE THE BOARD OF PATENT APPEALS **AND INTERFERENCES**

Application Number: 09/688,501 Filing Date: October 16, 2000

Appellant(s): JOSHI, SHRIDHAR P.

MAILED OCT 3 0 2006 **GROUP 3700**

Daniel G. Nguyen For Appellant

EXAMINER'S ANSWER

This is in response to the appeal brief filed May 11, 2006 appealing from the Office action mailed November 11, 2005.

Art Unit: 3714

Page 2

(1) Real Party in Interest

A statement identifying by name the real party in interest is contained in the brief.

(2) Related Appeals and Interferences

The examiner is not aware of any related appeals, interferences, or judicial proceedings which will directly affect or be directly affected by or have a bearing on the Board's decision in the pending appeal.

(3) Status of Claims

The statement of the status of claims contained in the brief is correct.

(4) Status of Amendments After Final

The appellant's statement of the status of amendments after final rejection contained in the brief is correct.

(5) Summary of Claimed Subject Matter

The summary of claimed subject matter contained in the brief is correct.

(6) Grounds of Rejection to be Reviewed on Appeal

The appellant's statement of the grounds of rejection to be reviewed on appeal is correct.

(7) Claims Appendix

The copy of the appealed claims contained in the Appendix to the brief is correct.

Art Unit: 3714

(8) Evidence Relied Upon

6,409,602	Wiltshire et al.	6-2002
6,001,016	Walker et al.	12-1999
6,508,709	Karmarkar	1-2003
6.508.710	Paravia et al.	1-2003

(9) Grounds of Rejection

The following ground(s) of rejection are applicable to the appealed claims:

Claim Rejections - 35 USC § 103

- 1. The following is a quotation of 35 U.S.C. 103(a) which forms the basis for all obviousness rejections set forth in this Office action:
 - (a) A patent may not be obtained though the invention is not identically disclosed or described as set forth in section 102 of this title, if the differences between the subject matter sought to be patented and the prior art are such that the subject matter as a whole would have been obvious at the time the invention was made to a person having ordinary skill in the art to which said subject matter pertains. Patentability shall not be negatived by the manner in which the invention was made.
- 2. Claims 37-38 are rejected under 35 U.S.C. 103(a) as being unpatentable over Wiltshire et al. (US 6,409,602) in view of Paravia et al. (US 6,508,710).
- 3. Wiltshire et al discloses the following:

Accessing via a remote terminal (client/terminal), a gaming site (310 of figure 3) on a global computer network (column 8, lines 15-34) connected to the remote terminal (client/terminal), selecting a game of chance from a plurality of gaming machine located at a gaming establishment for remote play (figures 4b-9D), the remote terminal being located outside the gaming establishment, placing a wager for

Page 3

Art Unit: 3714

Page 4

playing the selected game and receiving randomly-generated text or graphical outcome data at the remote terminal for the selected game the outcome data being generated by one of the plurality of gaming machines at the gaming establishment and relayed to the gaming site through a gaming server connected to the gaming site, in which the examiner interprets the server/host containing the different programs and data of the different chance game to be a functional equivalent to placing a wager for playing the selected game and receiving randomly-generated text or graphical outcome data at the remote terminal for the selected game the outcome data being generated by one of the plurality of gaming machines at the gaming establishment and relayed to the gaming site through a gaming server connected to the gaming site (column 7, lines 7-56 and figures 2-3) as recited in claims 37-38.

Wiltshire et al does expressly disclose the following:

Providing via the remote terminal, personal identification information to the gaming site as recited in claims 37-38.

Paravia et al teaches the following:

Providing via the remote terminal, personal identification information to the gaming site (column 6, lines 49-55 and item 142 of figure 2) as recited in claims 37-38. By having providing personal identification information to the gaming site, one of ordinary skill in the art would provide a verification and permission to game players that are permitted to play.

Therefore, it would have been obvious to one of ordinary skill in the art at the time of the invention was made to modify Wiltshire et al to include personal

Art Unit: 3714

Page 5

identification information to the gaming site as taught Paravia et al to provide a verification and permission to game players that are permitted to play.

- 4. Claims 39-62 are rejected under 35 U.S.C. 103(a) as being unpatentable over Wiltshire et al. (US 6,409,602) in view of Walker et al. (US 6,001,016).
- 5. Wiltshire et al discloses the following:

Establishing a communication link between the remote terminal (client/terminal) and a gaming site (310 of figure 3) on a global computer network (column 8, lines 15-34), the gaming site in communication with a gaming server (server/host), selecting a gaming machine (figures 4B-9D) at the gaming establishment using the remote terminal, making a wager to play the selected gaming machine, receiving outcome data, including game outcome at the remote terminal resulting from a play of the gaming machine (figures 4B-9D), and generating a payout if the game outcome meets predetermined criteria (figure 4B, column 7, lines 7-56, and column 8, lines 15-34) as recited in claim 39.

The game outcome resulting from the server initiating game play on the selected gaming machine (column 8, lines 42-65) as recited in claim 50.

The remote computer having a microprocessor, memory connected to the microprocessor and including instruction s for controlling the microprocessor, and the microprocessor being operative with the instructions in the memory to receive information identifying a plurality of local gaming machine located within the gaming establishment from a gaming server, receive a text or graphical outcome resulting from a local play of each of the selected gaming machines and generate payout if the

Art Unit: 3714

outcome meets predetermined criteria (figures 4B-9D, column 6, line 44 – column 7, line 6, column 7, lines 7-56, and column 8, lines 15-34) as recited in claim 52.

The gaming server having means for receiving information identifying a plurality of gaming machines (figures 4B-9D) each engaged in play within the gaming establishment, means for receiving a text or graphical outcome resulting from a ply of the selected gaming machines and means for generating a payout if the outcome meets predetermined criteria (figures 4B-9D, column 6, line 44 – column 7, line 6, column 7, lines 7-56, and column 8, lines 15-34) as recited in claim 62.

Wiltshire et al does not expressly disclose the following:

The gaming server collecting outcome data from the gamine machines located inside the gaming establishment as recited in claims 39, 52 and 62.

The outcome data having information identifying the value of the payout and simulate a display of the game outcome at the remote location as recited in claims 40 and 59.

The outcome data to simulate a display of the game outcome on the remote terminal as recited in claim 41.

The selected gaming machine is a slot machine wherein the outcome data includes reel position as recited in claims 42, 48, 53, and 60.

The selected gaming machine is a video poker machine including a display for displaying a poker hand as recited in claims 43 and 58.

The receiving outcome data includes receiving outcome data from a plurality of gaming machine form remote play as recited in claim 44.

Art Unit: 3714

The outcome data includes a gaming machine identifier and gaming machine type as recited in claim 45-46 and 55-56.

The outcome data including receiving player preferences as recited in claims 47 and 57.

A player identifier and transmitting the player identifier for identification of the player as recited in claims 49 and 61.

Walker et al teaches the following:

The gaming server collecting outcome data from the gaming machines located inside the gaming establishment (figure 1) as recited in claims 39, 52 and 62.

The outcome data having information identifying the value of the payout and simulate a display of the game outcome at the remote location (column 5, lines 33-37) as recited in claims 40 and 59.

The outcome data to simulate a display of the game outcome on the remote terminal (column 5, lines 33-37) as recited in claim 41.

The selected gaming machine is a slot machine wherein the outcome data includes reel position (column 5, lines 33-37) as recited in claims 42, 48, 53-54, and 60.

The selected gaming machine is a video poker machine including a display for displaying a poker hand (column 5, lines 33-37) as recited in claims 43 and 58.

The receiving outcome data includes receiving outcome data from a plurality of gaming machine form remote play (column 6, lines 45-56) as recited in claim 44.

The outcome data includes a gaming machine identifier and gaming machine type (figure 5 and column 6, lines 31-44) as recited in claim 45-46 and 55-56.

Art Unit: 3714

The outcome data including receiving player preferences (column 6, lines 8-30) as recited in claims 47 and 57.

A player identifier and transmitting the player identifier for identification of the player (column 6, lines 8-30) as recited in claims 49 and 61.

The outcome results from the manual game play on the selected gaming machine (summary) as recited in claim 51. By transmitting data from the gaming machine located in the gaming establishment, one of ordinary skill in the art would provide a system that does not require human intervention and live video transmission of the game being played.

Therefore, it would have been obvious to one of ordinary skill in the art at the time of the invention was made to modify Wiltshire et al to include the gaming server collecting outcome data from the gamine machines located inside the gaming establishment, the outcome data having information identifying the value of the payout and simulate a display of the game outcome at the remote location, the outcome data to simulate a display of the game outcome on the remote terminal, the selected gaming machine is a slot machine wherein the outcome data includes reel position, the selected gaming machine is a video poker machine including a display for displaying a poker hand, the receiving outcome data includes receiving outcome data from a plurality of gaming machine form remote play, the outcome data includes a gaming machine identifier and gaming machine type, the outcome data including receiving player preferences, and a player identifier and transmitting the player identifier for identification of the player as taught by Walker et al to provide a

Art Unit: 3714

Page 9

system that does not require human intervention and live video transmission of the game being played.

(10) Response to Argument

Appellant contends that Wiltshire and Paravia do not teach or suggest remote play of a game of chance from a plurality of "gaming machines" in a gaming establishment. Appellant further contends that the "host/server" computer executing casino software is not functionally equivalent to "gaming machines" in a gaming establishment.

The examiner respectfully disagrees. Wiltshire discloses a virtual casino where a player can choose which type of game to play as shown in figures 4B to 9D. The gaming establishment is the virtual casino on the server/host computer (110) having a plurality of gaming machines being played remotely from the client/terminal computers as shown in figure 1. Gaming programs and the associated gaming display generation programs are executed entirely on the serve/host compute, with only input wagering and output screen display related operations being executed on the client/terminal computers. The communication (130) from the client/terminal computers to the server/host computers (110) are achieved through any type of local area, wide area or global communication pathways, including the Internet and the World Wide Web.

In response to applicant's arguments that the host/server computer executing casino game programs is not a functional equivalent to a gaming machine in a gaming establishment, it is noted that a gaming machine at a gaming establishment is just a computer that runs a program either on the gaming machine or communication to a server like in Walker (6,001,016), Karmarkar (6,508,709), and Paravia (6,508,710) to name a few. Since a physical embodiment of various games have been re-implement into microcomputer-based video gaming stations for the last 20 years

Art Unit: 3714

Page 10

(Wiltshire-background), it is obvious to a person of ordinary skill in the art would recognize that gaming machine can be re-implemented into a video gaming system, which is nothing more than a cabinet having a monitor, a program either on the gaming machine or communication to a server, and some means of accepting and dispensing wagers. This reimplementation has been motivated by reliability, manufacturability, and ultimately, total cost of maintaining the computer (video) gaming station during its useful life. Computer systems having been devised where a cluster of gaming stations are controlled by a central computer. The central computer can "download" and thereby change the game program being executed by a gamin station or even allow players at different gaming stations to play against one another. When a gaming machine calculates the game results on the gaming machine at a gaming site, the functional equivalent to that would be a gaming machine running a program and the calculations are carried out on a sever located at a gaming a site and routed back to the gaming machine at the gaming site. The only difference is the gaming results are calculated on the server and communicated back to the gaming machine instead of calculating the gaming results at the gaming machine itself. If you take the same computer based video gaming machine and place that video game program on a home PC, the only things that have changed are how the program (results and calculations) are being communicated and how wagers are accepted and payouts awarded. Therefore, a host/server computer executing a casino game program is functionally equivalent to a gaming machine in a gaming establishment.

Appellant contends that Wiltshire and Walker fail to teach or suggest selecting a gaming machine within a gaming establishment from "a remote terminal located outside the gaming establishment."

In response to appellant's arguments, the recitation a gaming machine with a gaming establishment from a remote terminal located outside the gaming establishment has not been given

Art Unit: 3714

patentable weight because the recitation occurs in the preamble. A preamble is generally not accorded any patentable weight where it merely recites the purpose of a process or the intended use of a structure, and where the body of the claim does not depend on the preamble for completeness but, instead, the process steps or structural limitations are able to stand alone. See In re Hirao, 535 F.2d 67, 190 USPQ 15 (CCPA 1976) and Kropa v. Robie, 187 F.2d 150, 152, 88 USPQ 478, 481 (CCPA 1951). The claimed invention as disclosed by Wiltshire recites establishing a communication link between the remote terminal (client/terminal) and a gaming site (310 of figure 3) on a global computer network (column 8, lines 15-34), the gaming site in communication with a gaming server (server/host), selecting a gaming machine (figures 4B-9D) at the gaming establishment using the remote terminal, where the selection of a game like video poker, keno, slots, big bertha, black etc., is selecting a gaming machine at the gaming establishment using the remote terminal. Wiltshire further discloses making a wager to play the selected gaming machine, receiving outcome data, including game outcome at the remote terminal resulting from a play of the gaming machine (figures 4B-9D), and generating a payout if the game outcome meets predetermined criteria (figure 4B, column 7, lines 7-56, and column 8, lines 15-34). Wiltshire discloses a gaming site (website) in figure 3, item 310. Wiltshire discloses in col. 8, lines 15-34 that a user accesses a website (gaming site) using a web browser such as Internet Explorer, Netscape Navigator or the like and downloads the program from the website (gaming site). The gaming data or information to the client/terminal is executed from the server/host computer, which updates the state (randomly-generated or graphical outcome data) of the game accordingly (col. 7, lines 7-44 and figure 2). Wiltshire further discloses connecting to the host/server computer from a client/terminal computer, which the client/terminal is a remote terminal located outside the gaming establishment by communication means of any local area, wide

Page 11

Art Unit: 3714

Page 12

area or global communication pathways, including the Internet and the World Wide Web. Walker was cited to teach the elements not expressly disclosed by Wiltshire as noted in the office action.

Appellant contends that Wiltshire and Walker fail to teach or suggest "relaying outcome data through a gaming site."

In response to appellant's arguments, the recitation of "relaying outcome data through a gaming site" has not been given patentable weight because the recitation occurs in the preamble. A preamble is generally not accorded any patentable weight where it merely recites the purpose of a process or the intended use of a structure, and where the body of the claim does not depend on the preamble for completeness but, instead, the process steps or structural limitations are able to stand alone. See In re Hirao, 535 F.2d 67, 190 USPQ 15 (CCPA 1976) and Kropa v. Robie, 187 F.2d 150, 152, 88 USPQ 478, 481 (CCPA 1951). Wiltshire does disclose a gaming site (website) in figure 3, item 310. Wiltshire further discloses in col. 8, lines 15-34 that a user accesses a website (gaming site) using a web browser such as Internet Explorer, Netscape Navigator or the like and downloads the program from the website (gaming site). The gaming data or information to the client/terminal is executed from the server/host computer, which updates the state (randomly-generated or graphical outcome data) of the game accordingly (col. 7, lines 7-44 and figure 2). The program that gets downloaded to the client/terminal is nothing more than a user interface that connects to the server through the different communication means like the Internet and the World Wide Webb to name a few. The data coming from the sever/host through the Internet and/or the World Wide Webb to the client/terminal is the same as the outcome data being relayed through the gaming site to the remote terminal. Regardless of how the data is relayed through the gaming site or directly to the remote terminal, the data being relayed does not change the outcome of the game.

Art Unit: 3714

Page 13

Appellant contends that Walker fails to teach or suggest outcome data that includes a "gaming machine type," as required by claims 46 and 56.

The Examiner respectfully disagrees. Walker teaches in figure 5, col. 6, lines 31-44 that multiple records are kept for each record pertaining to the remote play session of a particular player, as identified by a remote wagering terminal ID number, number of slot machines to be accessed, slot machine type, bet per pull, outcomes credit balance etc. Walker further teaches that the outcome data includes all game activity-related information, which includes the type of game being played or game type. For example, if a user picks a slot machine to play, then the outcome data of slot machine being displayed on the screen would be the outcome of results of the spinning reels, win or loss, which is the gaming machine type.

Appellant contends that Walker fails to teach or suggest outcome data that includes "player preferences," as required by claims 47 and 57.

The Examiner respectfully disagrees. Walker teaches that the outcome data includes all game activity-related information, which also includes the player preferences. Walker further teaches that a player enter play preferences at a remote wagering terminal and the remote wagering terminal transmits the play preference to a network sever that stores the play preferences. Based upon the play preferences, the network server identifies the outcome data from one or more slot machines and transmits this outcome data from those slot machines to the remote wagering terminal. In other words, if the player chooses to play one or more gaming machines at the same time the outcome data will transmit the outcome data of one or more gaming machines based on the player preference.

Appellant contends that Walker fails to teach or suggest a gaming sever initiating game play, as required by claims 50.

The Examiner respectfully disagrees. Walker was not used to disclose a gaming sever initiating game play. Wiltshire was used to disclose the game outcome resulting from the server initiating game play on the selected gaming machine on col. 8, lines 42-65.

(11) Related Proceeding(s) Appendix

No decision rendered by a court or the Board is identified by the examiner in the Related Appeals and Interferences section of this examiner's answer.

For the above reasons, it is believed that the rejections should be sustained.

Respectfully submitted,

Alex P. Rada

Conferees:

John Hotaling

JOHN M. HOTALING, II
PRIMARY EXAMINER

Corbett Coburn

CORBETT B. COBURN PRIMARY FYMANCE



UNITED STATES PATENT AND TRADEMARK OFFICE

UNITED STATES DEPARTMENT OF COMMERCE United States Patent and Trademark Office Address: COMMISSIONER FOR PATENTS P.O. Box 1450 Alexandria, Virginia 22313-1450 www.usplo.gov

APPLICATION NO.	FILING DATE	FIRST NAMED INVENTOR	ATTORNEY DOCKET NO.	CONFIRMATION NO.
09/688,501	10/16/2000	Shridhar P. Joshi	47079-00077	3225
30223 7	590 11/15/2006		EXAM	INER
JENKENS & GILCHRIST, P.C.		RADA, ALEX P		
225 WEST WA SUITE 2600	ASHINGTON	•	ART UNIT	PAPER NUMBER
CHICAGO, IL	60606		3714	

DATE MAILED: 11/15/2006

Please find below and/or attached an Office communication concerning this application or proceeding.



UNITED STATES DEPARTMENT OF COMMERCE U.S. Patent and Trademark Office

Address: COMMISSIONER FOR PATENTS P.O. Box 1450

Alexandria, Virginia 22313-1450

APPLICATION NO./	FILING DATE		ATTORNEY DOCKET NO.
CONTROL NO.		PATENT IN REEXAMINATION	
		<u> </u>	

EXAMINER

ART UNIT PAPER

20061113

DATE MAILED:

Please find below and/or attached an Office communication concerning this application or proceeding.

Commissioner for Patents

The IDS filed February 13, 2004 is considered by the examiner.

PTO-90C (Rev.04-03)

CHICAGO 278143v1 47079-00077

^{*}Examiner: Initial if citations considered, whether or not citation is in conformation with MPEP 609; draw line through citation if not in conformance and not considered. Include copy of this form with next communication to Applicant.



United States Patent and Trademark Office

Under Secretary of Commerce for Intellectual Property and Director of the United States Patent and Trademark Office P.O. Box 1450
Alexandria, Virginia 22313-1450
www.uspto.gov

JENKENS & GILCHRIST, P.C. 225 WEST WASHINGTON SUITE 2600

CHICAGO, IL 60606

Appeal No: 2007-1924 Application: 09/688,501 Appellant: Shridhar P. Joshi

MAILED

APR - 9 2007

U.S. PATENT AND TRADEMARK OFFICE BOARD OF PATENT APPEALS AND INTERFERENCES

Board of Patent Appeals and Interferences Docketing Notice

Application 09/688,501 was received from the Technology Center at the Board on March 07, 2007 and has been assigned Appeal No: 2007-1924.

A review of the file indicates that the following documents have been filed by appellant:

Appeal Brief filed on:

August 10, 2006

Reply Brief filed on:

NONE

Request for Hearing filed on: NONE

In all future communications regarding this appeal, please include both the application number and the appeal number.

The mailing address for the Board is:

BOARD OF PATENT APPEALS AND INTERFERENCES UNITED STATES PATENT AND TRADEMARK OFFICE P.O. BOX 1450 ALEXANDRIA, VIRGINIA 22313-1450

The facsimile number of the Board is 571-273-0052. Because of the heightened security in the Washington D.C. area, facsimile communications are recommended. Telephone inquiries can be made by calling 571-272-9797 and should be directed to a Program and Resource Administrator.

By order of the Board of Patent Appeals and Interferences



UNITED STATES DEPARTMENT OF COMMERCE United States Patent and Trademark Office Address COMMISSIONER FOR PATENTS P.O. Box 1450 Alexandra, Vignina 22313-1450 www.usplo.gov

APPLICATION NUMBER	PATENT NUMBER	GROUP ART UNIT	FILE WRAPPER LOCATION
09/688.501		3714	37M1

Correspondence Address / Fee Address Change

The following fields have been set to Customer Number 70243 on 05/03/2007

- Correspondence Address
- Maintenance Fee Address

The address of record for Customer Number 70243 is: NIXON PEABODY LLP 161 N CLARK ST. 48TH FLOOR CHICAGO,IL 60601-3213

To: Scanning (Remsen Bldg.)
From: Board of Patent Appeals
and Interferences (BPAI)

Scanning Coversheet



Serial No	8,501
Incoming	Date Received:
Outgoing	Date Mailed: 08/07/07
TOC Code: APPP	
Document Name: B69	kd Decision.
Annotations: Affi	tmed-in-bart

Note: Check box if this paper has been mailed by BPAI.

The opinion in support of the decision being entered today is *not* binding precedent of the Board.

UNITED STATES PATENT AND TRADEMARK OFFICE

BEFORE THE BOARD OF PATENT APPEALS AND INTERFERENCES

Ex parte SHRIDHAR P. JOSHI

Application 09/688,501¹ Technology Center 3700

Decided: August 8, 2007

Before JENNIFER D. BAHR, LINDA E. HORNER, and DAVID B. WALKER, *Administrative Patent Judges*.

WALKER, Administrative Patent Judge.

DECISION ON APPEAL

¹ The real party in interest is WMS Gaming, Inc. of Chicago, Illinois.

STATEMENT OF THE CASE

Shridhar P. Joshi ("Appellant") seeks our review under 35 U.S.C. § 134 of the Examiner's final rejection of claims 37-62. We have jurisdiction under 35 U.S.C. § 6(b). We affirm-in-part.²

THE INVENTION

Appellant claims:

A remote gaming method comprising a player accessing, via a remote terminal, a gaming site on a global computer network connected to the remote terminal. The player is able to provide via the remote terminal, personal identification information to the gaming site and select, via the remote terminal, a game of chance located at a gaming establishment for remote play. The remote terminal is located outside the gaming establishment. The player places, via the remote terminal, a wager for playing the selected game and receives randomly generated text or graphical outcome data at the remote terminal for the selected game. The outcome data being generated by either a gaming server or a gaming machine at the gaming establishment and is subsequently relayed to the gaming site.

(Specification 3:5-14).

Claims 37 and 39, reproduced below, are representative of the subject matter on appeal.

37. A remote gaming method comprising:

² Only those arguments actually made by Appellant have been considered in this decision. Arguments which Appellant could have made but chose not to make in the Briefs have not been considered and are deemed to be waived. *See* 37 C.F.R. § 41.37(c)(1)(vii) (2004).

accessing, via a remote terminal, a gaming site on a global computer network connected to said remote terminal;

providing, via said remote terminal, personal identification information to said gaming site;

selecting, via said remote terminal, a game of chance from a plurality of gaming machines located at a gaming establishment for remote play, said remote terminal being located outside said gaming establishment;

placing, via said remote terminal, a wager for playing said selected game; and

receiving randomly-generated text or graphical outcome data at said remote terminal for said selected game, said outcome data being generated by one of said plurality of gaming machines at said gaming establishment and relayed to said gaming site through a gaming server connected to said gaming site.

39. A method for playing a gaming machine located inside a gaming establishment from a remote terminal located outside the gaming establishment comprising:

establishing a communication link between said remote terminal and a gaming site on a global computer network, said gaming site in communication with a gaming server for collecting outcome data from gaming machines located inside the gaming establishment;

selecting a gaming machine at said gaming establishment using said remote terminal;

making a wager to play the selected gaming machine;

receiving outcome data, including game outcome, at said remote terminal resulting from a play of said gaming machine; and

generating a payout if said game outcome meets predetermined criteria.

THE REJECTIONS

The Examiner relies upon the following as evidence in support of the rejections:

Walker	US 6,001,016	Dec. 14, 1999
Wiltshire	US 6,409,602 B1	Jun. 25, 2002
Paravia	US 6,508,710 B1	Jan. 21, 2003

The following rejections are before us for review.

- 1. Claims 37-38 are rejected under 35 U.S.C. § 103(a) as unpatentable over Wiltshire in view of Paravia.
- 2. Claims 39-62 are rejected under 35 U.S.C. § 103(a) as unpatentable over Wiltshire in view of Walker.

ISSUES

The issues before us are whether Appellant has shown that the Examiner erred in rejecting the following claims under 35 U.S.C. § 103(a): (1) claims 37-38 as unpatentable over Wiltshire in view of Paravia; and (2) claims 39-62 as unpatentable over Wiltshire in view of Walker. The first issue turns on whether Wiltshire or Paravia discloses selecting a game of chance from a plurality of

gaming machines located within a gaming establishment and generating outcome data at one of a plurality of gaming machines located within the gaming establishment. The second rejection turns on whether Wiltshire or Walker discloses (1) selecting a gaming machine within a gaming establishment from a remote terminal located outside the gaming establishment; and (2) a gaming website that is in communications with a gaming server for collecting outcome data from gaming machines located inside a gaming establishment.

FINDINGS OF FACT

We find the following enumerated findings to be supported by at least a preponderance of the evidence. *Ethicon, Inc. v. Quigg*, 849 F.2d 1422, 1427, 7 USPQ2d 1152, 1156 (Fed. Cir. 1988) (explaining the general evidentiary standard for proceedings before the Office).

- 1. Wiltshire teaches a computer gaming system and method of operation wherein the gaming programs are executed entirely on a server/host computer, with only wagering input and display output operations being executed on the client/terminal computers to reduce the cost of hardware and software required for each client/terminal computer (Wiltshire, col. 2, ll. 22-51).
- 2. Wiltshire does not disclose selecting, via a remote terminal, a game of chance from a plurality of gaming machines located at a gaming establishment for remote play (Wiltshire, *passim*).

- 3. Wiltshire also does not teach randomly generating outcome data at one of a plurality of gaming machines located within a gaming establishment (Wiltshire, *passim*).
- 4. Wiltshire further discloses a computer gaming system wherein a gaming server/host computer is connected to a plurality of remote client/terminal computers via network interface and communications pathways (Wiltshire, col. 3, ll. 61-66). Wiltshire teaches that the communications pathways can be any type of local area, wide area or global communication pathways, including the Internet and the World Wide Web (Wiltshire, col. 5, ll. 30-32). Wiltshire teaches that the client terminal first connects to a website to download the terminal software, installs the software on the client/terminal, and then uses the software to connect to the server/host computer (Wiltshire, col. 8, ll. 15-33).
- 5. Wiltshire does not teach that the website for downloading the client/terminal software is in communication with a gaming server for collecting outcome data from gaming machines located inside a gaming establishment (Wiltshire, *passim*).
- 6. Paravia teaches an automated gaming service for one or more players that can be implemented in a computer-based environment to allow automated computation of wagers, payouts, and other parameters (Paravia, col. 1, 60-67).

- 7. Paravia does not disclose selecting, via a remote terminal, a game of chance from a plurality of gaming machines located at a gaming establishment for remote play (Paravia, *passim*).
- 8. Paravia also does not teach randomly generating outcome data at one of a plurality of gaming machines located within a gaming establishment (Paravia, *passim*).
- 9. Walker teaches a method and system for remote play of a gaming device, such as a slot machine using a gaming server, a plurality of gaming devices, and a remote wagering terminal. The gaming devices are configured to generate outcome data and automatically communicate the outcome data to the gaming server, which is configured to select outcome data from at least one of the gaming devices for receipt by the remote wagering terminal (Walker, col. 2, Il. 51-59).
- 10. Walker teaches a remote wagering terminal that transmits the play preferences to a slot network server that stores the play preferences. Based on the play preferences, the slot network server identifies the outcome data from one or more slot machines and transmits this outcome data from those slot machines to the remote wagering terminal (Walker, col. 3, 11. 42-48).
- 11. Walker discloses an alternate embodiment wherein the remote wagering terminal does not make a payout but rather directs the slot network server to increment the credit balance by the amount of the payout (Walker, col. 7, ll. 60-64).

- 12. Walker does not teach a gaming website in communication with a gaming server for collecting outcome data from gaming machines located inside the gaming establishment (Walker, *passim*).
- 13. Claim 6 of Walker discloses "said step of receiving data includes receiving a slot machine type" (Walker, col. 13, ll. 11-12).
- 14. Claim 7 of Walker discloses "wherein said step of receiving data includes receiving player preferences" (Walker, col. 13, ll. 13-14).

PRINCIPLES OF LAW

"Section 103 forbids issuance of a patent when 'the differences between the subject matter sought to be patented and the prior art are such that the subject matter as a whole would have been obvious at the time the invention was made to a person having ordinary skill in the art to which said subject matter pertains." *KSR Int'l Co. v. Teleflex Inc.*, 127 S.Ct. 1727, 1734, 82 USPQ2d 1385, 1391 (2007). The question of obviousness is resolved on the basis of underlying factual determinations including (1) the scope and content of the prior art, (2) any differences between the claimed subject matter and the prior art, (3) the level of skill in the art, and (4) where in evidence, so-called secondary considerations. *Graham v. John Deere Co.*, 383 U.S. 1, 17-18, 148 USPQ 459, 467 (1966). *See also KSR*, 127 S.Ct. at 1734, 82 USPQ2d at 1391 ("While the sequence of these questions might be reordered in any particular case, the [*Graham*] factors continue to define the inquiry that controls.").

In rejecting claims under 35 U.S.C. § 103(a), the examiner bears the initial

burden of establishing a prima facie case of obviousness. *In re Oetiker*, 977 F.2d 1443, 1445, 24 USPQ2d 1443, 1444 (Fed. Cir. 1992). *See also In re Piasecki*, 745 F.2d 1468, 1472, 223 USPQ 785, 788 (Fed. Cir. 1984). Only if this initial burden is met does the burden of coming forward with evidence or argument shift to the appellant. *Id.* at 1445, 24 USPQ2d at 1444. *See also Piasecki*, 745 F.2d at 1472, 223 USPQ at 788. Obviousness is then determined on the basis of the evidence as a whole and the relative persuasiveness of the arguments. *See Oetiker*, 977 F.2d at 1445, 24 USPQ2d at 1444; *Piasecki*, 745 F.2d at 1472, 223 USPQ at 788.

ANALYSIS

A. Rejection of claims 37-38 under 35 U.S.C. § 103(a) as unpatentable over Wiltshire in view of Paravia.

Contrary to the findings of the Examiner, Wiltshire discloses neither selecting a game of chance from a plurality of gaming machines located within a gaming establishment nor generating outcome data at one of a plurality of gaming machines located within a gaming establishment (Findings of Fact 2-3). The Examiner's reference to Figures 4B-9D of Wiltshire does not meet the missing limitations, because the displayed gaming machines are virtual machines and the gaming programs are executed entirely on a server/host computer (Finding of Fact 1). Paravia also fails to teach the missing limitations. The Examiner has provided no reference showing the missing limitations, nor has he made a prima facie case of obviousness of claims 37-38 over Wiltshire in view of Paravia.

B. Rejection of claims 39-62 under 35 U.S.C. § 103(a) as unpatentable over Wiltshire in view of Walker.

Appellant argues that the rejection of independent claims 39, 52, and 62 is improper because "Wiltshire and Walker fail to teach or suggest selecting a gaming machine within a gaming establishment from 'a remote terminal located outside the gaming establishment." (Br. 16). Wilshire teaches accessing a game server which runs gaming programs from a remote terminal, but does not disclose selecting a gaming machine within a gaming establishment from a remote terminal located outside the gaming establishment (Findings of Fact 1-2). Walker teaches entering play preferences at a remote wagering terminal that are used by a slot network server to select one or more slot machines (Finding of Fact 10).

Appellant argues that Walker appears to teach that "the remote wagering terminal is located right there on the premises of the gaming establishment." (Br. 17) The Appellant relies in part on the fact that Walker discloses coin hoppers with each slot machine that would be difficult to service if the remote wagering terminals were not located in the gambling establishment (Br. 17). However, Walker also discloses an alternate embodiment wherein the remote wagering terminal does not make a payout but rather directs the slot network server to increment the credit balance by the amount of the payout (Finding of Fact 11). Walker does not explicitly limit the location of the remote wagering terminal to the gaming establishment, and its name at least implies the contrary. Moreover, Wiltshire teaches remote client/terminals that would meet the remote terminal limitation of claims 39, 52, and 62.

Application 09/688,501

Appellant also argues that the rejection of claims 39, 52, and 62 is improper because "Wiltshire and Walker fail to teach or suggest 'relaying outcome data' through a gaming site" (Br. 17). Appellant is correct, but only as to claim 39, because the disputed limitation does not appear in the language of claims 52 or 62. Wiltshire discloses a website for downloading client/terminal software, but does not teach that the website is in communication with a gaming server for collecting outcome data from gaming machines located inside a gaming establishment as required by independent claim 39 (Findings of Fact 4-5). Walker does not correct that deficiency (Finding of Fact 12). The Examiner has provided no reference showing the missing limitation, nor has he made a prima facie case of obviousness over Wiltshire in view of Walker with respect to claim 39 and its dependent claims, 40-51.

Because the disputed claim limitation is not present in claims 52 and 62, Appellant has not shown that the Examiner erred in rejecting claims 52 and 62. Moreover, because Appellant separately argues only claims 56 and 57, claims 53-55 and 58-61 fall with claim 52. See 37 C.F.R. § 41.37(c)(1)(vii). See also In re Young, 927 F.2d 588, 590, 18 USPQ2d 1089, 1091 (Fed. Cir. 1991).

Appellant argues that "Walker fails to teach or suggest outcome data that includes a 'gaming machine type,' as required by claims 46 and 56." (Br. 18). Appellant misstates the language of claim 56, which actually requires that "said operation of receiving information includes receiving a gaming machine type" (Br. Claim Appendix 6). In fact, claim 6 of Walker discloses "said step of receiving data includes receiving a slot machine type," (Finding of Fact 13), which meets the

Application 09/688,501

limitation of claim 56 of "receiving a gaming machine type." Appellant has not shown that the Examiner erred in rejecting claim 56.

Appellant further argues that "Walker fails to teach or suggest outcome data that includes 'player preferences' as required by claims 47 and 57." (Br. 19). Appellant misstates the language of claim 57, which actually requires that "said operation of receiving information includes receiving player preferences" (Br. Claim Appendix 6). In fact, claim 7 of Walker discloses "wherein said step of receiving data includes receiving player preferences," (Finding of Fact 14), which meets the disputed limitation of claim 57. Appellant has not shown that the Examiner erred in rejecting claim 57.

CONCLUSIONS

We conclude that Appellant has shown that the Examiner erred in rejecting claims 37-51 under 35 U.S.C. § 103(a), but has not shown that the Examiner erred in rejecting claims 52-62 under 35 U.S.C. § 103(a).

DECISION

The decision of the Examiner to reject claims 37-51 under 35 U.S.C. § 103(a) is reversed. The decision of the Examiner to reject claims 52-62 under 35 U.S.C. § 103(a) is affirmed.

Application 09/688,501

No time period for taking any subsequent action in connection with this appeal may be extended under 37 C.F.R. § 1.136(a). See 37 C.F.R. § 1.136(a)(1)(iv) (2006).

AFFIRMED-IN-PART

JRG

NIXON PEABODY LLP 161 N CLARK ST. 48TH FLOOR CHICAGO, IL 60601-3213 OCT 1 5 2007

IN THE UNITED STATES PATENT AND TRADEMARK OFFICE

Application No.

09/688,501

Applicants

Shridhar P. Joshi

Filed

October 16, 2000

Title

METHOD OF TRANSFERRING GAMING DATA ON A

GLOBAL COMPUTER NETWORK

TC/A.U.

3714

Examiner

Alex P. Rada

Docket No.

247079-00077USPT

Customer No.

70243

CERTIFICATE OF MAILING

I hereby certify that this correspondence is being deposited with the United States Postal Service as first class mail, postage prepaid, in an envelope addressed to the MS Amendment, Commissioner for Patents, PO. Box 1450, Alexandria, VA 22313-1450, on October 9, 2007.

Signature:

Christine Pisarski

MS Amendment Commissioner for Patents P.O. Box 1450 Alexandria, VA 22313-1450

AMENDMENT AND RESPONSE TO BOARD DECISION DATED AUGUST 8, 2007

Dear Sir:

This is in response to the Office Action dated August 8, 2007. The shortened statutory period for response is two months from the mailing date, i.e., by October 8, 2007, and this response is being filed on October 9, 2007, because October 8, 2007 is a federal holiday. Please enter the following amendments and remarks into the record for this application.

Amendments to the claims are reflected in the listing of claims which begins on page 2 of this paper.

Remarks/Arguments begin on page 6 of this paper.

10751665.1

247079/000077

Listing of Claims:

This listing of claims will replace all prior versions, and listing, of claims in the application.

Claims 1-36. (Cancelled)

37. (Previously Presented) A remote gaming method comprising:

accessing, via a remote terminal, a gaming site on a global computer network connected to said remote terminal;

providing, via said remote terminal, personal identification information to said gaming site;

selecting, via said remote terminal, a game of chance from a plurality of gaming machines located at a gaming establishment for remote play, said remote terminal being located outside said gaming establishment;

placing, via said remote terminal, a wager for playing said selected game; and receiving randomly-generated text or graphical outcome data at said remote terminal for said selected game, said outcome data being generated by one of said plurality of gaming machines at said gaming establishment and relayed to said gaming site through a gaming server connected to said gaming site.

Application No. 09/688,501

Amendment and Response To Board Decision Dated August 8, 2007

38. (Previously Presented) A remote gaming method using a gaming server, a remote terminal, and a gaming site on a global computer network, said gaming server being located at a gaming establishment, said remote terminal being located outside said gaming establishment, said gaming site being provided on said global computer network, the method comprising:

receiving, at said gaming server, personal identification information, game selection information, and wager information from a player accessing said gaming site via said remote terminal, said remote terminal being connected to said global computer network;

randomly generating outcome data at one of a plurality of gaming machines communicatively coupled to said gaming server, said outcome data being generated for a game selected according to said game selection information, said plurality of gaming machines being located at said gaming establishment;

receiving said outcome data at said gaming server; and

transmitting said outcome data from said gaming server to said gaming site for display to said player on said remote terminal in text or graphical form.

39. (Previously Presented) A method for playing a gaming machine located inside a gaming establishment from a remote terminal located outside the gaming establishment comprising:

establishing a communication link between said remote terminal and a gaming site on a global computer network, said gaming site in communication with a gaming server for collecting outcome data from gaming machines located inside the gaming establishment;

selecting a gaming machine at said gaming establishment using said remote terminal; making a wager to play the selected gaming machine;

receiving outcome data, including game outcome, at said remote terminal resulting from a play of said gaming machine; and

generating a payout if said game outcome meets predetermined criteria.

- 40. (Previously Presented) The method of claim 39 wherein said outcome data comprises information identifying the value of said payout; and further comprising the step of using said payout information to simulate a display of said game outcome at said remote location.
- 41. (Previously Presented) The method of claim 39 further comprising using said outcome data to simulate a display of said game outcome on said remote terminal.
- 42. (Previously Presented) The method of claim 39, wherein said selected gaming machine comprises a slot machine and wherein said game outcome data includes a reel position.
- 43. (Previously Presented) The method of claim 39 wherein said selected gaming machine comprises a video poker machine including a display for displaying a poker hand.

Te .

Application No. 09/688,501

Amendment and Response To Board Decision Dated August 8, 2007

44. (Previously Presented) The method of claim 39 wherein said step of receiving outcome data includes receiving outcome data from a plurality of gaming machines for remote play.

45. (Previously Presented) The method of claim 44 wherein said step of receiving outcome data includes receiving a gaming machine identifier.

46. (Previously Presented) The method of claim 44 wherein said step of receiving outcome data includes receiving a gaming machine type.

47. (Previously Presented) The method of claim 44 wherein said step of receiving outcome data includes receiving player preferences.

48. (Previously Presented) The method of claim 39 wherein said selected gaming machine comprises a slot machine and wherein said game outcome comprises information identifying a reel position of said gaming machine; and further comprising the step of using said outcome information to display said reel position on said remote terminal.

49. (Previously Presented) The method of claim 39 and further including the steps of receiving a player identifier; and transmitting said player identifier for identification of said player.

50. (Previously Presented) The method of claim 39 wherein said game outcome results from the server initiating game play on the selected gaming machine.

51. (Previously Presented) The method of claim 39 wherein said game outcome results from the manual game play on the selected gaming machine.

Claims 52-62. (Cancelled)

10751665.1 5 247079/000077

REMARKS/ARGUMENTS

Claims 37-51 remain in the application for further prosecution. No claims have been amended. Claims 52-62 have been canceled.

Previous Rejections under 35 USC § 103(a)

Claims 37-38 are rejected under 35 U.S.C. § 103(a) as unpatentable over U.S. Patent No. 6,409,602 (Wiltshire) in view of U.S. Patent No. 6,508,710 (Paravia).

Claims 39-62 are rejected under 35 U.S.C. § 103(a) as unpatentable over U.S. Patent No. 6,409,602 (Wiltshire) in view of U.S. Patent No. 6,001,016 (Walker).

Those rejections were appealed.

Decision of the Board of Appeals Dated August 8, 2007

The Board reversed the Examiner's rejection of claims 37-51. However, the Board affirmed the Examiner's rejection of claims 52-62.

Applicants have now canceled Claims 52-62. Accordingly, the Applicant's respectfully request that a Notice of Allowance be issued in this matter with regard to pending claims 37-51.

Application No. 09/688,501

Amendment and Response To Board Decision Dated August 8, 2007

Conclusion

It is the Applicants' belief that all of the claims are now in condition for allowance and action towards that effect is respectfully requested.

If there are any matters which may be resolved or clarified through a telephone interview, the Examiner is requested to contact the undersigned attorney at the number indicated. It is believed that no fees are presently due; however, should any additional fees be required (except for payment of the issue fee), the Commissioner is authorized to deduct the fees from Nixon Peabody Deposit Account No. 50-4181, Order No. 247079-00077USPT.

Respectfully submitted,

Date: October 9, 2007

Daniel J. Burnham & Reg. No. 39,618

NIXON PEABODY LLP

161 North Clark Street., 48th Floor

Chicago, Illinois 60601-3213

(312) 425-3900 (Telephone) (312) 425-3909 (Facsimile)

Attorney for Applicants


10751665.1 7 247079/000077





5 2007 B			•				-
MAN OF	AME	ndmen't t	(RANSMI)	TTAL LE	TTER		ocket No. 9-00077USPT
	Applicatio 09/688		Filing [October 1		Exami Alex P.		Art Unit 3225
Applican	t(s): Shri	idhar P. Joshi					
Invention	METHO	OD OF TRANS	FERRING GA	MING DATA	ON A GLOBAL	. COMPUTER	NETWORK
		TC with is an amen		above-identifi	ed application.		
				S AS AMEN	DED	п	
		Claims Remaining After Amendment	Highest Number Previously Paid	Number Extra Claims Present	Rate.		
1 1 1 1 1 1	Claims	15	- 26 =	0	x 50.0	00	0.00
Indep Claim	endent s	3	- 5 =	0	x 200.0	00	0.00
		dent Claims (ch	eck if applicabl	le)		:	
		se specify):	OR THIS AME	NDMENT:			0.00
X No Pla A G Pa X Th as	ease charduplicate of check in the check ind	al fee is require ge Deposit Acc copy of this she he amount of \$ credit card. For r is hereby auth d below. A dup ny overpaymer	count Noeet is enclosedorm PTO-2038 norized to charallicate copy of the factorial forms.	to cover is attached. ge and credit this sheet is e	enclosed.	f\$enclosed.)-4181 <u> </u>
Darffe Attorr NIXO 161 N Chica	I J. Burnh ney Reg. I N PEABO Jorth Clark	No.:		n processing f	fees required un	October	
an envelo	pe addresse	is correspondence is d to: MS Amendme	s being deposited yent, Commissioner to	for Patents, P.O. E	al Service with suffice 80x 1450, Alexandri	ient postage as Fi a, VA 22313-1450 (Christine Pisarsk), on the date

10757597.1 247079/000077



Attorney Docket No.: 247079-00077USPT

Certificate of Mailing Under 37 CFR 1.8

I hereby certify that this correspondence is being deposited with the United States Postal Service with sufficient postage as First Class Mail in an envelope addressed to:

Commissioner for Patents MS Amendments P.O. Box 1450 Alexandria, VA 22313-1450

on	October 9, 2007
	Date

Signature

Christine Pisarski

Typed or printed name of person signing Certificate

N/A

Registration Number, if applicable

Telephone Number

Note: Each paper must have its own certificate of mailing, or this certificate must identify each submitted paper.

- 1. Amendment and Response to Board Decision Dated August 8, 2007 (7 pgs);
- 2. Amendment Transmittal (in duplicate (2 pgs);
- 3. Certificate of Mailing (1 pg); and
- 4. Acknowledgement Postcard

247079/000077

PTO/SB/06 (07-06)
Approved for use through 1/31/2007. OMB 0651-0032
U.S. Patent and Trademark Office; U.S. DEPARTMENT OF COMMERCE

P/	PATENT APPLICATION FEE DETERMINATION RECORD Substitute for Form PTO-875						opplication or	Docket Number 8,501	Fil	ing Date 16/2000	To be Mailed
	Al	PPLICATION A	AS FILE (Column 1		Column 2)		SMALL	ENTITY \square	OR		HER THAN
	FOR	NU	JMBER FIL	.ED NUN	ED NUMBER EXTRA			FEE (\$)		RATE (\$)	FEE (\$)
	BASIC FEE (37 CFR 1.16(a), (b),	or (c))	N/A		N/A		N/A			N/A	
	SEARCH FEE (37 CFR 1.16(k), (i),	or (m))	N/A		N/A		N/A			N/A	
	EXAMINATION FE (37 CFR 1.16(o), (p),		N/A		N/A		N/A			N/A	
	TAL CLAIMS CFR 1.16(i))		min	us 20 = *		1	x \$ =		OR	x \$ =	
	EPENDENT CLAIM CFR 1.16(h))	IS	mi	inus 3 = *			x \$ =			x \$ =	
	APPLICATION SIZE (37 CFR 1.16(s))	shee' is \$2: additi	s of pape 50 (\$125 onal 50 s	ation and drawing er, the application for small entity) sheets or fraction a)(1)(G) and 37 (n size fee due for each i thereof. See						
	MULTIPLE DEPEN	NDENT CLAIM PR	ESENT (3	7 CFR 1.16(j))							
* If t	he difference in col	umn 1 is less than	zero, ente	r "0" in column 2.			TOTAL			TOTAL	
	APP	(Column 1)	AMEND	DED - PART II (Column 2)	(Column 3)		SMAL	L ENTITY	OR		ER THAN ALL ENTITY
ΤN	10/15/2007	CLAIMS REMAINING AFTER AMENDMENT		HIGHEST NUMBER PREVIOUSLY PAID FOR	PRESENT EXTRA		RATE (\$)	ADDITIONAL FEE (\$)		RATE (\$)	ADDITIONAL FEE (\$)
AMENDMENT	Total (37 CFR 1.16(i))	* 15	Minus	** 39	= 0	1	x \$ =		OR	X \$50=	0
	Independent (37 CFR 1.16(h))	* 3	Minus	***8	= 0	1	x \$ =		OR	X \$210=	0
\ME	Application S	ize Fee (37 CFR 1	.16(s))								
	FIRST PRESEN	NTATION OF MULTIF	LE DEPEN	DENT CLAIM (37 CFF	R 1.16(j))				OR		
							TOTAL ADD'L FEE		OR	TOTAL ADD'L FEE	0
		(Column 1)		(Column 2)	(Column 3)						
		CLAIMS REMAINING AFTER AMENDMENT		HIGHEST NUMBER PREVIOUSLY PAID FOR	PRESENT EXTRA		RATE (\$)	ADDITIONAL FEE (\$)		RATE (\$)	ADDITIONAL FEE (\$)
MENT	Total (37 CFR 1.16(i))	*	Minus	**	=		x \$ =		OR	x \$ =	
	Independent (37 CFR 1.16(h))	*	Minus	***	=		x \$ =		OR	x \$ =	
AMEND	Application S	ize Fee (37 CFR 1	.16(s))								
AN	FIRST PRESEN	NTATION OF MULTIF	LE DEPEN	DENT CLAIM (37 CFF	R 1.16(j))				OR		
				_			TOTAL ADD'L FEE		OR	TOTAL ADD'L FEE	
** If *** I	* If the entry in column 1 is less than the entry in column 2, write "0" in column 3. ** If the "Highest Number Previously Paid For" IN THIS SPACE is less than 20, enter "20". *** If the "Highest Number Previously Paid For" IN THIS SPACE is less than 3, enter "3". The "Highest Number Previously Paid For" (Total or Independent) is the highest number found in the appropriate box in column 1.										

This collection of information is required by 37 CFR 1.16. The information is required to obtain or retain a benefit by the public which is to file (and by the USPTO to process) an application. Confidentiality is governed by 35 U.S.C. 122 and 37 CFR 1.14. This collection is estimated to take 12 minutes to complete, including gathering, preparing, and submitting the completed application form to the USPTO. Time will vary depending upon the individual case. Any comments on the amount of time you require to complete this form and/or suggestions for reducing this burden, should be sent to the Chief Information Officer, U.S. Patent and Trademark Office, U.S. Department of Commerce, P.O. Box 1450, Alexandria, VA 22313-1450. DO NOT SEND FEES OR COMPLETED FORMS TO THIS ADDRESS. **SEND TO: Commissioner for Patents, P.O. Box 1450, Alexandria, VA 22313-1450.**If you need assistance in completing the form, call 1-800-PTO-9199 and select option 2.

EAST Search History

Ref #	Hits	Search Query	DBs	Default Operator	Plurals	Time Stamp
L1	7914	(463/16-25,29,40-42).CCLS.	US-PGPUB; USPAT; USOCR	OR	OFF .	2007/10/25 16:16
L2	3161455	@ad<="20001016"	US-PGPUB; USPAT; USOCR	OR	ON	2007/10/25 16:16
L3	1845	1 and 2	US-PGPUB; USPAT; USOCR	OR	ON	2007/10/25 16:26
L8	0	((remote with terminal) and (gam\$3 with site) and (casino establishment) and (personal with identification) and server and wager and game and network).clm.	US-PGPUB; USPAT; USOCR	OR	ON	2007/10/25 16:22
L9	0	((remote with terminal) and (gam\$3 with site) and (casino establishment) and (personal with identification) and server and wager and (gam\$3 with machine) and network).clm.	US-PGPUB; USPAT; USOCR	OR	ON	2007/10/25 16:23
L10	0	3 and ((remote with terminal) and (gam\$3 with site) and (casino establishment) and (personal with identification) and server and wager and (gam\$3 with machine) and network).clm.	.US-PGPUB; USPAT; USOCR	OR	ON	2007/10/25 16:26
L11	3543	(463/16,42).CCLS.	US-PGPUB; USPAT; USOCR	OR	OFF	2007/10/25 16:26
L12	742	11 and 2	US-PGPUB; USPAT; USOCR	OR	ON	2007/10/25 16:26
L13	0	12 and ((remote with terminal) and (gam\$3 with site) and (casino establishment) and (personal with identification) and server and wager and (gam\$3 with machine) and network).clm.	US-PGPUB; USPAT; USOCR	OR	ON	2007/10/25 16:26



United States Patent and Trademark Office

UNITED STATES DEPARTMENT OF COMMERCE United States Patent and Trademark Office Address: COMMISSIONER FOR PATENTS P.O. Box 1450 Alexandria, Virginia 22313-1450 www.uspto.gov

NOTICE OF ALLOWANCE AND FEE(S) DUE

70243

161 N CLARK ST.

CHICAGO, IL 60601-3213

48TH FLOOR

7590

11/08/2007

NIXON PEABODY LLP

EXAMINER RADA, ALEX P ART UNIT PAPER NUMBER

DATE MAILED: 11/08/2007

APPLICATION NO.	FILING DATE	FIRST NAMED INVENTOR	ATTORNEY DOCKET NO.	CONFIRMATION NO.
09/688,501	10/16/2000	Shridhar P. Joshi	47079-00077	3225

TITLE OF INVENTION: METHOD OF TRANSFERRING GAMING DATA ON A GLOBAL COMPUTER NETWORK

APPLN. TYPE	SMALL ENTITY	ISSUE FEE DUE	PUBLICATION FEE DUE	PREV. PAID ISSUE FEE	TOTAL FEE(S) DUE	DATE DUE
nonprovisional	NO	\$1440	\$0	\$0	\$1440	02/08/2008

THE APPLICATION IDENTIFIED ABOVE HAS BEEN EXAMINED AND IS ALLOWED FOR ISSUANCE AS A PATENT. PROSECUTION ON THE MERITS IS CLOSED. THIS NOTICE OF ALLOWANCE IS NOT A GRANT OF PATENT RIGHTS. THIS APPLICATION IS SUBJECT TO WITHDRAWAL FROM ISSUE AT THE INITIATIVE OF THE OFFICE OR UPON PETITION BY THE APPLICANT. SEE 37 CFR 1.313 AND MPEP 1308.

THE ISSUE FEE AND PUBLICATION FEE (IF REQUIRED) MUST BE PAID WITHIN THREE MONTHS FROM THE MAILING DATE OF THIS NOTICE OR THIS APPLICATION SHALL BE REGARDED AS ABANDONED. THIS STATUTORY PERIOD CANNOT BE EXTENDED. SEE 35 U.S.C. 151. THE ISSUE FEE DUE INDICATED ABOVE DOES NOT REFLECT A CREDIT FOR ANY PREVIOUSLY PAID ISSUE FEE IN THIS APPLICATION. IF AN ISSUE FEE DAY PREVIOUSLY BEEN PAID IN THIS APPLICATION (AS SHOWN ABOVE), THE RETURN OF PART B OF THIS FORM WILL BE CONSIDERED A REQUEST TO REAPPLY THE PREVIOUSLY PAID ISSUE FEE TOWARD THE ISSUE FEE NOW DUE.

HOW TO REPLY TO THIS NOTICE:

I. Review the SMALL ENTITY status shown above.

If the SMALL ENTITY is shown as YES, verify your current SMALL ENTITY status:

A. If the status is the same, pay the TOTAL FEE(S) DUE shown above.

B. If the status above is to be removed, check box 5b on Part B -Fee(s) Transmittal and pay the PUBLICATION FEE (if required) and twice the amount of the ISSUE FEE shown above, or

If the SMALL ENTITY is shown as NO:

A. Pay TOTAL FEE(S) DUE shown above, or

B. If applicant claimed SMALL ENTITY status before, or is now claiming SMALL ENTITY status, check box 5a on Part B - Fee(s) Transmittal and pay the PUBLICATION FEE (if required) and 1/2 the ISSUE FEE shown above.

II. PART B - FEE(S) TRANSMITTAL, or its equivalent, must be completed and returned to the United States Patent and Trademark Office (USPTO) with your ISSUE FEE and PUBLICATION FEE (if required). If you are charging the fee(s) to your deposit account, section "4b" of Part B - Fee(s) Transmittal should be completed and an extra copy of the form should be submitted. If an equivalent of Part B is filed, a request to reapply a previously paid issue fee must be clearly made, and delays in processing may occur due to the difficulty in recognizing the paper as an equivalent of Part B.

III. All communications regarding this application must give the application number. Please direct all communications prior to issuance to Mail Stop ISSUE FEE unless advised to the contrary.

IMPORTANT REMINDER: Utility patents issuing on applications filed on or after Dec. 12, 1980 may require payment of maintenance fees. It is patentee's responsibility to ensure timely payment of maintenance fees when due.

Page 1 of 3

PART B - FEE(S) TRANSMITTAL

Complete and send this form, together with applicable fee(s), to: Mail

Mail Stop ISSUE FEE
Commissioner for Patents
P.O. Box 1450
Alexandria, Virginia 22313-1450
or Fax (571)-273-2885

INSTRUCTIONS: This appropriate. All further indicated unless correct maintenance fee notifical	ea below or directed off	or transmitting the ISSI of the Patent, advance of the patent, advance of the patents in Block 1, by (JE FEE and PUBLICAT rders and notification of range and specifying a new corresponding to the second	spondence address;	and/or (b) indicating a sepa	rate "FEE ADDRESS" fo
CURRENT CORRESPOND	ENCE ADDRESS (Note: Use Bi	ock 1 for any change of address)	Fee pap	e: A certificate of a (s) Transmittal. This ers. Each additional e its own certificate	s certific:	ate cannot be used for	r domestic mailings of the or any other accompanying nt or formal drawing, mus
70243 NIXON PEAB 161 N CLARK S 48TH FLOOR	SODY LLP ST.	/2007		Cort	ificata a	f Mailing or Trans	nission deposited with the Unitee t class mail in an envelop above, or being facsimile te indicated below.
CHICAGO, IL	50601-3213						(Depositor's name)
							(Signature)
							(Date)
APPLICATION NO.	FILING DATE		FIRST NAMED INVENTOR		ATTORN	NEY DOCKET NO.	CONFIRMATION NO.
09/688,501	10/16/2000		Shridhar P. Joshi		47	7079-00077	3225
APPLN. TYPE	SMALL ENTITY	ISSUE FEE DUE	ATA ON A GLOBAL CON	1			
<u> </u>			PUBLICATION FEE DUE	PREV. PAID ISSUE	FEE	TOTAL FEE(S) DUE	DATE DUE
nonprovisional	NO	\$1440	\$0	\$0		\$1440	02/08/2008
EXAM	IINER	ART UNIT	CLASS-SUBCLASS	ļ			
RADA,	ALEX P	3714	463-042000				
 Change of correspondence address or indication of "Fee Address" (37 CFR 1.363). Change of correspondence address (or Change of Correspondence Address form PTO/SB/122) attached. "Fee Address" indication (or "Fee Address" Indication form PTO/SB/47; Rev 03-02 or more recent) attached. Use of a Customer Number is required. 			2. For printing on the p (1) the names of up to or agents OR, alternati (2) the name of a singl registered attorney or a 2 registered patent atto listed, no name will be	3 registered patent vely, e firm (having as a agent) and the name rneys or agents. If r printed.	attorney member es of up t	a 2	
PLEASE NOTE: Uni recordation as set fort (A) NAME OF ASSIG	less an assignee is identi h in 37 CFR 3.11. Comp GNEE	fied below, no assignee letion of this form is NO	THE PATENT (print or type data will appear on the part of the part	atent. If an assigne assignment. and STATE OR Co	OUNTR	Y)	
	are submitted: Io small entity discount p # of Copies	ermitted)	 Payment of Fee(s): (Plea A check is enclosed. Payment by credit car The Director is hereby overpayment, to Depo 	d. Form PTO-2038	is attach	ed. suired fee(s), any def	
5. Change in Entity Sta						,	
	s SMALL ENTITY statu		b. Applicant is no long				
NOTE: The Issue Fee an interest as shown by the	d Publication Fee (if requeecords of the United Sta	ired) will not be accepted tes Patent and Trademark	d from anyone other than the Office.	he applicant; a regis	tered atte	orney or agent; or the	assignce or other party ir
Authorized Signature				Date			
Typed or printed name	e			Registration No	o		
This collection of inform an application. Confident submitting the completed this form and/or suggesti Box 1450, Alexandria, V Alexandria, Virginia 223 Under the Paperwork Rec	ation is required by 37 C tiality is governed by 35 1 application form to the ons for reducing this bur lirginia 22313-1450. DO 13-1450. duction Act of 1995, no page 15 and 15 a	FR 1.311. The informatic U.S.C. 122 and 37 CFR USPTO. Time will vary den, should be sent to the NOT SEND FEES OR (persons are required to res	n is required to obtain or r 1.14. This collection is est depending upon the indiv e Chief Information Office COMPLETED FORMS TO spond to a collection of info	etain a benefit by the imated to take 12 m idual case. Any cor ar, U.S. Patent and 1 D THIS ADDRESS.	e public sinutes to nments of rademar SEND	which is to file (and complete, including on the amount of tink Office, U.S. Depa TO: Commissioner for	by the USPTO to process gathering, preparing, and e you require to complete timent of Commerce, P.O. or Patents, P.O. Box 1450



United States Patent and Trademark Office

UNITED STATES DEPARTMENT OF COMMERCE United States Patent and Trademark Office Address: COMMISSIONER FOR PATENTS P.O. Box 1450 Alexandria, Virginia 22313-1450 www.uspto.gov

APPLICATION NO.	FIL	LING DATE FIRST NAMED INVENTOR		ATTORNEY DOCKET NO.	CONFIRMATION NO.	
09/688,501	09/688,501 10/16/2000		Shridhar P. Joshi	47079-00077 3225		
70243	7590	11/08/2007		EXAM	INER	
NIXON PEAB	ODY LLI			RADA,	ALEX P	
161 N CLARK	ST.			ART UNIT	PAPER NUMBER	
48TH FLOOR CHICAGO, IL 6	50601-3213	;		3714 DATE MAILED: 11/08/200	7	

Determination of Patent Term Adjustment under 35 U.S.C. 154 (b)

(application filed on or after May 29, 2000)

The Patent Term Adjustment to date is 551 day(s). If the issue fee is paid on the date that is three months after the mailing date of this notice and the patent issues on the Tuesday before the date that is 28 weeks (six and a half months) after the mailing date of this notice, the Patent Term Adjustment will be 551 day(s).

If a Continued Prosecution Application (CPA) was filed in the above-identified application, the filing date that determines Patent Term Adjustment is the filing date of the most recent CPA.

Applicant will be able to obtain more detailed information by accessing the Patent Application Information Retrieval (PAIR) WEB site (http://pair.uspto.gov).

Any questions regarding the Patent Term Extension or Adjustment determination should be directed to the Office of Patent Legal Administration at (571)-272-7702. Questions relating to issue and publication fee payments should be directed to the Customer Service Center of the Office of Patent Publication at 1-(888)-786-0101 or (571)-272-4200.

		· · · · · · · · · · · · · · · · · · ·
, de	Application No.	Applicant(s)
	09/688,501	JOSHI, SHRIDHAR P.
Notice of Allowability	Examiner	Art Unit
	Alex P. Rada	3714.
The MAILING DATE of this communication appear All claims being allowable, PROSECUTION ON THE MERITS IS herewith (or previously mailed), a Notice of Allowance (PTOL-85) NOTICE OF ALLOWABILITY IS NOT A GRANT OF PATENT RI	(OR REMAINS) CLOSED in this app or other appropriate communication IGHTS. This application is subject to	olication. If not included will be mailed in due course, THIS
1. \boxtimes This communication is responsive to <u>10/15/07</u> .		
2. The allowed claim(s) is/are <u>37-51</u> .		
3. ☐ Acknowledgment is made of a claim for foreign priority una) ☐ All b) ☐ Some* c) ☐ None of the: 1. ☐ Certified copies of the priority documents have 2. ☐ Certified copies of the priority documents have 3. ☐ Copies of the certified copies of the priority documents have International Bureau (PCT Rule 17.2(a)). * Certified copies not received: ☐ Applicant has THREE MONTHS FROM THE "MAILING DATE" noted below. Failure to timely comply will result in ABANDONM THIS THREE-MONTH PERIOD IS NOT EXTENDABLE. 4. ☐ A SUBSTITUTE OATH OR DECLARATION must be subm INFORMAL PATENT APPLICATION (PTO-152) which give 5. ☐ CORRECTED DRAWINGS (as "replacement sheets") must (a) ☐ including changes required by the Notice of Draftspers 1) ☐ hereto or 2) ☐ to Paper No./Mail Date	e been received. e been received in Application No cuments have been received in this	complying with the requirements S AMENDMENT or NOTICE OF tion is deficient.
(b) ☐ including changes required by the attached Examiner's Paper No./Mail Date Identifying indicia such as the application number (see 37 CFR 1		
each sheet. Replacement sheet(s) should be labeled as such in the	he header according to 37 CFR 1.121(c	igs in the front (not the back) of i).
6. DEPOSIT OF and/or INFORMATION about the depo- attached Examiner's comment regarding REQUIREMENT	sit of BIOLOGICAL MATERIAL n FOR THE DEPOSIT OF BIOLOGIC/	nust be submitted. Note the AL MATERIAL.
Attachment(s)		
1. Notice of References Cited (PTO-892)	5. ☐ Notice of Informal P	
 Notice of Draftperson's Patent Drawing Review (PTO-948) Information Disclosure Statements (PTO/SB/08), 	6. ☐ Interview Summary Paper No./Mail Dat 7. ☐ Examiner's Amendn	e
Paper No./Mail Date 4. Examiner's Comment Regarding Requirement for Deposit		
of Biological Material		nt of Reasons for Allowance

U.S. Patent and Trademark Office PTOL-37 (Rev. 08-06)

.-37 (Rev. 08-06) Notice of Allowability

Part of Paper No./Mail Date 20071025

DETAILED ACTION

Response to Amendment

In response to the amendment filed October 15, 2007 wherein applicant cancels claims 1-36, 52-62 and claims 37-51 are pending in this application.

Reasons for Allowance

Claims 37-51 are allowed for the reasons set forth in the decision of The Board of Patent Appeals and Interferences filed August 7, 2007.

Conclusion

Any inquiry concerning this communication or earlier communications from the examiner should be directed to Alex P. Rada whose telephone number is 571-272-4452. The examiner can normally be reached on Monday - Friday, 08:00-16:00.

If attempts to reach the examiner by telephone are unsuccessful, the examiner's supervisor, Robert Pezzuto can be reached on 571-272-6996. The fax phone number for the organization where this application or proceeding is assigned is 571-273-8300.

Art Unit: 3714

Information regarding the status of an application may be obtained from the Patent Application Information Retrieval (PAIR) system. Status information for published applications may be obtained from either Private PAIR or Public PAIR. Status information for unpublished applications is available through Private PAIR only. For more information about the PAIR system, see http://pair-direct.uspto.gov. Should you have questions on access to the Private PAIR system, contact the Electronic Business Center (EBC) at 866-217-9197 (toll-free). If you would like assistance from a USPTO Customer Service Representative or access to the automated information system, call 800-786-9199 (IN USA OR CANADA) or 571-272-1000.

Robert E. Perzuto Supervisory Patent Examiner

Art Unit 3714



UNITED STATES PATENT AND TRADEMARK OFFICE

UNITED STATES DEPARTMENT OF COMMERCE United States Patent and Trademark Office Address: COMMISSIONER FOR PATENTS P.O. Box 1450 Alexandria, Virginia 22313-1450 www.uspto.gov

BIB DATA SHEET

CONFIRMATION NO. 3225

SERIAL NUMB I 09/688,501	ER	FILING or DATE 10/16/20	` ´		CLASS 463	GRO	ROUP ART UNIT 3714		INIT ATTORNEY DOCKI NO. 47079-00077	
		RULE								
APPLICANTS Shridhar P. Joshi, Skokie, IL;										
** CONTINUING	DATA	******	******	· ݕ	mb Am					
** FOREIGN APF	PLICA	TIONS *****	*****	*****	home an	•				
** IF REQUIRED , 12/21/2000		EIGN FILING	LICENS	E GRA	ANTED **					
Foreign Priority claimed 35 USC 119(a-d) condition		Yes No	☐ Met af	ter ince	STATE OR COUNTRY		EETS WINGS	TOT.		INDEPENDENT CLAIMS
Verified and Acknowledged Ex	aminer's	Signature	Initials		IL		3	-3e	15	د ھ
ADDRESS										
NIXON PEA 161 N CLA 48TH FLOO CHICAGO, UNITED ST	RK S1 OR IL 60	г. 601-3213								
TITLE									٠	
Method of t	transfe	erring gaming	data on a	globa	al computer netwo	ork				
							☐ All Fe	es		
-		A 41 - 11 - 1		. 5			□ 1.16 l	Fees (Fil	ing)	
I FILING FEE I		S: Authority has been given in Paper to charge/gredit DEBOSIT ACCOUNT 1.17 Fees (Processing Ext. of time)								
							☐ 1.18 I	ees (Iss	sue)	
							☐ Other	•		
							☐ Credi	t		

BIB (Rev. 05/07).

Issue	Classif	fication

Application/Control No. 09/688,501	Applicant(s)/Patent under Reexamination JOSHI, SHRIDHAR P.	
Examiner	Art Unit	
Alex P. Rada	3714	

		ORIG	SINAL		- 11	SSUE		-70	011 1		ITERNA		CLAS	SIFICAT	ION			
	CLASS			SI	JBCLAS	SS	CLAIMED						NON-CLAIMED					
	463				42		А	63	F	9	. 1	24					1	
	CR	OSS RE	FEREN	ICES													,	_
CLASS SUBCLASS (ONE SUBCLASS PER BLOCK)			BLOCK)											,				
463	16	16 /								1								
							_				/						1	
							_											
	·						_											
	<u> </u>			L							/						1	
(Ass	. P. Radistant Exa	iminer)	(Da	25/20 ate)			IMAF	Y EX	EZZU				(Claims O.G. Claim(s		wed: 1		.G
/	struments	Exam	(er)	(Date)	I									1		-	<u> </u>	1
	s renun	bere		e sam	e ord	T T	resent	ted by		cant	□с			ОТ	.D.		□R	_
Original		Final	Original		Final	Original		Final	Original		Final	Original		Final	Original		Final	
- <u>p</u>		iΞ	Öiğ		ίĒ	i ģ		ίĒ	Q ji		🗓	O ji		l iĒ	O.i.o		iĒ	
-	- ا		31			61	- ⊦		01	i l		121		<u> </u>	151	4		Η.

	laims	renur	nbere	d in th	e sam	e ord	er as p	reser	ted by	/ appli	cant	□с	PA		□т.	D.	□R	.1.47
Final	Original		Final	Original		Final	Original		Final	Original		Final	Original		Final	Original	Final	Original
	1]		31			61	1		91			121			151		181
	.2			32			62			92			122			152		182
	3]		33			63			93			123	,		153		183
	4			34			64			94			124			154		184
	5			35			65]		95			125			155		185
	6	1		36			66	j		96			126			156		186
	7]	1_	37			67			97			127			157		187
	8]	2	38			68]		98			128			158		188
	9]	3	39			69			99			129			159		189
	10]	4	40			70			100			130			160		190
	11		5	41			71			101			131			161		191
	12]	6	42			72			102			132			162		192
	13]	7	43			73			103			133			163		193
	14]	8	44			74			104			134			164		194
	15]	9	45			75			105			135			165		195
	16]	10	46			76			106			136			166		196
	17		11	47			77			107			137			167		197
	18		12_	48			78]		108			138			168		198
	19]	13_	49			79			109			139			169		199
	20]	14	50			80]		110			140			170		200
	21	1	15	51			81]		111			141			171		201
	22	}		52			82]		112			142			172		202
	23]		53			83			113			143			173		203
	24	ł		54			84			114			144			174		204
	25			55			85			115			145	,		175		205
	26			56			86			116			146			176		206
	27			57			87			117			147			177		207
	28			58			88			118			148			178		208
	29			59			89			119			149			179		209
	30	L		60			90	<u> </u>		120			150			180		210

U.S. Patent and Trademark Office

Part of Paper No. 20071025

			Ir	nde	x c	of (Cla	im	s						Ap	pli	ca	tio	n/C	on	trol l	No.	,		Ap Re	plic exa	ant mir	(s)/ nati	Pat on	ent	under	• .
																/68			1									HF	RIDI	HAF	R P.	
										1					Ex	am	iin	er							Art	Un	it					
		1 18831			#J1811	1 111111				ili					Al	ex	<u>P.</u>	R	ada	<u> </u>			,		37	14						
			√	Re	ject	ed		-	-	(Thro	ugh	n n	um led	era	ıl)			N	No	n-l	Elec	ted	!	A		Ap	pea	ıl				
			=	ΑI	lowe	ed		[+	ı	Rest	ric	ted					ı	ln	terl	erer	ıce		0	•	Obje	ecte	ed				
	Cla	aim	1			Date	e			Г	laim	П				Di	ate	<u> </u>			٦		Claim	Ι			Date	 B			7	
			20		T	Γ						\neg	20										. <u> </u>		П						1	
	Final	Original	10/25/07							Ti Iso		Original	10/25/07									Final	Original			l						
		1				†		#		1	5 5	1	⇶		1	#			1		1		101			1			1	1	_	
		3	\vdash	\dashv	-	\vdash	Н	+	+	-	5	2	-	\dashv	\dashv	+	\dashv		\dashv	+	\dashv	_	102 103			+	<u> </u>	\vdash	+	+	-	
		4						1	\blacksquare		5	4	_	\dashv	4	_	4	_	1	_			104			1			4			
		5 6	Н	-	+-	╁	\vdash	+	+		5	5		\dashv	+	+	+		\dashv	-	\dashv	_	105 106	+	+	+	\vdash	Н	╅	+	-	
1		7						1	П		5	7		\exists	#	1	_	=			4	Ļ	107								1	
		8 9	\vdash			╁	H	+	+		5	8	-	\dashv	\dashv	\dashv	+	-	\dashv	+	\dashv		108 109			+	-		\dashv	-	-	
		10									6	0								ightharpoons			110			T						
		11 12	Н	-	+	1	\vdash	-	+	\vdash		1	\dashv	-	\dashv	-	-		_	+	-	-	111			+	-	H			_	
		13			\pm	+			$\pm \pm$		6	3					+		1	1			113	Т		+		\Box		_	_	
		14 15		-		.						5	_		1				\Box	4		_	114				L	П	_			
	-	16	H		+	+	H		\dashv		16	6	\dashv	+	\dashv	+	-	┪	\dashv	+	\dashv	-	115 116			+	┢	\vdash	\dashv	+	-	
		17									(7			4	1	_		#	#			117	Т							1	
		18 19	H		+	╁	╁╌┧		-		- 6	8	-	\dashv	\dashv	+	\dashv		\dashv	+	\dashv	\vdash	118 119			╁	-		\dashv		-	
		20									7	0								1			120	1		\perp					_	
	.	21		-		+	H		+	\vdash	17	1 2		\dashv	4	+	4	\dashv	-	+	_	_	121 122	╁	$\vdash \vdash$	-		\sqcup	\dashv		4	
		23		-	-	+	\vdash	+	+	\vdash	7	3		+	\dashv	+	+		+	+	-	H	123			+	H	H	\dashv	+	┨	
		24									7	4		\Box		\Box				1			124	Т		\bot			\Box	\bot		
		25 26	\vdash	\dashv	+	+	\vdash	+		-		'5 '6	-	-	+	+	\dashv		\dashv	+	\dashv		125 126		$\vdash \vdash$	╁	╁	\vdash	+	+	-	
		27									7	7											127							T	1	
		28 29	\vdash	\dashv	+	+	Н	-	+	\vdash	$+\frac{7}{7}$	'8 '9	-	-	\dashv	+	-	-	\dashv	+	\dashv		128 129		H	+	-	\vdash	\dashv	-	-	
		30									8	0										_	130							_	_	
		31	-			\perp	\vdash	\dashv		-		1 2		\dashv	\dashv	-	4	_	4	+	4		131 132		H		1		_	+	-	
		33			+			\dashv	_			3			\dashv	\dagger	+		\dashv	+	-		133		\vdash	+-	H	H	-+	+	-	
		34				\bot	П	_[4			_	4		_	_	1			134						_]	
		35 36		\dashv	+	+		+		\vdash		5	-	\dashv	\dashv	+	\dashv	\dashv	\dashv	+	-		135 136			+	\vdash	H	+	+	-	
	1	37	Ξ								8	7				1							137			丰			\Box	工	Ĭ	
	3	38	=	\dashv		-	\vdash			-		8	\dashv	-	\dashv	+	-	\dashv	4	+	_		138 139		-	+-	╁	$\left \cdot \right $	\dashv	- -	-{	
	4	40	=		1						9	0				\perp				\pm			140			+		\Box	\dashv	+	1	
	5 6	41	=	-		+-	\vdash	-		\vdash		1 2	_	\dashv	\dashv		4	-	4	+	-		141 142			4	<u> </u>		\perp	4	7	
	7	43	=	\exists		\pm		\perp			9	3	_	\exists	\dashv		\exists		_†	+	_		143			+	1	H	\dashv	+	\dashv	
	8	44	=	T	F	1		\Box	\blacksquare	F		4		\Box	\Box	7	\Box		\Box	1	4		144	\top		\perp	L	П		\bot		
	9 10	45 46	=	\dashv	+	+	\vdash	\dashv		-		5	-	-	\dashv	+	+	\dashv	-+	+	\dashv	-	145 146		\vdash	+	-	\vdash	+	+	+	
	11	47	=			1	П	1	耳		9	7		1	1	#			\rightrightarrows	1			147			1			\exists		1	
	12 13	48 49	=	\dashv	+	+	-	-	+-	-		8	\dashv	\dashv	\dashv	+	-	\dashv	\dashv	+	+	-	148 149		-	+	\vdash	\vdash	+	+	4	
	14	50	=			_	\Box	土				00				1				_			150		且	1				\perp	_	

U.S. Patent and Trademark Office

Part of Paper No. 20071025

S	earch	ı Notes	

Application/Control No.	Applicant(s)/Patent under Reexamination
09/688,501	JOSHI, SHRIDHAR P.
Examiner	Art Unit
Alex P. Rada	3714

i	SEAR	CHED	
Class	Subclass	Date	Examiner
	-		

INT	INTERFERENCE SEARCHED										
Class	Subclass	Date	Examiner								
463	42	10/25/2007	APR								
463	16	10/25/2007	APR								
			,								

SEARCH NO (INCLUDING SEARC	DTES H STRATEGY))
	DATE	EXMR
Updated East search	10/25/2007	APR
Interference and Class/subclass search	10/25/2007	APR
,		





Request For Continued Examination (RCE) Transmittal

Address to: Commissioner for Patents P.O. Box 1450 Alexandria, VA 22313-1450

Application Number	09/688,501
Filing Date	October 16, 2000
First Named Inventor	Shridhar P. Joshi
Art Unit	3714
Examiner Name	Alex P. Rada
Attorney Docket Number	247079-000077USPT

This is a Request for Continued Examination (RCE) under 37 CFR 1.114 of the above-identified application.

Request for Continued Examination (RCE) practice under 37 CFR 1.114 does not apply to any utility or plant application filed prior to June 8, 1995, or to any design application.

Submission required under 37 CFR 1.114 Note: If the RCE is proper, an amendments enclosed with the RCE will be entered in the order in which they we applicant does not wish to have any previously filed unentered amendment(s) entamendment(s).	re fled un	less applica	int instructs otherwise. If
a. Previously submitted. If a final Office action is outstanding, any may be considered as a submission even if this box is not chec		nents filed	after the final Office action
i. Consider the arguments in the Appeal Brief or Reply Brief pre	eviously f	iled on	
ii. Other			
b. X Enclosed			
i. Amendment/Reply iii. X Information 0	Disclosur	e Stateme	nt (IDS)
ii. Affidavit(s)/Declaration(s) iv. Other		···	
2. Miscellaneous			
a. Suspension of action on the above-identified application is requ	ested un	der 37 CF	R 1.103(c) for a
period of months. (Period of suspension shall not exc	eed 3 mo	nths; Fee ur	nder 37 CFR 1.17(i) required)
b. Other			
3. Fees The RCE fee under 37 CFR 1.17(e) is required by 37 CFR 1.114 w	hen the F	RCE is filed	•
a. X The Director is hereby authorized to charge the following fees,	or credit	anv overp	avments, to
Deposit Account No. 50-4181 . I have			
i. X RCE fee required under 37 CFR 1.17(e)			
ii. Extension of time fee (37 CFR 1.136 and 1.17) (for one month	h)		
iii. X Other Check for RCE Fee			
b. Check in the amount of \$ 810.00 enclo	sed	- 12.	
	,00 u		
c. Payment by credit pard (Form PTO-2039 enclosed)	····		
SIGNATURE OF APPLICANT, ATTORNEY, OR	AGENT	REQUIRE	ED
Signature	Date	Decemb	per 3, 2007
Name (Print/Type) Juștin D. Swindelis	Registra	ition No.	48,733

12/05/2007 FHETEKII 00000007 09688501

247079/000077



IN THE UNITED STATES PATENT AND TRADEMARK OFFICE

cation No.:

09/688,501

Applicant:

Shridhar P. Joshi

Filed:

October 16, 2000

Title: TC/A.U.: Method Of Transferring Gaming Data On A Global Computer Network 3714

Examiner:

Alex P. Rada

Docket No.:

247079-000077USPT

Customer No.:

70243

CERTIFICATE OF MAILING

I hereby certify that this correspondence is being deposited with the United States Postal Service as first class mail, postage prepaid, in an envelope addressed to the Commissioner for Patents, P.O. Box 1450, Alexandria,

VA 22313-1450, on December 3, 2007.

Signature

oanna Pinos

MS Amendment Commissioner for Patents P.O. Box 1450 Alexandria, VA 22313-1450

> THIRD INFORMATION DISCLOSURE STATEMENT UNDER 37 C.F.R. §§ 1.97 AND 1.98

Dear Sir:

In compliance with the duty of disclosure under 37 C.F.R. § 1.56, it is respectfully requested that this Third Information Disclosure Statement be entered, and the references listed on enclosed Form PTO-1449 be considered by the Examiner and made of record. In accordance with the waiver of 37 C.F.R. § 1.98(d), copies of the listed references are enclosed.

This Third Information Disclosure Statement is being submitted concurrent with a Request for Continued Examination. Payment of the \$810.00 fee identified in 37 C.F.R. § 1.17(e) to request continued examination pursuant to 37 C.F.R. § 1.114 is authorized in the enclosed Request For Continued Examination. No other fees are believed due at this time; however, the Commissioner is authorized to charge any additional fees that may be due or credit any overpayments (except the issue fee), while this application is pending, to Nixon Peabody LLP Deposit Account No. 50-4181 (Ref. No. 247079-000077USPT).

10821887.1

247079/000077

Respectfully submitted,

Date: December 3, 2007

Justin D. Swindells Registration No. 48,733 NIXON PEABODY LLP 161 North Clark Street 48th Floor Chicago, Illinois 60601 312-425-3900

ATTORNEY FOR APPLICANT

10821887.1

Form PTO-1449 (modified)	Atty. Docket No. 247079-000077USPT	Serial No. 09/688,501					
List of Ratents and Publications for Applicant's 3RD INFORMATION DISCLOSURE STATEMENT	Applicant Shridhar P. Joshi						
DEC 0 5 1007 prage 1 of 2	Filing Date: 10/16/00	Group: 3714					

	PHADEMARY	Į	J.S. Pater	nt Document	ts		
Exam. Init.	Ref. Des.	Document Number	Date	Name	Class	Sub Class	Filing Date if App.
	C01	4,858,930	8/22/89	Sato	273	85	
	C02	5,489,103	2/6/96	Okamoto	273	433	
	C03	5,655,961	8/12/97	Acres et al.	463	27	
	C04	5,707,286	1/13/98	Carlson	463	16	
	C05	5,759,102	6/2/98	Pease et al.	463	42	
	C06	5,800,268	9/1/98	Molnick	463	40	
	C07	5,816,918	10/6/98	Kelly et al.	463	16	
	C08	5,971,271	10/26/99	Wynn et al.	235	380	
1 1	C09	5,999,808	12/7/99	LaDue	455	412	
	C10	6,077,162	6/20/00	Weiss	463	26	
<i>t</i>	C11	6,080,062	6/27/00	Olson	463	42	
	C12	6,089,975	7/18/00	Dunn	463	16	
	C13	6,113,495	9/5/00	Walker et al.	463	42	
	C14	6,135,884	10/24/00	Hedrick et al.	463	20	
	C15	6,135,887	10/24/00	Pease et al.	463	42	
	C16	6,210,274	4/3/01	Carlson	463	16	
	C17	6,272,223	8/7/01	Carlson	380	251	
	C18	6,273,821	8/14/01	Moriguchi	463	42	
	C19	6,287,200	9/11/01	Sharma	463	40	
	C20	6,334,104	12/25/01	Hirai	704	258	
	C21	6,346,048	2/12/02	Ogawa et al.	463	42	
	C22	6,354,946	3/12/02	Finn	463	40	
	C23	6,402,618	6/11/02	Reed et al.	463	40	
. ,	C24	6,409,602	6/25/02	Wiltshire et al.	463	42	
	C25	6,428,413	8/6/02	Carlson	463	16	
:	C26	6,454,650	9/24/02	Aronin	463	17	:.
	C27	6,652,378	11/25/03	Cannon et al.	463	20	

·		
EXAMINER:	DATE CONSIDERED:	
EXAMINER: INITIAL IF REFERENCE CONSIDERED, WHETHER OR NOT CITATION IS IN CONFORMANCE WITH MPEP609; DRAW LINE THROUGH CITATION IF NOT IN CONFORMANCE AND NOT CONSIDERED. INCLUDE COPY OF THIS FORM WITH NEXT COMMUNICATION TO APPLICANT.		

Form PTO-1449 (modified)	Atty. Docket No. 247079-000077USPT	Serial No. 09/688,501	
List of Patents and Publications for Applicant's 3RD INFORMATION DISCLOSURE STATEMENT	Applicant Shridhar P. Joshi		
Page 2 of 2	Filing Date: 10/16/00	Group: 3714	

U.S. Patent Documents								
Exam. Init.	Ref. Des.	Document Number	Date	Name	Class	Sub Class		g Date if App.
	C28	6,749,510	6/15/04	Giobbi	463	42		
,	C29	6,805,634	10/19/04	Wells et al.	463	42		
	C30	6,986,055	1/10/06	Carlson	713	200		
	C31	7,260,834	8/21/07	Carlson	726	. 4		
	C32	2001/0044337 A1	11/22/01	Rowe et al.	463	29		
	C33	2001/0044339 A1	11/22/01	Cordero et al.	463	42		
	C34	2002/0045484 A1	4/18/02	Eck et al.	463	42		
	C35	2002/0037767 A1	3/28/02	Ebin	463	25		
	C36	2002/0137217 A1	9/26/02	Rowe	436	42		
	C37	2002/0138594 A1	9/26/02	Rowe	709	219		
	C38	2002/0073043 A1	6/13/02	Herman et al.	705	64		
. •	C39	2002/0087876 A1	7/4/02	Larose	713	200		
	C40	2002/0116615 A1	8/22/02	Nguyen et al.	713	168		
2.0	C41	2003/0162589 A1	8/28/03	Nguyen et al.	463	25		,
	C42	2003/0028567	2/6/03	Carlson	708	250		
	C43	2004/0209660 A1	10/21/04	Carlson et al.	463	01		
	C44	2005/0193209	9/1/05	Saunders et al.	713	182		
•	C45	2006/0165235	7/27/06	Carlson	380	268		
			FOREIGN PA	TENT DOCUMENT	s			
Examin er Initial	Ref.	Document Number	Date	Country		Class	Sub- Class	Translatio n Yes/No
	D1	WO 98/35309 A1	8/13/98	PCT		G06F		
	D2	WO 01/91866 A1	12/6/01	PCT		A63F		
-	D3	WO 04/034223 A2	4/22/04	PCT		G06F		

i		
ĺ	EXAMINER:	DATE CONSIDERED:
	EXAMINER: INITIAL IF REFERENCE CONSIDERED, WHETHER OR NOT CITATION IS IN CONFORMANCE WITH MPEP609; DRAW LINE THROUGH CITATION IF NOT IN CONFORMANCE AND NOT CONSIDERED. INCLUDE COPY OF THIS FORM WITH NEXT COMMUNICATION TO APPLICANT.	

INFORMATION DISCLOSURE STATEMENT — PTO-1449 (MODIFIED)



delays.

WORLD INTELLECTUAL PROPERTY ORGANIZATION International Bureau



INTERNATIONAL APPLICATION PUBLISHED UNDER THE PATENT COOPERATION TREATY (PCT)

(51) International Patent Classification 6:		(11) International Publication Number: WO 98/35309
G06F 17/60	A1	(43) International Publication Date: 13 August 1998 (13.08.98
(21) International Application Number: PCT/AU (22) International Filing Date: 10 February 1998 ((30) Priority Data: PO 5041 10 February 1997 (10.02.97 PO 8622 15 August 1997 (15.08.97) (71) Applicant (for all designated States except US): ARIS: LEISURE INDUSTRIES PTY. LTD. [AU/AU] Dunning Avenue, Rosebery, NSW 2018 (AU). (72) Inventor; and (75) Inventor/Applicant (for US only): MUIR, Rober [AU/AU]; 2/9 Premier Street, Neutral Bay, NS (AU). (74) Agent: F.B. RICE & CO.; 605 Darling Street, Balma 2041 (AU).	10.02.9) A FOCRA ; 85–1 t, Linls	BY, CA, CH, CN, CU, CZ, DE, DK, EE, ES, FI, GB, GE GH, GM, GW, HU, ID, IL, IS, IP, KE, KG, KP, KR, KZ LC, LK, LR, LS, LT, LU, LV, MD, MG, MK, MN, MW MX, NO, NZ, PL, PT, RO, RU, SD, SE, SG, SI, SK, SI, TJ, TM, TR, TT, UA, UG, US, UZ, VN, YU, ZW, ARIPO patent (GH, GM, KE, LS, MW, SD, SZ, UG, ZW), Eurasia patent (AM, AZ, BY, KG, KZ, MD, RU, TJ, TM), Europea patent (AT, BE, CH, DE, DK, ES, FI, FR, GB, GR, IE, TI LU, MC, NL, PT, SE), OAPI patent (BF, BJ, CF, CG, CC CM, GA, GN, ML, MR, NE, SN, TD, TG). Published With international search report.
(54) Title: DISTRIBUTED GAME ACCELERATOR		
CONTROL GAMING TERMINAL SERVER		GAME CONSOLE
(20) 1. 75) 1		GAME SER CONSOLE
		GAME 5 12 CONSOLE
(57) Abstract		
the game console (12) is primarily responsible for present by generating game outcomes locally to the console whi making their selection. The random numbers used to gene to determine the correct choice of player selection or influ	ing the ch will crate ga ence the	server (11) is responsible for accounting, game play, and payouts, whi user interface. In the general case, communication delays are eliminate be used to determine game outcome to the console prior to the playme outcomes are generated in a highly secure device and cannot be use game outcome. When the player makes a selection the random number determined and displayed immediately, independent of communication

FOR THE PURPOSES OF INFORMATION ONLY Codes used to identify States party to the PCT on the front pages of pamphlets publishing international applications under the PCT. Spain Lesotho Slovenia AL Albania Slovakia Finland LT Lithuania SK FI AM AT Armenia SN Senegal LU Luxembourg Austria SZ Swaziland GA LV Latvia Australia ΑU TD Chad MC United Kingdom Monaco Azerbaijan ΑZ Republic of Moldova TG Togo Bosnia and Herzegovina GE Georgia MD BA TJ Tajikistan MG Madagascar Barbados GH Ghana BB The former Yugoslav TM MK Belgium GN Guinca Republic of Macedonia Turkey GR Burkina Faso Greece TT Trinidad and Tobago ML Mali Bulgaria HU Hungary Mongolia UA Ukrainc MN 1E Ireland MR Mauritania UG Uganda Israel IL BR Brazil United States of America Malawi US IS Iceland BY Belarus $\mathbf{u}\mathbf{z}$ Uzbekistan Mexico IT Italy CA Canada VN Central African Republic JР Japan NE Viet Nam CF YU Netherlands Yugoslavia KE Kenya CG Congo Kyrgyzstan NO Norway Zimbabwe Switzerland CH CI CM New Zealand Côte d'Ivoire Democratic People's NZ Republic of Korea PL Poland Cameroon Republic of Korea KR PT Portugal CN RO Romania CU Cuba ΚZ Kazakstan RU Russian Federation LC LI Saint Lucia Czech Republic Liechtenstein DE Germany Sweden LK Sri Lanka Denmark Liberia EE Estonia

10.23 12

ang. Malapu

.....

... 21.

WO 98/35309 PCT/AU98/00072

Distributed game accelerator

Introduction

21:

14.7 14.7

.: 5

10

15

.. : . .

···**20**

25

The present invention relates to the field of gaming machines and in particular the invention provides a method and apparatus for speeding up the response time of games played over a network, beyond that achievable using traditional systems.

Background of the Invention

Traditionally gaming machines have been provided as stand alone devices connected via a network for information gathering, however in the recent past, distributed gaming systems have been proposed to meet the changing needs of the gaming industry.

In a distributed gaming system games are split across the server and console. In its simplest form, when the player presses the 'play' button on the console, the console relays that fact to the server. The server may then decide to start a game, and if so instructs the console to initiate a spinning reel display. The spinning reel display will run for a set period and then come to a stop with a certain set of symbols showing, as directed by the server. The players account is adjusted by the server according to the game outcome. The console is instructed of the account details by the server for display.

It is a fundamental requirement for security that the game outcome and accounting are solely determined by the server. The console simply provides a user interface. If the game were to be in any way independently controlled by the console then the potential would exist for tampering. Therefore considerable data must be exchanged between the server and console, however communication delays limit the speed and interactivity of games.

The combinations of a game describe the mathematical structure of the game and define all possible games, including the winning patterns and the payouts associated with each. From the combinations the game statistics are determined, including the theoretical return to the player.

A limitation and crucial factor in game play in a traditional distributed gaming system is the response time of games to user input. This time is determined by network and server response times. If either of these is not adequate then the user will notice delays in playing the game.

35

A game used as an example is the red/black double up. It is a common feature game requiring a fast response time. A card is shown face down on the display so that the colour cannot be seen. The game selects a colour for the card, and the player tries to guess what colour the card is, ie. red or black. The player has a 50% chance of guessing the correct colour and wins double or nothing.

Consider the red/black double up game. When the player makes a selection they expect to instantly be shown the outcome. Any delay must be kept small for the game to be playable. In existing systems it was a requirement that the network did not impose significant delays, or alternatively that games played on the system were designed to make such delays less noticeable.

In this context, the term "outcome" can have two meanings:-

- a) the indicia or images displayed at the end of a game
- b) the result of the gamble (ie, win/loss and value of prize).

The first of these outcomes we will call the 'game outcome' while the second we will call the 'gamble outcome'. In most game types, game outcome and the gamble outcome are directly linked. However, in some instances, such as the red/black gamble referred to above, they are not because the game outcome is a particular colour of card while the gamble outcome will depend upon which colour was selected by the player. The gamble outcome is also determined by the size of bet selected by the player. The term "outcome" describes the combination of both the game outcome and the gamble outcome.

Summary of the Invention

According to a first aspect, the present invention provides a method of operating a gaming system including at least one gaming console, the console including secure storage means and a user interface allowing a user to initiate a game and observe a result, the method including the steps of:

storing game or gamble outcome information in the secure storage means for use by the console to produce a game or gamble outcome; and

upon receipt of a user input initiating a game, producing a game play sequence including a game and/or gamble outcome indication determined by the game or gamble outcome information stored in the secure storage means alone or in combination with a user input.

10

15

20

25

11,

93

5

10

15

20

25

30

35

According to a second aspect, the present invention provides a gaming system including at least one gaming console, the console including secure storage means and a user interface allowing a user to initiate a game and observe a result, the system including:

secure storage means for storing game or gamble outcome information used by the console to produce a game or gamble outcome; and

game control means in the console arranged to receive a user input initiating a game and to produce a game play sequence including a game and/or gamble outcome indication determined by the game or gamble outcome information stored in the secure storage means alone or in combination with a user input.

According to a third aspect, the present invention provides a secure storage means for use in a gaming console which includes a user interface allowing a user to initiate a game and observe a result, the secure storage means being arranged to store game or gamble outcome information used to produce a game or gamble outcome.

According to a fourth aspect, the present invention provides a secure removable control device for use in a gaming console which includes a user interface allowing a user to initiate a game and observe a result, the control device being arranged to generate game or gamble outcome information used by the console to produce a game or gamble outcome.

The information stored in the secure storage means or generated by the control device may be a sequential list of outcome information relating to a sequence of future games to be played on the console, a set of random numbers sufficient to generate one or more entire game outcomes, or a random number seed from which outcome information relating to a sequence of future games to be played on the console is generated by operation of a pseudo-random number algorithm. Preferably, the game outcome information generated by a pseudo-random number algorithm, will be in the form of a set of random numbers sufficient to generate an entire game outcome.

In one possible embodiment the outcome information is a random number indicating a gamble outcome value and the secure processing means in the console then chooses a game outcome which will achieve that gamble WO 98/35309 PCT/AU98/00072

4

outcome value, however generally the information will indicate an outcome and the gamble outcome value will be determined from the game outcome.

Preferably the secure storage means or control device is removably connectable to or readable and writable by the console.

In one embodiment, the information relating to future game outcomes stored in the secure storage means is stored before the secure storage means is connected to the console. Preferably the secure storage means is a programmable card which is preprogrammed with outcome information before or after acquisition by a user and is inserted into the console by the user to produce one or more game outcomes on the respective console.

In one embodiment the production of the game outcome indication is performed in a secure processing means connected to the secure storage means by way of a secure communications path.

Preferably also the secure processing means or control device includes a smartcard or smartcard chip which is either removably inserted into or permanently fixed in the console.

The console and therefore the secure storage means or control device, may or may not be connected to the server when the game is played, but in either event, when the secure storage means or control device is next connected to the server, it will generate and send a signal to the server indicating that the stored precalculated result has been used.

According to a further aspect, the present invention provides a virtual casino including a plurality of virtual gaming machines (or gaming consoles, each gaming machine or console having dedicated accounting, and combinations, being uniquely identified and capable of being returned to at any time by the player provided it is not in use by another player.

In a virtual casino, as in a traditional casino, if another player is using a particular virtual machine then, the player must wait or play another machine. Preferably embodiments of the invention will allow a player to view a virtual machine while it is being played by another player.

The return remains with the machine for the life of that machine. Unused return is mathematically equivalent to money and can thus be transferred between games, either as money or combinations changes. To be fair to players and prevent the casino from cheating, when player accounts are shut down, virtual game machines are ended, the gaming site is to be closed, or jackpots are cancelled, etc, the extra accumulated return owed to

10

5

::

15

20

25

30

35

WO 98/35309 PCT/AU98/00072

5

players is transferred from the various accounts and redistributed among the players, as jackpots, credits, combinations, etc.

Preferably, the game outcome determining data is stored in the secure storage means and the game outcome is calculated from the data in a secure processing means connected to the secure storage means by way of a secure communications path.

1

5

10

15

20

25

30

35

The data precalculated by the server and sent to the secure storage means in the console, may be in the form of a set of random numbers sufficient to generate an entire game outcome (ie, 5 random numbers in the case of a slot machine with a 5 reel display) or alternatively, the precalculated data may be a random seed from which the secure processing means may calculate the required number of random numbers using a pseudo-random number generating program. In another alternative arrangement, the server may calculate an actual game outcome (eg, reel stopping positions or indicia) and transmit codes indicating these positions although this arrangement is inconvenient in a machine capable of playing any one of a number of player selectable games as the server would have to precalculate outcomes for each possible game.

In an alternate embodiment, predetermined outcomes can be implemented using a smartcard as the secure storage and processing means, with predetermined bets and outcomes stored simply as a list of values. Initially all values on the card (except the first which is the initial value of the card) are hidden and playing games discloses the values one by one. The player may redeem the card at any time for the amount of the last disclosed value. The console displays an appropriate game which generates the new value. The player buys a smartcard (or downloads values from a casino) with a fixed number of values. An advantage of this system is that the casino knows the wins and losses of every card released and can adjust the pattern of wins and losses as desired.

In another embodiment a smartcard is provided with a list of predetermined outcomes, with the player making bets on each outcome. The outcomes are initially hidden and are disclosed one at a time as games are played. For each outcome disclosed the player first makes a bet, which is written to the smartcard (in non-volatile memory). The total value owed to the player is simply the sum of wins and losses for each bet and outcome. The player redeems the card for value stored by returning the card. This may

6 .

be implemented with a very simple and hence cheap smartcard, requiring only secure memory storage with controlled access. In another implementation the value is redeemed via secure communications with a game server.

The smartcard may be programmed with multiple functions, only one of which is a gaming accelerator. In other modes the smartcard may for example be used as an ID card, a credit card, a bankcard (eg. ATM), etc. The protocol to access the smartcard may be an extension to another, perhaps primary, mode of the smartcard.

In yet another possible alternative arrangement, the server calculates a number indicating a gamble outcome value (per unit bet) and the secure processing means in the console then chooses an outcome which will achieve that win value. This arrangement will work better with some games than others, although, the concept could be altered to suit each game played.

In preferred embodiments of the invention, signals generated by the server and console to send game outcomes or to indicate game play, are encrypted prior to being sent.

Preferably, also encrypted signals are each provided with a piece of unique information prior to encryption such that different signals containing the same game information are not the same after encryption.

Preferably also, the server includes an auditing function to check the game and/or gamble outcome data returned from the secure device in the console.

In one embodiment of the invention, the secure storage and processing means is a smart card which may be permanently fixed in the console or may be removable and may also be used to carry player identification and credit information. Preferably, when a smart card is used as the secure memory and processing means, the encryption and decryption in the console of signals to and from the server and the game outcome calculation will be performed by the smart card.

In one preferred form of the invention, an hierarchical network of gaming servers are provided with the console connected to low order, low security network servers which perform low security and routine control and communication, while passing high security signals to higher level gaming servers having higher security.

15

5

10

20

25

Brief Description of the Drawings

Embodiments of the invention will now be described, by way of example, with reference to the accompanying drawings in which:-

Figure 1 is a block diagram of a distributed gaming system;

Figure 2 is a more detailed block diagram of the server and console components of a distributed gaming system of Figure 1;

Figure 3 is a flow chart showing an initialisation sequence for a system according to the present invention;

Figure 4 is a flow chart showing a sequence of steps in the playing of a game on a system according to the present invention;

Figure 5 is a diagram showing a Blackjack hand as it is initially dealt;

Figure 6 is a diagram of a message format for a message from the smartcard and server;

Figure 7 is a flow chart showing a random number buffering arrangement;

Figure 8 is a block diagram of a system employing a random number server:

Figure 9 is a block diagram of a distributed gaming system including a security server; and

Figure 10 is a block diagram of a distributed gaming system including a network of gaming servers.

Detailed Description of the Embodiments

Embodiments of the invention will now be described in which the gaming server 11 (refer to figure 1) is responsible for accounting, game play, and payouts, while the game console 12 is primarily responsible for presenting the user interface. The console 12 may also keep accounts for the player and run the game combinations, but only as an aid to the rapid update of the display. The real accounts and the combinations are held on the server 11 and the player will be paid as the server determines. Although the console 12 can in theory be tampered with to affect the combinations and accounting any changes will be local to the console 12, and cannot affect the accounting on the server 11, and hence payout. For the sake of completeness, a control terminal 13 is illustrated in figure 1. This control terminal is used by the system operator to manage the gaming server 11.

5

10

15

20

25

For a system able to transparently cope with significant delays occurring throughout the system several advantages can be derived as follows, depending on the embodiment used.

- A slower response time from the server 11 is allowable. A cheaper, lower
 performance server system may be used. In a multiple server installation
 extra servers may even be eliminated. In addition server software will be
 easier to develop due to the lower performance constraints.
- Network delays may be allowed to increase. Cheaper, lower performance networking may be allowed. Internet gaming performance can be improved.
- Delays associated with distance are ultimately limited by the speed of light, and cannot be overcome. International delays are therefore significant and cannot be reduced beyond a certain point. However embodiments of the invention can reduce or eliminate the effect of such delays.

Network and server delays may be eliminated or significantly reduced at the console 12 in some circumstances by not waiting for a response from the server 11 before giving the player feedback. Some games do not require knowledge of the gamble or game outcome to continue, although the game cannot be completed until it is known.

In the general case, the delay can be effectively eliminated by sending the random numbers which will be used to determine game or gamble outcomes to the console 12 prior to the player making their selection. These numbers are stored in a highly secure device 23 and cannot be used by the player (or a cheat) to determine the correct choice of player selection. When the player makes a selection the random numbers are already available at the console 12 and the game outcome can be determined and displayed immediately.

Games may be played locally on the console 12 in a similar way to that found in a traditional gaming machine. The key difference being that game outcomes are not determined by the console 12, and that they are audited by the server 11. The players choice is passed to the secure device 23 and it informs the console 12 of the subsequent game outcome. An unforgeable message is generated to advise the game server 11 of the game outcome.

In the embodiment illustrated in the block diagram of figure 2, it will be seen that the server 11 includes a CPU 14 and is used to store

::::

5

<u>.</u>

WO 98/35309

10

15

20

25

30

9

combinations 16 and to perform random number generation 15. The server 11 is connected to one or more consoles 12 via a network 17 and each console 12 includes a CPU 21, a user interface 22 and a secure storage and processing device 23 arranged to provide encryption/decryption functions 24 and game outcome logic 25.

.;;

5

Α,

10

15

20

4.

25

30

35

The secure storage and processing means in the console 12 may be achieved by using a relatively standard processor on a separate board within a security cage using techniques presently common in the gaming industry or these functions may be realised in a secure software routine that continuously checks itself for tampering or makes use of a hardware device to constantly monitor itself for validity. The software embodiment, could for example make use of a hardware decryption circuit that decrypts the program and data on the fly during executions and constantly sends encrypted messages to the server 11 to indicate the valid status of the decryption circuit.

In the preferred implementation the secure random number storage and processing device 23 is an ISO 7816 smartcard (or smartcard chip) with embedded microprocessor 21, program ROM and E²PROM. The smartcard 23 is provided with an encryption function 24 either via software or a hardware accelerator. The smartcard 23 has a 5 pin interface with serial communications for connection to a reader in the console 12.

The smartcard 23 may be inserted into the console 12 by the player or embedded within it by the manufacturer. A smartcard or smartcard chip may also be enclosed within a module which is inserted into the console 12, for example, within a PCMCIA card which is then plugged into a personal computer.

In the following description the smartcard 23 and server 11 are sometimes referred to as communicating directly with each other, without the aid of the console 12. This is for simplicity of description, but it must be realised that the console 12 must act as the intermediary. The console 12 does not interpret or modify any such communications.

In the following embodiments, the game outcome data is preferably transmitted from the server 11 and stored in the console 12 as a random number seed from which any number of random numbers required for the game may be generated.

The game server 11 is responsible for accounting, game play, and payouts, while the game console 12 is primarily responsible for presenting the user interface. The console 12 may also keep accounts for the player and run the game combinations, but only as an aid to the rapid update of the user interface. The real account and combinations is held on the server 11 and the player will be paid as the server 11 determines. The console in effect presents a simulation of the game that is run on the server. Although the console 12 can in theory be tampered with to affect its combinations and accounting any changes will be local to the console 12, and cannot affect the accounting on the server 11, and hence payout.

Predetermined Outcomes

5

:: ..

10

15

20

25

30

35

ž.,

In the preferred implementation random numbers within the secure storage and processing device 23 are used to generate game outcomes as required by the console 12. In an alternate method, called predetermined outcomes, the server 11 determines game outcomes prior to games being played and securely transmits them to the secure storage and processing device 23. When a game is played the console 12 requests one of these game outcomes from the secure storage and processing device 23 and produces a display appropriate to the outcome. Game outcome messages are preferably secured using encryption techniques to prevent cheats decoding messages to determine the outomces before they are played. Alternately physical security of the communicatiocs medium may be used.

For example, consider the red/black double-up game. In the preferred implementation the outcome is dependent on the match between the player selection and random number within the smartcard 23. Using predetermined outcomes the secure storage and processing device 23 contains a predetermined win or lose outcome and the player selection makes no difference to the game outcome. The console 12 outputs an appropriate win or lose display according to the predetermined outcome and player selection. If the player wins the console 12 shows the hidden card the same colour as the players choice, while if the player loses the console shows the opposite colour. The secure storage and processing device 23 generates an unforgeable message to the server 11 informing it of the outcome selected and the amount bet.

Consider also slot games. Again outcome is predetermined, but with the win outcome also containing a win multiplier which is the multiple of

11

the bet that the player wins. The console 12 displays the outcome appropriate to the win or loss, which may be selected randomly from a range of possible win or loss displays.

The console 12 requests and buffers game outcomes from the server 11 appropriate to the games to be played. Before all of the outcomes have been used the console 12 requests replacement outcomes from the server 11.

5

10

15

20

25

30

35

In an alternate application, predetermined outcomes can be implemented using a smartcard 23 as the secure storage and processing device 23, with predetermined bets and outcomes stored simply as a list of values. Initially all values on the card (except the first which is the initial value of the card) are hidden and playing games discloses the values one by one. The player may redeem the card at any time for the amount of the last disclosed value. The console 12 displays an appropriate game which generates the new value. The player buys a smartcard (or downloads values from a remote casino) with a fixed number of values. An advantage of this system is that the casino knows the wins and losses of every card released and can adjust the pattern of wins and losses as desired.

In another application a smartcard 23 is provided with a list of predetermined outcomes, with the player making bets on each outcome. The outcomes are initially hidden and are disclosed one at a time as games are played. For each outcome disclosed the player first makes a bet, which is written to the smartcard 23 (in non-volatile memory). The total value owed to the player is simply the sum of wins and losses for each bet and outcome. The player redeems the card for value stored by returning the card. This may be implemented with a very simple and hence cheap smartcard, requiring only secure memory storage with controlled access. In another implementation the value is redeemed via secure communications with a game server 11.

In another implementation the secure storage means and secure processing means are two separate devices, preferably smartcards. Predetermined outcomes and/or bets are loaded from the server to the secure storage means. When the secure processing means and secure storage means are in communication games may be played as the secure processing means uses the predetermined outcomes stored on the secure storage means. The secure storage means may also store the players credit account which is gambled on and adjusted by the secure processing means during game play,

Patent Owner NexRF Exhibit 2003, Page 474 of 938

12

or alternatively a separate secure storage means, preferably yet a further smartcard or smartcard chip is provided to store credit account information. One application of this implementation is where the secure storage means is a multi-application smartcard where the smartcard acts as a secure filing system. Each application is a separate smartcard with secure access to the data file area. The gaming system is simply one of the many applications, with the secure processing means being the other smartcard. A secure access means provides the off-line communication between server and secure storage means to download or update the stored predetermined outcomes and/or credit information.

Applications

5

10

15

20

25

In Internet applications the smartcard 23 may be used in conjunction with a PC via a standard smartcard interface or an adaptor such as a PCMCIA card, or directly connected to a network computing device with built in smartcard interface (eg. Sony WebTV, Oracle NC).

The smartcard 23 (or socket) may be integrated with a modem and game program memory within a module for a game console (eg Sony Playstation or Nintendo Ultra64). The game console 12 is then capable of highly interactive gambling.

The smartcard 23 may have multiple functions, only one of which is a gaming accelerator. In other modes the smartcard 23 may for example be used as an ID card, a credit card, a bankcard (eg. ATM), etc. The protocol to access the smartcard 23 may be an extension to another, perhaps primary, mode of the smartcard.

A secure storage and processing device may be used to enhance security in an otherwise traditional distributed gaming system (such as Internet, hotel in-room gaming or on a ship) by securing the game outcome determining function of the server. Depending on the implementation used and as described elsewhere, random numbers (or game outcomes) are either generated by the secure storage and processing device or received from a random number server at a more secure location. Random numbers (or game outcomes) generated at another location are securely (eg. by encryption) communicated to the game server and hence secure storage and processing device by a communication link or a storage medium such as a CD-ROM or hard disk. The game server sends player requests to the secure

35

13

storage and processing device and receives game outcomes, which it then communicates to the player consoles.

Software method of disguising delays

Network and server delays may be effectively eliminated at the console 12 in some situations by not waiting for a response from the server 11 before giving the player feedback. The game console 12 must be able to process user input and take actions without waiting for commands from the server 11. For example when the user presses play, a message is sent to the server 11 as usual, but the reels also start spinning immediately.

To maintain security it is essential that the outcome of games be determined only by the server 11, but this does not limit the starting of reel spins (or other events), only stopping of the reels. The typical reel spin time of three seconds can easily encompass a network/server delay of two seconds before the game outcome is received and the reels slow down and stop.

If the response was not received within a set period, say 30 seconds, the console 12 would abort the game without the usual stop and clearly indicate to the player that the current game display is invalid, but that a game may have taken place. A message is then sent from the console 12 to the server 11 indicating a time-out error. Two events may have occurred

The server 11 did not receive a start of game message, therefore the game did not take place. A new game may be played.

The server 11 received the start of game message and played the game, but the console 12 did not receive the servers game outcome message. The game has taken place and the players account updated, but the player does not know what happened. The game is redisplayed on the console 12 as soon as possible.

Preferred Implementation

In the preferred implementation the secure storage and processing device 23 is an ISO 7816 smartcard (or smartcard chip) with embedded microprocessor, program ROM and E²PROM. The smartcard 23 is capable of encryption either via software or a hardware accelerator. A smartcard has a 5 pin interface with serial communications.

The implementation could also be a microcontroller or a secure multicomponent module. The key requirement being that it is not possible to determine the internal operation of the module, and hence the random numbers or security keys.

15

10

5

20

25

30 !.

Initialisation

WO 98/35309

Communication must be established between the server 11 and smartcard 23 prior to any games taking place. Each smartcard 23 is provided with a unique preprogrammed ID number and secret encryption key. Preferably the ID number and secret encryption keu are encoded into the smartcard after manufacture but before distribution to the casino or users. The server is informed of the card ID and matching encryption key, which will be the same as the smartcards key or different depending on whether symmetric or asymetric encryption is used.

Referring to figure 3, during initialisation the console 12 reads 101, 102 the ID from the smartcard 23 and informs 103, 104 the server 11. The server 11 uses the ID to look up the encryption key used to communicate with the smartcard 23 and allows the console 12 access to the account information once the server 11 has authenticated the smartcard 23. The console 12 may access the players account for information including credit available, game preferences and game initialisation, following authentication of the smartcard 23 by encrypted communications.

The ID is not itself required during communication with the smartcard 23, as due to the encryption, if the wrong ID is supplied communications cannot take place. An exception to this is in an alternate implementation where the same keys are used for all cards, when the ID must be encoded into all messages to prevent the same random numbers being played on more than one card. Although the ID may be the smartcards public encryption key, preferably, in the interests of security this is not disclosed.

Console to server communication of the smartcard ID is one of the few types of message that is not encrypted, as it is performed by the console 12 rather than the smartcard 23. In an alternate implementation these messages may also be encrypted using a public key that the server 11 publishes. Encrypted messages may thus be sent to the server 11 that only the server is able to decode.

Referring again to Figure 3, in the preferred implementation the server 11 first checks 105 the smartcard 23 for unacknowledged games, and the smartcard responds 106 with details of the outstanding games it is holding. The server then transmits 107 an initial game state to the console 12 and enables initiation of game play 109. Where the previous game was interrupted (eg. due to a communications failure or player choice) this

. . .

10

ŀ,

20

15

25

30

. . .

35

PCT/AU98/00072

15

restores the last state of the game. Preferably the initial state includes the current value of the players account. It may also be requested during game play to ensure that the game simulation that the player sees correctly reflects the true account held by the server.

In some types of game the combination being played depends on previous games, changing during the course of game play. For example, after 100 games with a return of 85% the player is given 10 games at 90% return. This change in combinations affects the long-term return to the player and therefore the method of initialisation, which can be one of:

- The server 11 always initialises the game to the same state, maximising the return to the server.
- The last game state is recorded in the player's account and the same state is restored during initialisation.

The last game state of the player is randomly assigned to the next player to play that game. This is analogous to the situation in a casino, when one player finishes with a gaming machine and the next player starts. The average return to the casino does not increase.

Virtual Casino

.

5

10

15

20

25

30

35 20 To further simulate an actual casino environment a Virtual Casino may be created. The Virtual Casino contains a (preferably large) number of virtual gaming machines which act like gaming machines in a traditional casino. Each has it's own accounting, combinations, etc, is uniquely identified and can be returned to at any time by the player, but may only be played by one player at a time. If a player is using a particular virtual machine then as in a traditional casino other players must wait or play another machine. Therefore the return remains with the machine for the life of that machine. To further simulate a real casino players may be able to observe another player play a virtual gaming machine and to start playing that virtual gaming machine when the current player ceases. A queue mechanism may be used where multiple players want to play the same virtual gaming machine.

Unused return is mathematically equivalent to money and can thus be transferred between games, either as money or combinations changes. To be fair to players and prevent the casino from cheating, when player accounts are shut down, virtual game machines are ended, the gaming site is to be closed, or jackpots are cancelled, etc, the extra accumulated return owed to

Patent Owner NexRF Exhibit 2003, Page 478 of 938

16

players is transferred from the various accounts and redistributed among the players, as jackpots, credits, combinations, etc.

Game Play

5

3:1

10

15

20

...

25

30

35

In the preferred implementation the smart card generates the random numbers used to calculate game outcomes from an initial seed set prior to use of smart card and optionally periodically updated from the server.

In an alternate implementation random number seeds are generated by the server 11 and sent to the smart card prior to each game. In this implementation, the random number seed, combined with an auto-incrementing index (the seed index) is encrypted such that only the smart card can decode it. The smartcard 23 uses the seed to generate as many random numbers as required for the next game. Each time a new seed is generated a unique new index is used. The index is unique to a game and is used to identify that game to the server 11 for the game outcome, and again for the server to acknowledge receipt of the game outcome to the smartcard 23.

Figure 4 illustrates the game play sequence, following initialisation in Figure 3 and the selection of a game to play. Once the player has selected the game type the console 12 sends the selection to the smartcard 23, together with the game description and amount bet. The smartcard 23 then writes the game type, player choice(s), amount bet, game outcome and card index to its internal E²PROM memory. The smartcard 23 must inform the server 11 of the amount bet, otherwise tampering could occur with the server being told that losses had small bets, while wins had large bets.

The console 12 then requests a game outcome, which the smartcard 23 generates, stores in E²PROM and then sends to the console, which can immediately display the result to the player. The smartcard 23 also generates an unforgeable encrypted game outcome message for the server containing the game type, gamble, player choice(s), amount bet game outcome, and card index which it sends to the console 12, and hence to the server 11. The server 11 decrypts the message and is thus informed of the game played and is able to adjust the account correctly. The server 11 then sends an acknowledgment to the smartcard 23, which responds by erasing that outcome from its E²PROM. Games are recorded in the smartcards E²PROM until acknowledged by the server 11. Unacknowledged games will quickly fill the available memory and stop the smartcard from accepting new games.

Security is dependent on it being impossible to determine what encrypted message to send back to the server 11 if the wrong choice of gamble is made. Only the smartcard has this information.

The game type uniquely identifies each type of game to the server 11. Many games may share the same combinations, but each has a different game type. Note that the combination type may be sent instead of the game type, but auditing (to check popularity of games, for example) is better served by sending the game type.

In another variation, after initialisation (eg. power up), the card may refuse all games until any outstanding game outcomes in E^2 PROM have been acknowledged by the server 11.

So far only the first game has been accelerated. To eliminate delays in subsequent games two factors must be considered

- A new game must be able to take place before the server 11 acknowledges receipt of the first game outcome.
- New random numbers must be available immediately.

5

10

15

20

30

35

When the server 11 has not yet acknowledged the previous game before the player starts the next, a number of game outcomes may be stored in E^2PROM . The next game may be played immediately assuming more random numbers and space is available. Games can continue to be played until the limit of E^2PROM memory is reached, random numbers are no longer available, the total value of player losses in outstanding games reaches the preset loss limit, etc.

The server 11 may at times require that all game outcomes outstanding in the smartcard must be acknowledged, in particular before the player collects money from their account. The server 11 may query the smartcard for outstanding games, or in an alternate implementation simply maintain a list of the random numbers seeds that have not yet been used.

In the alternative implementation, where the server generates a random number seed for each game, before a game starts a random number seed is generated 108 (refer to Figure 4 and Figure 7) by the server 11, combined with the seed index, encrypted, and sent to the console 12 where it is stored 121 at or prior to start of game play 123. Referring to Figure 7, maintenance of the seed buffer is performed by a background task that regularly tests 140 the state of the seed buffer in the console 12 and if it contains less than a predetermined number of seeds, a request 107 is

18

generated to the server 11 for more seeds. As the seeds are encrypted and contain an encrypted sequence number, the buffer does not need to be maintained in a secure part of the console 12.

3.7

5

10

15

•

20

25

30

:35

When a game requires a seed to generate a set of random numbers, the console 12 tests the buffer 150 to ensure it is not empty and then retrieves 151 a seed and sends 124 the seed to the smart card where it is received 157 and any required additional random numbers generated. In the event that a game requires only one random number, the seed may be used directly as the random number, however, where more numbers are required, the smartcard uses a pseudo-random number algorithm known to the server 11, such that the server can predict the numbers generated by the seed.

Only the smartcard is able to receive and decrypt 124 the seed. Referring to figure 4 the smartcard uses the seed to generate 129 as many random numbers as required for the next game outcome. Each time a new seed is generated 108 a unique new index is used. The index is unique to a game and is used to identify that game to the server 11 when reporting 130 the game outcome, and again for the server to acknowledge receipt 132, 133 of the game outcome to the smartcard.

Once the type of game has been selected 123 by the player the console 12 waits 125 for the player to press play 126 and then sends this information to the smartcard with a request 127 for a game outcome, together with the game type and amount bet. The smartcard then writes 128 the received seed index or card index, game type, gamble type, player choice, amount bet and outcome (note: the outcome is not strictly required as the server is also able determine it) to its internal E²PROM memory.

The smartcard informs the server 11 of the amount bet otherwise tampering could occur with the server being told that loses had small bets, while wins had large bets.

The game outcome 131 is then sent to the console 12, which can immediately display the result to the player. The smartcard also generates 129 an unforgeable encrypted game outcome message for the server 11 containing the seed index, game type, gamble type, player choice, amount bet and game outcome, which it sends to the console 12, and hence 130 to the server. The server 11 decrypts the message and is thus informed of the game played and is able to adjust 132 the account correctly. The server 11 then sends 133 an acknowledgment to the smartcard which responds by

erasing 134 the outcome from its E²PROM. When the game is complete 135 the console 12 waits 125 for another player input 126 to commence another game.

Security is dependent on it being impossible to determine what encrypted message to send back to the server 11 if the wrong choice of gamble is made. Only the smartcard knows this and this information is not accessible

When each new random number seed is received the embedded index is checked against that of the most recent game outcome stored in E²PROM. There are three possible outcomes;

- The received index is newer (ie. larger) than that of the last stored game, indicating that it is a new seed, for a new game.
- The received index is the same as the stored index, indicating that the game has already taken place, and the console 12 is so informed. No new gamble choice will be accepted. This may occur if the system aborted the game without completing the transaction (ie. power down) to the console 12, or server 11. It also acts to prevent cheating where the encrypted random numbers are resent and the gamble is tried again with a different choice.
- The received index is older (ie. less) than that of the last stored game.
 This is either the result of an error in the system or an attempt at cheating.
 This condition is signalled back to the console 12 and the set of random numbers discarded.

In a variation on the implementation described above, the index must be the next in the sequence for the smartcard to accept the communication. For example, if the last index was 1000, the next must be 1001.

In another variation, after initialisation, (ie, power up) the card may refuse all games until any outstanding game outcomes in E^2 PROM have been acknowledged by the server 11.

Where taxes are required to be paid to government these may be calculated from the player accounts.

High Loss Gambles

10

15

20

25

30

35 : If the value of a gamble is large it may easily exceed the value of the smartcard. If the smartcard is destroyed then any losses outstanding on the smartcard and of which the server 11 is not aware are lost with the smartcard and the player will not have their account on the server debited with the loss.

2.

10

15

20

25

30

35

In some cases it would therefore be in the players best interest to destroy the smartcard and avoid large losses.

A loss limit is programmed into the smartcard, to prevent a single gamble or a series of gambles above the set limit. The loss limit is set by the smartcard issuer to be that value at which it is not worth tampering with the smartcard in this way. In applications where the smartcard is physically secure and there is no question of such tampering, as in a traditional casino environment, a loss limit is not required.

When a series of gambles has been made and are still outstanding (unacknowledged) on the smartcard, the order of notifying the server 11 of game outcomes may be modified to give priority to losses over wins.

One or more of the following methods may be used to deal with high loss games

- The player is charged for a new smartcard. For example a player paying \$50 for a smartcard will not profit by destroying a smartcard with only \$50 losses on it. The loss limit in this case may be \$50.
- The loss limit is set to such a point that even though it is possible to make money by destroying the smartcard it is not economically worthwhile.
- The issuer may detect players who regularly destroy cards and refuse further business with them. Analysis software on the server 11 or off-line aids in detecting suspicious activity.
- The player makes a guarantee to the server 11 for a play limit. If the smartcard is destroyed the player forfeits the amount guaranteed. For example the player guarantees \$500, and the server 11 instructs the smartcard of a new loss limit of \$500. This is analogous to transferring money into the smartcard and if the smartcard is destroyed the player loses \$500.
- The player may only be able to withdraw money from their account on the server 11 by using the smartcard. If the account is in net credit then the player would have to keep the smartcard safe.
- The player must present the smartcard in person to collect winnings, so that the smartcard can be physically examined. This would typically be used if tampering were suspected or the value of the win was large.
- The system may revert to the traditional distributed gaming mode for high value gambles, where games are played directly from the server 11 and the smartcard is not used. The gamble is set up on the server 11, the outcome

21

solely determined by the server after the player selection and then transmitted to the console 12.

- For high value gambles the console 12 requests a gamble amount from the server 11. The player is then committed to gambling this value or cancelling it via the correct (secure) method. The server 11 responds with an encrypted gamble confirmation message to the smartcard which allows the game to proceed. If tampering takes place and the server 11 never receives a response from the smartcard, the player forfeits the gamble amount initially set up on the server. This method has the delays associated with the traditional method and that this invention is designed to eliminate.
- The smartcard may be a multipurpose card, and destroying it may not be worth the trouble caused, due to the nature of the other functions. It may, for example, also be a bank or credit card.

An attempt may be made to tamper with the system by deleting a losing game outcome message before it reaches the server 11, or system errors may cause the loss of messages. Therefore the previous game is stored in E²PROM until the server 11 acknowledges receipt (with an unforgeable message) of the encrypted game outcome message for that game, upon which it may be deleted. The encrypted acknowledge message will at least include an acknowledge code and the card index that identifies that game. One or more of the following methods may be used to detect and prevent tampering where losing messages are deleted.

The server 11 monitors responses from the console 12 and quickly detects lost messages. This is possible using the card index and/or in an alternate implementation the random number seed index. If the cause of lost messages is determined to be the player he is deterred from tampering.

When a message is lost the server 11 cannot acknowledge that game. It will remain in the cards E^2PROM and contribute to the loss limit and memory space taken up. Eventually the smartcard will become unusable.

Game outcomes are stored in the smartcards E²PROM until acknowledged by the server 11. In one implementation, any subsequent communications between the smartcard and server allows the server 11 to uncover these stored outcomes. Therefore to lose messages the smartcard may never again communicate with the server 11. In this implementation all game outcome messages to the server 11 may additionally contain the

15

10

5

. 20

25

30

number of game outcomes stored in the smartcard. The server 11 may then request these game outcomes from the smartcard.

Game and Function Description To Smart Card

5

10

15

20

25

30

35

The console 12 informs the smartcard, and hence the server 11, of the game type to be played. Theoretically this is sufficient for the smartcard to know the combinations for that game and the gamble that is about to take place. However a smartcard preprogrammed with this information will not be able to deal with new games, and the large number of possible games may overrun its memory capacity. Therefore in practice it is preferable for the console 12 to also describe the gamble to the smartcard and hence the server 11.

The game is described to the smartcard using a minimal number of generic descriptions or commands. For some games the generic commands may not be adequate to describe the game and game specific commands may need to be added. As the smartcard contains a microprocessor virtually any type of game command may be added. In response to a command the smartcard generates a response, stores the appropriate information in the E²PROM (for later transmission to the server 11) and then sends a response to the console 12. Generally a game is described by:

- The console 12 sends a message to the smart card describing some state of the game to the server 11. The card does not interpret the message, but encodes it for transmission to the server 11. By sending the message to the smartcard the console 12 proves to the server 11 that the message (eg. a player selection) was made at a particular point in the game. Messages include start of game, end of game, player selections, game type, amount bet etc.
- The smartcard generates an array of M random numbers, each in the range 1 to N. The numbers may be independently selected (ie duplicates may exist) or of unique values. The console 12 subsequently requests numbers from the array, with the smartcard recording the requests and values for transmission to the server 11. Note that a request for a single random number in the range 1 to N is a simple case of an array in which M = 1.

When an array is required exceeding the maximum memory capacity of the smartcard the array is split into multiple sub-arrays that are generated independently. Using a selection algorithm that is common to both console

12 and server 11 the arrays are merged (in the console 12 and server 11) and if necessary duplicate values are reselected from the smartcard.

Many games have a fixed sequence of events, however the sequence of events in some games depends on the actions of the player. The server 11 must be able to determine the end of a gamble to update the players account. Preferably the console 12 informs the smartcard, and hence the server of the start and end of games, although this may not be necessary for some types of game in which these are implicit. For example, a winning slot game may be followed by a sequence of up to 5 double-ups. The server 11 is able to determine that the game ends if the player loses on the slot game or any of the double-ups, but must be informed if the player chooses not to play the double-ups.

Card games (eg blackjack) usually deal cards from a single deck of 52, which is reshuffled for each game. Traditional casino games usually deal from a deck of 6 packs of cards, to hinder card counting. Games using 6 packs of cards can be handled in two ways. Preferably cards (random numbers) are selected from the smartcard independently and sequentially. If a card is selected that has already been selected 6 or more times then it is reselected until a valid card is selected. Alternately a special game description command can be added that is able to generate an array representing 6 shuffled packs of cards.

Another example of a special game description command is the use of multiple arrays. The preferred implementation is able to generate and select values from only one array. If a game were implemented that required generation and selection of multiple arrays, extra commands would need to be added. Preferably when such commands are added compatibility with old games is maintained.

Double-Up Game Description

511

5

10

15

20

25 11.

30 35

35

In red/black double-up the player chooses a number (colour) between 1 and 2 which the console 12 sends to the smartcard as a message to the server 11. The console 12 then requests the smartcard to generate a random number between 1 and 2. If the player selection matches the smartcard selection the player wins, otherwise the player loses. Both the console 12 and server 11 can determine the game outcome from the player choice and the smartcards randomly determined choice.

Alternatively the smartcard first generates the random number, the player selects a colour, and only then does the smartcard disclose the colour chosen.

Using the card index the server 11 verifies the player selected the card colour before the colour was disclosed by the smartcard.

Odds Gamble Game Description

5

10

15

20

25

30

35

An odds gamble is similar to double up, except the player chooses the odds to play. The odds chosen are both the random number range and the amount by which the stake will be multiplied if the player wins.

Preferably the player chooses the odds, N to 1 (eg. 2:1 or 3:1), and the smartcard generates a random number in the range 1 to N. If the random number is the winning value (eg 1) the player wins, otherwise the player loses.

Alternately the player chooses the odds, N to 1, then makes a selection. The game is described to the smartcard as a player selection of a number (from 1 to N) followed by a smartcard generated random number in the range 1 to N. If player and smartcard selections match the player wins.

Slots Game Description

A typical spinning reel slot game has 3 reels, each of 30 symbols with 3 symbols from each reel visible to the player on the screen. This particular game requires the generation of 3 independent random numbers in the range 1 to 30, representing the final stopping positions of each of the 3 reels. A choice made by the player is not applicable in this situation.

The console 12 requests an array of 3 independently selected random numbers from the smartcard, each random number being in the range 1 to 30. The smartcard then returns the result to the console 12 and server 11, as to which of the N possibilities was randomly selected for each selection in the array of M, as described previously. In the case that reel strips have different numbers of stop positions a random number is generated in the appropriate range for each.

Blackjack Game Description

The game of blackjack is more complex and requires a game specific command. In one implementation of blackjack four cards 201, 202, 203, 204 are selected from a deck, two for the dealer 201, 202 and two for the player 203,204 (See Figure 5). One of the dealer's cards 201 and both player cards are displayed to the player. The other dealer card 202 is hidden. If the

displayed dealer card is an ace the player may choose to take an insurance bet against a dealer blackjack (ie that the hidden card has a count of ten). If the dealer has a blackjack the game ends and the player is paid a win only if they took an insurance bet. If the dealer did not have a blackjack the game continues. Using the usual rules of blackjack the player and dealer choose additional cards from the deck.

First, a shuffled deck of cards is created by generating an array of up to fifty two unique random numbers, each in the range one to fifty two. Next the console 12 reads three of the cards from the array and displays to the player the two player cards 203, 204 and one dealer card 201, leaving the second dealer card 202 displayed facedown. If the displayed dealer card is an ace then using a blackjack specific command the console 12 checks if the second dealer card 202 has a count of ten. The smartcard does not disclose the actual value of the card 202, only if it had a count of ten, or not. Additional player cards are selected as required from the remaining numbers in the array.

Keno Game Description

5

.;

10

15

20

25

30

35 (ii) To play Keno the player selects X unique numbers in the range 1 to Z and the console 12 selects Y unique numbers in the range 1 to Z. Typically X = 10, Y = 20, and Z = 80. The console 12 compares the X player selected numbers with the Y console selected numbers and pays the player according to the number that match.

First the player makes a selection of X numbers, which are sent as a message for the server 11 to the smartcard. This proves the player selection before the smartcard generates the console selection. The console 12 then requests the smartcard to generate an array of Y unique numbers in the range 1 to Z and reads the generated numbers. The console 12 reads these numbers and scores the game according to the quantity that match.

Accounting Description

In the preferred implementation the server performs accounting.

Alternatly the smartcard may also be used to perform accounting to allow independent auditing of player gambling and hence provide enhanced security against tampering at the server and help in resolving player disputes. Although the console can keep accounts these are not secure and are therefore of limited value. In this implementation an extra function

WO 98/35309

5

30

25

10

15

20

ж.,

25

30

35

23

description is used for the player bet, so that the smartcard can keep appropriate accounting of bets, wins and losses. These accounts may be read independently (of the server) from the smartcard but cannot be modified, except by the playing of games.

Download of Code to the Smartcard

To increase flexibility of the smartcard, code may be downloaded to it from the console 12. Security of the smartcard may be maintained in two ways:

- The code that can be executed is restricted such that no possible code that is downloaded can compromise security. A simple interpreted language could easily satisfy this condition.
- Downloaded code is encrypted such that only an authorised source could have generated it. Alternately a digital signature is used to show that the code is from an approved source.

A copy of the code or a one way hash function of it, is sent from the smartcard to the server 11 as a means of verification, with the server confirming the code before it is executed.

Off-line Gaming

The smartcard may be used in off-line gaming, in which the games may be played without continuous communication with a server 11.

The smartcard is used to generate and record game outcomes of games played without communication to the server 11. When communication is reestablished with the server 11 the recorded games are sent to the server for verification and account update.

- A personal gaming machine comprising of a small hand held console, similar in concept to a "Gameboy™" games console or Radica: ™ gaming toy, into which the smartcard is either inserted by the player or embedded by the manufacturer.
- A traditional gaming machine with enhanced security features provided by an embedded smartcard.
- Gaming on a home or business computer, with the computer as the
 console 12. Credits may be transferred to the card via a communications
 link to the casino. The computer may be an Internet terminal and credits
 transferred via Internet.
- A plug in module for a game console 12 (eg. Sony Playstation or Nintendo Ultra64), containing the game program (game data) for the console 12 and

27

the smart card. The module may additionally have a modem for communications.

In an off-line gaming application the number of games played is limited by the non-volatile storage available on the card and therefore data compression techniques may be used to increase the data storage capacity of the card.

Alternately the card may perform verification of the combinations for games itself instead of sending the game descriptions to the server 11. Therefore, the game descriptions are not stored within the card (except for the most recent, as required for game recall), saving space and increasing the number of games that may be played independently of the server 11. The server 11 need only check the total of wins and losses for these games. However, only games with combinations known to the smartcard can be compressed in this way. Any other game combinations played take the usual amount of non-volatile storage. In this implementation both the smartcard and console 12 may store game descriptions intended for later communication to the server 11, but they are not essential for security.

Server Verification Of Games

The server 11 verifies the games played on the console 12 using the game description message from the smartcard. At least the following checks are made:

- If implemented, the server 11 checks that the random number seed index is valid.
- The game descriptions are consistent with the game type selected.
- The gamble is correct for the game type played.
- The amount bet is valid, including maximum bet, maximum win, etc.
- The game has been fully described and that no messages from the smartcard are missing.
- The server 11 may know the initial random number and hence be able to calculate all future random numbers. It can therefore check the random numbers generated by the smartcard.

For example, a game may allow up to five red/black double ups following a win on a spinning reel game. The server 11 would check that the double up followed a win, that no more than five double ups were played, that each successive double up was played only as a result of a win on the previous game, and that the odds described to the smartcard for each game

5

10

20

15

25 ...

30 i.

;;

10

15

20

25

30

139

35 %* were correct. The gamble is not complete until the last double up has been played, and preferably the end of game message has been sent. The server 11 cannot update the account until each of the outcomes is known, in the correct sequence. The game type is therefore different for each of the games played (ie. there are a maximum of six game types played), or another field is added to the game description message to describe which game in the sequence is being played.

Additionally games may be validated by another server 11 whose sole purpose is to verify games. All communications between smartcard and server 11 are copied to the verification server by the game server. The verification server 11 must know the encryption keys used for communication between game server and smartcards 23. A jurisdictional body may, for example, use a verification server 11 to verify the correct operation of the casinos operating within its authority.

Optionally, the encrypted game outcome messages from the smartcard to server include the random numbers used to determine the game outcome. The server verifies that the random numbers produce the specified game outcomes and that the random numbers are valid (either by checking the sequence or statistical tests).

Game Recovery

In the event of an interruption to the game sequence (power down, communications failure, console failure etc.) it is possible to recover to the same position in the sequence via several means, including;

- The console 12 may have non-volatile storage from which it can recover its previous state of play.
- Outstanding game outcomes in the smartcard are first transmitted to the server 11. Once all game outcomes have been acknowledged, the server 11 has a complete record of the state of game play and the console 12 may then request the current state.
- In an alternate implementation the smartcard stores information sufficient to restore a game in its non-volatile memory, which is passed on request from the smartcard to console 12.

Communications

Prior to encryption messages may include a message type identification code and a message integrity code (eg. CRC or checksum or secure hash). An additional integrity code added after encryption ensures

successful transmission of data over the communications link between the server 11 and console 12. Therefore, when either the smart card or server 11 detects errors within the encrypted message either may assume that these are not communication errors and that tampering is taking place and hence take appropriate action.

The console 12 may require secure communications with the server 11 separate to that required by the smartcard. This may include the need to download game graphics, sound and code, or player account information. Two methods may be used to accomplish this:

- The servers 11 and console 12 communicate using the smartcard as the
 encryption means. The console 12 effectively encrypts and decrypts data
 using the smartcard as the encryption engine.
- The console 12 requests an encryption key from the server 11 for the game session. The key is generated by the server 11, encrypted, and sent to the smartcard. The smartcard decrypts the key and gives it to the console 12 which then uses it for private communications with the server 11.

In a variation on the preferred implementation the console 12 or smartcard suspends games when communication delays with the server 11 exceed a preset time limit, thus ensuring that when the server or network is not operating the console does not play games.

Server To Smart Card Messages

The server 11 and hence the console 12, may send the following messages to the smartcard, as described elsewhere in this document:

- Send random number seed to the smartcard.
- Request previous game outcomes from the smartcard.
- Request last game outcome from the smartcard.
- Request Card ID (or public key) from the smartcard.
- Send game outcome receipt acknowledge to the smartcard.
- Security poll requiring an immediate and unforgeable response.

Messages from the server 11 are encrypted to prevent eavesdropping or tampering, especially where game outcomes and random numbers are being sent. The server 11 unforgeably identifies itself to the smartcard in its communications by:

• Encrypting messages using the smartcards encryption key, if that key is secret and shared only between the server 11 and smartcard.

5

3

10

15

20

3...

25

• By the server 11 having at least one other encryption key that is a secret known only to the server and smartcard(s).

 By the server 11 having a public key pair and encrypting or signing messages with its private key. The smartcard(s) verify messages with the public key.

To ensure cryptographic freshness and prevent attacts by replaying messages to the smartcard, the message may contain two additional fields (similar to those in smartcard to server messages) in which:

- A randomising code ensures that otherwise identical messages produce different messages when encrypted.
- An index field is used to determine if the message is fresh. Typically this field contains an incrementing 32-bit number and for a message to be valid it must contain a larger index number than the last valid message.

A replay attact might, for example, replay the transmission of a random number seed and cause it to be reused. The optimum game choices could then easily be determined.

Smart Card To Server Messages

Each command sent to the smartcard used to describe games or generate game outcomes for the console 12 also generates an encrypted and unforgeable message to the server 11 (See Figure 6). Each type of game description or command will cause a different type of message to the server 11 to be generated. Each message is comprised of the card index, game description and optional integrity code (eg. checksum or CRC), which is then encrypted. Therefore four basic messages types are used (message from console 12 to server 11, random number array generation and selection, and the blackjack specific command) with more being added as required.

The card index is used to uniquely identify and sequence each game description sent from console 12 to the smart card, and hence to the server 11. It is automatically incremented for each description and used by the server 11 to determine the order and completeness of all games. Typically the card index is a 32-bit number. For example, if the server 11 receives messages with card indexes of one and three only, it knows that it is missing message two. If a message is lost and needs to be resent to the server 11 the original card index is used and the message is identical, except in an implementation where a randomising number is included in the message. It also knows that game description two was made after description one, and

5

10

15

20

25

30

that three was after two. The card index also prevents tampering by replay attacts in which messages are recorded and resent to the server.

To improve security a randomising code may be included in the encrypted message to ensure that every message from the smartcard is unique, even if it contains otherwise identical data. The randomising code is different for each transmission and would typically be a simple count value or random number. The server 11 ignores the randomising code.

5

10

15

20

25

30

In the alternate implementation where random number seeds are generated by the server 11 the encrypted game outcome message sent from the smartcard to the server also includes the index number that was received with the random number seed used for that game. Including the index ensures that all packets of encrypted data sent back to the server 11 are unique, and that a previous winning game outcome message cannot be resent to the server. The server 11 checks the index number to ensure that this game outcome has not been previously recorded. Old messages or messages for games that have never occurred are evidence of attempted tampering. The random numbers may also be included in this return packet as further confirmation.

Messages to and from the smartcard may be combined reduce the amount of data transmitted and the response time. The response time of the card to game commands is composed of communications times, command processing time, and E²PROM write time. Therefore to reduce the response time commands to, and results from, the smartcard may be combined. For example, if the E²PROM write time is 5ms, three commands each resulting in writes to E²PROM would require at least 15ms. However if the commands are combined only a single 5ms E²PROM write is required, saving 10ms.

Attacks on smartcard security may be attempted by timing analysis of smartcard responses to commands from the console 12. Two methods may be used to prevent this:

- A small random time delay may be introduced into all communication from the smartcard to the console 12.
- All responses from the smartcard are delayed to the maximum time that any response could take. All messages therefore take the same amount of time from initiation.

. Random Number Generation

WO 98/35309

5

10

15

20

25 ;U

30

35

The random numbers used to determine game outcomes are generated either within the smartcard, by the server 11 and sent to the smartcard, or a combination of both.

Smartcard Generated Random Numbers

In the preferred implementation the smartcard generates the random numbers required for outcomes from an initial seed. The seed may be set once during configuration/manufacture or updated at various times by the server 11. An implementation that does not allow the server 11 to update the seed eliminates the possibility that a compromised server can be used to influence or determine the game outcome and hence cheat the system. In an implementation in which the random number seed can be updated the principals set forth for server generated random numbers are also applicable.

An obvious point of attack is the random number generator as it is on the smartcard. An automated attack can play a large number of games and record the outcomes to try to determine the random number sequence. One or more of the following methods can be used to prevent this attack:

- The random number generator is reseeded from the server 11 periodically.
 Each time the generator is reseeded the attack analysis would have to restart.
- When the set limit on the generator is reached without a new seed the smartcard refuses to accept new gambles.
- The delay between generating random numbers can be sufficiently large that it takes too long to determine the sequence by exhaustive trial.
- The generator used is unpredictable, even if its output can be recorded.
- The results output from the smartcard do not indicate the exact random number generated, only a region in which it falls. Thus the random number is quantised, becoming much harder to determine.
- An automated attack would preferably be made without gambling and thereby losing money. Therefore zero value gambles are either not allowed or enable a different type of random number generator. If this generator is compromised it is of no help in real games.
- The smartcard generates an internal random number from an initial seed set during manufacture and combines (eg. exclusive or) it with a random number generated with a seed sent from the server 11. The random

. ; :

5

10

1.5

number sequence therefore changes when a new server seed is sent, but a compromised server cannot influence the outcome of games.

Server Generated Random Numbers

In this alternate implementation the server 11 generates random numbers and transmits them to the smartcard prior to the game requiring them. The server may generate all the random numbers required for games, but preferably a single random number seed is used to generate all the random numbers required for a game, reducing the amount of data transferred. For example, a five-reel slot game requires at least five random numbers, but five random numbers are easily generated from a single random number seed.

In a variation encrypted random seeds must be used within a set time period. Seeds having a limited lifetime, of say 1 hour, shorten the time seeds are available for malicious decrypting. Both encrypted and non-encrypted 'use by dates' are attached to each encrypted seed to enable the console 12 and smartcard to discard seeds that are no longer valid. If a game is played with an invalid seed the server 11 will declare that game void. To prevent tampering whereby messages about losing games are delayed and voided by the server only wins are voided, not losses.

In another variation random numbers are continually sent to the smartcard. The smartcard discards all those that it does not use, and optionally informs the server 11 that it has done so.

When the console 12 is initialised for game play it requires random number seeds for the smartcard. These may be stored locally from the previous game session or will be generated on request, by the server 11. The console 12 stores multiple seeds in a buffer (Figure 7), the quantity being determined by the delay associated in requesting more over the network.

The console 12 or an intermediate level server in an hierarchical system may store seeds and these can be used in a new session. The console 12 is therefore able to immediately supply random number seeds to the smartcard as required and when the console buffer runs low it will request more from the server 11.

Where the random number seeds are sent with a unique index the server 11 may need to determine the last seed used by the smartcard, to enable the next numbers in the sequence to be generated. In this implementation the server 11 is able to query the smartcard during

25

30

1,17

10

15

20

25

30 15

35

initialisation for the sequence number (or entire game outcome message) of the last game played.

In an alternative implementation, random number seeds are sent from the server 11 with an embedded index number, which is returned to the server with the game outcome that was created with that random number. The index number prevents cheating where a random number seed is reused and further enables the server 11 to verify game outcomes. When each new random number seed is received the embedded index is checked against that of the most recent game outcome stored in E²PROM. There are three possible outcomes:

- The received index is newer (ie. larger) than that of the last stored game, indicating that it is a new seed, for a new game.
- The received index is the same as the stored index, indicating that the game has already taken place, and the console 12 is so informed. No new gamble choice will be accepted.
- The received index is older (ie. less) than that of the last stored game.
 This is either the result of an error in the system or an attempt at cheating.
 This condition is signalled back to the console 12 and the random number seed discarded.

Optionally the index must be the next in the sequence for the smartcard to accept the communication. For example, if the last index was 1000, the next must be 1001. In an alternate implementation is for the next random number seed to be sent in response to the encrypted game outcome for the last game being received by the server 11. However, a delay may occur before the next game if sufficient seeds are not available during subsequent games.

Random Number Server

In a variation on server generated random numbers and to increase security or control over gaming (by government jurisdiction), a random number server 114 (Figure 8) may be used to create random number seeds. The random number server 114 generates and encrypts seeds using an encryption key not known to the game server(s) 11 and sends them to the game server(s) 11 for distribution to the player consoles 12 and hence smartcards 23. It is therefore not possible for a compromised server to be used to influence or determine the outcome of games.

S.,

5

.11

10

15

20

25

30

35 :.: Random seeds may be encoded such that they can only be used by a specific smartcard, to reduce the possibility of cheating by sending the same seed to multiple smartcards.

The smartcard may generate an acknowledgment message to confirm that it has received the random number seed, which the game (or verification) servers then use to verify the correct operation if the system. When sending the acknowledgment message, the smartcards card index is incremented, allowing the game (or verification) server to detect when the same random number has been used by multiple smartcards, as acknowledgments cannot be deleted without detection.

Multiple sources of random numbers may be combined within the smartcard to produce the random number to be used to generate the game outcome. The multiple sources may be used for each random number required or periodically used to randomise the sequence further, for example, the server 11 sends the smartcard its own random number together with that from two independent random number servers 114. The smartcard in addition has its own random number generator seeded during manufacture of the card. The four random numbers are combined (eg. exclusive or) to form the random number(s) used to generate a game outcome. So long as at least one of the sources of a random number is not compromised the game outcome cannot be influenced or predicted.

Security

Preferably security will be provided in signals transmitted between a game server and a smartcard by use of cryptographic techniques, with the following general principles being employed:

- 1. All critical transmissions will be encrypted using state-of-the-art encryption schemes;
- 2. Key management schemes will be used to ensure the security of IDs and keys:
- 3. The freshness of all transmissions will be ensured and monitored
- 4. Mutual authentication of principals will be routinely implemented.
- 5. Cryptographically strong, unbiased pseudo-random number generators will be used through-out the implementation.

In applications where the smartcard is associated with a single player or account (such as Internet gaming) it is an ideal means of identifying the player to the console 12. Preferably to prevent unauthorised use of the

3, -

10

15

20

.

25 :::

30

35

smartcard players are required to identify themselves to the smartcard in order for it to function, typically using a pin number, password or biometric identification. Multiple accounts (eg. members of a family) may be accessed using a single smartcard and multiple pins, passwords or biometric identification.

Although smartcards are very hard to compromise, they cannot be assumed to be perfectly secure. The potential for breaking the security on the smartcard is acknowledged and the system designed to minimise the damage caused. One or more of the following methods may be used to improve security or detect or limit damage:

- A measure of physical security may be provided when the smartcard is not player accessible. This is only applicable in situations where the player is not required to access the smartcard.
- A different encryption key is used on each smartcard, so that if one smartcard is compromised not all cards are compromised.
- The smartcard issuer (eg. Casino) may retain the ownership rights to cards and can reclaim a smartcard at any time. This allows them to check for physical compromise and remove any cards from use that seem to be suspicious.
- The server 11 can cancel a smartcard. The server 11 will not allow any transactions with that smartcard and may notify its human attendants of any such attempts.
 - To prevent stolen cards being used the card ID is programmed when the cards are manufactured. Cards cannot be used without the server 11 knowing the card ID and hence stolen cards cannot (safely) be used.
 - When the smartcard detects attempted tampering via erroneous requests it may respond with a randomly generated response message that appears the same as a correct response, but is meaningless.
- When the smartcard detects attempted tampering via erroneous requests it
 may delay its response to the next request by a significant time.
 Automated tampering will be slowed down to the point of worthlessness,
 but normal activity will never encounter delays.
- The server 11 examines the pattern wins and losses associated with individual cards for evidence of tampering. For example, if the return to the player exceeds the statistically likely amount or a statistically

10

15

20

25 :::

30

significant distribution exists in the size of bets between wins and losses (ie. large bets on wins and small bets on losses).

• A smartcard that is used from a second location at a distance from the first location that is impossible to reach in the time between uses. This may indicate duplicate smartcards 23.

In some applications where the smartcard is continuously on-line, such as hotel in-room gaming, security may be enhanced by the server 11 periodically establishing secure communications with the smartcard. Only the smartcard is able to correctly respond, hence there is some assurance that the smartcard is not being tampered with. In addition the smartcard may require a similar response from the server 11, to check for itself that tampering is not taking place, and take appropriate action (eg shut down) if it is.

Verifiability of the smartcard may be enhanced by a command causing the smartcard to dump its entire memory contents. Security demands that this command can only be issued by an authorised source, typically a server 11 (in which case the memory dump may be encrypted) or test equipment. Preferably the command is encrypted using the server 11 encryption key or a key reserved especially for this purpose.

Encryption

The purpose of encryption between server 11 and smartcard 23 is to both hide the data (especially random numbers) and authenticate the source of the message.

Either symmetric or asymmetric (public key) encryption may be used for smartcard to server communications. When public key encryption is used the public key need not be made public (except in an hierarchical system or to identify the smartcard to the server 11).

Preferably each smartcard has its own unique key, so that in the event of a single key (or smartcard) being compromised the entire system is not compromised. The server 11 uses a different key for communicating with each smartcard.

Alternatively, cards use the same key for communication with the server 11, which simplifies key management, but leads to potential security problems

In the hierarchical or verification server system public key or a hybrid encryption scheme may be preferred as it enables a feature where each of the