LENARD AUDIO INSTITUTE

Lenard

Search

Subjects







I offer the educational material I have created on this website free of charge to the global community for its elucidation and use as it sees fit, with the understanding that it must be attributed to the author, as it is copyrighted material.

Having said that however, should you find that it is of value to you, and wish to make a contribution to the ongoing viability of this site, I have set up PayPal account for your convenience and hereby express my gratitude for whatever you may be able to forward.

Principles

Power

Impedance (Z)

Cabinets

Topic 2 of 4

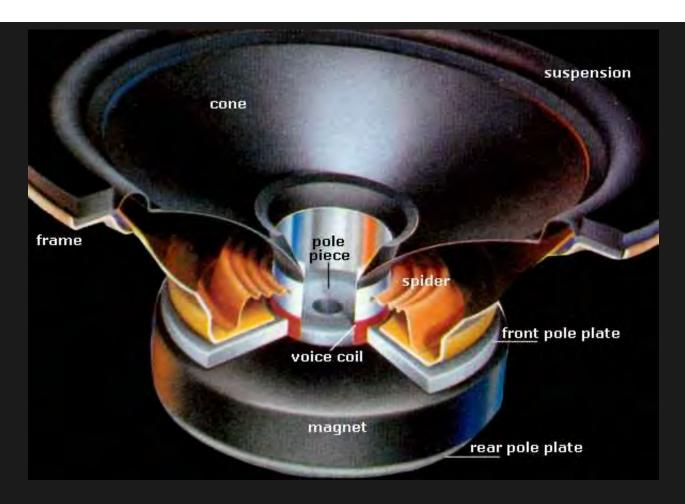
Construction and power

The construction of speakers is approached in the same way as musical instrument making. Fine tolerances and attention to detail make large differences to performance. Large musical instruments and speakers suit low frequencies and vice versa. Each speaker and instrument can only function efficiently with linearity within 3 octaves (octave is ratio 1:2). Theoretically a single speaker would have to change diameter from (1in - 24ft) (20mm - 8m) to maintain similar level and dispersion over the frequency spectrum.

The majority consist of paper or plastic moulded into a cone shape, loosely suspended in a frame so as to easily move back and forth to vibrate the air. Glued to the back of the cone is a coil of wire (voice coil) within a strong magnet field. Passing electricity through wire causes a magnetic field around the wire, which attracts or repels, causing the cone to move back and forth. The larger the magnet and voice coil (BL) the greater the power and efficiency if well made. Externally vibrating the cone will cause the voice coil to generate electricity. A speaker can work well as a microphone especially for bass drums.

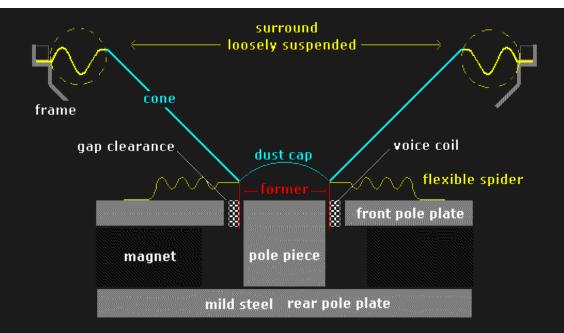


Speakers: Construction and power 5/15/21, 9:07 AM

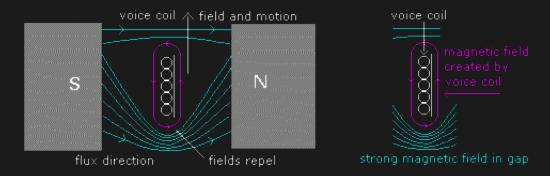


The energy of the magnet is conducted through the mild steel pole plates and pole piece and concentrated (north - south) across the gap. Hopefully the voice coil has been perfectly centred in the gap. The clearances are very very small, less than half a bees dick. The smaller the gap - the more intense the magnetic field - the greater the efficiency. The slightest variations in alignment during manufacture, cause large variations in performance. No two speakers or musical instruments can be identical.





Voice Coils. Passing electricity through wire causes a magnetic field around the wire. Changing polarity of the electric current through the wire also changes the polarity of the magnetic field created around the wire. The interaction of the two magnetic fields, causes the voice coil to be pushed out of the gap forward or backward, depending on the polarity of the electricity through the voice coil.




Speaker polarity. The standard test for a speaker, is to put a battery across the speaker terminals. When the + of a battery is put on to the + marked terminal of the speaker the cone should move out. This is also the correct test for checking the polarity of speakers in stereo systems. 1.5 Volt battery is safe to use. **Warning.** Never use this test on a compression driver.



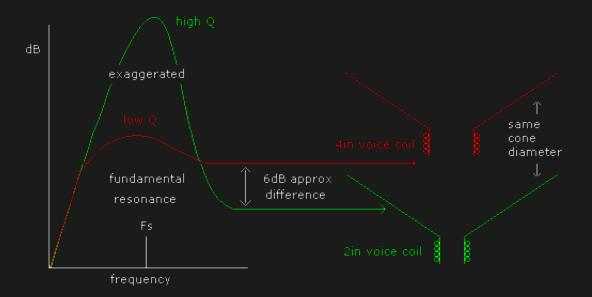
Most voice coils are double layered, wound with enamel coated copper wire around a former then bonded with an epoxy compound and baked in an oven. Voice coils can also be wound with rectangular aluminium wire to achieve less weight and greater accuracy. A cone speaker is approx 2% efficient therefore approx 98% of the electrical energy is wasted as heat.





Voice coil Length. At bass frequencies the voice coil has to move back and forth a long distance, especially at high power, compared to the high frequencies. During movement, the % of voice coil in the gap must remain constant. The voice coil can be long and the pole plate thin or the voice coil short and the pole plate thick to achieve the same outcome. There are argued advantages and disadvantages both ways. Mid and high frequency speakers cones only move a small distance, compared to the large movement of bass speakers. The voice coil length and pole plate thickness are similar.

Mid and high frequency speakers are approx 6dB to 10dB more efficient than bass speakers. In small passive systems the mid and high frequency speakers are attenuated to match the less efficient woofer. In active systems the bass speaker is driven with higher power. An example is two 15in woofers driven with 400 Watts to match a 12in mid speaker driven with 200 Watts.

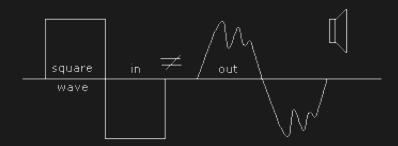


Voice Coil Diameter. On the same diameter speaker a small voice coil has less control over the cone compared to a large voice coil. With a small voice coil the cone is able to be more resonant compared to the same size cone with a large voice coil. Some small voice coil speakers may appear to be more efficient but this extra efficiency may be only at the one resonant bass note. At frequencies above this resonant bass note the speaker may be less efficient compared to the same cone with a larger voice coil. Cost and performance of speakers increase with voice coil size.

The larger the voice coil the better the control over the cone, and therefore improved damping and linearity. Large voice coils are expensive to make (limit approx 4in 100mm). Assembling the speaker is also more



difficult, tolerances taken to greater accuracy. The larger the voice coil diameter - the larger the area of the magnetic gap. To keep the flux density of the magnetic energy (per unit area) in the gap the same (for the speaker to retain the same efficiency) magnet size and therefore mass of the speaker must be increased. The major advantage of larger voice coils is greater power-handling.



Square Wave. It is not possible for a speaker or musical instrument to produce an acoustic square wave. A square wave can only exist in electronics where 'physical' mass and force do not exist. A speaker will average the electrical energy of a square wave as the fundamental period of a sine wave, with discordant third harmonic resonances.

A speaker responds only to the resultant energy of an electrical signal, but not to the separate characteristics of phase between voltage and current within that signal. Also to understand this demonstrates how much of the audiophile and professional audio myths about 'electronic time alignment' are simply marketing fabrications. However acoustical wave-length time alignment between the physical distances of speaker components (woofer and tweeter) is important and should be taken into consideration.

What governs the 3 octave rule?

Sound is a wave motion of air having length and co-responding height, described as frequency. At frequencies where wave-lengths are equal to and become longer than the speaker diameter, decreasing in frequency, the frequency response is smooth, and dispersion widens (directivity).

Theoretically to maintain the same power, the cone must move 4 times the distance, for each octave decrease. Cone mass, and reducing air resistance as the frequency decreases, cause this. The same as a musical stringed instrument (constant velocity).

The upper limit for high frequencies is where wavelengths become smaller than the speaker diameter. This causes node and lobe distortion within the cone (chaotic resonances). Dispersion narrows to a beam and the frequency response becomes chaotic, sounding harsh and screechy.



DOCKET

Explore Litigation Insights



Docket Alarm provides insights to develop a more informed litigation strategy and the peace of mind of knowing you're on top of things.

Real-Time Litigation Alerts



Keep your litigation team up-to-date with **real-time** alerts and advanced team management tools built for the enterprise, all while greatly reducing PACER spend.

Our comprehensive service means we can handle Federal, State, and Administrative courts across the country.

Advanced Docket Research



With over 230 million records, Docket Alarm's cloud-native docket research platform finds what other services can't. Coverage includes Federal, State, plus PTAB, TTAB, ITC and NLRB decisions, all in one place.

Identify arguments that have been successful in the past with full text, pinpoint searching. Link to case law cited within any court document via Fastcase.

Analytics At Your Fingertips



Learn what happened the last time a particular judge, opposing counsel or company faced cases similar to yours.

Advanced out-of-the-box PTAB and TTAB analytics are always at your fingertips.

API

Docket Alarm offers a powerful API (application programming interface) to developers that want to integrate case filings into their apps.

LAW FIRMS

Build custom dashboards for your attorneys and clients with live data direct from the court.

Automate many repetitive legal tasks like conflict checks, document management, and marketing.

FINANCIAL INSTITUTIONS

Litigation and bankruptcy checks for companies and debtors.

E-DISCOVERY AND LEGAL VENDORS

Sync your system to PACER to automate legal marketing.

