

(12) United States Patent Murphy

(10) Patent No.: US 6,727,892 B1

(45) Date of Patent: *Apr. 27, 2004

(54) METHOD OF FACILITATING THE SELECTION OF FEATURES AT EDGES OF COMPUTER TOUCH SCREENS

(75) Inventor: **Stephen C. Murphy**, Meridian, ID

(US)

(73) Assignee: Micron Technology, Inc., Boise, ID

(US)

(*) Notice: Subject to any disclaimer, the term of this patent is extended or adjusted under 35

U.S.C. 154(b) by **● d**ays.

This patent is subject to a terminal dis-

claimer.

(21) Appl. No.: 09/316,075

(22) Filed: May 20, 1999

(51) Int. Cl.⁷ G09G 5/00

19.01

(56) References Cited

U.S. PATENT DOCUMENTS

4,723,211 A	*	2/1988	Barker et al	707/514
4, 9€ 3, € 12 A		2/1990	Ohuchi	340/709
5,11 9,079 A		6/1992	Hube et al	340/712

(List continued on next page.)

OTHER PUBLICATIONS

MicroTouch Systems, Inc., TouchWare for Windows NT User's Guide. Document No. 19–217, Version 2.2. 1996, 1998.

MicroTouch Systems, Inc., TouchWare for OS/2 User's Guide. Document No. 19–222, Version 2.0. 1998.

MicroTouch Systems, Inc., TouchWare for Macintosh User's Guide. Document No. 19–210, Version 2.2. 1994, 1996–97.

MicroTouch Systems, Inc., TouchWare User's Guide. Document No. 19–207, Version 3.5. 1994–95, 1997–98.

MicroTouch Systems, Inc., TouchWare Software for Windows User's Guide. Document No. 19–224, Version 2.6. 1997–2002.

MicroTouch Systems, Inc., TouchWare for Macintosh (USB controllers) User's Guide. Document No. 19–233, Version 2.0. 1999.

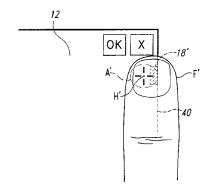
Primary Examiner—Richard Hjerpe
Assistant Examiner—Abbas I Abdulselam

(74) Attorney, Agent, or Firm-Dorsey & Whitney LLP

(57) ABSTRACT

In one embodiment of the invention, a hot spot is normally centered in an area of contact between a user's finger and a touch screen to position the hot spot on an icon or other feature thereby selecting a program or function corresponding to the icon or feature. When the contact area is near an edge, the hot spot is offset toward the edge so that it coincides more closely to the center of the users finger, thus allowing an icon or other feature adjacent the edge of the screen to be more easily selected. In another embodiment, a cursor is displayed on a touch screen at a location that is offset from the contact area between a finger and the screen. The cursor, which is used as the hot spot of the computer, is normally offset above the contact area except when the contact area is close to the bottom of the screen. The cursor is then offset to the left or right of the contact area depending on whether the contact are is to the left or right of the screen, respectively, so that icons or features adjacent the left or right edges of the screen can be selected. Similarly, when the contact area is very close to the bottom of the screen, the cursor is offset downwardly and to the right or left so that icons or features adjacent the bottom edge of the screen can be selected. Alternatively, a touch sensitive area incapable of displaying an image may be provided beneath a display area of the touch screen to allow icons or features adjacent the bottom edge of the display area to be selected.

86 Claims, 13 Drawing Sheets





US 6,727,892 B1

Page 2

U.S. PATENT	DOCUMENTS		5,854,988	Α	* 12/1998	Davidson et al 701/50
			RE36,137	E	* 3/1999	Nakama et al 708/141
5,177,328 A 1/1 99 3	Ito et al 1	178/18	5,914,702	Α	6/1999	Derocher et al 345/157
5,386,219 A * 1/1995	Greanias 34	45/174	, ,			Bang et al 345/173
5,452,414 A * 9/1995	Rosendahl et al 34	45/174				D'Amico 345/173
5.459.831 A * 10/1995	Brewer et al 34	45/853	, ,			Maekawa et al 345/173
	Makinawa et al 34					Singh
	Morgan et al 34					Yamakawa
	Johnston, Jr. et al 34					
, ,	,		6,211,856	В1	* 4/2001	Choi et al 345/173
5,757,368 A 5/1998	Gerpheide et al 34	45/339	6.225.985	B1	* 5/2001	Armstrong et al 345/177
5,761,681 A 6/1998	Huffman et al 7	07/500				Goldman 345/168
5,777,6 0 5 A 7/1 99 8	Yoshinobu et al 34	45/173				Murphy 345/173
5.821.930 A * 10/1998	Hanson 34	45/173	0,411,203	Dī	0,2002	With pily 545/175
, ,	Risset et al 34		cited by exa	mine	er	



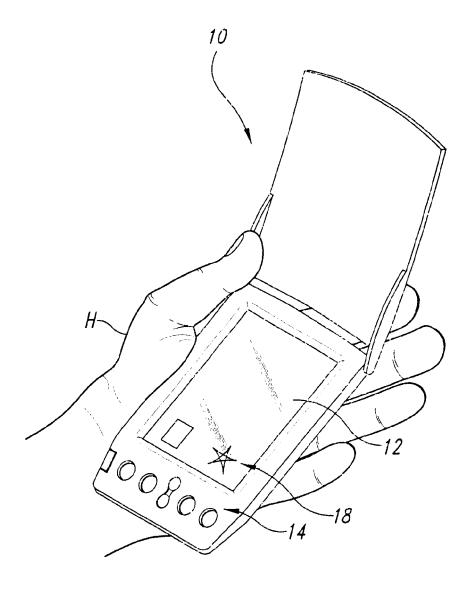


Fig. 1 (Prior Art)



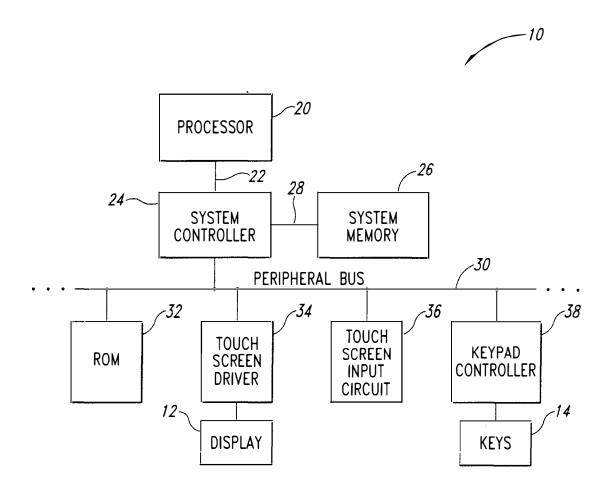


Fig. 2 (Prior Art)

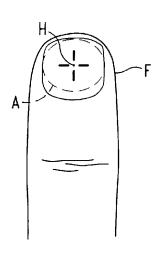


Fig. 3

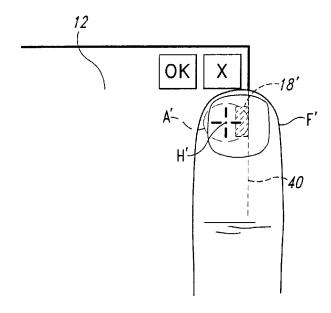


Fig. 4

DOCKET A L A R M

Explore Litigation Insights



Docket Alarm provides insights to develop a more informed litigation strategy and the peace of mind of knowing you're on top of things.

Real-Time Litigation Alerts



Keep your litigation team up-to-date with **real-time** alerts and advanced team management tools built for the enterprise, all while greatly reducing PACER spend.

Our comprehensive service means we can handle Federal, State, and Administrative courts across the country.

Advanced Docket Research



With over 230 million records, Docket Alarm's cloud-native docket research platform finds what other services can't. Coverage includes Federal, State, plus PTAB, TTAB, ITC and NLRB decisions, all in one place.

Identify arguments that have been successful in the past with full text, pinpoint searching. Link to case law cited within any court document via Fastcase.

Analytics At Your Fingertips



Learn what happened the last time a particular judge, opposing counsel or company faced cases similar to yours.

Advanced out-of-the-box PTAB and TTAB analytics are always at your fingertips.

API

Docket Alarm offers a powerful API (application programming interface) to developers that want to integrate case filings into their apps.

LAW FIRMS

Build custom dashboards for your attorneys and clients with live data direct from the court.

Automate many repetitive legal tasks like conflict checks, document management, and marketing.

FINANCIAL INSTITUTIONS

Litigation and bankruptcy checks for companies and debtors.

E-DISCOVERY AND LEGAL VENDORS

Sync your system to PACER to automate legal marketing.

