(Also referred to as FORM PTO-1465) REQUEST FOR EX PARTE REEXAMINATION TRANSMITTAL FORM Address to: Mail Stop Ex Parte Reexam 110797-0019-502 Attorney Docket No.: **Commissioner for Patents** P.O. Box 1450 Alexandria, VA 22313-1450 September 12, 2016 Date: 1. X This is a request for ex parte reexamination pursuant to 37 CFR 1.510 of patent number 06-04-2013 8,457,228 issued . The request is made by: patent owner. third party requester. The name and address of the person requesting reexamination is: Samsung Electronics Co., Ltd. 416 Maetan-3 Dong, Yeongtong-Gu, Suwon-City Gyeonggi-Do, Korea 443-742, South Korea Samsung Electronics America, Inc. 85 Challenger Road Ridgefield Park, NJ 07660 certifies micro entity status (37 CFR 1.29). 3. Requester asserts small entity status (37 CFR 1.27) or Only a patent owner requester can certify micro entity status. Form PTO/SB/15A or B must be attached to certify micro entity status. a. A check in the amount of \$ _____ is enclosed to cover the reexamination fee, 37 CFR 1.20(c)(1); b. The Director is hereby authorized to charge the fee as set forth in 37 CFR 1.20(c)(1) to Deposit Account No. 18-1945 c. Payment by credit card. Form PTO-2038 is attached; or d. Payment made via EFS-Web. check or 5. Any refund should be made by x credit to Deposit Account No. 18-1945 37 CFR 1.26(c). If payment is made by credit card, refund must be to credit card account. A copy of the patent to be reexamined having a double column format on one side of a separate paper is enclosed. 37 CFR 1.510(b)(4). CD-ROM or CD-R in duplicate, Computer Program (Appendix) or large table 7. Landscape Table on CD Nucleotide and/or Amino Acid Sequence Submission If applicable, items a. - c. are required. Computer Readable Form (CRF) b. Specification Sequence Listing on: CD-ROM (2 copies) or CD-R (2 copies); or ii. paper Statements verifying identity of above copies A copy of any disclaimer, certificate of correction or reexamination certificate issued in the patent is included. 10. Reexamination of claim(s) is requested. A copy of every patent or printed publication relied upon is submitted herewith including a listing thereof on 11. Form PTO/SB/08, PTO-1449, or equivalent. An English language translation of all necessary and pertinent non-English language patents and/or printed 12. publications is included.

Rembrandt Wireless

Apple Exhibit 1010

Ex. 2012 Apple I Apple Inc. v. Rembrandt Wireless Technologies, LP, IPR2020-00033

Apple Inc. v. Rembrandt Wireless

PTO/SB/57 (09-14)

Approved for use through 07/31/2015. OMB 0651-0064

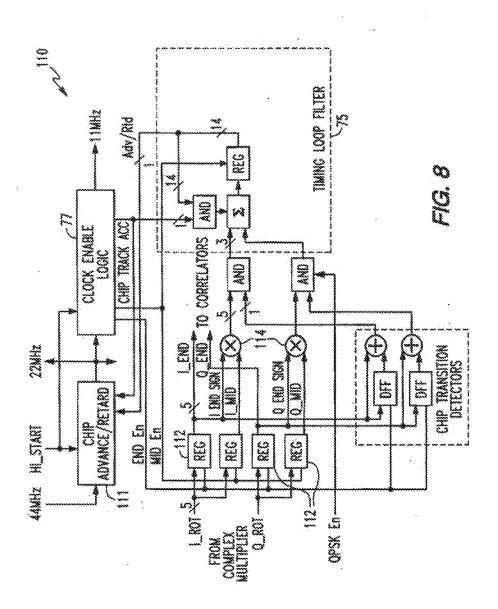
U.S. Patent and Trademark Office; U.S. DEPARTMENT OF COMMERCE

Under the Paperwork Reduction Act of 1995, no persons are required to respond to a collection of information unless it displays a valid OMB control number.

13. x The	attached detailed request includes at A statement identifying each substar printed publications. 37 CFR 1.510(b	itial new	•	oility based on prior patents and
b.	An identification of every claim for wl pertinency and manner of applying the 37 CFR 1.510(b)(2).	nich reex		
14. A p	roposed amendment is included (only	where th	e patent owner is the	e requester). 37 CFR 1.510(e).
	certified that the statutory estoppel prohibit requester from filing this ex parte			
16. X a.	It is certified that a copy of this reque entirety on the patent owner as provi The name and address of the party s	ded in 37	7 CFR 1.33(c).	·
	Condo Roccia Koptiw LLP			
	1800 JFK Boulevard, Suite 1700			
	Philadelphia, PA 19103			
	Date of Service: Septe	mber 12	2, 2016	; or
b.	A duplicate copy is enclosed since seefforts made to serve patent owner is			
17. Corres	pondence Address: Direct all commu	nication a	about the reexaminati	tion to:
X T OR	he address associated with Customer Num	iber:	28120	
	irm or ndividual Name			
Address				
City		State		Zip
Country				
Telephone		Email		
18. 🗴 The	patent is currently the subject of the f	_	concurrent proceedin	ng(s):
	a. Copending reissue Application No			
	b. Copending reexamination Contro	l No		
	c. Copending Interference No.	_		
x	d. Copending litigation styled:			
	See attached sheet			
	G: Information on this form may bed on this form. Provide credit card in			
	/J. Steven Baughman/		Septemb	ber 12, 2016
	Authorized Signature			Date
	J. Steven Baughman		47,414	
	Typed/Printed Name		Registration No.	For Patent Owner Requester
				x For Third Party Requester

Rembrandt Wireless Ex. 2012

- 1. Rembrandt Wireless Techs., LP v. Samsung Elecs. Co., C.A. No. 2:13-cv-00213-JRG (E.D. Tex.)
- 2. Rembrandt Wireless Techs., LP v. Samsung Elecs. Co., C.A. No. 2:16-cv-00170-JRG (E.D. Tex.)
- 3. Rembrandt Wireless Techs., LP v. Samsung Elecs. Co., No. 2016-1729 (Fed. Cir.)



embrandt Wireless

x. 2012

pple Inc. v. Rembrandt Wireless Technologies, LP, IPR2020-00033 IPR2020-00036 Page 00004 age 4

Date information retneved from USP1O Paters Application Information Retrieval (PAIR) system records at www.uspto.gov

Part 8-Issue pee Transmittal

Non 1981/8 FRE Assistant Commissioner for Ps. 2 Washington, S.C. 20091



F8841/8993

CHRY STOPHER F. REGAN
ALLEN DYER DOPPELT MILBRATH & GILCHRIST
255 S. ORANGE AVENUE, SUITE 1401
P. O. BOX 3791
OKLARDO FL 32802

	P. O. BOX 3 ORLANDO FL				Qu	li Zala	~	(Sprocos)
		*******	,	:	egi.	8-12-9	3	Seco
APPR	EXCENTANCE	F1.002.047E	707%. GLASS		Randonsa	AND GROUP ART UN	87	0232843750
	08/819,846	03/17/97	061	SHAYDUR	. 8		2734	06/03/99
Pirat Hacraed Hoppicans	6N€LL,		១៩ ប	SC 154(b)) term	*×8. *	ë bays	i .

TRECO MANNION HIGH DATA RATE SPREAD SPECTRUM TRANSCRIVER AND ASSOCIATED METHODS

POST HAVEL CHINGTES SELECTED CHINGCOG FYTE	SMAT DALLA KEEDIS	3475 (545
2 SE-1301-WA/H 375-200.000 TG3 UT	LITY NO \$1210.00	09/03/95
Uses of PTD Recopic and Calescent Manifest sits economiscated, but not responsed. (1) Delayar of commissions economiscate (or Change of Damesponsibros Autorea (for America Anthony)) (2) Delayar of commissions economisc	sports (Ph. Starratives), (3) a single firm (funday as a permised according to spend) a city to 2 mysterical passes parts, 5 mysterical passes 7.55 S. Co. parts, 5 mysterical passes	0758, 0408463, 6 CHC4867, P.A. 19095 B Geo 1908 100 (100) 3 Dos 3747 3 Dos 3747
2. Additional Sciences Annual Propositional Science To 100 Set Prince TO Con This Principles (prince or region). PRIL 2008 PRINCETTS (Science or prospect or Settle Spice and business, or admits present and and appropriate conference or the prospect or the proposition of the accityment admits about a complete conference and accityment from the accityment admits and acceptance and acceptance acceptance from the accityment acceptance and acceptance acceptanc	es. The following lives are proclamad (make obace of Paparas and Transments): XIS Jacob Rick XIS Jacob Rick	oppose ex Construction
on manuscus consulas Anerias Composabicos su manuscus consulas acusem colonins; Pala Bay, Pluvida Pausa obas na apartuma acusem compos recomo buse foi na casa promo or na palans Consulas Gagarentos o reto primo pres esty. O generolas	New soldening later or declarately in those base previous recognitions in automorphism. Billion productions are partial colored and those from C issues	34534 ***
THE COMMISSION OF A TENTS AND THANKS HE REPRESENT TO SOME THE PROPERTY OF THE		CONTRACTOR OF THE PARTY OF THE
1000 Company (1000 Company Com		Assertation of the second
Business Nation Stationness This form is economical to take 0.2 hours to complete. Those will vary depending on the meets of the stational case. Any comments are the amount of three required to complete the form phone in several to several to the complete the form phone in several to several to the complete the several to the several to the complete the several to the several to the complete the form of the complete the several to the several to the complete the several to the several t		
Uniting this Physician with Reduction Act of 1976, no property are required in respond to a uniformities of information uniform to depictupe a rediff chalff context non-these.		W.
TRANSPORT TRANSPORTED	PSSE	

Rembrandt Wireless

E. 2012

Apple Inc. v. Rembrandt Wireless Technologies, LP, IPR2020-00033 IPR2020-00036 Page 00005 127 ge 5

File History Content Report

The following content is missing from the original file history record obtained from the

United States Patent and Trademark Office. No additional information is available.

Document Date - 1999-11-09

Document Title - USPTO Grant

Complementary Code Keying Made Simple

Application Note

May 2000

ANGESOR

Author: Bob Pearson

Introduction



The traft text (1) of the high spread extension of the IEEE802.11 Standard specifies Complementary Code Keying (CCX) as the

modulation achemis for \$.5 and 11Mbps data rates in the 2.4GHz band. The new high rate specification is expected to be ratified later this year and radius that implement CDK have already been FCC certified. Two digital signal processing baseband processor (BBF) chips now available from interest contain all the functions necessary to implement CDK modulation as specified by the high rate draft 802.11 standard. These baseband processor (Cs., the HFACREOB and the HFACREOB and the HFACREOB and the HFACREOB continue to the HFACREOB and the HFACREOB operating in the 2.4GHz ISM band. This application note will explain the CDK modulation other and describe a HFACREOB hased radio architecture that the design engineer can use to implement a high data rate packet based transcener utilizing CDK modulation.

Complementary Sequences

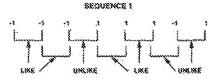
The subject of CCX modulation is somewhat esotatic in that it is not found in very many textbooks on digital communications. Hence the need for this application nots. CCK has its roots in information theory on the subject of complementary sequences. One of the first known works on the subject was published in 1951 by Marcel J.E. Golay [2]. Golay was concerned with the problem of imaging polychromatic radiation as a spread spectrum in an application of a spectrometer. Golay's paper describes how the properties of a complementary sequence were used to control a series of open and closed sitts in a multislit spectrometer. Basides being useful in the spectrometer application, Golay lound the complementary sequence to be mathematically appealing and published a later paper [4] in ... which he described the properties of binary complementary sequences and how to synthesize them. Other authors have published papers on binary and polyphese codes with good correlation properties (4-7). So exactly what is a complementary sequence and what are some of its important properties? We start with the definition of a binary complementary sequence or code. A binary complementary code is a subset of the more general class of codes known as polyphase codes. The IEEE 802 11 OCK codes are polyphase complementary codes.

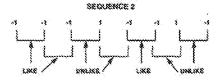
The following definition for binary complementary codes is borrowed intect from PL Sweenemy's "Multiphase Complementary Codes" [8]:

Complementary codes, also reterred to as binary complementary sequences or series, comprise a pair of

equal finds length sequences having the property that the number of pairs of like elements with any given separation in one series is equal to the number of pairs of unities elements with the same separation in the other.

The symmetry described in the above definition is not intuitively obvious but is easily domonstrated by an example. We bonow a pair of complementary sequences from Goley [4]:





Sequence 1 has 4 pairs of like elements with a separation of 1 and 3 pairs of unlike elements with a separation of 1; whemes Sequence 2 has 4 pairs of unlike elements with a separation of 1 and 3 pairs of like elements. Table 1 summarizes the results of the element pairing for separations of 1, 2 and 3.

Table 1. Results of Element Pairing For Secrences 1 and 2

PAIR	38QU	ENCE:	SEQUENCE 2		
SEPARATION	COME	UMLUXE	UKE	FINAL TREE	
1	3	3	3	*	
3	4	3	3	*	
3	3	8	\$	1	

We have seen that complementary codes possess a deep seased symmetry. So how does that property make them useful in digital communications? It turns out that complementary codes are characterized by the property that their periodic autocomplemive vestor sum is zero energywhere swicept at the zero shift. This is the property that makes complementary codes useful in digital communications systems. Given a pair of complementary sequences with a

1-868-91TERES, pr. 321-724-7143. [Instead and Conjunts is a resistance of instead Conjunction.] Copyright & Instead Conjunction 2000.
PROCEEDING to a resistance function of instead Conjunction. PROCES and distance is a resistance of instead Conjunction.

Rembrandt Wireless

and by elements, where $i \approx 1, 2, \ldots, n,$ the respective autoconstative series are given by:

$$\mathcal{E}_{j} = \sum_{i=1}^{n-1} a_i a_{j+1}$$
 and $a_i = \sum_{i=1}^{n-1} b_i a_i + i$ (EQ. 1)

totally, the two sequences (a) and (b)) are complementary if $c_j + d_j \approx 0 \quad j \neq 0$

2000 co + co = 2m

Where n is the length of the code word.

In practice it is difficult to achieve the ideal condition but good codes will have one main peak with minimum residual creaks.

Let's test sequences 1 and 2 for the autocorrelative property of the parary complementary codes. Table 2 is a tabulation of the autocorrelation functions for sequences 1 and 2. The autocorrelation function is the result of the autocorrelation over all bit shifts of the codes. This is analogous to computing the autocorrelation of a digital signal over all phase shifts of the signal. In Table 2 the quant dyterms represent the difference between the rumber of systements and disagreements technique in the shifted and unabilited codes. For the zero shift quant dyters a maximum, i.e., 8. For all other shifts the quant dyterms are minimized and

So our two sequences are indeed characterized by the autocombiline property for binary complementary codes.

Besides the autocorrelative property of binary complementary codes there are a number of other properties that are useful in synthesizing sets of complementary codes. The interested reader can check references [4] - [9] for methods of generating complementary codes.

Polyphase Codes

Now that we have described a binary complementary code pair, let's consider polyphase complementary codes. The prusily combinementary code was weight a purely secretore having complementary properties. Likewise a polyphase complementary code is a sequence having complementary properties, the elements of which have phase paremeters. For example a polyphase code could contain elements having four different phases. The code set defined in the IEEE 802.11 high rate draft standard is a complex complementary code set. That is to say de elements at are a member of the set of complex numbers (1, 4, j, 4) and the code set is characterized by the autocorrelative property described previously for binary codes, in addition, the IEEE 802.11 codes have been shown to possess good Euclidean distance properties for yielding low bit error rates in multipath environments (10).

TABLE 2. TABLEATION OF AUTOCORRELATION FUNCTIONS FOR A PAIR OF COMPLEMENTARY CODES

			\$	EOVE	NCE	*]				\$8	ESUS:	CE 2			
SHFT	}		•••••	¢o	OE.	******			9				00	DE	~~~~			4	्रा २ व
****	-{	• 1	·{	3	1	¥	-1		8	13	-3	- 3	1	~1	~}	1	-,	8	316
	*.1	` {	v1	1	, ,	1	43	1		-1	- }	٠,١	3	-1	-1	3	-1		
	-3	-1	. }	,		1	-1	1	9	1	1	• 1	3	-1	-1	3	+8	¥	3
	1	14	, \$.	*\$	ì	3	ì	-1		-3	-3	~3	~3	8	4	~ }	3		
\$	-1	-1	ų į	1	1	ì	-3	Y	ş	्	-1	-3	1	+3	s3	\$	•1	۵	0
	74	1	-3	-3	3	1	ŧ		7	3	1	23	-53	-1	3	-4	-3	green .	
3	1	-1	14	1	1	1	-3	1	1 4	-3	-1	-4	1	*4	-1	\$	-3	14	٥
	1	-5	1	-3	1	-3	1	1		-4	1	~3		13	5 \$	š	-1		
4	-3	-1	- 1	1	1	1	1	1	0	1	-4	7.1	1	+5	18	1	A\$.	3	9
	1	1	-1	1	1	^\$	-3	1				1	-1	-3	+3	-5			
\$	•	-3	-1	1	T ,	1	7,	1	-3	1	-1	-1	1	-3	~ \$	1	-9	44	ű
	3	1	3	-1	1	-1	.1	**		1	-3	-1		-3	·\$	4	-3		
8	• 1	-1	-1	``	1	1	-1	1	ø	-1	-1	-1	1	-3	-8	,	-1	Ø	0
	1	7	,	1		1	-1	-1		1-4	1	-1	-3	1	-3	-9	3		
7	-1	.\$	-1	1	1	1	-3	3	6		[4	^3	1	-3	-3	1	-3	3	0
	1	-5	· ·	3	ĭ	1	, ,	-1			-	[T		-1	. 1	-3	-3		3

? intersit

CCK Modulation

So much for the primer on complementary codes. Now let's see how the IEEE Standard 802.11 code set is used to modulate a stigital waveform. Since the direct sequence spread spectrum (DSSS) technique is used for the high rate modulation scheme, the complementary codes defined in the draft standard are reterred to as spreading codes because they are used to spread the occupied bandwidth of the DSSS waveform. Bandwidth spreading and despreading is the basis for obtaining processing gain in DSSS systems. See application rate ANS820 for more on bandwidth spreading and processing gain, For now let's stick to the subject of CCK modulation as defined by the 802.11 draft standard.

The IEEE 802.11 complementary spreading codes have a code length 8 and a chipping rate of 11 Michiple. The 8 complex chips comprise a single symbol. By making the symbol rate 1,375 MS/s his 11 Migs weveform end up occupying the same approximate bandwidth as that for the 2Migs 802.11 CIPSK waveform thereby altoning for 3 non-overlapping channels in the ISM band. This is important for maximizing aggregate system throughout in a wholess LAN network and was one reason for choosing CCK as the impulsion technique. The 8-bit CCK code words are derived from the following formula:

where C is the code word with LSB first to MSB test. This strange tooking formula is used to generate the code sate for both 11 and 5.5keps data rates. Thus a subset of the 11Mbos code set is used at the 5.5Mbbs data rate. The parameters of - yel determine the phase values of the complex code set and are delined in the 802.11 high rate standard. For the 11Mbps data rate each symbol represents 8 bits of information. At 5.5Mbps 4 bits per symbol are trensmitted. For the purpose of this discussion the 11Mbps mode will be described. Referring to Figure 3, in the transmit mode a social bit stream is fed to the HFA3B51A baseband processor via the MFA3841 MAC. The data bit stream is partitioned into bytes as (07, d6, d5, ..., d0) where d0 is the L68 and is first in time. The 8 bits are used to ericode the phase parameters of - of according to scheme shown in Table 3. The encoding is based on differential OPSK modulation as specified in Table 4.

Table 3. Phase parameter encours scheme

1015917	PHASE PARAMETER
(31, 20)	*1
(43, 42)	**
(85, 44)	*2
(d7, Ø8)	44

\$898.009%}

TABLE 4. DOPSK MODULATION OF PHASE PARAMETERS

Dibit (4 ₁₄₁), 4()	PHASE
O)	8
O)	8
10	x x
3.4	-8%

Lef's use an exemple to see how a typical code word is generated. Assume the 11kBpp mode and a data bit stream given as d7, d6, d5,...,d0 = 1 0 1 1 0 1 0 1. Thus from Table 4 d1, d0 = 01 so s) = s, in a similar manner.

43. 62 × 51 so 62 × x

35, 44 = 11 80 \$3 × -8/2

07, 08 × 10 and 94 × x2

Substituting the phase parameter values into the code word formula we have:

By Euler's farmula we have:

and so our complex code word is

Now let's see how the HFASBSTA baseband processor uses the code word to modulate a carrier and agreed the bandwidth of the waveform. Retenting to Equation 2, we see that phase parameter of is contained in all 8 drips of the code word so if sesentially rotates the whole vector. This is important in the circuit implementation of the CCK rootshops as we shall see.

Rembrandt Wireless

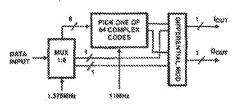


FIGURE 1. SLOCK DAGRAM OF HFASSELA MOSKILATOR CIRCUIT

Figure 1 shows the black diagram of the DCK modulator circuit. The output of the HFA3881A date screenbler is partitioned into bytes and fed to a serial in partitioned into bytes and fed to a serial in partitle sud must circuit that gets checked at the symbol rate of 1.375MHz. Six bits of the must output are used to select one of 64 complex codes which are fed to a differential modulator circuit. The other 3 bits of the must output are used to QPSK modulate, i.e., rotate, the 8 chip complex code wont. The outputs of the differential modulator are the 1 and 0 outputs in accordance with Equation 2 for generating complex codes. And that is a sessentially CCK modulation or a mustrall.

in the receiver the CCK modulated wereform to convented from analog to digital form after desirectives since. Figure 2 shows the demodulator circuit of the HFA3861A.

Demodulation of the CCK modulated signal is done coherently in the HFA3861A baseband processor by a PLAKE receiver implementation which features a channel matched filter and Fast Watsh Transform block. A bank of 64 correlators followed by a biggest picker circuit determines which code was transmitted giving 6 bits of the data word (in the 11kBps mode). The other 2 bits of the 8-bit data word are determined from the OPSK phase of the symbol. Figure 3 shows the HFA0681A baseband processor in the 11 Mbps PFISM II radio block diagram. This highly integrated radio features the use of Si Ge process technology in the FIF/IF from section, low power consumption, Ethernet like data rates, low cost, reduced bill of materials content, reduced manufacturing costs and improved packet error rate of bencomes in a multipath environment when compared to intersife limit generation 11Mbps radio based on the HFA(8609 baseband processor.

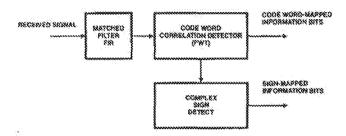


FIGURE 2. HFA3801A MAKE RECEIVER

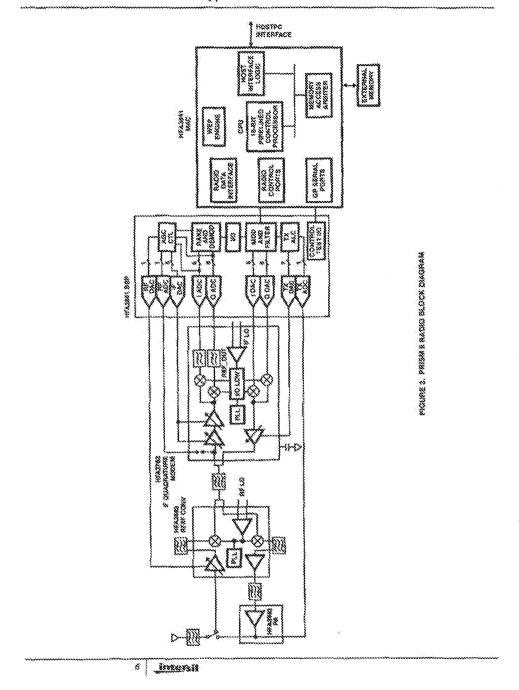
Conclusions

Complementary codes and OCK modulation as adopted the IEEE in the 802,11 draft standard have been described. A new baseband processor from Intensit, the HFA3861A, implements the DCK waveform to achieve Ethernet data sizes over wireless links. The new baseband processor leatures improved packet error rate performance in multipath environments through the use of a RAKE receiver architecture.

Bibliography

- [11] Andren, C. and Boer, J., 'Draft Text for the High Speed Extension of the Standard', doc: IEEE P802.11-98/314
- [2] Gislay, M.J.E., "Static Multiple Spectrometry and it's Application to the Percoramic Display of Infrared Spectra", J. Opt. Soc. Am., Vol. 41, No. 7, p. 468-472; July 1951.
- [3] Goley, M.J.E., "Multisit Spectrometry", J.Opt. Soc. Am., Vol. 39, p.437; 1949.
- [4] Golay, M.J.E., "Complementary Series", IRE Trans. On Information Theory, April 1981, p.82-87
- [5] Heimiter, R.C., "Phase Shift Codes with Good Periodic Correlation Properties", IRE Trans. on Information Theory, October 1961, p. 254-257.
- [6] Frank, B.L., "Polyphase codes with Good Mospeniotic Consistion Properties", IEEE Trans. on Information Theory. January 1983, p.43-45.
- [7] Wetti, G.R., "Quaternery Codes for Pulsed Radar", IRE Trans. on Information Theory, June 1980, p.406-408.
- [8] Siveswamy, R., "Multiphase Complementary Codes", IEEE Trans. on Information Theory, vol. IT-24, No. 5 Sept. 1979, p.546-558.
- (9) Teeng, C.C. and Liu, C.L., "Complementary Sets of Sequences", IEEE Trans. on Information Theory, vol. IF-18, No. 5, September 1972.
- [10] Haltont, K., Haltord, S., Webster, M., and Andren, C., "Complementary Code Keying for BAKE-based Indoor Wireless Communication," Proceedings of the 1999 IEEE international Symposium on Circuits and Systems.
- [11] HI'A3861A Data Shart, Intersk Corporation, Answeri'AX Opc. No. 4776.
- [12] Andren, C. and Webster, M., "CCK Modulation Delivers 11 Mays for High Rate 802.11 Extension", Wireless Symposium/Portable By Design Conference Proceedings, Spring 1999.

5 interkit



All trained products are manufactured, assembled and tested utilizing ISO9000 quality systems, intensil Corporation's quality conflications can be viewed at website <u>grassinteral combanity (sp. 850</u>-

counts (production are sold by description and, informit Corporation researches the right to make alterings of commit design product specifications of any time without reside.

Accordingly, the reaches it controlled to health these price control before placety unders. Information formated by reaches it produced to be accounted and relative. Formation, and respectively, it is controlled by reaches on the controlled by reaches and relative. Formation, and respectively, it is controlled by reaches on the controlled by reaches on the controlled by reaches and relative to the controlled by representative or otherwise violes and passed or the accounted by representative violes and passed by representative violes and representative violes are representative violes and representative violes and representative violes and

For information regarding Interest Corporation and its products, see web site www.interest.com

Sales Office Headquarters

NORTH AMERICA Intered Corporation P. C. Stor 860, Med Stop SX-204 Medicume, Pt. 22/02 TEL: (321) 728-7000 FAX: (321) 728-7240 ELSTOPE identi SA Morcure Center 103, Rose de Sa Passo 1136 Strusses, Belgion TEL: (12) 8,754, 2111 FAD: (82) 9,794, 22.05

ASIA Interest Ltd. 8F-2, 98, Sec. 1, Chierrikop North, Taiphy, Taiman 104 Republic of Chiers 1EL 885-2-1515-8508 FAX: 885-2-1316-5365 ١,

interit



Rembrandt Wireless

Carl Andren, Systems Engineering,

Harris Semiconductor

Introduction

Harris semiconductor has developed a chip set to implement Wireless Local Area Networks (WLANs) that will provide I to 11 MBps rates in the 2.4 GHz ISM band. It is based on a novel modulation acheme to implement high speed extensions to the IEEE 802.11 WLAN standard. This acheme will provide interoperability with the \$02.11 DS equipment operating at 1 and 2 MBps and also offer rates of 5.5 and 11 MBps for those users that need more speed. This chip set will be based on the existing PRISM WLAN chipses with the same RF and IF products or ICs supplemented with a new baseband processor and software programmable MAC. Thus, it will offer a ready upgrade path to radio manufacturers who want to incorporate the new rates.

A trade study was initiated to identify companies mechanism methods that would build on the 802.11 modes but achieve higher data rates. M-ary Bi-Orthogonal Keying was picked as the best modulation shoice for high rates in the 2.4 GHz ISM band. This technique can easily be made interoperable with the existing 802.11 networks by incorporating the same presemble and header which already has a rate change mechanism.

The M-sry Bi-Orthogonal Keying (MBOK) modulation is well known and has been shown to have outstanding properties. It was extensively studied in the 60's where susing implementation techniques were considered. With intelog implementations, the technique didn't catch on as the complexity was too high. Today, with integrated digital implementations, we can effectively use the technique and gain the benefits of higher complexity waveforms.

Background

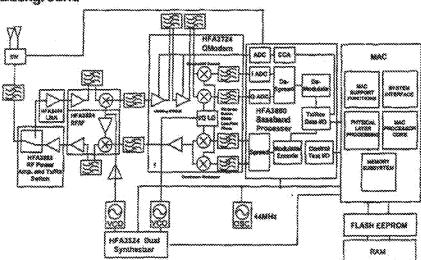


Figure 1, PRISM radio with the high rate capability

05/05/98

Carl Andress

Ř.

Rembrandt Wireless

A 2.4 GHZ 11 MBps Baseband Processor for 802.11 Applications

MBOK allows multi-channel operation in the 1854 hand by virtue of keeping the total spread bandwidth the same at the existing 802.11 standard. This also allows the use of the same RF and IF parts in the radio as shown in figure 1. The spreading is actually more uniform than the 802.11 Barker words, but it has the same chipping rate and the same basic spectrum shape. The spectrum is filtered to 17 MHz at the 1 dB points and to 35 dB beyond 22 MHz. This allows placing force non-interfering channels in the 1854 band (which is from 2.40 to 2.483 GHz) with allowance for spectral energy reduction at the band edges. With more aggressive filtering 4 channels could be squeezed into the band.

MBOK is a power efficient modulation

Figure 2 shows how the waveform is created. In this scheme, the spread function is picked from a set of M orthogonal vectors by the data word. Since the I and Q channels can be considered independent when coherently processed, both can be modulated this way. Bi-Orthogonal keying extends this by using both our and inverted versions of the spread functions. This allows us to pack 8 bits into each symbol.

The great well known orthogonal vector as is the Waish function set. It is evaluable for S chip (powers of 2) vectors and has true orthogonality. Modifications to the basic set can be made by adding another fixed bit pattern to it. This might be done, for example, to avoid the all

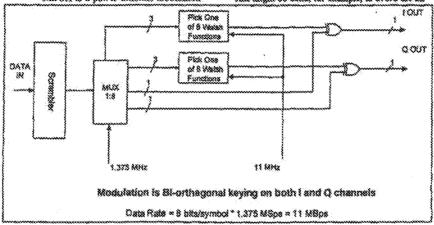


Figure 2 shows how the Bi-Orthogonal modulation is formed

which means that it provides good range for the higher data rates. It is robust, having good tolerance for interference and multipath.

In the baseband processor, the modulator design is simple, as is usually the case, and requires just a few more circuits; than the previous design. These are for the selection of the appropriate apread function for each of the quadrature channels. The demodulator is based on the same coherent carrier tracking principles that we already incorporated into the PRISM 1 architecture, so the additional circuitry for demodulation was simple to include and represented only a modest increase in chip size.

M-ary orthogonal keying (MOX) can be shown to be a generalization of many standard waveforms such as FSK. On member of the basic set. Figure 3 shows another look at the 4 modulation modes of the extended modulation package. Here, the two 802.11 I and 2 MBps modes are shown as basically setting the polarity of the I and/or Q channel spreading function. For the 5.3 MBps mode, the incoming data is grouped into 4 bit subtles where 3 of those bits sefect the appreciating function out of the set of 8 while the 4th bit sets the polarity. The appreciating sequence chosen them BPSK modulates the carrier by driving the I and Q modulators in parallel. To make 11 MBps modulation, the input data is grouped into 2 channels independently.

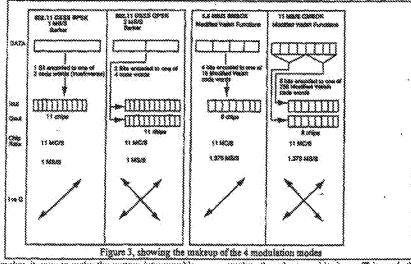
Q5/05/98 Carl Andren 2

Rembrandt Wireless

A 2.4 GHZ 11 MBps Baseband Processor for 802.11 Applications

To make the modulation have the same bandwidth as the existing \$02.11 DS medulation, the chipping rest is kept at 11 Meps while the symbol rate is increased to 1.372 MSps. This makes the overall bit rate 11 MSps. This also

the signal coherently with an absolute phase knowledge. This is not a large concern as the FLCP preamble and header can supply the necessary means to look up a FLL in a given state and the actual demodulated header can



makes it easy to make the system interoperable with the 802.11 prescribe and header. Since the spread rate remains constant, the only thing thus changes when transitioning into the data from the beader is the data clock rate.

MOK modulation has been shown to have slightly (1.8dB) better Eb/NO performance than BPSK due to embedded coding properties. This makes the waveform the most power efficient of the conditions. This allows the modulation to tolerate more interference than other waveforms. Since there are more bits per symbol with this medulation, it naturally requires more Es/NO than BPSK, but the increase is minimized.

The spectrum of this waveform is sincle, which is the same as the \$02.11 waveform.

The multipath performance will depend on the SNR and phase distortion tolerance of the waveform. We have shown through simulation, that this signal will have an adequate performance in the indoor environment. It is obviously worse than the I Milps case which can tolerate an SNR of 0 dB.

To use both I and Q channels independently requires that the system process

mustre the phase ambiguity. This and the parallel correlators for the democialation moderately increase the complexity of the demodulator as shown in figure 4.

The demodulator design was based on the concept of minimal changes to the existing PRISM design where the I and I MBps portions were retained to perform the demodulation of the presmble and header and also the 1 and 2 MBps mosas. The original demodulator did not use a complex multiplier for carrier frequency tracking since it was possible to leave the Barker completors outside the PLL and do the phase correction in the phase domain. Here the phase shifting is a subtraction rather than a multiplication. With the new modes, additional circuitry was necessary to demodulate the MBOK modes. The requirement for coherent processing dictated that the carrier phase be corrected prior to the MBOK correlators. This necessitated a complex multiplier and a new PLL. It was desided not to share the original PLL but to make a new one igniesd. This minimized the design effort and the testing effort. The MBOK PLL is initiated with the same parameters as the preamble tracking PLL to perform a smooth handoff. Tracking of the

05/05/98

Carl Andren

3

A 2.4 GHz 11 MBps Baseband Processor for 802.11 Applications

cerrier and symbol timing is performed with decision directed chip and carrier detectors.

The MBOK correlators are two banks of 8 integrate and dump serial correlators followed by two biggest pickers.

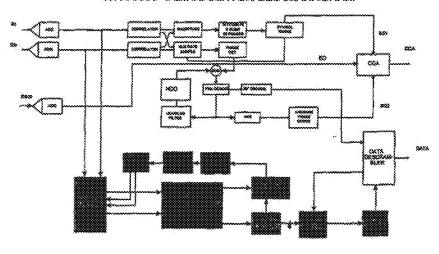
Performance Parameters

The MBOK modulation scheme does

progressing on developing the hardware to test the unchandogy and by the time this paper is presented, the test data should be available. Meanwhile, extensive simulations have shown that the link is as robust and reliable as could be expected for the rates being manamitted.

PHY Performance Analysis

HFA 3860 DEMODULATOR BLOCK DIAGRAM



SHADED BLOCK ARE THE ADDITIONS FOR HIGH RATES

Figure 4 shows how early the new modulation is integrated with the old.

not first appear to conform to accepted definitions of processing gains. However, the spreading/despreading operations do provide 10.6 dB of processing gain. This is composed of 9 dB due to the bandwidth reduction and 1.6 dB extra gain due to the use of Bi-Cythogonal coding. Thus, after despreading, the SNR has improved by 10.5 dB over the SNR in the spread bandwidth. We have run simulation to check the processing gain against the FCC requirements and they show ample margin for compiliances.

Simulations show that autonia diversity is needed to insure a reliable 11 MSps link with the propagation model chosen for the simulation. The high rate modulation is more susceptible to multipath interference and filter distortion than lower rate modulations would be due to the higher required SNR. We are repidly

The MBOK modulation when used in a BPSK fashion achieves 5.5 MBps. By using the MBOK tcheme on both the quadrature I and Q channels (which are independent), the basic data rate can be doubled to 11 MBps. This also allows options for lower rates which are more robust, giving fall back rates for stressed links. The excellent range that the M-ary Bi-Orthogonal Keying modulation achieves is due to the fact that MBOK has better than BPSK performance. Simulations run on the two basic types of modulation proposed for the multi rate hardware show that the proposed modulation can achieve 150' range reliably. The simulations show that the high rates are more susceptible to multipath than the lower rates as would be expected from the higher required Eb/NO. This

OS/OS/98 Carl Andrea

Rembrandt Wireless

A 2.4 GHZ 1 MBps Baseband Processor for 802.11 Applications

leads to a recommendation that antenna diversity be used.

The Eb/M performance of the MBOK scheme is better than BPSK of the same rate. This performance is due the embedded coding properties of the MBOK spreading modulation. The modulation basically ties several bits together so that the receiver makes a symbol decision. If a symbol is in error then all of the bits in that symbol are suspect, but not all will necessarily be in error. Thus, the symbol error rate and the hit error rates are related, but not identical. While the SNR required to make a symbol decision correctly is higher than required to make a one bit decision, it is not as high as required to make all of the bit decisions of a symbol separately. Thus, some coding gain is embedded in the basic spreading waveform.

Figure 5 shows the measured Ec/No performance of the two MBOK modes and the theoretical performance curves. 13.6 dB for the 5.5 MBps case and 16.8 dB for the 11 MBps case. This Ex/W is calculated in the symbol rate bandwidth, so when the spread rate bandwidth is considered, the SMR (in this bandwidth) is 9 dB lower or $(13.6 \cdot 9) \approx 4.6$ dB for the 1.5 MBps case and 7.8 dB for the 11 MBps case.

The operating EleNO of the 1 MRps 802.11 waveform using the PRISM chip set has been measured at 13 dB. This differs from the ideal performence due to two factors. First, there is a 6 feld error extension due to differential decoding and decreateding and second, there are implementation losses. With 10.4 dB processing gain due to apreading, the operating SNR in the pread landwidth is +2.6 dB. With QPEK, this is increased by 1 dB since the 1 and Q channels split the carrier power. This appears to make the operating SNR for the 2 MBps case nearly the same as the 5.3 MBps case

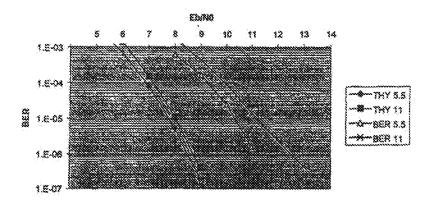


Figure 5. The performance of the new chip is within 3 dB of theoretical.

The Es/NO performance of the waveform can be exiculated by adding 10 log(bits per symbol) or 6 dB to the basic 5.3 MBps biphase waveform to account for the 4 bits per symbol. For the 11 MBps case, add 9 dB for 8 bits per symbol (16 log(8) ~ 9 dB). You could alternately look it as adding 3 dB more when using both 1 and Q channels which share the carrier power. This gives a required Es/NO of

Carrier offset performance

The basic premise of this design is that the frequency offsets for carrier and bit clock are ±50 PPM for both eads of the link. For the carrier, this is less than one eight of the symbol rate. The importance of this is that the modern can acquire the signal without any frequency search.

05/05/98 Carl Andren 5

Rembrandt Wireless

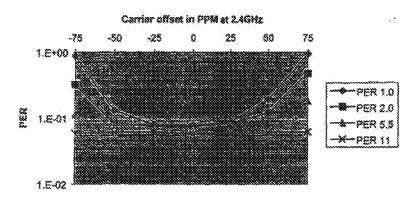


Figure 3, carrier Offset Performance

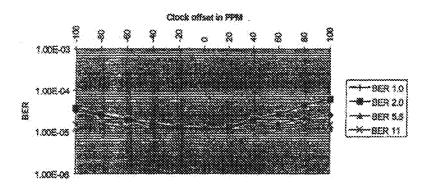
Figure 6 shows how the madem handles carrier offset. This data was taken by initially setting the SMR to achieve a 10e-5 BER with no offset. Then the carrier was affect and the BER again measured. This shows how the BER degrades with offset.

One thing you can see from this figure is that the 1 and 2 MRps modes degrade more than the 5.5

and II MBgs modes. This is due to leaving the correlators cutside of the carrier tracking loop in those modes. However, the overall degracistion at 50 PPM is small.

Clock Offset Performance

The bit clock offset requirements are the



05/05/98 Carl Andrea

Rembrandt Wireless

A 2.4 GHZ 1 MBps Baseband Processor for 802.11 Applications

same as the currier offset or ±50 PPM total offset for both ends of the link. It was decided that this could be handled by a simple tracking procedure using a divided down master clock. This clock is initially set to correspond to the peak of the correlation pulse in the personnel. Every 64 clocks a realignment is performed if necessary. The performance of this achieve is shown in figure 8.

which indicates that the simulations are pessionistic.

Range

The range and reliability of the Harris technology is illustrated in table 2.

Data Rate	Range	Bytes per packet	TX power	Antenna Diversity	Packet Error Rase
ii MBps	100	1500	+15 d3m	80	0.15
11 M8ps	100	100	+13 विक्रिक	80	0.115
11 MBps	160,	1500	+15 dBtm	yes	8.92
11 MBps	100	100	+15 dBm	yes:	0.013

Table 2, Packet Error Rates

This table was developed from simulation work using a representative path model that includes multipath and blockages. The simulations show that the probability of a missed packet is strongly influenced by multipath as the required Es/NO becomes higher. This is intuitively correct as the ratio of the multipath to the signal must be lower if the Es/NO is higher. This result shows a need to implement amenua diversity to achieve good performance. When assented theretay is taken into account, the single antenna PER values are squared (assuming optimum diversity). This makes the total result acceptable without having to use equalization or other heroic measures.

The performance of the 5.5 MBps case is substantially better than that of the 11 MBps case as illustrated by figure 6. This curve was taken with +20 dBm TX power, so it is slightly better than the table values below.


The essential message of this data is that stressed links can be substantially improved by inwering the raw data rate which can be readily accomplished with the Harris PRISM Emerprise architecture. The other message is that antenna diversity will greatly improve the 11 MBps throughput when multipath is an issue. Harris has measured better range is our indoor tests at I MBps and 2 MBps that these simulations show

05/05/98 Curl Andren 7

Rembrandt Wireless

Ex. 2012

Apple Inc. v. Rembrandt Wireless Technologies, LP, IPR2020-00033 IPR2020-00036 Page 00020 Page 20



CK, the new IEEE 802.11 standard for 2.4 GHz wireless LANs

Carl Andren Senior Principal Engineer Intersil Corporation

Karen Halford Staff Engineer interall Corporation

Mark Webster Staff Engineer Intersii Corporation

1. Abstract

The IEEE 802.11 committee, to implement Wireless Local Area Networks (WLANE) has adopted a new modulation CCX for 11 Mbps rates in the 2.4 GHz ISM band. This paper discusses the new CCK anadoletion scheme and the considerations that led to the adoption of this technique for the standard.


Internil and the IEEE initiated trade studies to identify compatible modulation methods that would build on the 301.11 one and two Mbps modes but achieve higher data rates. Complementary Code Keyley (CCK), a variation of M-ary Orthogonal Keying was finally picked as the modulation. The CCX moduliera est liera senses with professett bene sters gide demos sett seed moited bandwidth as the lower rates. This makes it interoperable with the existing \$02.11 networks by incorporating the same preambie and beader that abroady bay a rate change menhanism.

This paper discusses the new CCK modulation scheme and the considerations that led to the adoption of this technique for the standard. It also covers the implementation of the technique and a short discussion of the results of leb and field tests.

There is increasing market demand for higher data-rate wireless forms and extention from the cold (a NAJW) when some some for new signaling waveforms and receiver architectures. This paper presents a new signaling waveform for use with RAKE receivers operating in the indoor high multipath covircament. Complementary Code Keying (CCK) was developed by Interest acad Luceant Technologies for use at 2.4 GHz for the IEEE 802.11 standard (which has now been approved). The CCX waveform is based on complementary codes which have their origins in RADAR and multislit spectrometry applications. In this paper the background and properties of CCK will be explained. Furthermore, it will be shown that this code provides an increased digital control of transporter and its attractive for use in highdata rate WLAN applications. Intend is currently shipping a second generation WLAN PRISMs obiport which uses CCK.

The IEEE 802.11 standards board has approved a higher rate extension to the physical layer of the 802.11 WLAN standand with the intention of delivering Ethernes like speeds over existing \$02.11 WLAN systems. This effort was directed at the 2.4 Citiz 19M band which is available absort worldwide and and viscossito C or op dolds out intercept to aid M 2,58 ending

Several competing companies proposed modulations for the



Process 5: There are three ISM intents excelleble, we are achieving the 2.4 Cife.

high rate application. After months of evaluating various moduission proposals such as M-ary Bi-Orthogonal Keying (MBOK). Barker Code Pulse Position Modulation (BCPM), Orthogonal Frequency Division Multiples (OFDM), Packet Binary Convolutional Coding, and Orthogonal Code Division Multiplex (OCDM), the working group came to consensus on a single compromise modulation, CCK.

Modulation Options

- e :EEE canadawad weveral proposate for increasing the **3300 7888**
 - s de any disponentación de apies de antico de apies de a La disponentación de apies de
 - Barber Carlo Promon Medicasan (BDFW) Lorens
 - Machine employed & present reproduct CODDAS Gordon broker
 for strategiese

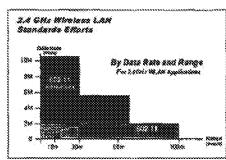
 - · Come Fragment Cive 32 and Colon > 200 (Japan)

Physics 2: Companing recolations resolved; were product of Seriors CCW our autocide

International IC - Telpal + Conference Proceedings 25

Internil and Lucent Technologies joined forces and developed the compromise approach based on Complementary Code Keying (CCK). In Sept 1996 the 802,11 standards committee adopted CCK as the basis for the high rate physical layer extension to deliver data rates of 11Mbps. This higher rate extensions was chosen because it early provides a path for interroperability with the existing 1 and 2Mbps networks by maintaining the same bandwidth and incorporating the same proamble and header, which already has a rate shift mechanism.

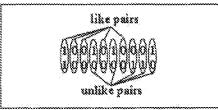
IREE 802.11 is not the only group setting standards for winnises LAPSs. There are other standards offerts like: Bluetonth, Hosse RF Working Group and Personal Area Networks that seek to define WLANs for various activities, but 802.11 is the only one addressing high data return for building wide networks.



Planer I: Other offers are addressing Physics applications in this band inc.

3. Complementary Code Keying 3.1 CCK Background

Complementary codes were originally conceived by M. J. E. Gulay for infrared multislit approximates. However, their properties make them good codes for radar and communications applications. The original description of these codes for these applications is in [1]. This publication defines a complementary series as a pair of equally long sequences composed of two types of elements which have the property that the number of pairs of like elements which have the property that the number of pairs of like elements which have the property that the number of pairs of like elements which have the property on the temporary to the number of pairs of the complementary pair, 1001010001 and 100000110.



Physics R. A pair of complementary codes. This figure Districtes their property dust the monder of pairs of the sciences with any given expectation to one series is equal to the number of pairs of width sciences with the scient reportation.

This property is more easily expressed in terms of the subscorrelation function which is discussed in the following section.

26 International IC - Taipel • Conference Proceedings

3.2 Autocorrelation Properties

Good code sets for communications applications require good sate and cross correlation properties. Good means that the cudes have a large correlation only at zero offset and small or now ottoware. Multipath will cause the received signal to have multiple echoes of the signal which will cause footh interchip and intersymbol interference. This is especially had if the have root outs of cross correlations.

3.2.1 Sinary Complementary Codes

The unique structure of binary complementary codes yields some incursal autocompletion perperties. However, in order to describe those properties, we must first establish some notation. Let the orde words be given by \$\frac{3}{3}, \frac{3}{3}, \frac{3}{3} \text{where N is the length of the code word, sad k indicates the code word. (In the case of a pair of code words, k = 1,2.) The aperiodic autocorrelation of the code words is given by

Complementary code words have the property that

Reference [1] gives the following rules for generating complementary pairs:

- a) letwohanging the series.
- b) Reversing the first series.
- c) Reversing the second series.
- d) Altering the first series.
- o) Altering the second series.
- Altering the elements of even order of each series.
 Altering means replacing each element with its complement.

(A -1 is replaced by a 1, and a 1 is replaced by a -1.)

Golay's publication [1] only discusses pairs of binary somplementary codes. Later, Teeng and Liu [2] extended the concept to "sair" of complementary sequences. A set of K codes is considered complementary if and only if it satisfies the following equation.

$$(I) \sum_{i=1}^{K} R^{*}(j) = \begin{cases} 0 & \text{for } j > 0, \\ KN^{*} & \text{for } j = 0. \end{cases}$$

As shown by Knotechmer and Gerlach [5], if a collection of sequences is written in matrix form so that the sequences form the rows of the matrix. Those sequences are pomplementary if the columns of that matrix are mutually orthogonal. (This is a sufficient but not recovery condition.)

3.3.2 Polyphase Complementary Codes

Thus far, we have only considered many complementary codes; however, polyphase codes can also be complementary [3], [4]. The polyphase codes described in the literature consist of complex elements with unit magnifude. Thus,

some

Those complementary polyphase codes must existly equation (1). Both references (3) and (4) discuss construction of these polyphase complementary codes.

3.3 Crosscorrelation Properties

Teeng and Liu [2] also describe crosscorrelation properties between sets of complementary codes. Let's denote one set of complementary codes with [2] and another set by [2]. Set

(x) is considered to be a mate of (x) if they satisfy the following conditions:

- 1) the two sequences are the same learth.
- 2) the set and not complementary sets, and

3.4 Applications of Complementary Codes

The original application of complementary codes was for infrance multidis spectrometry. However, their properties also make them useful in radar applications [8]-[10] and more recently for OFDM and discrete multions communications [11]-[12]. They have also been proposed for multiple access and M-ary communication. In these systems, they have been implemented in weys that exploit their complementary nature. There appears to be nothing in the literature that properse using complementary codes the way the BUL II utilizes them.

3.4.3 Complementary Code Keying

CCX can be described as a variation of M-ary Orthogonal Keying (MOX) using codes with complex symbol structures. CCX allows for multi-channel operation is the 2.40Hz 1534 band by virtue of using the entring 802.111 and 254thps direct sequence agreed spectrum (DSSS) channelination scheme. The spreading employs the same chipping rate and spectrum shape as the 802.11 Barier code spread functions allowing for three noninterfering channels in the 2.4 to 2.483 GHz 1534 band. The scheme is also interroperable by virtue of using the same preamble and header for all transmission rates.

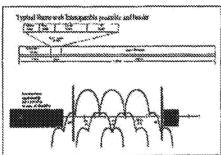
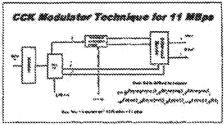


Figure 3: The speciable spectrum are handle 3 charmed

CCK is a form of M-ery code word modulation where one of set of M unique signal codewords is chosen for transmis-

The spread function for CCK is chosen from a set of M nearly orthogonal vectors by the data word. CCK uses one vector from a set of 64 complex (QPSK) vectors for the symbol and thereby modulates 6-bits (one-of-64) or each 8 other streaming code symbol. Two additional bits are sent by QPSK modulating the whole code symbol and this thus modulates 8-bits onto each symbol. The formula that defines the CCK codewords is shown in Fig. 6. In it, there are 4 phase terms which are

defined by date di-bits (pairs of data bits). One of the phase terms modulates all of the ships and thus is used for the QPSK metalism of the whole code vector. The others modulate respectively, every odd ship, every odd pair of chips, and every odd quad of chips.



Physics 6: The exceeding function for CCR is very aimple

Walsh functions were used for the M-ary Bi-Orthogonal Keying (MBOK) medulation first proposed by intervil. They are the most well known orthogonal BPSK verter set and available in 8 chip (powers of 2) vectors. To transmit enough bits per symbol, the MBOK modulation was used independently on the I and O channels of the waveform effectively doubling the data rate. The IRRE chosen waveform, OCK, uses a complex set of Weish/Hadsmard functions known as Complementary Codes. Walsh/Hadamard code properties are similar to those of Walsh functions but they are complex, that is, more than two phase. With complex code symbols, you cannot transmit simultimenus independent code symbols on the same carrier as with MBOK. However, since the set of complementary codes is more extensive, we have a larger set of good codes to pick from end can still get the same number of his transmitted per symbol. Additionally, the multipath performance of CCK is as succeedingtial lies energy to shall not used AORM and restood will be emploined

For MSON, there are 8 BPSK chips that have a maximum vector space of 256 code words of which you can find sets of 8 that are ministly orthogonal. Two independent BPSK vector acts are selected for the orthogonal I and Q carrier channels which can modulot 3-bits on each. Two additional bits are used to BPSK modulate each of the aprending code vectors. For CCK, on the other hand, there are 65536 possible code words, and each of 64 that are marriy orthogonal. It takes 16 bits to define each code words, and each code words in 8 bits to define each code word of an 8 bits complex code. To get a lower (1.5 Mings) data rate, a subset of 4 of the 64 words that have superior coding distance is used.

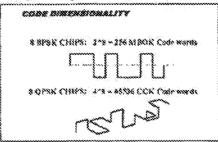


Figure 7: The properties of MBOK and CCX are primarily different in that one is BFSK and the other GFSK.

International IC - Taipel + Conference Proceedings 27

One of the advantages of CCK over MBOK is that it suffers less from multipach distortion in the forms of cross coupling of I and Q cleaned information. The information in CCK is exceeded directly costs complex chips which cannot be access-couple corrupted by multipath since such channel finger has an Ardistortion. A single channel path gain-scales and phase-rotates the signal. A gain scale and phase rotation of a complex chip still amintains I/Q orthogonality (does not turn it into another code word). This superior vaccoding technique avoids the MBOK, corruption resulting from exceeding half the information on the I-channel and the other half on the Q-channel, which easily cross-couple corrupts with the multipath's Ar' please retaining. That is, the mutated multipath echa causes I/Q cross coupling.

4. Codeward Rules for RAKE Receivers 4.5 Trensmit Signal Structure

For a RAXE receiver to work well it is necessary to have a proper transmit signal structure. The transmit symbols need a DSSS structure where the transmitted bandwidth is larger than the information bandwidth. Codewords are formed from N chips. The terms codeword is used here since use of the term symbol may cause conduction between chips and codeword. The chips are sent with a simple signaling element like QPSK. The codewords chips may be fixed as in a signature sequence or pseudo-random. Some of the information is imposed through a place modulation of the codeword. For two bits of information per codeword, the whole codeword could be related in a quadri-phase fushion: 0, 90, 180 or 270 degrees.

To carry higher data payloads per codeward, the podeword's N chips are selected from a codeword set. Extra information bits select the particular codeword out of the set. An example of this is where Waish (Hadamand) codes are used for the ordeword set. For example, with a 16 chip codeword, 16-ary Waish codewords could be used. An extra two bits of information can specify the rotational phase of the codeword. 0, 90, 180 or 270 degrees.

For the 2.4 GHz ISM band, IEEE 802.11 uses a codeword set which contains 64 complex codewords and quadriphase modulation. This establishes 8 information bits per bautunitand codeword. The 8 chips are QPSK. The optimum receiver correlates the received signal with the codeword set.

A.z RAKE-Flager Combining

The RAKE receiver works well because it coherently combines the multiple received signals paths (multipath) into a single compassite plus achoes. The schoes are eliminated during codeword correlation if the codewords are closest properly, ideally, the podewords have (1) impulsive autocorrelation functions, (2) zero cross-correlation functions, (3) are long relative to the multipath spread, and (4) are chosen to have squal access.



Pigure 8: The KIEE receiver consists of a channel matched filter and code-word consistsor. The decision selects the largest correlation.

5. CCK for IEEE Bo2.18 5.1 Description of CCK

The CCK codes that are used by IBER 892.1) are defined in a paper by Richard van New [12]. In this paper, the codes are formed by first making a formed which is one complementary pay from which all other complementary sequences can be derived. The inertal is formed using Collay's rule for length expansion. As shown in [13], if we start with the length 4 sequence A.B., where A. [13] and B. "[1-1], a reconsideration for expansion is: A. "A.B., and B. "A.B., (B""-B). Thus the length 8 sequence is [111-111-1].

Using these codes, the next step is to find log2 N orthogonal subsets (where N is the length of the code) for this code. These subsets are formed from the even ordered single elements, pairs and quads. According to [4], each subset can be given a different phase without disturbing the complementary code characteristics. The following equation represents this set of codes besed on the lastnet gives above for N=4. Each phase variable is four-valued.

C-(# (notes projekter projekter projekter properties).

Resed on this energies, the minimum distance between 2 different complementary codes is N/2 symbols. Therefore, it is possible to correct N/4-1 symbol errors. If M phases are possible, this yields a minimum floriidean distance of

$$d_{\text{evo}} = \sqrt{\frac{N}{2} \left(-\exp(/\frac{3\pi}{M})\right)}$$

5.2 Fast Transform Structure

The four phase variables each take on values of [a₀v2., 3g/2], and there are 256 possible 8 chip codes. These codes have an inherent "Walsh" type structure that allow a simple betterfly implementation of the decoder. Although it is possible to squeeze a few more complementary codes out of his 8 chip set, the rest of the codes cannot be decoded with the modified fast Walsh transform. Figure 9 shows the basis first Walsh block which brings in 8 chips of soft decision data above here by 20, 1, . . . x 7, and produces 16 possible correlations for given values of 1, and 1, . .

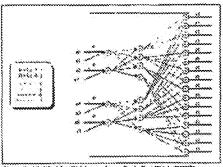


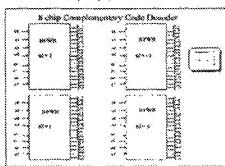
Figure 5: Modified for Which transform: Basic Foot Walth (STWB).

To create the correlator for the whole vector set, the structure shows below in Figure 10 creates all 236 possible correlator outputs. The BFWB's are shown in detail in Figure 9. There

28 International X - Taipet + Conference Proceedings

Rembrandt Wireless

are 28 betterflies needed for a length 8 transform. Each butterfly requires 4 additions (the phase rotations are trivial for 4-FSK), so the build humber of operations is 112 complex additions. The direct calculation method with 64 expansive correlators requires 512 complex additions, so the fast transform architecture rections the complexity by almost a factor of 5.



Pigers 10: Medided Fast Weith Transform, combination logic.

5.3 implementation

The interest HPA3861A implements the legacy 802.11 I and 2 Mbps D888 modulations and the CCK waveforms at 11Mbps as adopted by the 802.11. This chip is part of the overall PRISM chip set as shown in fig 9. The processing of the waveform is carried out in the Baseband Processor (Fig 18). The Barker coded signate such as the preemble are correlated in two time invertent metched filter scendards. This allows maid acquision of the preemble and is also used for demodulation of the SPSK and QPSK modulated I and 2 Mbps signate. The signal is de-recased by a complex multiplier and then correlated with a Barker correlator or a Fast Walsh Transform block (FWT). This is followed by a biggest picker and DQPSK demodulator. Carrier tracking uses decision directed phase detection and a leading filter in the tracking icop.

More details of the PRISM II chip set that implements this technique will be given in another poper by Carl Andrea.

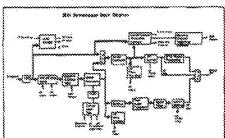



Figure 11: The receiver architecture includes a channel matched filter to become the RAFE principle.

5.3.s Other rates

CCK is inferently a quadrature MOK signal. For the full data near parameted, we QFSK modulate the starting phase of the symbols and see 64-ary symboling to get 11 Maps. To reduce the data rate for a more moust lower data rate, we can brim the sigpal set to one that has the greatest distance properties with a reduced number of vectors. For 1.5 Mbps, there are two options—first, from the 64-say set to 8-say and 6PSK mediclass the symbols or second, trim the set to 4-say and GPSK mediclass the symbols. Either scheme achieves 4 hits per symbol but simulations along this the latter is more robust in scalingsth. Experience and simulations also show that the plasse shift pertion of the waveform has better 8xN0 performance than the MCK portion. For 1 and 2 Mbps rates, we use the ISSH 802.11 defined DBPSK and DQPSK modes.

6. Lab results

Numerous isb studies and field trisis have been run. In general, the chips have performed well and met expectations. We have run SMR curves, delay spread curves, range experiments and a bost of other data gathering experiments. The basic data shows that, as expected, the CCK recorders has better Eb/NO performance than DPSK (figure 12). The evaluation units have passed the FCC CW jamming morphs rests in both BER and PIR modes.



Pigner 12: The characteristical and actioned EUPR corner for CCX shows or 1.3 db implementation inco. One can have that the theoretical performance of CCX is along 1 dB instant them can be actioned with DBPSC, related to the verification and of 1 dBps. This is the verification accords of 1 dBps. This is the verification according properties inharmed to Mary Crobings and Euphy inconference.

We experience ranges of about 100 ft for the 11 Mbps links at a TX power of 100 mW is an office environment. This performance is dependent on two main factors, multipart and signal loss. The office multipart confinement is typically 40 to 60 as delay spread, The attenuation seem by the signal is very demonstration on the office construction, the placement of walls, the beight of the extenses and, their pottern. The loss through most walls is ~6 dB, but the less through concrete walls is much higher.

The multipach capability of any waveform is difficult to accurately model. There exist many models of the behavior of signals is the indoor servicement. Some of the better indoor models were derived by FTC and are illustrated below. This selection shows how the models are configured with a selection of delay paths, delays, and attenuations. We must finest models with a 2 kM/h velocity somponent in the NoiseCommodels with a 2 kM/h velocity somponent in the NoiseCommodels with a 2 kM/h velocity somponent in the NoiseCommodels with a 2 kM/h velocity somponent accruites all phase angles of the multipath rays and provides a more realistic environment for the tests. Using the multipath simulator aliques us to do repeat multipath testing constraintly. There is a statistical astress to the testing with a velocity component, so all tests are not for at least 50,000 packets.

From this set of models, you can see that there is an infinite number of possible combinations for even a fixed number of my paths. The FFC models are used became, they are a

International IC - Taipei • Conference Proceedings 29

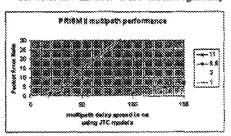
Rembrandt Wireless

00000 Pasisheeto); pt	5	Section desires
	÷	Academic forms of the
• 4	Ý:	
Krominos K		or core Riban b
Section Sectio	•	to the terms of the
	**	
	Sv.	
		Commitmentibosonici

standard and can be easily modeled in hardware. For the purposes of selecting the waveform to use for the IRRE 802.11%, another model known as the Naffall model was used. This model is a mathematical model with distributed delays and an expomental delay versus amountaine fall off that is easier to use with computer simulations. It, however is difficult to simulate in hardware for real time environment testing.

The performance of our PRISM II hardware write reference to these multipath models is given below. This level of performance has also been achieved with a totally different implementation by another vendor working independently. It represents what can be achieved with a RAKE receiver and standard reactive techniques. We expect that significant improvements will be subleved with decision feedback equalization.

The curves show that the lower data rates have significantly



bester multipath performance as would be expected. This is doe
to the 1/8 expectifity of each data rate. With a higher the 1/8
expecitity the signal will tolerate more interference, so the level
of a multipath ray needs to be higher before it will settiously impact the signal performance. The point at which you would switch
ever to a lower data rate is about 30% packet error rate, so the 11
follows rate can be used to up to 90 to delay agreed.

7. Acknowledgement

The authors with to make a special acknowledgement of Lucent Technologies for teaming with interest to device CCK for the IEEE 802.11 standard.

S. Reimmoncus

- [1] Golay, Marcel J. E.; "Complementary Series", IRB Transactions on Information Theory, April 1961, pp. 82-87.
- [2] Teng, C.-C. and Liu, C. L. "Complementary Sets of Sequences", IEEE Transactions on Information Theory, September 1972, pp. 644-652.
- [3] Siraswany, R., "Multiplase Complementary Codes", IEEE Transactions on Information Theory, September 1978, pp. 546-552.
- 30 International IC Telpel + Conference Proceedings

- [4] Frank, Robert L., "Polyphase Complementary Codes", IEEE Transactions on Information Theory, November 1980, pp. 641-647.
- [5] Kretachmer, F. and Gerlach, K., "Radar Waveforms Derived from Orthogonal Matrices", NRL Report 9080, Feb. 1989.
- [6] Geriach, K. and Kretechmer, G., "General Forms and Properties of Zero Crosscomelation Radar Waveforms", IEEE Transactions on Aurospace and Electronic Systems, January 1992, pp. 98-103.
- [7] Siveswerry, R., "Digital and Analog Subcomplementary Sequences for Pulse Compression", IEEE Transactions on Acrospace and Electronic Systems, March 1978, pp 343– 359.
- [8] Kreischmer, F. F. Jr., and Lewis, B. L., "Dappler Properties of Polyphase Coded Pulse Compression Wereforms", IEEE Transactions on Aemopace and Electronic Symma, July 1983, pp. 521-531.
- [9] Weathers, G., and Holliday, B. M., "Group-Complementary Array Coding for Radas Conter and Rejection", IEEE Transactions on Aerospace and Electronic Systems, May 1983, pp. 369-379.
- [18] Ojha, A. and Kach, D., "Performance Analysis of Complementary Coded Rader Signals in an AWON Sortmanness", IEEE Proceedings of Southeastron; April 8-10, 1991, pp. 842-846.
- [11] Presed, K. V. and Damell, M., "Date Transmission Using Complementary Sequence Sets", IEE Fifth International Conference on HF Radio Systems and Techniques, July 22-25, pp. 122-236.
- [12] Popovic, B., "Synthesis of Power Rifficient Multison: Signals with Plat Amplitude Spectrum", IRBN Transactions on Communications, July 1991, pp. 1031-1033.
- on Communications, July 1991, pp. 1031-1033.

 [13] van Nee, Richard, "OFDM Codes for Peak-to-Average
 Fower Reduction and Strot Cornection", IEEE Global Telenommunications Conference, Nov 18-22, 1996, pp. 748744.
- [14] Teilembors, C., Gue, Y.J. and Barron, S.K., "Channel Estimation Using Aperiodic Binary Sequences", IEEE Communications Letters, May 1998, pp. 140-142.
- [15] TEEE Std 802.11-1997
- [16] M. Weterer, et. al., 'Innexité count TOD Compromise CCK (11 Mbps) Proposal,' doc.:IEEE PS02.11-98/246, July 1998.

Authors' contact details

Carl Andren

N/8 62A-028

P.O. Box 883

Melbourne, FL. 32902-0883 USA

Phone: 1 407 724 7535

Fax: 1 407 724 7886

E-mail: candono@internit.com

Mark Wedster

M/S 62A-028 P.O. Box 883

r.o. 202 883 Melbourne, PL, 32902-0883 USA

Karres Halford

M/S 62A-028

P.C. Box 883

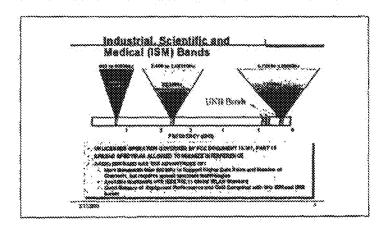
Melbourne, FL. 32902-0883 USA

Rembrandt Wireless

Presentation Materials

Introduction

- The 1 and 2 Mbps IEEE 802.11 Direct Sequence Spread Specieum standard was developed for Windows Local Area Notworks in the 2.4 GHz band.
- Interell (formerly Harris Serviconductor) Joined forces with Lucent Technologies is propose a high speed wivefrom called CCK for 11 Maps VRAN applications
- CCM was selected to an enopte other conditioning as the reporter?
 for the high was IESE SSC, 1 to excertise to the 2 x GHz band
- CCK Provides 11 Mayor service to the same bandwidth or 1 Mayor
- The high rate warrathisms are interoperable with loss rate
- Creptate and production PCMCIA cards are currently available for 11 Maps operation and are repidly being evolved to greater sonamoltaq to alavai



Modulation Options

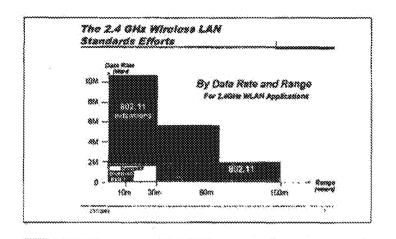
- e in 1968, the IEEE SCC.11 standards committee considered several proposals for increasing the data
 - U-ary Bi-cell agence Keylog with 8 to Waleh fundame Interest
 - Shorry attagement Kerping with 18 bit Watsh Functions Michilan
 Standar Chade Provinces Absoluteiran (MCPA) Louisett
 Tractional lights

 - de percetas entregenes decesas algunta (CCCAR) Catriera Bringo Teornadorios
 - · Content Production Citizen S.S. On a CPDVII- HDD Grapans Paging Strony Conversioner Coding - Alertin
- Alter much delayer, CCX was developed between Literati and intend to combine the test properties of all the functions presented.

100 Sec.

International IC - Taipel • Conference Proceedings 31

Rembrandt Wireless



Codo Sat Proporties

- Good aproviding code sets for communications applications require good auto and cross correlation properties. Good means that the codes have a large correlation only at zero others and small or zero otherwise. Multipath will cause the received signal to have multiple sentess of the signal which will cause both intercritic and intercritical the intercritical. This is associatly bad if the code symbols have poor auto or cross correlation.
- CCK codes have these good code properties and form the basis of the new high rate DSSS standard for WLAHs

13.7544

The CCK Waveform

like pairs

Continue

 A pair of complementary codes. This figure illustratus their property itself the number of pairs of like demonsts with any given separation in one series is equal to the number of pairs of unlike plements with the same separation.

32 International IC - Talpel + Conference Proceedings

Complementary Codes

The coole mods are given by:

The aperiodic correctedation of binary anaplamentary acids transle is given by:

$$H^{k}(j) = \sum_{i=1}^{k} s_{i}^{k} \cdot s_{i}^{k}$$

A set of K pade is considered complementary if and only if

$$\sum_{i=1}^{n} N^{i}(j) = \begin{cases} 0 & \text{for } j \neq 0, \\ \text{KV for } j = 0. \end{cases}$$

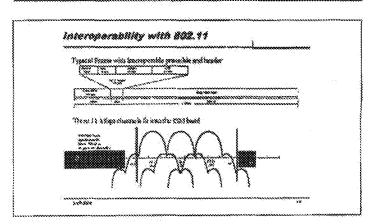
20000

Polyphase Complementary Codes

Ye come higher data perfeculs per emberoned, the conference's 8 chips are solveded from a continued set. The form the CCK conference on, from phase terms are defined by pairs of input line. These phases pendelate related ships in order sents. The CCK code set is defined by the expension before codeses:

C + the contravents

the plane terms derived from his pairs



International IC - Telpel + Conference Proceedings 33

Rembrandt Wireless

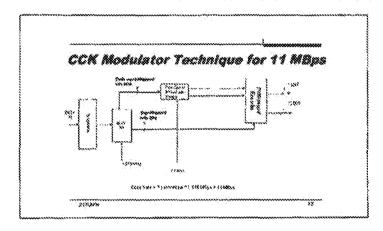
Ex. 2012

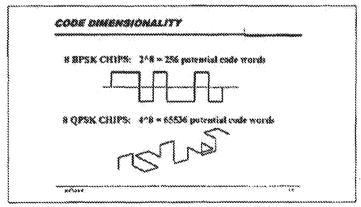
Apple Inc. v. Rembrandt Wireless Technologies, LP, IPR2020-00033 IPR2020-00036 Page 00029 Page 29

CCN Advantages

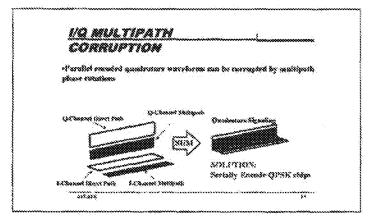
- DCK modulation code words possess an underlying structure which can be expresed by a symbol-decision-based equalizer.
 This allows the opuration is operate at low SNR conditions, you avoid an easociated increase in complexity.
- CCK has structure that allows the use of a Faul Whitsh Transform for the correlator in the demodulator.
- A channel melched filter can be used as the RAKE processing, providing SKR archancement.
- The RAKE bost-and minimizes the read for heavy precursor equalization.
- The equalizar processing is dominated by simple addisadtract operations in feedback multipath-tall cancering.

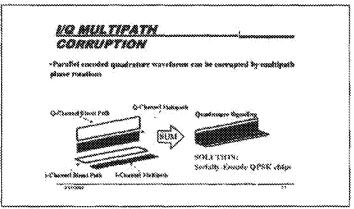
273474





34 International IC - Talpel - Conference Proceedings



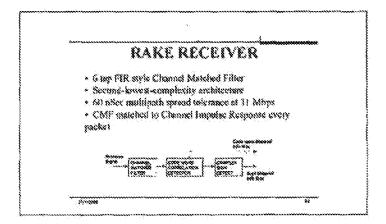


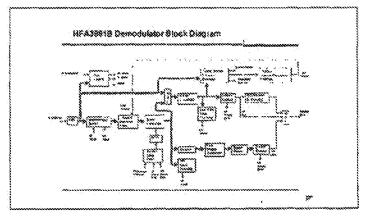


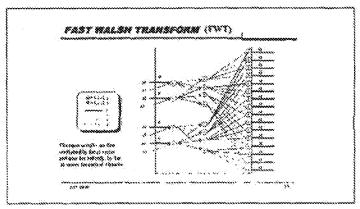
- They are orthogonal (plays into maximizing separation distance). Large distance gives good error-rate performance.
- · A cover code does not destroy orthogonality.
- The autocorrelation properties tend to hold across all the code set for a given cover code.
- Since the euroconnelation legs (other than leg zero) sum to zero across the code set, the distance is good (large).

21,700

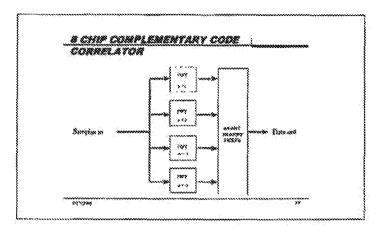
International IC - Taipal • Conference Proceedings 35

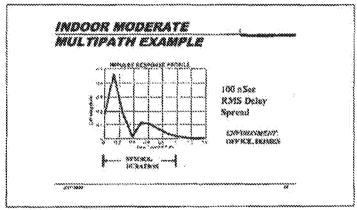


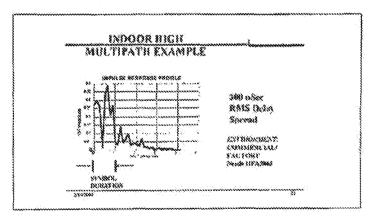




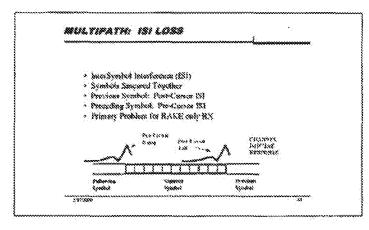
36 International IC - Talpel - Conference Proceedings

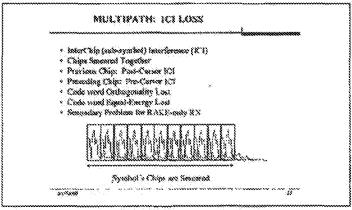







International IC - Taipai • Conference Proceedings 37



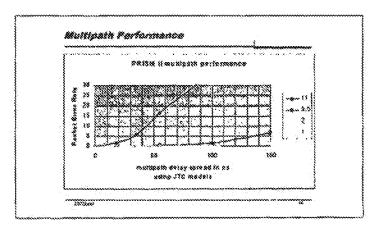




38 International IC - Taipei - Conference Proceedings

Multipath models	\$
organ bandsteati d	Social diffice A
NISC Spines Spines > 18 ms	\$85 \$405 \$8500 + \$5.40
Place (2000) (52100) Place (80)	(10) (246) (146) (146)
friends and the same from the	former the control of
ં કાં કહે જેવી	ાં એ એક
38, 388, 388,8	(2

araban arabandan p	gelyet dayes a
BOL BARY CANAN'S IN ME	Phil Busy Spring + 185 to
1.00 to	to the light of the party (40)
January 1999	
January 1997	many formist framish
	former and the second
	Survey Michigan Survey
	e ÷



International IC - Yaipel + Conference Proceedings 39





Direct Sequence Spread Spectrum Baseband Processor

October 1996

Features

- Complete OSSS Baseband Processor
- . Processing Gainup to 12d8
- . Single Supply Operation (SSMHx Mex) . . 2.7V to 5.6V
- Single Supply Operation (44MHz Max) . . 3.3V to 5.0Y
- Modulation Mathod......DBPSK or DGPSK
- · Supports Full or Half Duplex Operations
- On-Chip A/D Comerters for I'O Date (3-Bit, 44 MSPS) and RSSi (6-Bit, 2 MSPS)

Applications

- Systems Targeting IEEE802.11 Standard
- . OSSS PCMCIA Wireless Transceiver
- Spread Spectrum WLAN RF Modema
- TDMA Pecket Protocol Regios
- · Pari 15 Compliant Radio Links
- Portable Sar Code Scanners/POS Terminal
- Portable PDAMotebook Computer
- Wireless Digital Audio
- · Wirsless Digital Video
- · PCN/Wireless PBX

Description

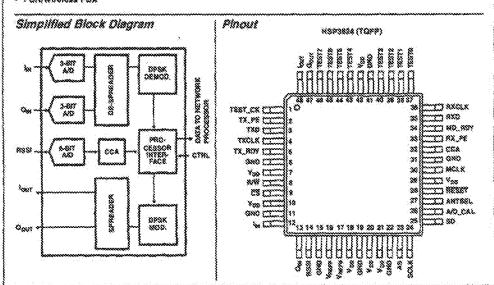
The Harris HSP3824 Direct Sequence (CSSS) baseband processor is part of the PRISM™ 2.4GHz radio chipset, and contains

all the functions necessary for a full or half duplex packet baseband transceiver.

The HSP3824 has on-board ADC's for analog I and G inputs, for which the HFA3724 IF CMCDEM is recommended. Differential phase shift loying modulation schemes OBPSK and DQP3K, with optional data scrambing capability, are combined with a programmable PN sequence of up to 16 bits. Built-in fastibility allows the HSP3824 to be configured through a general purpose control bus, for a wide range of applications. A Receive Signal Swength Indicator (RSSI) monitoring function with on-board 8-bit 2 MSPS ADC provides Clear Channel Assessment (CCA) to swild data collisions and optimize network throughput. The HSP3824 is housed in a thin plastic quad ties package (TGFP) suitable for POMCIA board applications.

Ordering Information

PART NO.	Temp. Range (°C)	PKG, TYPE	PKGL NO.
MSP3884VI	~40 to 85	48 Lessi TOFP	Q48.7x7



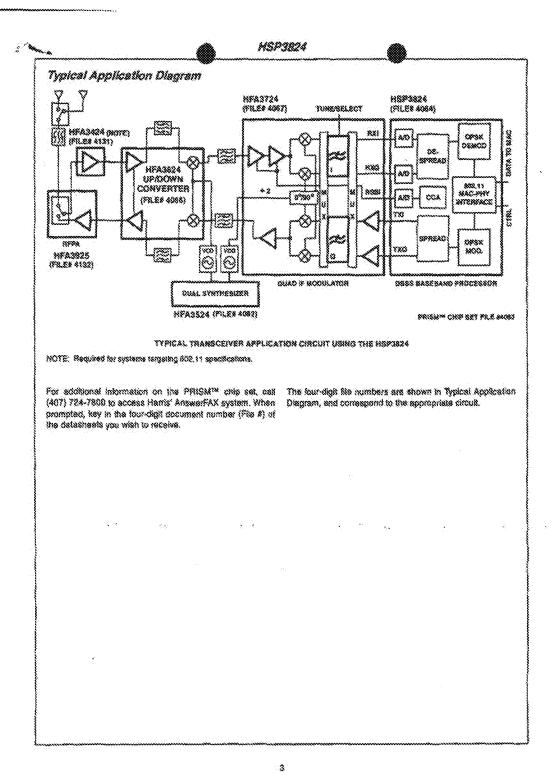
CALTION: These devices are sensitive to electropastic darkerps. Users alread below proper IC Hardling Procedures.
Cappings © Hords Corporation 1996
PRISSIP and the PRISSIP logic are Trademarks of Hards Corporation.

File Humber 4064.4

Rembrandt Wireless

HSP3824

List of Contents	
Typical Application Diagram.	
Pin Description	
External Interfaces	
Control Fort	
TX Port sorra in a compression of the sorrange of the compression of t	
Experiences, secretarias es es en escapa en	
10 ADD (marticle, 22.1.1.1.1.1.1.2.2.2.2.2.2.2.2.2.2.2.2.	
ADC Calibration Circuit and Registers	
RSSI ADC Interface	
Total Participant of the Commission of the Commi	
Definitions	
External AGC Control	
Power Down Modes	
Reset	
Transmitter Description	
Header/Packet Description	
PN Generator Description	
Scrembler and Data Encoder Description	
Michigan Description	
Clear Channel Assessment (CCA) and Energy Detect (ED) Description	
Receiver Description	
Acquisition Description	
Two America Acquistion	
Che Antenne Acquisition	
Acquisition Signal Quality Parameters	
Procedure to Set Acq. Signal Quality Parameters (Example)	
PN Correlator Description	
Data Demodulation and Tracking Description	
Procedure to Set Signal Quality Registers	
Data Decoder and Descrambler Description	
Demodulator Parformance,	
Overall Eb/NO Versus BER Performance	
Clock Offset Tracking Parlormance	
Carrier Offset Frequency Portomence24	
VO Amplitude impalança24	
A Default Register Configuration,	
Control Registers.	
HSF3024 33HHz	
H58384	
HSP2824 44MHz38	
Take Charles the second of the	
Warding,	
Thin Plastic Quad Flatpack Packages (TQFP)	



HSP3824

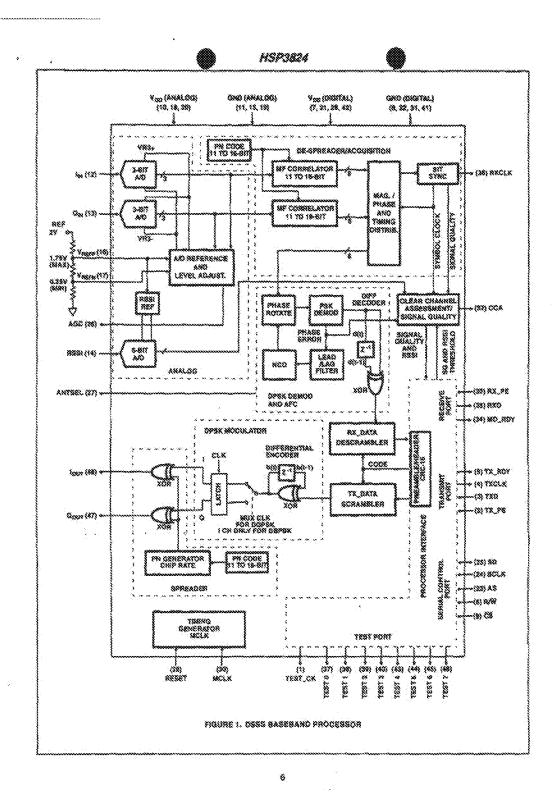
NAME	2684	746£ 30	DESCRIPTION
V _{OO} (Analog)	10, 18, 20	P0%81	DC power supply 2.7V - 8.6V
Voo (Olgitel)	7, 21, 29, 42	POWAY	DC power supply 2.7V - 5.5V
GND (Anakog)	11, 15, 19	Ground	EC power explor 2.74 - 5.89, grand.
GND (Dignel)	6, 22, 31, 41	Groons	DC power supply 2.7V - 5.6V, ground.
VHERN	17	······	*Negative" valage releasing for ADC's (I and Q) (Relative to V _{BERD})
ABSER	16		"Positive" vollage reference for AOC's (I, O and RSSI)
j84	12		Analog input to the Internal 2-bit AID of the Inspirace received data.
Q _N	13	1	Analog riped to the Internal 3-bit A/O of the Quadrature received data.
RSSI	7.4	}	Receive Signal Seength Indicator Analog Input
AO_CAL	28	8	This signal is used internsity as part of the I and D ADC calibration circuit. When the ADC satisfaction circuit is active, the voltage references of the ADCs are adjusted in minimal title outputs of the ADCs in their continum range. A loop: I on this physiciation into one or both of the ADC outputs are at their full scale value. This signal can be integrated extermaty as a control voltage for an external AGC.
7X_9E	2		When active, the transmitter is configured to be operational, otherwise the transmitter is in standing mode. TX_PE is an input from the actional Media Access Controls (MAC) or restrict processor to the HSPS833. The rising edge of TX_PE will stan the internal transmit state machine and the fating edge will inhibit the state machine TX_PE employee the transmit date.
TXD	3	*	TXC is an imput used to improfer series Date or Proemble/Header Information bits in: The MAC or network processor to the HSP3824. The date is received serially with th LSG first. The date is clocked in the HSP3824 at the taking edge of TXCLK.
TXCLK	4	ø	TXCLIS is a clock output used to receive the date on the TRO from the MAC or networp processor to the HSP3624, synctronousely. Teacement date on the TXC taxe is obcided into the HSP3624 on the falling udge. The clocking adge is also programmed to to an efficie phase of the clock. The ratio of the clock will be depending upon the modulation type and state rate that is programmed in the signation fall of the freedom.
TX_REY	*	3	When the HSP3324 is configured to generate the presentire and freader informable intermedy, TX_PDY is an output to the external network processor indicating the Freemble and Mescler information has been generated and that the HSP3824 is near to receive the data packet from the national processor over the TXI sensitible. TTX_PDY returns to the hougher state when the TX_PE goes hourse indicating the end of the data packets. TX_RDY is an active high signed. The signed is meaningly only when the HSP3834 generates its own presentate.
COLA	****	٥	Clear Channel Assessment (CCA) is an output used to signal that the chernold is clic transmit. The CCA signalities is user programmable and makes its decision so function of RSSI. Energy detect (ED), Camier Sense (CRS) and the CCA watch do time. The CCA signalities and its programmable leasures are described in the deleties. Logic C Channel is clear to transmit. Logic C > Channel is NOT clear to transmit (buty). NOTE: This polarity is programmable and can be inverted.
яхо	35	9	PIKE is an output to the external network processor transferring demodulated Heads information and data in a social format. The data is sent seriolly with the LSS first. The data retrains objected with MEL, POY.
HXCZX	38	ø	RXCLX is the clock output of clock. This stock is used to benefit theatier information and data through the RXO serial bits to the network processor. This clock reflects this state in use RRCLX will be feeld to a logic "O" state during the ecoulation process RXCLX becomes active when the HSP3624 enters in the data mode. This occurs on a bit agric to declared and a valid algued quality estimate is made, when comparing the

HSP3824

Pin Description (Community)

NAME	PIN	TANE SO	DESCRIPTION
W0'804	. 54	Ç	MO_ROY is an output signal to the network processor, indicating a data packet is ready to be transferred to the processor. MO_ROY is an active high signal and it emiscipes the data standar over the ROC sortial bas. MO_ROY returns to its insorting state when there is no more processor data, when the programmable data length counter reaches as value or when this time, then been interrupted. MO_ROY remains insorting presentable synchronization.
RX_PE	33	1	When active, receiver a configured to be operational, otherwise receiver is in standby mode. This is an active high input signer.
ANTSEL	\$3	ä	The antenne seried alignal phanges plate as the receiver seriches from antenne to antenne to antenne contract the explaints process in the entenne obsersity mode.
SD	25	iO.	SO is a serial bi-directional data bus which is used to transfer address and data toffton the internal registers. The bit ordering of an 8-bit secret is MSS first. The first is bit during transfers indicate the register address immediately tolored by 8 more bits representing the data that needs to be written or read at that register.
SCLK	24		SCLK is the clock for the SD seniol bus. The date on SD is clocked at the rising edge SCLK is an input plock and it is asynchronous to the internal master clock (MCLK)Thr maximum rate of this clock is 1056/1z or the master clock frequency, whichever is longs.
AS	\$3	1	AS is an address smoot used to envelope the Address or the data on SCI. Logic 1 × envelopes the address bits, Logic C × envelopes the date bits.
8.83	\$	ì	ANY is an input to the HSP3824 used to change the direction of the SO bus when reading or milling data on the SO bus. ANY must be set up prior to the risking edge of SCLK. A high level indicates need white is low tend to a write.
Č\$	*		CS is a Chip select for the device to estivate the serial control port. The CS doesn' impact any of the other interface ports and signals, i.e. the TX or RX ports and interface alignals. This is an active low signal, When inactive SD, SCLK, AS and RX tecome "Con't cery" signals.
TEST 0-7	37, 38, 39, 45, 43, 44 45, 48	o o	This is a dars port that can be programmed to bring out internal algorithm or data to monitoring. This data encludes: Correlator phase and magnitude, NCO frequency offset settimate, and signal quality estimates, some of the discree signals sirelicity include: Carrier Sense (CRS), which becomes active when tritial PN acquisition has been declared. Energy Datect (ED) which becomes active when the integrated RSS value acceeds the programmatic treatment doubt BD and DRS are active high algorithm. These title are programmatily received by the manufacturer for testing. A further description of the test port to given at the appropriate section of this data wheat.
TEST_CK	1	O	This is the clock that is used in conjunction with the data that is being output from the lead loss (TEST 0-7).
NESEY	\$8		Messer reset for device. When eather TX and RX functions are disabled, it RESET is top low the MSP3824 goes into the power standay mode. RESET does not also an of the configuration register values not it preceds any of the registers into delautivature. Device requires programming upon power-up. RESET must be inactive during programming of the device.
88CL6	38	}	Measer Chock for device. The meximum frequency of this clock is 44MHz. This is used internally to generate all other internal necessary clocks and is divided by 1, 2, 4, or 8 for the transcaker clocks.
jan	68	0	TX Spread heavoard i digital output data. Data la output at the programmed chip rate
Cour	47	0	TX Spread baseband C digital output data. Data to output at the programmed chip title.

NOTE: Total of 46 pins; ALL pins are used.

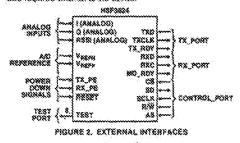


External Interfaces

There are three primary digital interface ports for the HSP3824 that are used for configuration and during normal operation of the device. These ports are:

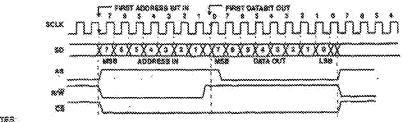
- . The TX Port, which is used to accept the data that needs to be transmitted from the network processor.
- The RX Part, which is used to output the received demodplated date to the network processor.
- The Control Port, which is used to configure, write end/or read the status of the internal HSP3824 registers.

In addition to these primary digital interfaces the device includes a byte wide parallel Teel Port which can be configured to dutout various internet storate endfor data (i.e. PN acquisition indicator, Comelator magnitude output etc.). The device can also be set into various power consumption modes by external control. The HSP9824 contains these Analog to Digital (A/D) convertists. The analog interfaces to the HSP3824 include, the In phase (I) and quadrature (Q) data component inputs, and the RF signal strength indicator input. A reference voltage divider is elso required external to the device



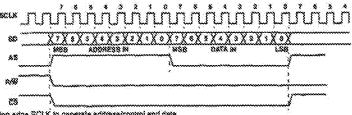
Control Port

The serial control part is used to serially write and read data to/ from the device. This sental port can operate up to a 10MHz rate or the maximum master clock rate of the device, MCLK (whichever is lower). MOLK must be running and RESET inactive during programming. This port is used to program and to read all internal registers. The first 8 bits always represent the address tollowed immediately by the B data bits for that register. The two LSSs of address are don't care. The serial transfers are accomplished through the serial data pin (SD). SD is a bidrectional serial data bus. An Address Strobe (AS), Chip Select (CS), and Read/Write (R/W) are also required as handshake signals for this port. The clock used in conjunction with the address and date on SO is SCLK. This clock is provided by the external source and it is an input to the HSP3824. The siming relationships of these signals are flustreted on Figure 3 and 4. AS is active high during the clocking of the address bits. RW is high when data is to be read, and low when it is to be written. CS must be active (low) during the entire data transfer cycle. CS selects the device. The sadel control port operates psynchronously from the TX and RX ports and it can accomplish data transfers independent of the activity at the other digital or enalog ports. CS does not affect the TX or RX operation of the device; impacting only the operation of the Control port. The HSP3824 has \$7 internal registers that can be configured through the control port. These registers are listed in the Configuration and Controi internal Register table. Table 1 (ats the configuration register number, a brief name describing the register, and the HEX address to access each of the registers. The type indicates whether the conceponding register is Read only (R) or Read/Write (PAW). Some registers are two bytes wide as indicated on the table (high and low bytes).



NOTES:

- 1. Using failing edge SCLX to generate address/control and replure med data
- 3. The DS is a synchronous interface in retarence to SCLA. There is at least one clock required before CS transitions to its active state. PIGURE 3. CONTROL PORT READ TIMING



NOTE: Using falling edge SCLK to generate address/control and date

PIGURE A. CONTROL PORT WRITE TRUNG



CONFIGURATION REGISTER	NAME	TYPE	Register Adoress Hex
CRG	Modern Contig. Register A	8/8	Ø
CB1	Modern Config. Register 8	8/44	\$4
CRZ	Modern Cortilig: Register C	834	08
C83	Modern Contig. Register D	RW	9C
CN4	Internal Test Register A	8/48	10
CRS	Internal Test Register B	934	14
CRE	Instituti Test Register C	R	18
C87	Modern Status Register A		10
CRE	Modern Status Register B	8	20
CRS	VO Definition Register	8/14	24
CHIO	RSSI Value Register	Ą	38
CRIT	ADC_CAL_POS Regimer	RW	20
CR1Z	ADC_CAL_MEG Register	8/60	30
CR19	TK_Spread Sequence (High)	888	34
CR14	TX_Spread Sequence (Low)	\$6.98	38
CRIS	Scremble_Seed	RW	30
CR18	Screntke_Tap (RX and TX)	8.90	40
CR17	CCA_Timer_TH	894	- 44
C818	CCA_Cycle_TH	RW	48
CRIS	RSSL_174	8/84	4C
CHEC	RX_Spread Sequence (High)	8/49	50
CHSI	RX_Spreed Sequence (Low)	RW	54
CHSS	RX_SO1_ACO (High) Threshold	70%	3,8
CR23	HX-SO1_ACQ (Low) Threshold	N/W	50
CR24	RX-801_ACG (High) Read	8	80
C1/68	RX-SG1_ACG (Low) Resd	8	84
C#58	RX-SG1_ Date (High) Threehold	8/W	\$8
CR27	PX-SQ1-SQ1_Date (Low) Threshold	8/8	80
CASS	RX-SO1_Cate (High) Reed	Ř	70
CHES	RX-SO1_Desp (Low) Resd	3	74
CH30	RX-902_ACG (High) Threshold	Pk/997	78
CRS1	AX-SQ2-ACQ (Low) Threshold	R/W	n
CR32	RX-SG2_ACG (High) Resd	33	30



Configuration Register	344A	TYPE	register Address hei
CR93	RX-SGS_ACQ (Low) Read	**************************************	
CR94	RX-SO2_Colla (High) Threshold	RW	.88
CR9s	RX-SGS_Data (Lore) Threathcad	8/8/8	\$C
CRSs	RX-SG2_Date (High) Resd	R	\$8
CR37	FX-SOZ_Gela (Low) Fised	8	84
CR38	RX_SQ_Read; Full Protocol	8	388
CR39	Reserved (must lage) C(In)	**	90
C840	Reserved (must load (Oh)	**	AQ
CR41	UW_Time Cur_Length	RAV	84
CR42	SXS_DEPSK Flete	8/8	A3
CR43	SIG_COPSK FAN	R/W	AC
CH44	AX_SER_FWU	8	633
CR46	RX_LEN Field (High)	8	34
CR46	AX_LEN Field (Low)	Ř	8.8
C847	SIX_CSC:s (High)	8	90
CR45 CR45 CR47 CR48	RX_CRC18 (Low)	8	CSI
CA48	Chin (Hilds)	RW	C4
CFSO	UW (Low)	R/W	C8
CRS1	TX_SER_F	RAN	ÇÇ
CASE	TX_LEN (High)	8/8	00
CR88	lx'ten (for)	R/W	04
C984	TX_CAC18 (HIGH)	8	08
C958	TX_CRC18 (LOW)	8	oc.
CR86	TX_PREM_LEN	8/8	60

TX Port

The transmit data son accepts the data that needs to be transmitted serially from an external data source. The data is modulated and transmitted as a soon as it is received from the external data source. The serial data is input to the HSP3824 through TXD using the taking edge of TXCLK to clock it in this HSP3824. TXCLK is an output from the HSP3824. A siming scenario of the transmit signal hand-shakes and sequence is shown on timing diagram Figures 5 and 6.


The external processor initiates the transmit sequence by asserting TX_PE. TX_PE envelopes the transmit deta packet on TXID. The HSP3824 responds by generating TXCLK to input the senal data on TXID. TXCLK will run until TX_PE goes back to its inactive state indicating the end of the data packet. There are two possible transmit accordance.

One scenario is when the HSP3824 internelly generates the preamble and header information. Curing this made the external source needs to provide any the data person of the packet. The liming diagram of this mode is is issuated on Figure 6. When the HSP3824 generates the preamble internally, assertion of TX_PE will initialize the generation of the preamble and header. TX_ROV, which is an output from the HSP3824, is used to indicate to the external processor that the preamble has been generated and the device is ready to receive the data packet to be transmitted from the external processor. The TX_ROV timing is programmable in case the external processor needs several clocks of advanced notice before actual data transmission is to been.

The second transmit scenario supported by the HSP3824 is when the preamble and header information are provided by the external data source. During this mode TX_RDY is not required as part of the TX handshake. The HSP8824 will immediately start transmitting the data excitable on TXD upon assention of TX_PE. The timing diagram of this TX scenario, where the preamble and header are generated external to the HSP3824, is illustrated on Figure 5.

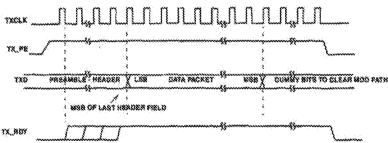
One other signal that can be used for cartain applications as part of the TX interface is the Clear Channel Assessment (CCA) signal which is an output from the HSP3824. The CCA is programmable and it is described with more detail the Transmitter section of this document. CCA provides the indication that the channel is clear of energy and the transmission will not be subject to collisions. CCA can be monitored by the external processor is assist in decising when to initiate transmissions. The CCA indication can bypassed or ignored by the external processor. The state of the CCA indication of the HSP3824. TX_PE alons will always initiate the transmit state independent of the state of CCA. Signals TX_RCY, TX_PE and TXCLM can be set individually, by programming Configuration Register (CR) S, as either active high or active low signals.

The transmit port is completely independent from the operason of the other interface ports including the RX port, therefore supporting a full duplex mode.



NOTE: President leader and Data is transmitted LSB fast TX_ROV is inactive Logic 0 when gamented externably TXD shown generated from young edge TXCLX.

FIGURE 8. TX PORT TIMES (EXTERNAL PREAMBLE)



NCTE: Preemblefreador and Date is issuantied LSB that TXD shown generated from rising edge TXCLX, TX_ACY generated from billing edge.
FIGURE 8. TX PORT TRANSC (RITERNAL PRESENTE)

RX Port

The timing diagram Figure 7 Sustrates the relationships between the various signals of the RX port. The receive data port serially outputs the demodulated data from RXO. The data is output as soon as it is demodulated by the HSP3824. PX_PE must be at its active state throughout the receive operation. When RX_PE is inactive the device's receive functions, including acquisition, will be in a stand by mode.

RXCLX is an output from the HSP3824 and is the clock for the sensi demodulated data on RXO, MO_RDY is an output from the HSP3624 and it envelopes the valid data on RXO. The HSP3824 can be also programmed to larger error detections during the CCITT - CRC 18 check of the header fields. If programmed to largon errors the device continues to output the demoduleted data in its entirety regardless of the CCITT - CRC 16 check result. This option is programmed through CR 2, bit 5.

Note that RXCLX becomes active after acquisition, well before valid data begins to appear on RXD and MD_RDY is asserted, MO_ROY returns to its inactive state under the folsocial conditions:

- The number of data symbols, as defined by the length field in the protocol, has been received and output through RXD in its entirety (normal condition)
- · PN tracking is lost during demodulation.
- RX_PE is deactivated by the external controller.

MO_ROY can be configured through CR 9, bit 6 to be active low, or active high. Energy Detect (ED) pin 45 (Test port), and Carrier Sense (CRS) pin 46 (Test port), are eveilable outputs from the HSP3624 and can be useful signals for an effective RX interface design. Use of these signals is optional, CRS and ED are further described within this document. The receive port is completely independent from the operation of the other interface ports including the TX port, supporting therefore a full duplex mode.

I/O ADC Interface

The PRISM besetand processor chip (HSP3824) includes two 3-bit Analog to Digital converters (ADCs) that sample the analog input from the IF down converter. The I/O ADC clock, MCLK, samples at twice the chip rate. The maximum sampling rate is 44MHz (power supply: 3.3V to 5.0V) or 33MHz (power supply 2.7V to 5.5V).

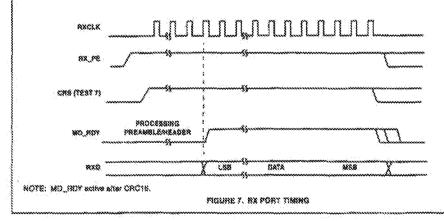
The interface specifications for the Land Q ADCs are listed on Yable 2 below.

TABLE 2, 1, 0, ADC SPECIFICATIONS

PARAMETER	88335	2,4%	84AX
Poli Scale Input Vollege (Vp.p)	0.35	0,50	1.0
Input Bandwicth (-0.5dB)	1	2054113	
Input Capacitance (pF)	·····	<u> </u>	·····
jubri pubaganca (DC)	SkO	·	
FS (Sampting Frequency)			4455513

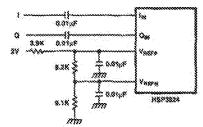
The voltages explied to pin 16.V_{REPP} and pin 17. V_{REPH} set the references for the internal I and Q ADC converters, in addition, Vegges is also used to set the RSSI ADC converter reference. For a nominal \$00mVp.p., the suggested VAERP voltage is 1.75V, and the suggested V_{REFN} is 0.93V. V_{REFN} should never be less than 0.25V. Since those ADCs are intended to sample AC voltages, their inputs are biased internally and they should be capacitively coupled.

The ACC section includes a compensation (calibration) circuit that automatically adjusts for temperature and component variations of the RF and IF strips. The variations in gain of limiters, AGC circuits, filters stc. can be compensated for up to ±4d8. Without the compensation circuit, the ADCs could see a loss of up to 1.5 bits of the 3 bits of quantization. The AOC calibration circuit adjusts the AOC reference voltages to maintain optimum quantization of the IF input over this variation range. It works on the principle of setting the reference to insure that the signal is at full scale (saturation) a certain percentage of the time, Note that this is not an AGC and it will compensate only for slow variations in signal levela (several seconda).



The procedure for satting the ADC references to accommodate various input signal vallage levels is to set the reference voltages so that the ADC calibration cloud its operating at half scale. This leaves the maximum amount of situatment room for circuit toterances.

Figure 6 illustrates the suggested intertace configuration for the ADCs and the reference circuits.



PIGURE 8. INTERFACES

ADC Calibration Circuit and Registers

The ADC compensation or calibration circuit is designed to optimize ADC performance for the I and O inputs by restribiting the full 3-bit resolution of the outputs. There are two registers (CR 11 AD_CAL_POS and CR 12 AD_CAL_NEG) that set the parameters for the internet I and O ADC calibration strough.

Soth I and O ADC outputs are moritored by the ADC celibration circuit and if either has a full scale value, a 24-bit accumulation is incremented as defined by parameter AD_CAL_POS, if neither has a full scale value, the accumutator is decremented as defined by parameter AD_CAL_REG.

A loop gain reduction is accomplished by using only the 5 MSBs out of the 24 bits to drive a O/A conventor that adjusts the AOCs reference. The compensation adjustment is updated at 2MHz rate for a 2 MBPS operation. The ADC cashination circuit is only intended to remove slow compenent vertations.

The ratio of the values from the two registers CR11 and CR12 set the probability that either the Lor O ADC conventer will be at the saturation. The probability is set by (AD_CAL_POS)/(AD_CAL_NEG).

This also sets the levels so that operation with either NOISE or DPSK is approximately the same. It is assumed that the RF and if sections of the receiver have enough gain to cause limiting on thermal noise. This will keep the levels at the ADC approximately same regardless of whether signal is present or not.

The ADC calibration voltage is automatically held during transmit in helf ducker operation.

The ADC palibration circuit operation can be defined through CR 1, bits 1 and C. Table 3 flustratios the possible configurations.

TABLE 1. ADC CALIBRATION

CB	C# 3	ADC CALIBRATION CIRCUIT
883.0	887.3	HOTARUSPINOS
******************************	C. C.	Automatic real time adjustment of reference
		Reference set at mid scale.
3		Reference held at most recent value.
***************************************		Reference set at mid scale.

RSSI ADC Interface

The Receive Signal Strength Indication (RSSI) analog signal is input to a 6-bit ADC, indicating 64 discress levets of received signal strength. This ADC measures a DC violage, so its input must be DC coupled. Pin 16 (Vagpre) sets the reference for the RSSI ADC converse. Vagpre is common for the 1 and C and RSSI ADCs. The RSSI signal is used as an input to the programmable. Clear Channel Assessment significant of the HSPSIB24. The RSSI ADC cusput is stored in an 6-bit register (CR10) and it is updated at the symbol rate for access by the external processor to asset in network management.

The interface specifications for the RSSI ADC are listed on Table 4 below ($V_{\rm RSFP} \simeq 1.75 V$).

TABLE A. RSSI ADC SPECIFICATIONS

PARAMETER	WW	1,64	MAX
Full Scale Input Yollege	**************************************	***************************************	3.18
Input Banowidth (0,548)	184FE		```
Input Capacitance	***************************************	725	`
Input Impedance (CC)	186	,	

Test Port

The HSP3824 provides the capability to access a number of internal signals ans/or date through the Test port, pins TEST 0-7, in addition pin 1 (TEST_CR) is an output clock that can be used in conjunction with the data coming from the test part surputs. The test part is programmable through configuration register (CRS).

There are 9 test modes assigned to the PRISM test port listed in the Test Modes Table 5.

TABLES, TEST MODES

MODE.	DESCRIPTION	LEST_CTR	TEST (7:0)
	Normai Operation	TXCUX	CRS, ED, '000', Initial Datest, Passerved (1:0)
****	Correlator Test Mode	TXCLX	Mag (7:3)
***************************************	Frequency Test Mode	DCCK	Frog Ress (7:3)
3	Phase Test Mode	DOOK .	Phace (7:0)
	NCO Test Mode	DOLK	RCD Phase Accum Reg
\$	SQ Test Mode	LosdSCI	SOZ (15:8) Phase Variance
***************************************	SR Sync Test Mode 1	RXCUX	Bit Sync Actum (7:0)
	Bit Sync Test Mode 2	LoadSQ	SQ (14/7) Bit Sync Rel- Cate



300 0	DESCRIPTION	JEST_CLX	TEST (7:0)
	A/O Cal Test Mode	AO CAL_CX	CRS, ED, Tr. ACC# (#:0)
~~ <u>\$</u>	Reserved	}	
78 (640)	Reserved		
31	Reserved	***************************************	
12	Necestras	***************************************	<i>\$"""</i>
*3	Reserved	}	
14	Reserved		
15	Fieservec	<u> </u>	
*****			A0000000000000000000000000000000000000

Definitions

Normal - Device in the full protocol mode (Mode 3).

TXCLK - Transmit clock (PN rate).

initial Detect - Indicates that Signal Quality 1 and 2 (SQ1 and SQ2) exceed their programmed thresholds. Signal qualities are a function of phase error and correlator magnitude outsute.

ED - energy detect indicates that the RSSI value exceeds its programmed threshold.

CRS - indicates that a signal has been acquired (PN acquisition).

Mag - Magnatude output from the correlator.

DCLK - Data symbol clock.

FrqReg - Contents of the NCO frequency register.

Phase - phase of signal after carrier loop correction.

NCO PhaseAccrumReg - Contents of the NCO phase accumulation register.

LoadSQ - Strobe that samples and updates Signal Quality, SQ1 and SQ2 values.

SGI - Signal Quality measure #2. Signal phase variance shar removal of data, 8 MSBs of most recent 16-bit stored value.

BXCLK - Receive clock (RX sample clock). Rominally \$398Hz.

SitSyncAcous - Real lime monitor of the bit synchronization accumulator contents, mentiese only. SQ1 - Signal Quality measure #1. Contents of the bit sync accumulator 8 MSBs of most recent 16-bit stored value.

A/D_Cat_ob - Clock for applying A/O calibration corrections. ADCat - S-bit value that drives the D/A adjusting the A/O reference.

External AGC Control

The ADC cal culput (pin 26) is a binary signal that fluctuates between logic levels as the signals in the I and G channels are either at full scale or not. If the input level is too high, this output will have a higher duty cycle, and visa versa. Thus, this signal could be integrated with an R-C filter to develop an ASC control voltage. The ASC feedback should be designed to drive it to 50% duty cycle. In the case that an external AGC is in use then the ADC celibration circuit must not be programmed for automatic level adjustment.

Power Down Modes

The power consumption modes of the HSPS824 are controlled by the following control signals.

Receiver Power Eneble (RX_PE.pin 33), which disables the receiver when inactive.

Transmitter Power Enable (TX_PE, pin 2), which disables the transmitter when inective.

Reset (RESET, pin 28), which puts the receiver in a sleep mode when it is asserted at least 2 MCLKs after RX_PE is set at its insother state. The power down mode where, both RESET and RX_PE are used is the lowest possible power consumption mode for the receiver. Exiting this mode requires a maximum of 10µs before the device is back of its powertional mode.

The contents of the Configuration Registers is not effected by any of the power down modes. The external processor dose not have access and cannot modify any of the CRs during the power down modes. No reconfiguration is required when returning to operational modes.

Table 6 describes the power down modes available for the HSP3834 ($V_{\rm CC} = 3.5V$). The table values assume that all other inputs to the part (MCLK, SCLK, etc.) continue to run except as noted.

Table 6. Power down modes

BX_b&	TX_PE	reset	229843	4488932	OEVICE STATE
evissen)	Inactiva	Active	3.5mA	7mA	Such transmit and receive functions disabled. Device in steep mode. Control interface is still active. Register values are maintained. Device will return to its active state within 10µs.
prective	Inactive	Inacitys	37mA	šūma	Soft transmit and receive operations disabled. Device will become in its active stells within 1ga.
insolive	Activa	(nactiva	37mA	SOmA	Peceiver operations disabled. Receiver will return in its active state within type.
evitsk	lessative	inactive	42mA	82mA	Transmitter operations disabled. Transmitter will return to its active state within 2 MCLXs.
	E _{CC} Sitenaby	•	309	Ky.	At Inputs at V _{OC} or GND.

Resert

The RESET signal is used during the power down mode as described in the Power Down Mode section. The RESET dose not impact any of the internal configuration registers when asserted. Reset does not set the device in a detaut configuration, the HSP3824 must always be programmed on power up. The HSP3824 must be programmed with RESET inactive.

Transmitter Description

The HSP3824 transmitter is designed as a Direct Sequence Spread Spectrum DBPSK/DDPSK modulator. It can handle data reses of up to 4 MBPS (refer to AC and DC specifications). The major functional blocks of the transmitter include a network processor interface, DBPSK/DQPSK modulator, a data scrambler and a PN generator, as shown on Figure 9.

The transmitter has the capability to either generate its own synchronization preemble and header in accept the preemble and header information from an external source. In this first case, the transmitter knows when to make the OSPSK to DGPSK switchover, as required.

The preamble and header are always transmitted as DBPSK waveforms while the data packets can be configured to be either DBPSK at DQPSK. The preemble is used by the receiver to achieve initial PN synchronization while the header includes the necessary data fields of the communications protocol to establish the physical layer link. There is a choice of four potential preamble/header formats that the HSP3824 can generate internally. These formats are reterred to sa mode 0, 1, 2 and 3, Mode 0 uses the minimum number of available header fields white mode 3 is a full protocol mode utilizing all available header fields. The number of the synchronization preemble bits is programmable.

The transmitter accepts data from the external accuracy, scrambles it, differentially encodes it as either DBPSK or DCPSK, and mixes it with the BPSK PN apreading. The baseleand digital signals are than output to the external if modulator.

The transmitter includes a programmable PN generator that can provide 11, 13, 15 or 15 chip sequences. The transmitter also contains a programmable clock divider sircuit that allows for various data rates. The master clock (MCLK) can be a maximum at 44MHz.

The ship rates are programmed through CR3 for TX and CR2 for RX, in addition the data rate is a function of the sample clock rate (MCLX) and the number of PN bits per sumbs.

The following equations show the Symbol rate for both TX and RX as a function of MCLK, Chips per symbol and N.

N is a programmable parameter through configuration registers CR 2 and CR 3. The value of N is 2, 4, 8 or 16. N is used internally to divide the MCLK to generate other required clocks for proper operation of the device.

Symbol Rete - MCLK/(N x Chips per Symbol).

The bit rate Table 7 shows examples of the relationships expressed on the symbol rate equation.

The modulator is capable of switching rate automatically in the case where the preamble and header information are CEPSK modulated, and the data is DCPSK modulated.

The modulator is completely independent from the demodulator, slowing the PRISM baseband processor to be used in full duplex operation.

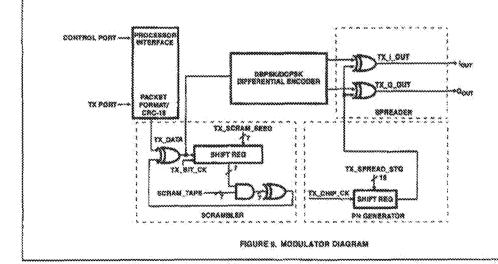




TABLE 7. BIT HATE TABLE EXAMPLES FOR MCLX + 44MHz

data Moduration	adc bample Cluck (MHC)	TX SETUP CA 3 BITS 4,3	ax set up Ca x bots 4, 3	Data rate for 11 cmps/bit (MBPS)	Data Rate FOR 13 CHIPS/SIT (MBPS)	Data Rate For 16 Chipsbit (MBPS)	Cata Rate For 18 Chipsæit (WSPS)
ÖÖRSK	44	80 (% ≈ 3)	80	*	3.385	2.933	2.75
DOPSK	22	(11 (N × 4)	ði.	\$	1,982	1.487	1.375
DOPSK	11	10 (84 × 8)	10	1	0.846	0.733	886.0
DOPSK	8.5	11 (54 × 16)	13	0.5	0.423	0.387	8.344
DBPSK	84	00 (N = 2)	00	2	1.892	1.487	1.378
DBPSK	22	\$1 (94 = 4)	g:	1	0.848	0.733	0.688
CSPSK	11	10 (8 * 8)	38	0.8	0.423	0.367	0.344
088SK	8.8	71 (N × 15)	11	0.25	0.212	5.183	9.171

Header/Packet Description

The HSP3824 is designed to handle continuous or packetized Direct Sequence Spread Spectrum (DSSS) deta transmissions. The HSP3824 can generate its own preamble and header information of it can sucept them from an external source.

When preamble and header are internally generated the device supports a synchronization preamate up to 256 symbols, and a header that can include up to five fields. The preamble size and all of the fields are programmable. When internally generated the preamable as 1's (before entering me scrambler). The actual transmitted pattern of the preamble will be randomized by the scrambler if the user chooses to utilize the data scrambling option.

When the pregmble is externally generated the user can choose any desirable bit pattern. Note though, that if the preemble bits will be processed by the extemblar which will alter the original pattern unless it is disabled.

The preamble is siways transmitted as a DSPSK waveform with a programmable langth of up to 256 symbols long. The HSP3824 requires at least 125 preamble symbols to acquire in a dust entenna configuration (ethersity), or a minimum of 78 preamble symbols to acquire under a single antenna configuration. The exact number of necessary preamble symbols should be determined by the system designer, taking

into consideration the noise and interference requirements in conjunction with the desired probability of detection vs probability of false alarm for signal acquisition.

The five available fields for the header are:

SFD Field (18 8/hs) - This fistd cames the ID to establish the link. This is a mandatory field for the HSP3824 to establish communications. The HSP3824 will not declare a vest date packet, even if it PN acquires, unless it detects the specific SFD. The SFD field is required for both internsi preemble-header generation and External preemble-header generation. The HSP3624 receives can be programmed to time out searching for the SFD. The timer starts counting the moment that initial PN synchronization has been established from the greantible.

Signal Fleid (8 88te) - This field indicates whether the data packet that follows the header is modulated as DBPSK or DQPSK, in mode 3 the HSP3834 expelser tacks at the signal field to determine whether it needs to switch from DBPSK demodulation into DQPSK demodulation at the end of the always DBPSK presentate and header fields.

Service Field (8 Site) - This field can be utilized as required

Length Field (16 Site) - This field indicates the number of data symbols contained in the data packet. The receiver can be programmed to wheck the length field in determining

READER	C# #1	8118						
COUNT	807.4	807.3						
N (Presmble) + 16 (Heeder) Bits	3	0	Freemble (SYNC) N Sits Up to 258	SFD 18 B#s		,	•	
N (Presmble) + 32 (Header) Bits	.	1	Presince (SYNC) N Bits Up to 256)	SFO 16 Bits	CAC18 18 BHs			
N (Preemble) + 48 (Header) Sits	ैं	Ö	Presencie (SYNC) N 8to Up to 256)	SF0 16 84s	Length Field 16 Ets	CAC18 16 888		
N (Presmble) + 84 (Header) Sits	.3	3	Preemble (SYNC) N Ska Up to 258)		Signel Field 5 89s	Service Pleid 8 Bits	Length Field 18 Bhs	CPC16 16 868
			- PREAMBLE	********	************	READER	*****	

when it needs to de-sesent the MO_ROY interface signal. MO_ROY envelopes the received data packet as it is being output to the external processor.

CCITT - CRC 18 Flets (18 8hs) - This field includes the 18bit CCITT - CRC 16 calculation of the five header fields. This value is compared with the CCITT - CRC 16 code calculated at the receiver. The HSF3828 receiver can be programmed to drop the link upon a CCITT - CRC 16 error or it can be programmed to ignore the error and to continue with data demodulation.

The CRC or cyclic Redundancy Check is a CCITT CRC-16 FCS (frame check sequence). If is the ones compliment of the remainater generated by the module 2 division of the protected bits by the polynominal:

The protected bits are processed in transmit order. All CRC calculations are made prior to date scrambling. A shift register with two tage is used for the calculation, it is preset to all ones and then the protected fields are shifted through the register. The output is then complimented and the residual shifted out MSB first.

When the HSP3824 generates the preamble and header internally it can be configured into one of four link prospect modes.

Mode 0 - in this mode the preamble is programmable up to 256 bits (all 19) and the SFO field is the only listd utilized for the header. This mode only supports DBPSK transmissions for the entire packet (preambletheader and data).

Mode 1 - in this mode the preamble is programmable up to 256 bits (sti 1's) and the SFD and COTT - CRC 16 liets are used for the header. The data that blows the header can be either DBPSK or DQPSK. The receiver and transmitter must be programmed to the proper medication type.

Mode 2 - In this mode the presmble is programmable up to 256 bits (all 1's) and the SFD, Langth Field, and CCTT - CRC 18 fields are used for this header. The data that bitious the reader can be either DSPSK or DCPSK. The receiver and transmitter must be programmed to the proper modulation type.

Mode 3 - In this mode the preamble is programmable up to 256 bits (all 19). The header in this mode is using all available listes, in mode 3 the signal field defines the modulation type of the data packet (DBPSK or DDPSK) so the receiver does not need to be preprogrammed to articipate one or the other. In this mode the define chacks the Signal field for the data packet modulation and it switches to DDPSK if it is defined as such in the signal field. Note that the preamble and header are always DBPSK the modulation definition applies only for the data packet. This mode is called the full protocol mode in this decument.

Figure 10 summerizes the four preemble/head or modes, in the case that the dende is configured to accept the preemble and header from an external sounce it still needs to be configured in one of the four modes (0.3). Even though the HSP3834 transmitter does not generate the preemble and header information the receiver needs to know the mode in use so it can proceed with the proper protocol and demodulation decisions.

The Inflowing Configuration Registers (CR)are used to program the presentationsader functions, more programming decisis about these registers can be found in the Control Registers section of this document:

CR 6 - Defines one of the four modes (tits 4, 3) for the TX. Defines whether the SFD timer is active (bit 2). Defines whether the receiver should stop demodulating after the number of symbols indicated in the Length field has been met.

CR 2 - Defines to the most-ser one of the four protocol modes (bits 1, 8), indicates whether any detected CCFTT - CRC 16 errors need to reset the receiver (return to acquisition) or to ignore them and continue with demodulation (bit 5). Specifies a 128-bit presentie or an 80-bit presentie (bit 2).

CR 3 - Defines internel or externel presmble generation (bit 2), indicates to the receiver the data packet modulation (bit 0), note that is made 3 the contents of this register are overwritten by the information in the received signal field at the header, CR 3 specifies the data modulation type used to the treatmenter (bit 1). Bit 1 defines the contents of the signaling field is the header to indicate either OBPSK or DOPSK modulation.

CR 41 - Defines the length of time that the demodulator searches for the SFD before returning to acquisition.

CR 42 - The contents of this register indicate that the transmitted data is DSPSK, if CR 4-bit 1 is set to indicate DSPSK modulation then the contents of this register are transmitted in the signal field of the hander.

CR 45 - The contents of this register indicates that the transmitted data is DQPSK, If CR 4-bit 1 is set to indicate DQPSK modulation then the contents of this register are transmitted in the signal field of the header.

CR 44, 45, 46, 47, 48 - Sigtus, read only, registers that indicate the aervice field, data length field and CCRTY - CRC 16 field values of the received freeder:

CR 49, 50 - Defines the transmit SFD field value of the header. The receiver will sively a search to detect this value before it declares a valid data packet.

CR \$1 - Defines the contents of the transmit service field.

CR 52, 93 - Defines the value of the transmit data length field. This value includes all symbols billiowing the last header field symbol.

CR \$4,55 - Status, need only, registers indicating the calculated CCITT - CRC 16 value of the most recently transmitted header.

CR 66 - Catings the number of preemble synchronization bits that need to be transmitted when the preemble is internally generated. These symbols are used by the receiver for initial PN acquisition and they are followed by the header fields.

The full protocol requires a setting of 128d × 80h. For other applications, in general increasing the preemble length will improve low agest to noise acquisition performance at the root of greater this overhead. For duel receive antenns operation, the minimum suggested value is 128d × 80h. For single receive antenna operation, the minimum suggested value is 80d × 50h. These suggested values include a 2 symbol TX power amplifor name up. If an AGC is used, its worst case setting time in symbols about the added to these values.

PN Generator Description

The spread function for this radio uses short sequences. The same sequence is applied to every bit. All transmitted symbols, presmitter header and data are always spread by the PN sequence at the chip rate. The PN sequence sets the Processing Cain (PG) of the Direct Sequence receiver. The HSPS824 are the programmed to utilize 11,13,15 and 16 bit sequences. Given the integrit of these programmable sequences the PG range of the HSP3824 is:

From 10.41dB (10 LOG(11)) to 12.04dB (10 LOG(18))

The transmitter and receiver PN sequences can are programmed independently. This provides additional flexibility to the network designer.

The TX sequence is set through CR 13 and CR 14 white the RX PN requence is set through CR 20 and CR 21. A maximum of 16 bits can be programmed between the pairs of these configuration registers. For TX Registers CR13 and CR14 containing high and low bytes of the sequence for the transmitter, in addition Bits 5 and 6 of CR 4 define the sequence length in chips per bit. CR 13, CR 14 and CR 4 must all be programmed for proper functionality of the PN generation. The sequence is tensembled MSB first. When lever than 15 bits are in the sequence, the MSB first.

Scrambler and Data Encoder Description

The data coder the implements the desired DQPSK coding as shown in the DQPSK Data Encoder table. This coding achieve results from differential coding of the distis. When used in the DQPSK modes, only the DC and 11 slibits are used. Vector ratalities is commenciouswise.

TABLE 8. DOPSK DATA ENCODER

Phase Brift	\$11817\$	
8	8 0	00000
+80	\$3	****
+180	***************************************	
-90		

The data scrambler is a sail synchronizing circuit, it consist of a 7-bit shift register with leedback from specified taps of the register, as programmed through CR 16. Soft transmitter and receiver use the same scrambling algorithm. All of the bits transmitted are scrambled, including data hasder and preamble. The accombing can be disabled.

Scrembling provides additional spreading to each of the spectral lines of the spread DS signal. The additional spreading dus to the scrembling will have the same rull to null bandwidth, but it will further smear the discrete spectral lines from the FN code sequence. Something might be necessary for certain allocated frequencies to meet transmission wereturn acquirements as defined by vertous regulatory agancies.

In the absence of scrambling, the date patterns could contain long strings of ones or seros. This is definitely the case with the a DS preamble which has a stream of up to 256 continuous ones. The continuous ones would cause the spectrum to be concentrated at the decrees lines defined by the spreading code and potentially cause interference with other narrow band users at these frequencies. Additionally, the DS system isself would be moderately more susceptible to interference at these frequencies. With commissing, the spectrum is more uniform and these negative effects are reduced, in proportion with the strambling code langth.

Figure 11 illustrates an example of a non-accembled transmission using an 11-bit code with DBPSK modusation with atternate 1's and 0's as date. The data rate is 2 MBPS white the spread rate or chip rate is at 11 MCPS. The 11 spectral lines resulting from the PN code can be slearly seen in Figure 11, in Figure 12, the same signal is transmitted but with the screenbler being on, in this case the spectral lines have been arrespect.

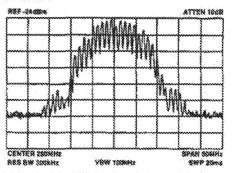
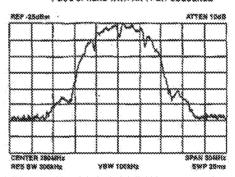


FIGURE 11, UNSCRAMBLED DRPSK DATA OF ALTERNATE
1 WO'S SPREAD WITH AN 11-BIT SECURDOR



PIGURE 12. SCRANBLED DBPSX DATA OF ALTERNATE 1'80's SPREAD WITH AN 1'-BIT SEGUENCE

Another reason to scramble is to gain a small measure of privacy. The DS nature of the signal is easily demodulated with a correlating receiver. Indeed, the data modulation can be recovered from one of the discrete spectral lines with a narrow band receiver (with a 1008 loss in sensitively). This means that the signal gets little security from the DS spreading code ations. Scrambling adds a privacy feature to the waveform that recuid require the listener to know the scrambling parameters in order to listen in. When the data is scrambled it cannot be

33

defeated by listening to one of the acrambling spectral lines since the unintentional receiver in this case is too names band to recover the data modulation. This assumes though that such user can set up different scrembling patterns. There are maximal length codes that can be utilized with a generator of length 7. The different codes can be used to imprement a basic privacy scheme. It needs to be clear though that this scrembling code length and the actual properties of such codes are not a major challenge for a sophisticated intentional interceptor to be listening in. This with we refer to the scrembling schembage as a communications privacy feature as sponed to a secure communications feature.

Scrembling is done by a polynomial division using a prescribed polynomial. A shift register holds the tast apottern and the output is the exclusive-or of the data and the sum of taps in the shift register. The taps and seed are programmable. The transmit scrembler seed is programmed by CR 15 and the taps are set with CR 16. Setting the seed is optional, since the acrambier is self-synchronizing and it will eventually synchronize with the incoming data after bashing the 7 bits atomotivom the previous transmission.

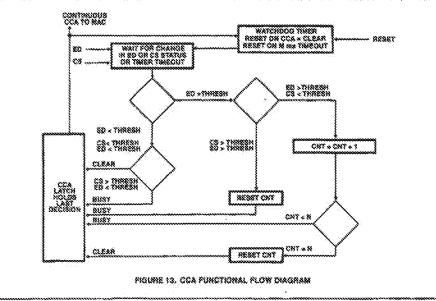
Modulator Description

The modulator is designed to support both DSPSN and DOPSK signals. The modulator is capable of submissional switching its rate in the case where the presentile and header are DBPSK modulated, and the data is DOPSK modulated. The modulator can support date rates up to 4 MSPS. The programming details of the modulator are given at the introductory paragraph of this section. The HSP3824 can support data rates of up to 4 MSPS (DOPSK) with power supply voltages between 3.3V and 5.0V and data rates of up to 3 MSPS with supply voltages between 2.7V and 5.5V.

Clear Channel Assessment (CCA) and Energy Detect (ED) Description

The dear channel assessment (CCA) circuit implements the cernier sense portion of a carrier sense multiple access (CSMA) networking schame. The Clear Channel Assessment (CCA) monitors the environment to determine when it is feasible to transmit. The result of the CCA algorithm is available in real time through output pin 32 of the device. The CCA state machine in the HSP3824 can be programmed as a function of RSSI, energy detected on the channel, carrier detection, and a number of on board watchdag timers to time-out under certain conditions. The CCA can be also completely by-passed allowing transmissions independent of any charmel conditions. The programmable CCA in combination with the visibility of the various internal parameters (i.e. Energy Defection measurement results), can assist an external processor in executing algorithms that can exapt to the environment. These algorithms can increase network throughput by minimizing collisions and reducing transmis-

There are bed measures that are used in the CCA assessment. The receive signal strength (RESI) which measures the energy at the antenus and the center sense (CS), which is triggered upon valid PN correlation at the baseband processor (HSP3824). Both indicators are used since interference can begger the signal strength indication, but it will not bigger the carrier sense. The center sense, however, is sower to respond then the signal strength and it becomes active only when a spread signal with identical PN code has been datected, so it is not adequate in itself. Note that the CS is also subtratable to false attarns. The CCA lacks for changes in these measurements and decides its state based on these measures and the time that has elapsed since the



channel was last clear. If a source of interference makes it look like the channel is occupied, the circuit will detect a signal without certain and will wait a proscribed time before deciding to beneath over the interference.

The receive signal strength indication (RSSI) measurement is an enalog input to the HSP3824 from the successive if stage of the radio. The RSSI ADC converts it within the baseband processor and it compares it to a programmable threshold. This threshold is normally set to between -70 and -80d8m. This measure is used in the acquisition decision and it also peased to the clear channel sassessment logic. The state diagram in Figure 13 shows the operation of the clear channel assessment stops may be clear channel assessment stops.

The energy detection (ED) signal is the digitized PSSI signal. The carrier sense (CS) input is derived from a combination of the Signal Quality 2 (SQ2) based on phase error and the Signal Quality 1(SQ1) based on PN correlator magnitude outputs. Both Signal Quality measures and the ED input are differentiated to sense when they change. These change distributions and the watchdag timer TIME OUT output are combined to initiate a clear channel assessment decision.

The CCA signifilm will always deciare the channel busy it CS is active, if only EB is active the state machine will intially declars a busy channel and at the same time it will start timing ED until it meets the programmed time out count. ant grainab little anitinam elete atti seriore hun attil efti nariW channel as being clear even if the EO is still active. This will prevent the transmitter tocking out permanently on some persisting interlenence. This time out period is programmable by 2 parameters that define an inner count M and an outer count N. The total time out period is determined by the time corresponding to the product of MxN. The value of the inner counter M is programmable through CR 17 while the value of the outer counter N is programmable through CR 18. The state machine cycles M times the N count before it asserts CCA, declaring the channel as clear for transmission. Note that the counters are automatically reset to restart the count when CS is detected to be active, in summary the CCA state

machine has four basic states. The first state clears the CCA when both the CS and ED are insprise. This indicates that the channel is truly clear.

The second state sets the CCA to SUSY when the CS is softwall and the SD is inactive. This corresponds to a channel where the signal just went away or dropped testow threshold but the carrier is etili being sensed. The third state sets the CCA to BUSY and resets the cycle counter when the ED and CS are both active. This is an storiously busy channel.

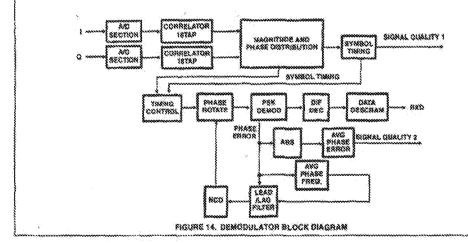
The fourth state increments the cycle counter if the CS is inactive and the ED is solver, and sets the CCA to BUSY if the count is less than N. This is where the channel has just had a new signal come up and the carrier has not yet been accurated or where an interferer turns on.

If the cycle counter maches N, the counter is reset and the CCA is set to CLEAR. This happens on interference that persists. If the channel has interference, it may be low enough to allow communications. The CCA state meatine does not influence any of the receive or transmit operations within the HSP3824. The CCA eigentitim autput is an indication to the network processor. The processor can ignore this indicator and decide to have the HSP3824 transmit regardless of the state of CCA.

The Configuration registers effecting the CCA algorithm operation are summarized below (more programming details on these registers can be found under the Control Registers section of this Copument).

The CCA subput from pin 32 of the device can be defined as active high or active low through CA 9 (bit 5). The RSSI threshold is set through CA19, if the actual RSSI value from the ADC exceeds this threshold then ED becomes active.

The instantaneous RSSI value can be monitored by the external network processor by reading CR 10. The programmable thresholds on the two signal quality measurements are set involud CRS2, 23, 36, and 31. Signal Quality 1 and 2 thresholds derive the state of the Cerrier Sense. More datals on SQ are included under the receiver section of the document.



Finally, CR 17 and CR 18 are used to set the time out parameters before the CCA elgorithm declares permission for transmission.

Receiver Description

The receiver parties of the baseband processor, performs ADC conversion and demodulation of the spread apactrum signal. It correlates the PN spread symbols, then demodulates the DBPSK or DGPSK symbols. The demodulates the DBPSK or DGPSK symbols. The demodulator includes a frequency toop that tracks and removes the carrier frequency offset in addition if tracks the symbol liming, and differentially decodes and descrambles the data. The data is output through the RX Port to the external processor.

A common practice for burst mode communications systems is to differentially modulate the signal, as that a OPSK demodulator can be used for data receivery. This form of demodulator uses each symbol as a phase reference for the next one. If offers rapid acquisition and tolerance to rapid phase fluctuations at the expense of lower bit error rate (SER) performance.

The PRISM baseband processor, HSP3824 uses differential demodulation for the initial acquisition portion of the processing and then switches to otherent demodulation for the rest of the acquisition and data demodulation. The HSP3824 is designed to achieve rapid setting of the carrier tracking top during acquisition. Coherent processing substantially improves the BER performance mergin. Rapid phase fluctuations are handled with a relatively wide loop pandwidth.

The baseband processor uses time invariant correlation to strip the PN spreading and polar processing to demodulate

the resulting signals. These operations are liturated in Figure 14 which is an overall block diagram of the receiver processor, input semples from the I and O ADC conveners are correlated to remove the spreading sequence. The magnitude of the correlation guise is used to determine the symbol iming. The sample stream is declimated to the symbol rate and the phase is corrected for insquency offset prior to PSK demodulation. Phase errors from the demodulator are led to the NCO through a leading filter to achieve phase lock. The variance of the phase errors is used to determine signal quality for acquisition and lock detection.


Acquisition Description

The PRISM baseband processor uses either a dust antenna mode of operation for compensation against multipath interference bases or a single antenna mode of operation with leater acquisition times.

Two Antenna Acquisition

During the 2 antenne (diversity) mode the two antennes are scanned in order to find the one with the best representation of the signal. This according is stopped once a suitable signal is found and the best antenna is selected.

A projected worst case time line for the acquisition of a signal in the two antenna case is shown in Figure 18. The synchronization part of the preamble is 198 symbols long followed by a 16-bit SFD. The receiver must scar the two antennas to determine if a signal is present on either one and, if so, which has the better signal. The timeline is broken into 16 symbol blocks (dwells) for the scarning process. This length of time is necessary to allow enough integration of the signal to make a good



acquisition decision. This worst case time line example assumes that the signal is present on entenne A1 only (A2 is blocked). It further assumes that the signal arrives part way into the first A1 dwell such as to just barely miss detection. The signal and the scanning process are asynchronous and the signal and the scanning process are asynchronous and the signal sould start arrawmen. In this timeline, it is assumed that all 16 symbols are present, but they were missed due to power amplifier tamp up. Since A2 has insufficient signal, the first A2 shrell after the stan of the preamble size tails detection. The second A1 dwell after signal start is successful and a symbol fining measurement is achieved.

Meanwhite signal quality and signal frequency measurements are made simultaneous with symbol timing measurements. When the bit sync lavel, SQ1, and Phase variance SQ2 are above their user programmable thresholds, the signal is declared present for the antenna with the best signalflore details on the Signal Quality estimates and their programmability are given in the Acquisition Signal Quality Perameters section of this document.

At the end of each dwell, a decision is made based on the intative values of the signal qualities of the signals on the two antennas. In this example, antenna A1 is the one selected, so the recorded symbol timing and carrier frequency for A1 are used thereafter for the symbol timing and the PUL of the NCO to begin carrier de-rotation and demodulation.

Prior to initial acquisition the NCC was inactive and DPSK demodulation processing was used. Carrier phase measurement are done on a symbol by symbol basis afterward and coherent DPSK demodulation is in effect. After a brief saking time as illustrated on this timelins of Figure 15, the signal begins to emerge from the demodulation.

If the descrambler is used if takes 7 more symbols to seed the descrambler before using data is evaluable. This occurs in time for the SFD to be received. At this time the demodulator is tracking and in the coherent PSK demodulation mode it will no binder seen antennee.

Constanting Acquisition

When only one antenna is being used, the user can delete the antenna switch and shorten the acquisition sequence. Figure 16 shows the single antenna acquisition timelina. If uses a 78 symbol sequence with 2 more for power ramping of the RF front of the radio. This achieve deletes the second america dwells but performs the same officerwise. It verifies the signal after initial detection for lower false alarm probability.

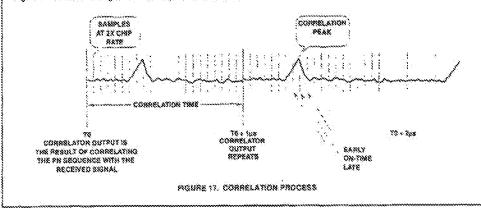
Acquisition Signal Quality Parameters

Two measures of signal quality are used to determine acquisition and drop lock decisions. The first method of determining signal presence is to measure the correlator outsit for bil sync) amplitude. This measure, however, fattens out in the range of high BER and is sensitive to signal amplitude. The second measure is phase noise and in most BER acenarios it is a better indication of good signals plus it is insensitive to signal amplitude. The bit sync amplitude and phase noise are integrated over each block of 16 symbols used in acquisition or over blocks of 128 symbols in the data demodutation mode. The bit sync emplified measurement represents the peak of the correlation out of the PN correlator. Figure 17 shows the correlation process. This signal is samcled at twice the chip rate (i.e. 22 MSPS). The one sample that talls closest to the peak is used for a bit sync empiritude sample for each symbol. This sample is called the on-time sample. High bit sync amplitude means a good eignal. The early and late samples are the two adjacent samples and are used for tracking

The other signal quality measurement is based on phase noise and that is taken by sampling the correlator output at the correlator peaks. The phase changes due to scrambling are semipled by differential demodulation during initial acquisition. The this phase, the phase rate and the phase variance are measured and integrated for 16 symbols. The phase variance is used for the phase noise signal quality measure. Low phase noise means a stronger received signal.

Procedure to Set Apg. Signe: Quelity Parameters (Example)

There are four registers that set the acquisition signal quality thresholds, they are: CR 22, 23, 30, and 31 (RX_SQX_IN_ACQ). Each threshold consists of two bytes, high and low that hold a 16-bit number.



-timenest art tee of a noting initial to bordern beteapput ant ter in a continuous transmit mode. Then, measure the time until the receiver drops lock at low signal to noise ratio. Each of the 2 thresholds should be set individually to the same drop lock time. While setting thresholds for one of the signal qualities the other should be configured at its limit so it does not influence the stop lock decisions. Set CR 38 to 00h white determining the value of CR 34 and 35 for phase error threshold. Set CR 34 to FFIt white determining the value of CR 26 and 27 for bit sync. amplitude threshold

Assuming a 10e-6 6ER operating point, it is suggested that the drop lock thresholds are set at 10e-3 BER, with each threshold adjusted individually.

Note that the bit sync amplitude is linearly proportional to the signal amplitude at the ADC converters. If an AGC system is being used instead of a limiter, the bit sync amplitude threshold should be set at or below the minimum amplitude that the radio will see at its sansitivity leval.

Data Decoder and Descrambler Description

The data decoder that implements the desired DOPSK copingidecoding as shown in DOPSK Data Decoder Table B. This coding scheme results from differential cading of the dibits. When used in the OBPSK modes, only the 00 and 11 dibits are used. Vector rotation is counterprotrivities.

TABLE 9. DOPSK DATA DECODER

PHASE SHIFT	D18178	
0	30	••••
+90	C)	
+180	11	~~
-90	10	-

The data scrambler and de-scrambler are self synchronizing circuits. They consist of a 7-bit shift register with feedback of some of the taps of the register. The scrambler can be disabled for measuring RF carrier suppression. The scrambler seriil munbace elerceb etti to ponsems erusni of bangiseb si produced by the PN code.

One thing to keep in mind is that both the differential decoding and the descraphling when used cause error extension. This causes the emera to occur in croups of 4 and 6. This is due to two properties of the processing. First, the differential decoding process causes errors to occur in pairs. When a symbol error is made, if is usually a single bit error even in QPSK mode, When a symbol is at error, the next symbol will also be decoded errong since the data is encoded in the change from one symbol to the next. Thus, two errors are made on two successive symbols, in OPSK mode, these may be next to one another or separated by up to 2 bits.

Secondly, when the bits are processed by the descrambler, these errors are further extended. The descrambler is a 7-bit shift register with one or more taps exclusive ared with the bit stream. If for example the scrambler polynomial uses 2 taps that are summed with the data, then each error is extended by a factor of three. Since the DPSK errors are close together, however, some of them can be canceled in the descrambler, in this case, two wrongs do make a right, so the observed errors can be in groups of 4 instead of 6.

Descrambling is done by a polynomial division using a prascribed polynomial. A shift register holds the test quotient and the output is the exclusive-or of the data and the sum of tape in the shift register. The taps and seed are programmable. The transmit scrambler seed is programment by CR 15 and the tapa are set with CR 18. One reason for setting the seed is that it can be used to make the SFO ecrambing the same every packet so that it can be recognized in its scrambled state.

Demodulator Performance

This section indicates the theoretical performance and typical performance measures for a radio design. The performance data below should be used as a guide. The actual performance depends on the application, interference environment, RF/IF implementation and racio component selection is general.

Overall Eb/NO Versus BER Performance

The PRISM chip set has been designed to be robust and energy ellicient in packet mode communications. The demodulator uses coherent processing for data demodulation. Figure 18 below shows the performance of the baseband processor when used in conjunction with the HSP3724 IF limiter and the PRISM recommended IF Skers, Off the shelf test equipment are used for the RF processing. The curves should be used as a guide to assess performance in a complete implementation

Factors for carrier phase noise, multipath, and other degradations will reed to be considered on an implementation by implementation basis in order to predict the overall centurmance of each individual system

Figure 18 shows the curve for theoretical DSPSK/DCPSK demodulation with coherent demodulation as well as the PRISM performance measured for DBPSX and DOPSX. The losses include RF and IF radio losses; they do not reflect the HSP3824 losses alone. These are more realistic measurements. The HSP3824 baseband bases from theoretical by themselves are a small percentage of the overall loss.

The PRISM demodulator performs at less than 3dB from thepreticel in a AWGN environment with low phase noise local aschistors. The observed errors occurred in groups of 4 and 6 errors and rarely singly. This is because of the error extension proporties of differential decoding and descrambling.

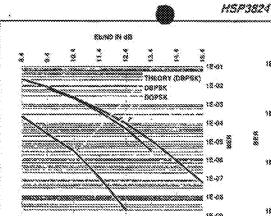


FIGURE 12. BER VE EBING PERFORMANCE

Clock Offset Tracking Performance

The PRISM baseband processor is designed to accept data clock offsets of up to addition for each end of the link (TX and RX). This effects both the acquisition and the tracking performance of the demodulator. The budget for clock offset error is 0.75dB at 250ppm as shown or Figure 18

OFFICET IN CO.



FIGURE 19. BER NA CLOCK OFFSET

Cerrier Offset Frequency Performance

The correlators in the baseband processor are time invariant matched filter correlators otherwise known as parallel correlators. They use the samples per chep and are tapped at every other shift register stage. Their performance with carner frequency offsets is determined by the phase roll rate due to the offset. For an offset of +S0ppm (combined for both TX and HX) will cause the carner to phase roll 22.5 degress over the length of the correlator. This canses a loss of 0.33dB in correlation magnitude which translates directly to Ebridg performance loss, in the PRISM ship design, the correlator is not included in the carner phase locked loss correction, so this loss occurs for both acquisition and data. Figure 20 shows the loss versus carrier phase locked loss +350kHz (120kHz is 50ppm at 2.40Hz).

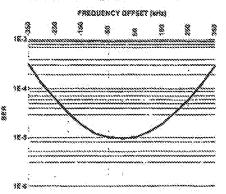


FIGURE 20. BER VE CARRIER OFFSET

I/O Amplitude Imbalance

imbalances in the signal cause differing effects depending on where they occur, in a system using a limiter, if the imbalances are in the transmitter, that is, before the limiter, amphated imbalances translate into phase imbalances between the I and C symbols. If they occur in the receiver after the limiter, they are not converted to phase imbalances in the symbols, but into vector phase imbalances on the composite signal plus noise. The following surver shows data taken with amplitude imbalances in the transmitter. Starting 8t the belanced condition, I is 100% of O, the bit error rate degrees by two orders of magnitude for a 3d8 drop in 1 (70%).




FIGURE 21, VO MEALANCE EFFECTS

A Default Register Configuration

The registers in the HSP3824 are addressed with 14-bit numbers where the lower 2 bits of a 16-bit hexadectmal address are tell as unused. This results in the addresses being increments of 4 as shown in the table below. Table 10 shows the register values for a detault Full Protecto configuration (Mode 3) with a single antenna. The data is transmitted as DOPSK. This is a recommended configuration for initial rest and eenfination of the device and for the radio decign. The user can later modify the CR coments to reflect the system and the required reformance of each suscribe appoint.

REGISTER	NAME	TYPE	ACCA 23F X3H HI	QPSX	888
CRG	MODEN CONFIG. REGIA	**************************************	00	30	84
CRI	CR) MODEM CONFIG. REG 8		30	00	927
CHS	MODEM CONFIS. REGIC	RW	88	Ø)	24
CR3	MODEN CONFIG REG D	RW	00		0/2
CR4	internal test acquiter a	698	10		9%
CR5	INTERNAL TEST REGISTER 9	RAW	14	50	00
CR6	INTERNACTEST REGISTER C	Ř	18	×.	*
CR7	Moden Status register a	8	16	XX	X
CH8	MODEM STATUS REGISTER B	8	20	× ×	X
CRS	10 definition register	8/8	23	92	(3)
CRIG	RESI VALUESTATUS RECISTER	***************************************	26	.X	×
CRII	ACC_CAL_POS REGISTER	RAN	20	31	81
CEAS	ADC_DAL_NEG REGISTER	B/W	30	FQ	FD
CRIS	TX_SPREAD SEOVENCE(HIGH)	RAN	34	ÿ\$.08
DR14	TX_SPREAD SEQUENCE (LOW)	F6W)	38	28	38
CRIS	SCRAWBLE_SEED	8/8	3C	50	20
CS18	SCRAMBLE_TAP (RX NHO IX)	R/W	40	48	48
C817	CCA_TIMER_TH	SWY	44	50	35
8790	CCA_CYCLE_IH	RAV	48	53	03
CA19	RESUTH	RW	46	18	18
CRSG	RX SPREAD SEQUENCE (HIGH)	SW	\$0	55	05
CR25	RX_SREAD SEQUENCE (LOW)	9/W	\$4	88	88
C853	PS_SG1_ RI_ACO (HISH) THRESHOLD	BAV	56	61	:01
CR23	AX-SOI_IN_ACO (LOW) THRESHOLD	RAW	8C	£¢	83
CR24	RX-SQ1_OUT_ACQ (HIGH) FIEAD	8	60	×	×
C#58	EX-SO1_GUT_ACG (LOW) REAT	8	84	X	Х
CR26	RX-SO1_IN_DATA (HIGH) THRESHOLD	8889	88	0.F	ĢF
CMS7	RX-SO1-SO1_IN_DATA (LOW) THRESHOLD	8/W	6C	8-8-	7.5
C938	RX-801_OUT_DATA (HIGH)READ	8	70	Х	×
CHSS	RX-SO1_OUT_DATA (LOW) READ	8	74	×	Х.
CRSS	RX-SO2_IN_ACO BIGHI THRESHOLD	8/8/	78	90	00



REGISTER	NAME	3971	RODA DOR Kah ke	QPSK	8.PSK	
CROS	AX-SG2-IN-ACG (LOW) THRESHOLD	8/4	70	CA.	ÇA	
CRX	CRISC RX-SOS, OUT_ACO (HIGH) READ		80	2	X	
CR33	RX-SOZ_GUT_ACG (LOW) READ	8	8-1	<u>%</u>	*	
CR34	RX-SCS IN DATA (HIGH)THRESHOLD	R/W	\$8	C2	88	
CRES	RX-SOZ_BY_DATA (LOW) THRESHOLD	878	8C	s;	88	
CRSS	DASH INDRIGATA TRAD_TUD_SCIELKH	N N	80	3,	X	
CR37	RX-SCS_DUT_DATA (LOW) READ	8	54	×	×	
CRSS	RX_SO_READ: FULL PROTOCOL	8	88	Х	X	
CRSS	AESERVEO	**	3C	593	00	
G840	RESERVED	«	A0	03	20	
CRII	UW_fime Out_LENGTH	EW	A4	SV.	86	
C845	SIS_DEPSK FAM	8.99	38	£4	ÇA.	
CR43	SIG_OOPSK F#W	809	AC	3.3	14	
CR84	9X,588,580	B	80	χ	×	
CRAS	RX_LEN Fads (HIGH)	, ß	64	χ	X	
CRAS	RK_LEN FINIC (LCW)	R	88	×	×	
OR47	BX_CRCIB (NON)	Ä	BC	Х	×	
CR48	RX_CRC16 (LOW)	3	CO	,S ² ,	X	
CR48	nas Aweni	8/8/	.C4	F3.	83	
CRSO	rw row)	PAN	C8	40	.40	
CREI	TX.SEP.F	R.W	00	*	06	
CRs2	TX_LEN (NIGH)	ANN	00	8.8	,FF	
CR53	LX_TEN(COM)	R/W	Dá	77	FF	
CR54	TX_CRC16 (HIGH)	R	08	X	×	
CASS	TX_CRC16 (LOW)	8	80	.\$	X	
CASS	TX_PREM_LER	N/W	63	*6	50	

he following tal				i mgistar siong with the associated bits in each control register. EES (OH) MODER CONFIGURATION REGISTER A				
5 8.7	Fitte bit selects if Logic 1 × Antens Logic 0 × Antens	18 A	denna, cost	rolling the suspect ANT "SEL pin. R is only used in half droplex mode (Bit 3 o				
8x 5	in single antenna Logic 1 × Antena Logic 0 × Antena	φ. A.	is bil is used	rengi si kid bidi shorm sunsina laub ni miq JBB, TMA ani lo kuqtuo am za				
8X S	This control bit is used to spiect between his clipiex and had duplex operation. If can for his clipiex operation, the ANT_SSL pin referred the setting of CSR bit I when TX_PE is excluse and reflects the receiver's choice when TX_PE is inactive. In Not duplex operation, the ANT_SSL pin always reflects the receiver's choice arisense. Logic 1 = his duplex Logic 0 = had duplex							
Sit 4. 3	and header are I	is of X898C	modes of a	f the lour logus Preamble Header modes for transmiting data. The present personn Islade C is indirected by DEPSK data. For mailes 1-3, the data of 1. This is a "don't care" it the header is generated externelly.				
	₩03£	817.4	BIT 3	MODE DESCRIPTION				
	3	ű	0	Preside with SPC Field.				
	3	ß	3	Presonate with SPC, and CRC16				
	2	1	0	Presmole wid: SFD, Length, and CRC18.				
	3	1	3	FUR presentible and header.				
Sit 2	has been detecte	id, ine HSP3 The SPO and	824 was read 87 90 stars on	(Siert Frame Delimiter) times. If the time is set and emittee celore the SI III to its acquisition mode. unting once the PN acquisition has seen contensor.				
\$863 ·	header modes 2	and 3. Then : old is 0600h. Length Time	sconding to modern will	on of data biss por the length field embeddied in the neader. Only used in the nount if returns the processor into its sequistion mode at the end of t reset at and of SPO regardless of this bit setting.				
8 80	isa Yaob baausii	······································	***************************************					
	TARBORNOO	ON BEGISTS	**********	(SS (SNI) MODEM CONFIGURATION REGISTER S				
98 7	When achie this is medulated in D	bk mainteins GPSK. This I	the FIXCLK	and TXLK rates constant for preemble and data transfers even if the daths strongers the processor can not accommodate rate changes. This is an actitic and the SPSK header bits are double clocked.				
888,5.4,3,2		he beganing	of the first o	ary court (M) from 0 - 3). This court is used to ascen TX_RDY N - clock total by the is set to zero, then the TX_RDY will be ascented by medical				
BN 1		eference volt nce set et mi	ege in rest ti S-scale (fixe					
83% C	When active the Locic 1 × Refers			Kild si 12 last vakes				

Best Avadable Copy HSP3821

3k 7. 6	Those control bits gro is filter consisting (see is	sed to select the number tie below).	of chips per sy	rithol used in the	i land O paths of	na receiver an	
	Г	Chups pen symbol	817.7		817.6	7	
	•		······································				
	<u> </u>	13	······		***************************************	7	
	i i	15			0	7	
		18	*		\$.	J	
is is	and any packet error of the carrier is lest or the Briss out. Logic C × Cleable recei Logic C × Shable receiv	er checks. Sed to select the divide r	satemally. The same device to	a HSP3024 ad the accusition	remain in the rec mode, or d. in the	eice mode unta des 2 or 3. The i	
	Symbol Rate = MCLK/I			<u>.</u>			
		MASTER CLOCKIN	8 17 4		817.3		
		N×3	8		Q		
		N×4	Ş		\$		
		8 × 8	3		٥		
		N × 18	1		1		
88 2 88 1, 0	This control bit sets the receiver into single or dust enterine mode. The Preamble acquisition processing length a whether the modern scars enterines is controlled by this bit. If in single enterine mode, the ANT, SEC pin reflects 0 bit 6 otherwise it reflects the receiver's choice of enterine. Logic 0 - Acquisition processing is for dust inferine acquisition. Logic 1 - Acquisition processing is for dust inferine acquisition. These control bits are used to indicate one of the four Presmitte Header modes for modifying asse. Each of the modificate ordering asserting asserting to the includes otherwise conscious of Header fields. Users as a choose the mode with the fields that are more appropring their networking requirements. The freeder fields that are controlled to form the various modes are: - SEO field - Data length field (indicates the number of data bits that office the Header information)						
88.1.0	Lagac I - Acquisition of These control bits are a includes adherens come for their researching reg - SFO field - DRC16 field	ocessed is for single am sed to indicate one of the inations of Header Reids, unemones. The Header R	enna scowski Inus Presmbli Users can cho elds that are c	e Header modes oss ste mode v ambited to form	ah me isida ii ai i me vanous moi	and more expert	
8(1,0	Legic 1 - Apquisition or These control bits are understanding and includes orderest complete the measuring region. SFD field Date length field (and includes length field (and includ	ocesser) is for single and sed to policiste one of the inguisms of Header Relis, unemonia. The Header R Cooley the number of disk	enna scowski Inus Presmbli Users can cho elds that are c	e Header model 1986 she model to ambined to form within Header to	ah me isida ii ai i me vanous moi	are more sporo	
8:1.0	Lagac 1 - Abquisition of These control bits are u includes offerent comp for their necessiting req - SFD field - Data length field (ind - Full protocol Header	ocesser) is for single and sed to policiste one of the inguisms of Header Relis, unemonia. The Header R Cooley the number of disk	enza dogueli feus Presembl Veers can cho elda that are o v bila that solo 817 a	e Header model 1986 she model to ambined to form within Header to	hh me lields ir ar i the vanous noo komulion) Repails (1881)	nie more sporot	
34.0	Legac 1 - Abquistion of These control bits are us includes offerent comp for their networking ray - SFO field - CRC16 field - Data kength field that - Full protect Header IMPUT MODE	ocesserg is for single and sed to indicate one of the mations of Header Reits, unemanus. The Header R curies the number of data	enna acquesi four Preambl Users can cho elds that are o t bills that indio	e Header modes have she made w ambited to form withe Header in RECEIVE P	hh me lields it at the various mod komulion) Reasset E - WE/ FD Field	nie more sporot	
Rt 1, 0	Legic 1 - Adquisition of These control bits are uncludes otheren como for their researching reg - SFO field - Oraclis field - Date length field and - Full protect Header IMPUT MOSS	ocessero is for single am sed to indicate one of the inations of Header Relia, serements. The Header Is lookes the number of delic \$17.1	enna acquesi Joss Presmitti Veere can che elde that are o bits that solo 867 8	n Header modes seek the mode in subtained to form within Header in HECEWE A reamble, with S	hh me lields it at the various mod komulion) Reasset E - WE/ FD Field	PORN NECTOR	
Rt 1. 0	These control bits are in includes artherers comp for sher respectively reg - SPO field - CRC18 field - Data length field sind - Full protecti Header - RPUT ROSE	ocessero is for single am sed to indisele one of the inations of Header Reids, serements. The Header R codes the number of dela \$17.1 0 3	enna acquesi Joss Presmitti Veere can che elde that are o bits that solo 867 8	n Header modes seek the mode in subtained to form within Header in HECEWE A reamble, with S	No the fields that the various mon- lamestomy Reasses 6 - WE/ FD Field FD, CHOSE	PORN NECTOR	
R 1, 0	Legic 1 - Adquisition of These control bits are understanding and includes different complicy their restanding regions. SFD field - ORCHE field - Pull protect Header - Full protect Header - SPD field - Full protect Header - Tull protect - Tull prot	ocessero is for single am sed to indisele one of the inations of Header Reids, serements. The Header R codes the number of dela \$17.1 0 3	enna scouleir four Presmith User's can che elds that are o this that is one 6 6 7 6 7	a Header mode in combined to form with a Header in Receive Presente, with 5 freamble, with 5	whithe fields that the various mon- boundary) PEAMELE - WEI PD Field PD, CHOSE PD Length - CRC US Possocol Head	16 16 16	

Best Available Copy #5/2924

886.5	These control bits of table below).	auspined wie need to select t	he number of chips per s	ymbol used in the I and Q I	ransmit paths (sat			
	in the second	CHIPS PER	817.6	8718				
		3.2		8				
		33	Ĉ.	1				
		15	ł	0				
	and the same of th	18	1	3 3				
Sc 2, 3	These control late are used to select the rivine ratio for the transmit chip place liming. NOTE: The veloc of this directioned by the following equation: Symbol Race - MCLEUM is Chips per symbol).							
	· · · · · · · · · · · · · · · · · · ·	RETEAR	817 4	Bit 3				
		N = 2	00000000000000000000000000000000000000	poocooo				
	******	# × 4	\$	i				
	ii.	N×B	}	C				
	***************************************	N=18	3	ŧ				
B11 ()	Logic 1 × DBPSK / Logic 0 × DGPSK /	3 and external header, this to host bloom for data packet nodulation for data packet and it invitates the elevations?		er O tets 4 and 3. red data packet Used 1997	vic hoads made			
	L. LEGIC SPACES SPACES SEE	to an extra construction of the production of the same			Maritania menera			
	1 8/10 2 588 18991 Logo 1 2 8895K Logo 0 2 8002 N2 4 COD 2 6		<u></u>					
	1 and 2 See reget Urge 1 = 0895X. Logic n = 00PSX CONFIGUR	e î dic i and d Inon register 4 addri	·····	est registen a				
B8 7 - 1	1 and 2. See report Logic 1 = DSPSK. Logic 0 = COPSK CONFIGURE These control bits tored to book locate with result to the lot Pin 45 (TESTR), E. Pin 45 (TESTR), E.	er à bits 1 and 0. THON REGISTER & ADDRE THE CRASE DI MONTESTURE THE CRASE DI MONTESTURE THAT SERVE DE MONTESTURE THAT SERVE DE COMMENTESTURE	emal argmate to lead port reasong. During normal e liaste at the autout less i I hisroases FIN fook indicates that there is or	EST REGISTER A SUBJECT SITE, These interes iperation, the value Sh is re this of the device; rargy debacked in the thin	i signalis are micro economenaesi. This			
887.8	1 and 2. See reget toget 1 = 05855. Logic 0 = 00985. Logi	er à bits 1 and 0. THON REGISTER & ADDRE THE CRASE DI MONTESTURE THE CRASE DI MONTESTURE THAT SERVE DE MONTESTURE THAT SERVE DE COMMENTESTURE	emel argueta to leas port teasing. Disreg normal e leaste at the output less is indicates that there is a ref programmed by the s	EST REGISTER A SUSPENDED BY A TRANSPORTER OF THE PROPERTY OF	i signalis are mino- e cromenaed. This			
	1 and 2 See regard Lage 1 to 0875X. Lages 0 to 0875X. Lages 0 to 0075X. These control bits 1 to 004 to 104 to 105 to 104 to 105	er à bits 1 and 0. (TION REGISTER 4 ADDRI THE CAVIC OF MONEY CARIOUS by THE CAVIC OF MONEY CARIOUS by THE CAVIC OF MONEY CARIOUS by THE CAVIC OF MONEY CARIOUS THE CAVIC OF THE CAVIC	emel argueta to lessi port teating. Dissing normal i listine at the culturit less i I harmanes FM took indicates that there is a ref programmed by the i g (146,186) art (244&.	EST REGISTER A SOUDLE gins. These resma persons, the value Sn is is this of the device; surpy debugged in this than say	i signalis are micro economenaesi. This			
	Tand 2. See regard Lager 1 = 0885%. Lager 0 = 00885%. Lager 0 = 00986 CONFIGURATION of the control bits intend to book (south section of the lager 1 = 100 CONFIGURATION). CONFIGURATIONS are control to the lager 1 = 100 CONFIGURATION of the lager 1 = 100 CONFIGU	er 2 bits 1 and 0. 1700 REGISTER 4 ADDRESS the cavics at manufacturing over the cavics at the base of the cavics at the cavic	emel argnets to less port tessing. Drung normal is the output less it in output less it indicates this tess to indicate that there is an eaf programmed by the indicates that there is an eaf programmed by the indicates the indi	EST REGISTER A Support gims, These in serial spensors, the value on is re this of the device; largy debacked in the than ser TEST REGISTER IS ling test unity.	i signalis are mino- e cromenaed. This			
	I and 2. See regist Logic 1 = DSPSK. Logic 0 = COPPSK CONFIGURA These control bits i tored to fout factor with result to the factor Pin 45 (TESTS), Excepts when the Ris Extra when the Ris CONFIGURAT These tips need to CONFIGURAT These bit indicates it anti-site data Logic 1 indicates it data from the extent	at 2 bits 1 and 0. (THON REGISTER 4 ADDRESS THE CAVICE OF MODIFICATION SOLUTION THE CAVICE OF MODIFICATION THE CAVICE OF MODIFICATION THE CAVICE OF MODIFICATION THE CAVICE OF MODIFICATION THE REGISTER 5 ADDRESS THE REGISTER 7 ADDRESS THEN REGISTER 7 ADDRESS SERVING OF THE TX ADDRESS SERVING OF THE TX ADDRESS SERVING OF THE TX ADDRESS	emai signats to lessi port testing. Disring normal signates this output less it has output less it have not programmed by the it or no programmed to measure the put pin. TX_ROP is used when transmissing Presentation.	EST REGISTER A SUPPLY SITE. These it rema- persons, the value on is in his of the device. TEST REGISTER B TUS REGISTER A Conjumber the HSF 1824 is	i signals are minor transmenaes. This ner. The EO gases generates the Fire- is ready to eccept			

Best Augustie Copy HESTSON

PA97887EB	M:N	74%	W.A.K	UNITS
Log gram soms gugada (giris)	**	\$1.883	1 33	A
tiges assumption scie)		\$4	*	99945
Signal (Sensoraeux)		*		ņε
Since washing (22)	\$			rii;
Fig. (St. o), 1869, First many)			å.	666

RSSI A/D Electrical Specifications

PARAMEYER	9444	3779	MAX	78612
Fu8 Socia Input Voltage (Vp.8)			1 15	¥
ingul Bardovátn (0.3dB)	134643	6 4 .		992
110011 C 1000 (3000 (CC))		758		95
subst publicas	150	•		40(4

Best Avelable Copy HSP3821

	Configuration register 7 address (1Ch) sodem status register a (Cantinuas)
90 S	This status bit indicates the present state of clear channel assessment (CCA) which is output pin 32. The CCA is being sesseted as a result of a channel energy monitoring signifilm that is a function of RSSI, causer sense, and time out countries that monitor the channel activity.
\$8.4	This status bit, union sculve indicates Carrier Sense, or PM took, Logic 1: Carrier present. Logic 0: No Carrier Sense.
803	The status of indicates whether the RSSI styrer is above or helper the programmed RSSI 8-bit threshold setting. This signal is referred as Energy Cotect (EC), Logic 1: RSSI is above the programmed threshold setting. Logic 0: RSSI is below the programmed threshold setting.
311 2	This foll indicates the status of the output control pin MD_RDY (pin S4). It abjects that a valid Preprintin Peader has been received and that the next are dobbe hit on the TND bus will be the first place packet bit. Logic 1. Envelopes the data packet or it becomes available on pin 3 (TND). Logic 0. No data packet or TND serbit bus.
Sk 1	This status his indicates whether the external device has administrated that the obtained is clear for transmission. This is this same as the input sepail TK_PE on pln 2. Logic 1 is Adenoidedgment that chemiel is clear to transmit. Logic 0 is Chemiel is NOT clear to transmit.
8110	This distus by indicates that a cold CRC 16 has been aglorizated. The CRC 16 is outputged on the Header Information The CRC 16 does not sever the presemble bits. Logic 1 × Valid CRC 16 check. Logic 0 × Invalid CRC 16 check.
	Configuration register 8 address (2011) woden status register 8
807	This status to is meaningful only when the covice operates under the full protocol mode. Errors imply CRC errors of the header fields. Logis 0 = Valid packet received. Logis 1 = Errors is received packet.
846	This bit is used to indicate the distance of the SPD search timer. The device monitors the incurring Header for the SPD If the timer, times out the MSP3826 returns to its algorithm code topolog to detect the next Presentire and Header. Logic 1 = SPD not found, return to signal accuration mode. Logic 8 = Rin time and disting SPD search.
531 S	This status bit is used to indicate the modulation type for the data packet. This signal is generated by the header de fection critistry in the recover interface. Logic G x D&PSK. Logic 1 x D&PSK.
81 s	University aton's came.
913	Unused, don't care.
84.5	DRUSSIC BOST CRIR.
881	Unused, don't care.
8% \$	Unused, don't care.
	Configuration register 8 address (54%) no definition register
·	This register is used to define the phase of dipole and other interface signals.
88.7	This ca needs to shoot are ser to logic 0
8:18	This contact by select; the series trive of the MO_STOY output pin 34. Legic 1 = MO_ROY is pathin 0. Legic 2 = MO_ROY is esting 1.

Best Averable Copy HSp2821

	CONFIGURAT	ion register # ac	Oness (24h) vo o	efwition registe	8				
364 3	This control by selects Logic 1 × CCA scrive 1 Logic 0 × CCA active 0	•	Cisar Charstel Assa	sament (CCA) autput	pin 32.				
83.4	This control bit selects Logic 1 - ED active 0; Logic 5 - ED active 1.	the active level of the	Energy Descer (ED)	oo ns si Kolita augue	iput pis at the test part, pin 45				
84.3	46. Logic I = CPS active 0	This control for selects the notive level of the Conter Sense (CRS) equals ploutish as an exact, an orthe less pear, pin as, i.e., Logis 1 × CRS active 0. Logis 0 × CRS active 1.							
B# \$	Logic 1 = TX FIDY act	This commit bit selecte the active level of the transmit ready (TX_ROY) duplet pin 5. Logic 1 = TX_ROY active 0 Logic Q = TX_ROY active 1.							
811)	Logic 1 a TX_PE active	This control his selects the active level of the transmit enable (TX_PE) input pin 2. Logic 1 ~ TX_PE active 0 Logic 5 ~ TX_PE active 1.							
Br C	Logic I = Invented TXC	This control of selects the phase of the honomit autout clock (TXCLK) pin 4. Logic 1 = Inversed TXCLK. Logic 0 = RON-inversed TXCLK							
	CONFIGURA	DON REGISTER 19 /	400RESS (28h) RS	si yalue hegistei	₹				
8)is 0 - ?	This is a read only regis is updated at jobip rate Exemple:				n chic 8-88 ACC. This register				
			\$179 (9:7)	RANGE					
		8831,315F	7884321	3	secol				
			000000	000 (466)					
			2013133	250 (8388)					
	e a simulation	NON REGISTER 11 A	(N. 1.4-2) 282(0):0	CA) GOS SEGISTE	s				
B860 - 7	~~~~~~~~~~~~~~~~~~~~~~~~~~~~~~~~~~~~~~~	er contenus a pirary v	alue used for positive	increment for the les	on echaning chaus of the A.C.				
······	CONFIGURA	10H REGISTER 12 A	OVA (1881) SEBROCI	CAL NEG REGISTE	8				
88s 9 - ?	·····	er contains a tilnery v	asua caso for the nac	plike increment for th	io levul adjusting relevance of				
	CONFIGURATION	4 REGISTER 13 AGO	AESS (341) TX 589	ead secuence (#9x)				
885 € - 7	artitud gnillangıs Ci one	of the transmitter. This	register combined y	offi styd rawol artt filo	hts acces to used for bitth the i _SPPEADILOW) generates a 3.15. and 16. Right Justified				
		Ja smos	230CC 318A78	***************************************					
	LENGTH	CS13	6,914	7468					
	3 3	J vs j	\$3 B.11						
	13	16	22 88	·····					
	18)ř		direc Barre:					
	18	18	23 200	સંવેશન કેસરસ્થા					

ble Copy HSP3824 Sest Aw

Configuration register 14 address (38% TV spread sequence il ow See 2. 7 This 8-00 register is congressment with the trace time of the transmit screaming code. This code is used to the Land O signating paths of the transmitter. This register combined with the higher byte TX_SPREAD(HIGH) generates me transmir spreading cond programmable up to 16 bits. The orangis below Musicips the Dispositioning for any of the 11 be Barbar PN codes Esamule Transmit Spreading Code 11-Bit Barker Word Right Justified MSB First. 82.00 1.38 TX_SPREAD(MIGH) 15 14 13 12 13 10 8 8 TX_SPREAD(LOW) 788433:5 11-68 Sarker code Configuration register is adoress (3Ch) schambler seed 888 G - 7 This recipies counting the 7-bit (seem value for the measured countries which is used to present he managed accomplet in a known staning state. The MSB of position (7) is unused and must be programmed to a Logic G. The example ness to goived out eith esterious victed Configuration register 18 address (40h) scrambler tap 818 0 - 7 This register is used to configure the trensmit scrembler with a 7-bit polynomial top configuration. The transmit screen blar to a 7-bit shift register, with 7 asofigurable tags, A lagar 1 is the respective his position enables that particular last The MES his Tils has used and a is set to a Ligit II. The exemple below displicities the regions is indigination for the polynomial F(x) = 1 = X *+X *. Each clock is a shift left 1.58 See (5.7) 78543210 XX, 2, 2, 2, 2, 2, 2, 2, 2 Screenbier face X42.8 + 1 3 (8)3 03001000 CONFIGURATION REGISTER 17 ADDRESS (44H)CCA TIMER THRESHOLD Bits 0 - 7 This 6-hit register is used to configure the period of the time-out threshold of the CCA periodicity limes. If the channel is busy the times counts until it reaches the programmed value and at that point it declares it at the chancel is clear independent of the circuit energy measured within the charact. This register is programmed a us to 2 little. Three unally $\approx 1000 * \frac{11 * 5000}{Chin Raws}$, where it is the programmable value of CR (7. Fer maintain the a chip cuts of the MEPE and a deplete time of a films, the 2ch. 1.28 200 (G.3) 78843219 909099999 dan termi CONTRACTOR Configuration register 18 address (AM) CCA Cycle Threshold 9050.7 This State from the cased to compare have many broad the CDA himself, a skewed to repair for recommendated cales the channel is declared clear for transmission independent of the actual energy in the channel. This is an outer country loop of the CCA timer. Rach increment represents a time out of the OCA timer. Use a value of 30k for a time out of C CE's some country 222 ... 200, 22.27 78813210 00000000 DESTRUCTIONS See Links Lin 3 4 5 6 5 6 5 6 REF. 629 CG4 8444 11,243

Best Averable Copy HSP3834

989 O - 7	ASSI exceeds the	threshold EO is declared	threshold for messuring and the conesser site sets some of the costs ton one toleigns with	energy in the charmel.			
		898 LSB					
		\$22 (0.7)	75843215	***************************************			
			85866655	GSR (São)			
		RESILSTAT	89111111	IFn (Max)	1		
	CONFIGURA	TION REGISTER 20 ADD	acss (58%) ax spread se	QUENCE (HIGH)	manin manin		
\$56 C · 7	This 8-bit register r uno G agnosing	o programmed with the up pains of the receives. This	per byte of the incerve despire register combined with the to to to 18 bits. Right justified MSE	sading code. This code wer byse RK_SPRECISE	ь велегелер гУКО.		
	CONFIGURA	TION REGISTER 21 ADD	ress (54h) ax spread si	OVENCE (LOW)			
Sits 0 - 7	græarqu Distail		rer byte of the receiver despir register combined with the lif to 16 bits.				
	CONFIGURATION RE	GISTER 22 ADDRESS (5)	in) RX Signal quality 1	acq (High) Thresh	oro		
Bas C - 7	acquistitor. This is signal quality mea the SQ2 timeshold	ogister combined with the F surements made during ac Lar registers 30 and 31 for a	hee (8 - 14) of the hit sync an hiter byte regressible 2 15-21 question at each entering over legulation. A tower value on the let the threstpaid according to	throsheld value for the B. This threshold comp his threshold will incres	till sync ampaints anson is added will se the probability o		
	CONFIGURATION RE	GISTER 23 ACORESS (5)	ch) RX Signal quality 1	acq threshold (L	(SW)		
8960.7	QUISIDON, This 180	isser combined with the upp	hito (C - 7) of the bit sync amo or syna represente a 1a-on in ilion al each antenna dwell				
***************************************	CONFIGURATION	REGISTER 24 ADDRESS	(60h) RX SXXNAL QUALIT	Y I ACO READ (HGH			
888 O - 7	Trus seles registe principal continues	er contains the upper byte t quieties. This register com	olis (6 - 14) of the measured s Likeud with the lower texts repri Ig made at each america des	ignai quality threshold vaerds a 18-bil saice. «	to the pg sinc on		
	CONFIGURATION	I REGISTER 25 ADDRESS	i (64%) nx signal qualit	Y 1 ACO READ (LOW)			
	This register conti	sine tha lower byte bite (0 -) to register combined with t	isup lengia bawasam am lo ('	by throshold for the bits	ync emplitude user		
\$85 0 × 7	tude. This measu	rement is made at each ord	ienne dwes end is the result : Tenne dwes end is the result :	y the best unterine.			
\$\$ 0 - 7	tude. This measu	rement is made at each citi	ie nigne: Dyse representa 2 i Jerne dwee erd is the result (m) RX Signal Quality 1 i	of the best antenne.			
\$860-7 \$860-7	Sude, This measur COMPRISHED THE CONTROL THE This control regist Sect decisions. The signal quality mea	rement is made at each cri Gretzen 26 a.O.O.Rebb (86 Ar contains the upper byte 15 register common with th	erne does and a life result o m) RX Sidmat, Qualiffy 1 E bis (E-14) of the Dilleyinc amp a lower to be represents a 15- 8 sympole. These thresholds	of the best strence. THE THESE SHOLD (H State eights county that In these book on the	e politikos mankopirs mpang imang par sasi		
	Sude, This measure CONFIGURATION RE This confror regist Oct decisions. The signal quality measure are a	rement is made at each cities and section of GRETERY 26 AODRESS (86 or contains the upper byte in 19 register combined with the Isquements, made every 12 with entiry or cropping for s.	erne does and a life result o m) RX Sidmat, Qualiffy 1 E bis (E-14) of the Dilleyinc amp a lower to be represents a 15- 8 sympole. These thresholds	of the best unterme. SATA THREE SHOLD (H Studie signed quality thre Studie signed value for th set the drop lock proposi-	1834) Shoid used for din a his great saryski, d Sky, A ligher varu		

Best Avellable Copy HSP3821

9its 9 - 7	This arous register contains the upper byte bits (8-14) of the measured argued quality of bit sync emplitude used for
	drop lock decisions. This register combined with the lower byte represents a 18-bit value, representing the measured aignot quality for the lot eyec amphibide. This measurement is made every 128 symbols.
co	nfiguration recisier 25 augress (74n) HX Signal quality 1 data trrebhold read (low)
ii	This register contains the lower byte file-1; of the measured signal quality of hit syec steplicate used for drop lock decisions. This register combined with the lower byte represents a 16-bit value, representing the measured signal quality for the bit sync amplitude. This measurement is made every 126 symbols.
	Confiduration receiter 32 acoress (78); RX Signal quality 2 acq threshold (HXSH)
Site Q - 7	This commol register combins the upper byte this (8-16) of the carrier phase ventence threshold used for acquisition. This register combined with the lower byte represents a 16-bit threatents value for carrier phase ventence measurement made during acquisition of each orderno dwell and to based on the choice of the base antence. This threshold is tooked with the bit sync threshold to registers 52 and 23 to declare acquisition. A higher value to this threshold will increase the probability of acquisition and takes alarm.
	Configuration register 31 aboness (7CH) by symal quality 2 acq threshold (low)
18 8 O - 7	This control register contains the lower byte bits (0-7) of the center phase vertence bineshold used for acquisition.
	Configuration heorter 32 address (808) HX Sighal Quality 2 aco read (8004)
Sks 5 - 7	This status register contains the upper byte bits (8-15) of the measured signal quality of the carrier phase variance used for exquisition. This register companed with the lower type generaliss a 16-bit value, representing the measured signal gradity of the currier phase consume. This measurement is made thering acquisition at each enterins deall and is based on the solution best anterins.
	Configuration register 33 address (831) fix signal quality 1 aco read (Low)
3its 0 - 7	This status register contains the lower byte bits (3-7) of the measured signal quality of the center phase variance used for acquisition. This recester combined with the lower byte generales a 16-bit value, representing the measured closel quality of the center phase variance. This measurement is made during acquisition at each amenta dwell and is based on the selected best amount.
	Configuration Register 31 address (888) ax Bisral Quality 2 data threshold (Hish)
816 C-7	This control register contents the upper byte bits (8-15) of the carrier phase varience threshold. This register combined with the lower byte regressrits a 18-bit threshold value for the carrier phase variance signal quality measurements much overy 126 symbols.
******************	Configuration register 25 acciness (8Ch) ax sisnal quality 2 data threshold (Low)
Nie 5-7	This control register contains the lower byte titls (0-7) of the carrier phase variance threshold. This register combined with the upper byte) represents a 16-bit threshold value for the carrier phase variance signal quality measurements made every 126 symbols.
	Configuration register 38 accress (90h) fix signal quality & data read (High)
B65 G-7	This status register contains the upper tyris bits (8-15) of the measured eignal quality of the camer phase variance. This register contained with the lower tyris highlatents a 18-bit value, of the measured carrier phase variance. This measurement is made avery 128 symbols.
	Configuration Redister 37 address (RAS) ra signal quality 2 data read (Low)
Hs 0-7	This register contains the lower byte bits (0-7) of the measured eignal quality of the center phase variance. This register combined with the regresents a 10-bit value, of the measured center phase variance. This measurement is made a vary 128 symbols.
	Configuration register acoress is (884) by Signal Duality 8-817 read
HS 9 - 7	This 8-bit register contains the bit sync emplitude signel quality measurement derived from the 16-bit 8H Sync signel quality value strong on the CR38-39 registers. This value is the result of the eignel quality measurement for the best antenns direk. The eignel quality measurement provides 256 levels of signal to note a measurement.

Best Averable Copy MED3894

	Reserved				
***************************************		CONFIGURATION REGISTES	3 40 ADDRESS SESERVE		************************
	Heserveo			***************************************	
······	CONFR	SURATION REGISTER 41 AL	Doress (A&A) Sed Searc	ICH TIME	***********
592 Q - 7		grammed with an 5-bit value w Haadar, Each till increment re			io sessich fer
***************************************	conf	ISURATION REGISTER 42 A	AZTORO (ASA) DEBPSK	SIGNAL	·······
8is 6 - 7	protocol operation.	ns an B-os value Indicating the or a date rate of 1 MDPS, und v detecting the medication typ	bettiment in the transmitted		
	CONF	KUPATION REGISTER 43 A	ODMESS (ACH) DOPSK	SHBRAL	
8ko-7	protoset coaration	ne the 8-bit value indicating th at a data rate of 3 bit(PS and) r detecting the modulation typ	e used in the transmitted i		
	CONFIGURAT	ION REGISTER 44 ADDRES	6 (86%) AX SERVICE FIE	LO (RESERVEO)	
Nise O - 7		sche hanneren instruten ach en Frances han een endal sal ein		ter the Header. The field is a	ecested in:
	CONFIGUR	iation register 45 acor	iess (84h) RX Data Lei	(HG)(H) HTG)	
8is 0 · 7		ins the detected bigher byte (b the lower byte molicates the s			isader. This
	CONFIBU	ration register as acce	ress (88h) Ax Data Le:	IGTH (LOW)	
84% O - ?		ns the detected lower byte of or byte indicates the number o			byte nam-
	CONFI	Guration register at a	DORESS (BCN) RX CRC1	6 (MIGH)	
Sets O · /	fower byte represe	re the soper byte bes (8 -15) one a 16-bit CEC 18 velve pick control bits at configuration re	ecting transmitted header.		
	COMP	Guration Register 46 a	DORESS (COL) AX CAC:	* (LOW)	
Ska 0 - 7	secret byte recress	nte the tower dyle dile (0-7) of ele e 16-bit CAC16 velse and condui die el acològicalism v	eding huremited header.		
			MS6	H2.1	
		RX_CR018	18 14 18 12 11 19	3 2 7 8 2 4 3 2 3 0	
		RX_CRC+8(H)GH)	768432	1 5	
		AX_CAC(8)LOW)		78\$432;0	
		Millio The monee CHCs unon the mode selection t			

Best Avallable Copy MSD3824

		·····	acoress (C4n) SFO (High)				
88% (F - 7	This S-St register contains the appear byte tots (S-15) of the SS-Li used for both the Lincomit and Hecenive header. This register combined with the Indeed byte registeration of the SED field.						
	CORRE	UKATON BEGISTER SO	aodress (CBH) SFO (Low)				
8Ke 9 - 7) of the SFO people for hoste that no 10-66 raises for the SFO tak	Francoid and Flaceire beauter. This L			
	CONFIDURA	oa is retender nom	iness (CCh) TX Bervice Fil	11.0			
ON 0-7 "		ev sid-8 esti stile bermmengi O e syekste et bissoris bna		snamitted in a Header. This field is			
	СОМЕЮВЕРАТОМ	REGISTER 32 ACCORESS	(1994) TX DATA LENGTH FIE	со (на н)			
90 to 0 · 7	combined with the lowe		est of cells ment at al alid to se	docodnod in the Hondox. This byte a data packet ICH 53/53 should no			
	CONFIGURATION	HEGISTEN 83 ADDRESS	(D4h) TX DATA LENGTH FIE	ro(row)			
88.0 - 7	combined with the high	ar byre endicares the numb		togenithed in the Header This byte te data pecket, including the MAC to modern to reset after SFO.			
	CONFIGUR	ation register 54 ad	DRESS (DSh) TX CRC18 (HIS	3 ()			
8820-7	combined with the lowe	r tiyre represents a 15-54 (led to the Needer. This register HSP3823 to protest the transmited Little of register address SE			
***************************************	CONFIGUR	ATION REGISTER 55 AC	DRESS (DCh) TX CRC16 (LO	% }			
Sks 0 - 7	bened with the higher b	ria represente a 18-bit CR		d for the Header. This register com P2824 to protect the transmitted I bits at register actions 92.			
			2555	£38			
		BK_CMC18	1514131211109878	543215			
		AX_CAC18HRGH)	78343210				
		AX_CAC+6(LCW)	789	048810			
		NOTE: The receive CRC1	& Phaid protects the lesowing lie	lite decembing			
		upon the Made Selection : Mode O CRC16 not used Mode 1 CMC18 postents N Made 2 CRC18 protects S					
		upon the Mode selection. Mode O CRC16 not used Mone 1 CMC16 porteous 8 Mode 2 CRC16 protects 8 Mode 2 CRC16 protects 8 Mode 3 CRC16 protects si	ere FO, and Langar Fleid	d Langer Fard			
362 O-7	CONFIGURATI	upon the MODE selection. Mode O CRC16 not used Mode C CRC16 portects S Mode C CRC16 portects S Mode C CRC16 protects S Mode C CRC16 protects S Mode S CRC16 protects S CN REGISTER SE ADDR The course for the Freemole	HI FO, and Length Field gnashig Held, Service Held, an EBB (EDH) TX PREALIBLE LE	d Langur Festa 1887 M programmatika up to 8 bits and rac			
366 Q - 7	CONFIGURATI	upon the MODE selection. Mode O CRC16 not used Mode C CRC16 portects S Mode C CRC16 portects S Mode C CRC16 protects S Mode C CRC16 protects S Mode S CRC16 protects S CN REGISTER SE ADDR The course for the Freemole	Lit FO, and Length Pield gagaing Field, Service Field, an Esse (ESIN TX PREAMBLE LE langist counter. This counter to	d Langur Festa 1887 M programmatika up to 8 bits and rac			
500 O - 7	CONFIGURATI	upon the MODE selection. Mode O CRC16 not used Mode C CRC16 portects S Mode C CRC16 portects S Mode C CRC16 protects S Mode C CRC16 protects S Mode S CRC16 protects S CN REGISTER SE ADDR The course for the Freemole	Lit FO, and Length Pield gagaing Field, Service Field, an Esse (ESIN TX PREAMBLE LE langist counter. This counter to	d Langur Festa 1887 M programmatika up to 8 bits and rac			

Best Averable (1993931 at 33884)

Absolute Maximum Ratings	Thermal information
Superly Violages	Thomas Research (Typical Rate 1) 624 (*Con)
more District in 183 Unitary State in Section	TOPP Peoples 80
RED Charleson Chart	Chest at 1932 sproft autoregraft sproft munistri
Operating Candillians	Marianum Jord Marian den Bertander (2) (2) (2007) Marianum Loud Terrander (2) (2) (2) (2) (2) (2) (2) (2) (2) (2)
Operating Volence Range 2007 to 3 50 V Operating Temperature Plance 40°C to 05°C	(Leed Type Chry)
ahaman kanahan man man kana a sa	the Characteristics
	Green Factor 45 (A) Career

CRUTTOM. Consense above them based in "Si subsectionates" Palogo" (Lé, quiun parmanent duringer) the device. They be a series only relay and consent is different at Prese of any other constitute above these indicated in the operational sections of this appendication of our appelled.

1. Will be consisted the companies of the property of the companies of the control of the contro

DC Electrical Specifications | Variable to the Society S. T. and the Society

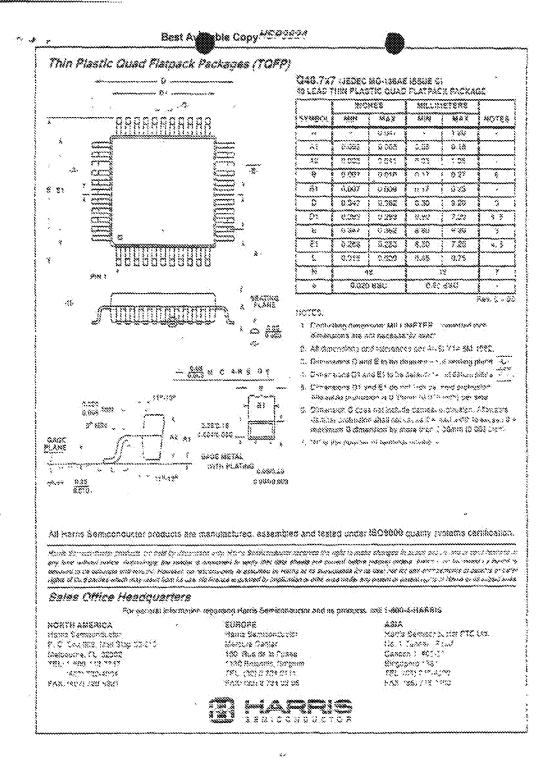
Pahameter	51880LL	Test comunicas	34104	2,43	KAR	UNITS
Pairian Swapily Gurrant	5,5,0	Y _{UK} = 3.39, OLA Frequency 22MHz (9) Nec 3, 3)		42	3.0	***************************************
этойу Римы Банаў Салык	10050	You a file. Collects New Localed	·····	····i	2.5	1884
npui teskeya Curani	1	V _{CC} ~ 849x, brost ~ 6V as V _{CC}	-10	1	7.0	36.2
Julius Leakage Coment	(5	ing a black lapse a by or high		***************************************	115	3,2
aginal One lapta Yoltoga	24	Med = Mar Min	3.7 (4.2)	***************************************	•	· ·
ogical Zero moni Yoliaga	V×	Vyy & Kest, MAX			35.55	- Y
agasi One Output Yolkige	Y 64	110, * - 1m / Vac * 680	V70-04	V00.5	,	
Legical Data October Vickeya	V ₀	10% • 300h. Vog a 5800	}		18,93	
rput Coppositions	C3,	CLK Frequency 18843. All measurements	1	\$	19	∂.F
Milyo Carrestones	Canal	Žindrovinosi si GARL T _A = 28°C. Alisa b	,		16	346

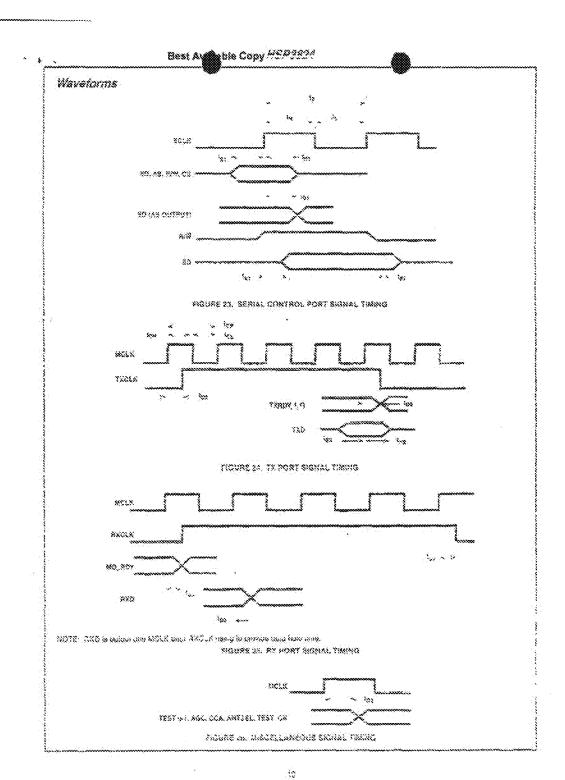
2. Output from SDSR $v_{1/20} \approx 6.9 + 3.7(v) = 0.76$. If $(v_{1}(v), v \approx v_{0}(v), 1 \times Freq. Example: <math>d \in v_{1}(v) \in 0.76$. It is is \$2.60 \times 7.3. Not be that, and observations of all including a not at any v_{1} processes when the observation of $v_{1}(v) \in V_{1}(v)$.

AC Electrical Specifications | Voc. x 3.0V to 5.0V a 10%, Ta x 40 ° to 50° (Note 4)

	\$	33%942]	
Parameter	EYMBOL	60103	XXX	OMITS.	
Like Propert (BELK)	i ben	(28		į <u>1</u> 25	
(XPS (ECX)	ize.	9		55	
LK Low (MCLK)	t ₃₃	3 3		1 88	
Selviji Tima is MCLX (TXD)	192	10		98	
Hold Time from MOLK (FXO)	144	20 (116	
ICCK Glack Feriod	j (p	DOSAS OF NICEK		- 6k	
FOLK Mign	,	\$0	•	46	
SCAL Com	ξ.	30	,	:#\$	
Setup to SCCK (DD, AB, WW, CD)	ist	\$\$	^	62.	
1000 ramp from SCEN (SCE App. 1979) US1	<i>\\</i>	20		:48	
D _{oug} ther SOLF	254		34	-3	
Coloni English of School A.W. Hotel	i te,	\$ <u>.</u>	20	in think in	
jangan dikonin di SS sinta S-w Cow	\$ 55%	}	Αs	100,150,000	
COCCA, TYROY, L.C. CACCA CACCA	*	3	36	1 1	
SICLA, MOURO , AND SOM MICLA	933		33	1 10	
OFSTALL COLD AGO WAS 1803 S	2-12	1	267	, m3	
SEETE TEST CS					
333 C 73 C 73 C 75 C 75 C 75 C 75 C 75 C			15	180 (F1986) D. G	

- in green in incrementation, where it was not because growing provide grows as the point of the green of the second
- S. Not trained, and cravitationers at male destign and at incompartment to begin.
- Meanomet from Cylin Cu.





Best Avallable OSSP3234 of AAMH?

Absolute Meximum Ratings

Regard American 7 the Input Companies 1200 in Section 2018 to 40 20 20 40 80 RFO Consideration 1200 in Section 2018 in Section

Operating Conditions

Operang sangs France 270 to 45 th Operang Temperatur Pangs 2007 to 37 to 37 to

Thermal Information

(Leed Tips Only) Die Characteristics

ken trans and a second and a second second second

CHI FATH. Colorado Asimo Para valad sa Abra da bispanten Patran non como permando destados es los que estas o xunço men spino de o negên que el Patra de Calada Colorada de Calada Colorada Colorada de Calada Colorada Colorada de Calada Colorada Co

MOTE:

7. Typila make under the orimporated mountains an evaluation PC board in healest,

DC Electrical Specifications | vigo 139 to 5.09 to 40f to 50fc

FARAKETEE	SYMBOL	TEST CONDITIONS	83333	943	&AX	UNITS)
Power Supply Current	5009	You = 3.5Y, GLN Frequency 4xiding Priciple 8.01		88	78	mA.
Sea mendane MA rapia in vanan	NAME OF THE PARTY	Annon managaran	*****	-		

See pravious DO table to remaining DO specifications

\$275°

- B. College local stope, here = \$3 , \$7,0; + \$75 7,750, \$2 = 7600, \$2 Figure 5,60006, \$3 4,7550 + \$75 1,5664855 = 111
- 8. Not listed. But characterized at initial design and coops measuragelyn changes.

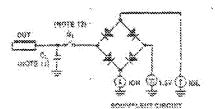
AC Electrical Specifications | vov. o.a.v. rolativity and rolations right

	648442		
Syrbol	8184	Kax	UNITS
ķķ	22.8		٠,
\$1 5 4	š		રેલફ
ડેઇ.	,		:255
ću,		**	:23
\$73		52	.^\$
⁵ 04		έλ	73
^			¥
	\$2 \$4 \$5 \$5	\$768QL M66 \$65 \$2.5 \$46 \$ \$5 \$ \$65 \$2 \$75	\$7680L M66 863 103 623 104 3 105 4 105 2 105 2

NOTE

40. AC sets Lemonres (IV) T₁ = Net T₂ = 2mA, and t₂ = 4mA, input reference level at square 1.59. Test V₂ = V₃ = V₃

Test Circuit



ZSTOKE

- 3 C. Strephistings Statement and Hill Companies on the
- THE SPRINGS & COUNTY IN LINE SPORTS

ENDINES IO: 1882 FOVO CINCINA

Unclassified

MASSACHUSETIS INSTITUTE OF TECHNOLOGY LINCOLN LABORATORY

Faper No. Date 29 October 1979

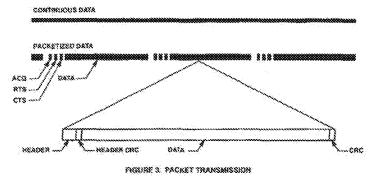
Subject: Orthogonal Signalling . . . BOK and DPSK

Author: J. R. Cafarella

This is a Working Paper transmitted for your information. It contains information of a tentative mature and how not been classed for dissemination outside ASN/XW2-NIS. Any further dissemination of the information requires approval by both the Lincoln Laboratory Project Leader and ASU/X80-NIS.

This work is being performed under Als Free Contrart Mo. F19628-80-C-0002 and is uponsored by Asn/SNQ-NIX.

Unclassified



References

For intensil documents available on the internet, see web site http://www.intensit.com/

- [11] The 2.4GHz ISM band has been called the Junk band because it is already contaminated by over emissions. Years ago, 2.43GHz was ellocated to the microwave over and it was fell that no one else would ever want to co-occupy this band. As pressure to allocate more spectrum to communications was fait, the FCC sat up raise for unitipersed instrumentation, Scientific and Medical (ISM) operation in this "wortheast" band.
- [2] Remember the days of type-miters where typing a whole page without arror was a trying superience. The limit word processor that allowed you to look over and correct each sentence before committing it so paper was a real breakthrough.

All intensit products are manufactured, assembled and tested utilizing ISO8000 quality systems. Intensit Composition's quality certifications can be viewed at website <u>preventangles and assembles socially</u>.

instances products are sound by description only. Interest Congression instances the right to make distingue in closely design another specifications at any time without notice.

Accordingly, the residence conditioned in marify that time acrease are concerned before abouting orders. Information burneling by interest is bettermed to be according and religious. From any congressionality is passioned by interest or as autocoldaries for its uses not for any infragrances or passions or passions or passion and in the according any control by implications or otherwise under any passion or passion defined as infragrances or passion of the according to the according to the passion of the according to th

For information regarding Interest Corporation and its products, see web site: www.interest.com

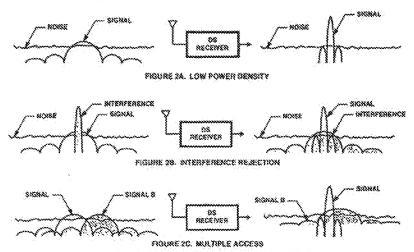
Sales Office Headquarters

NORTH AMERICA Merid Corporation 3401 Paint Bay Fig. Paint Bay, Fig. 32803 TEL: (321) 724-7300 FAX: (321) 724-7340 EUROPE Intend SA Record Center 100, Rue de la Fusea 1120 Brussein, Reigion TEL (32) 2.724.2111 FAX: (33) 2.724.23.05 ASIA Intendiției. SF-2, SS, Soc. 1, Chlan-kao North, Tojasi, Talvani (Os Republic of China TEU, 1884-3-2511-3-508 FAX: 2884-2-2113-3-508

3 inters

Rembrandt Wireless

Ex. 2012



PIGURE 2. DIRECT SEQUENCE SPREAD SPECTRUM PROPERTIES

Finally, OS spread spectrum can allow more than one user to occupy the same channel through a teature called multiple access. Each DS receiver colleges only correlated signals to the data bandwidth. Other, non correlated signals will remain apread in this step. When the desired signal is liftered to the signal bandwidth, only a small fraction of the undecired signal remains. See Figure 2C.

The lerm packet radio or packet communications is common where the communications medium is not wall controlled. There are numerous reasons why a radio communications link may be interrupted, such as the microwave oven. [1] The microwave oven radiates in the middle of the ISM band with a 50% duty cycle and a pulse rate locked to the power line. Thus it is off for 8ms every 16ms. These off periods allow the transmission of bursts (or packets) of 1000 bytes at a time. Frequency hopping also means that the radio communications is interrupted every 400ms while the sending and receiving radios are returned. The breaking up of a large block of data into small "packets" is a common technique in communications to insure that error free communications can take place even with interruptions. [2] If the medium is corrupted intermittently, a large block of data will never make it through without errors. In the packet technique this block is broken into small packets that each have some error detection bits added. Then, if an error is detected, a retransmission of the small packet that was complete will not unduly burden the network. This packet communications technique has short control packets that check to see if the medium is clear, the other end is ready to receive and, to request a retransmission if a packet did not get through correctly. See Figure 3. All of this requires some

overified expense that induces the net system throughout. Packet length can be optimized to minimize overhead white insuring the greatest throughput with data integrity.

When continuous data is packetized, the instantaneous rate must increase since the time allowed for data transmission is reduced. This allows time for the packet protocol interchange, packet headers and other overhead. Packet communications can be used with various access protocols such as carrier sense multiple access (CSMA) or time division multiple access (TDMA), CSMA allows does estimper and , another immuno automorphism each communicator to first establish that the medium is not busy. It then establishes the link with an interchange consisting of a request to send (RTS), followed by a clear to send (CTS), the data packet and acknowledgment or not (ACK/NAK). YOMA allows synchronous communications where each user is allocated a time slot to communicate in. The network averhead in this scheme is in the wested time when some users have nothing to send and in the packets from the controller necessary to allocate the time slots.

The combination of spread spectrum and packet sommunications for the 802.11 wireless local area networks above robust communications in a provided and notay leand.

Introduction

There has been some controversy recently as to the performance characteristics of Differential-Phase-Shift Keyling (DPSK) compared to Binary-Orthogonal Keyling (BOK). The purpose of this memo is to clarify the comparison of DPSK and BOK. It will be shown that DPSK can be interpreted as a form of BOK. When considering Doppler performance, we shall find that the question is how does one choose an orthogonal pair of signals which remain orthogonal when Doppler shifted.

DPSK as BOX

The use of Binary-Orthogonal signaling is well known; a common example is Frequency-Shift Keying. A standard means for reception of BOK is shown in Fig. 1, and is refered to as "mark-space metched filtering". The essential feature of BOK is that, at the instant that the true channel is producing the maximum signal, the other channel signal component is zero.

Differential-Phase-Shift Keying is a commonly used signaling technique which has a variety of interpretations, which leads to some confusion. In DPSK the data is represented as 0 or a differential carrier phase between successive transmitted bit waveforms. One form of demodulation for DPSK is shown in Fig. 2, and refered to as "delay and multiply." When using this technique, the interpretation of DPSK which is often invoked is that it is a differentially coherent antipodal decision, but there is some problem with the concept of



differential coherence. Another community used form of DPSK demodulation is shown in Fig. 3. Here the presence or obsence of a phase flip between two bits is detected by using mark-space filtering with two-bit-long structures. This implimentation shows that successive bits of information are obtained as the result of binary-orthogonal decisions. The most reasonable interpretation of APSK is that it is, in fact, a binary-orthogonal signal which is two bits long. If one compares the bit-error-probability curves for OPSK and BOX (1.c., FSK) one finds the same functional form with a three decisel shift in signal-to-noise ratio due to the doubled energy in two bits. If we shorten the DPSK bits by one half, the BER characteristics of BOX and DPSK are identical, but the data rate for DPSK is twice that of BOK. The results of this section are, of course, for zero Doppler shift. In the next section, we will consider the Doppler performance of BOK, and show that the means by which two signals are made orthogonal is important.

Dopoler Performance of BOX

The realization that DPSK is a form of BOK signaling shows one means by which we may generate a pair of orthogonal waveforms: choose one waveform arbitrarily and generate the second waveform from the first by introducing a phase flip in the center. Thus, the integral of the product of the two waveforms is zero, which is what we mean by orthogonality. In general we may form an orthogonal pair by choosing

$$S_0(t)$$
 arbitrary (1)
 $S_1(t) = S_0(t)^*W(t)$
(where $\int W(t) dt = 0$)

We will first consider $S_{0}(t)$ and W(t) to be binary codes phase modulated onto a carrier. We may consider a situation in which a zero is sent, that is $S_{0}(t)$ is transmitted. An error is obtained when

the output of the matched filter for $S_1(t)$ is larger than the output of the filter matched $S_0(t)$. At zero Doppler this occurs when a moise spike is large enough compared to the signal to cause this condition. At large Doppler shifts, the output of the S_0 matched filter is lower than at zero Doppler, so that less noise is required to Cause an error.

$$\int S_0(t) S_0(t) e^{(j\omega t)} dt = \int e^{(j\omega t)} dt$$
(where we have assumed $S_0^2 = 1$)

Notice that the degradation of the S_0 matched filter when a zero is sent is independent of the waveform chosen. The degradation of this output in dB is not sufficient to describe the signal-to-noise performance since this is not the only effect produced by the Coppler shift. The second effect we must consider is that the filter matched to S_1 will not truly be a null for large Doppler. The output of the S_1 matched filter when a zero is sent is

$$\int_{S_0}(\varepsilon) S_1(\varepsilon) e^{(j\omega t)} d\varepsilon = \int_{W}(\varepsilon) e^{(j\omega t)} d\varepsilon$$
 (3)

We see from this that the degradation of ROK with Deppier depends on how the second waveform was made orthogonal to the first. In particular, it depends on the Fourier transform of W(t).

[it should be noted here that the above statements are restricted to waveforms which have no range-Doppler coupling, i.e., no second derivative of phase with respect to time. The reason for this is that such waveforms when subjected to Doppler shift move the position of the correlation peak, and while the amplitude at the zero-Doppler time position behaves as described in Eq. 2, the amplitude of the time-shifted correlation peak might not be significantly reduced. A familiar example of this situation is the case of linear FM modulation. In general one must consider the ambiguity functions of the waveforms

and their cross-ambiguity function in order to understand the Doppler performance of arbitrary waveforms.]

We might now consider the choice of W(t). We have above narrowed the discussion to binary-coded waveforms. This is particularly convenient from a hardware point of view because the generation of S_0 . W, and their product can be done in the digital portion of the system, and only the resulting baseband waveform need be modulated onto a corrier. We shall not consider at all the means by which S_0 is selected, rather we shall concentrate on the choice of W. The code for S_0 is assumed to contain $H*2^k$ bits. It is possible to systematically explore the characteristics of waveforms orthogonal to S_0 by choosing an orthogonal set of functions for W. An obvious choice of functions would be the Walsh functions, WAL_1 through WAL_{2N} , which would generate H*1 waveforms orthogonal to S_0 . For our discussion, however, we shall consider the lesser number of orthogonal functions of N bits, R_1 through R_2 , the Rademacher functions. The first few Rademacher functions are shown in Fig. 4.

The performance of a BOX system which generates 5, by multiplying 5, by R, is limited in Doppler performance as shown in Fig. 5. Assuming that a zero is sent, we see that the output of the mark filter has risen to equal the output of the space filter at a Coppler shift significantly below the noil frequency predicted by Eq. 2. The system becomes unuseable at this point independent of signal-to-noise ratio. The peak of the spectrum of the Rademacher functions occurs at higher frequencies for the higher-order functions as shown in Fig. 6. so that we might expect the best Coppler performance from a system which uses $R_{\rm k}$ to generate $S_{
m k}$ from $S_{
m k}$. Thus, it would be desirable to crease 5, by complimenting every other bit of 5, rather than complimenting the second half. As a practical matter, it is only necessary to choose the order of the Rademacher function to be high enough that the mark filter output does not rise significantly before the first null for the space filter. All BOK systems using higher-order Rademacher functions would have the performance predicted by Eq. 2.

Another means for achieving BOK performance is to generate a quasiorthogonal pair of signals by randomly choosing both 3, and S₁. In this
case one would expect that the Doppler shift would never cause one of
the signals to strongly resemble the other. The problem with such a
system is that the random nature of the signals does not constrain the
cross-correlation of the waveforms to be small except in the average
sense. Thus, it is likely that unpredicted degradation might occur even
at zero Doppler due to chance correlation.

Effect of Chirped Carrier

The above results were for waveforms with no range-doppler coupling. If a combination of PH and chirp are used, it is necessary to consider that the correlation spike for a doppler-shifted signal moves in time relative to a zero-doppler spike. For a linear FH waveform with no phase flips the correlation peak occurs at a shift of vT/8 with an amplitude reduced by 1-v/8, where 8 is the chirp bandwidth; T is the chirp duration, and v, the doppler shift, is less than about 8/2. For a chirp/PSK waveform the amplitude degradation is given approximately by 1-vH/8, where h is the number of chips per bit. This degradation is faster than the simple chirp, but can be considerably slower than the sin (2*vT*/2*vT) degradation for PSK with no chirp.

In the previous sections we have considered the Coppler degratation of the correct channel to be the same for all waveforms, and focused on the behavior of the incorrect channel with Coppler to predict performance. We now see that an effect of a chirped carrier can be to maintain the correct-channel output at a high level for large Coppler shifts than predicted by Eq. 2.

Distribution

IFF Study Group

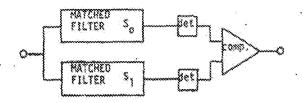


Fig. 1. Mark-Space Filter for BOK




Fig. 2. Delay and Multiply DPSK Demodulation

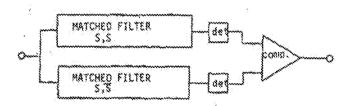
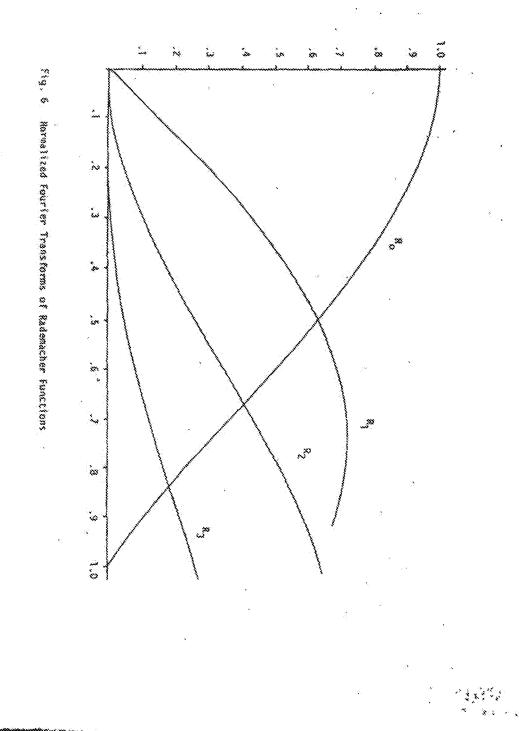


Fig. 3. Mark-Space DPSK Demodulation



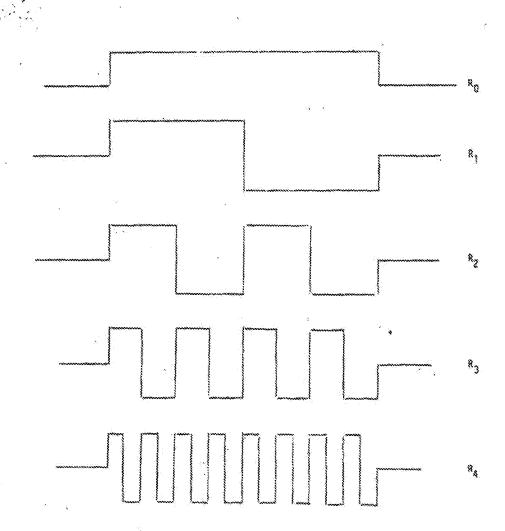


Fig. 4. Rademacher Functions

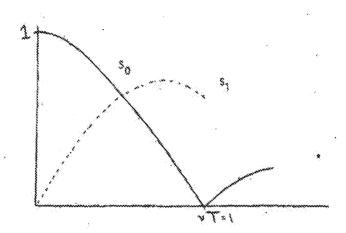
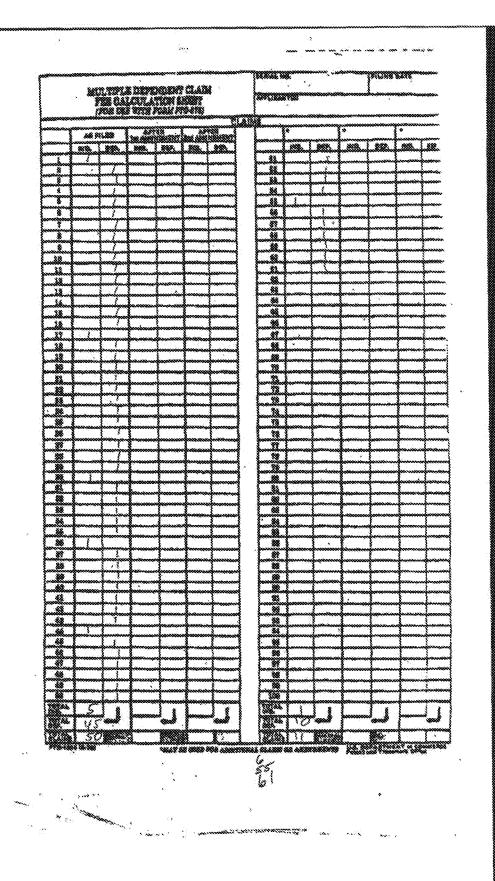


Fig. 5. Doppler Outputs for $S_1 = S_0 \cdot R_3$ wa (11) 01 BOK

istorium	***************************************		NO. 4400000000000000000000000000000000000	*************		***********************	***************	N	oplication o	r Dook	edmulf la	
0000000	PATENT /	IPPLICATIO Effo	IN FEE C			ION RECC	RD		819	Š	46	
		CLAIMS A	S FILED - olumn 1)	PART		amos 2)	\$86	ALL.	ENTITY	08		THAN ENTITY
FOR		NVMBE	R FILED		NUMBER	EXTRA	RAT	£	FEE		RATE	FEE
BASI	C FEE			***********					385.00	CR		770.00
701/	LCLAIMS		_ mm	s 20 «	*41	/	x\$1	æ		OR	x\$22≈	902
~~~~~	PENDENT CLA		<u>Z</u>	#3 <b>*</b>	<u>:</u>	***************************************	×40	×		OR	x80=	321)
**********	***************************************	ENT CLAIM PRE	SENT	***************************************	***************************************		+13	)== 	•	OR	+260=	
* ##	e difference in co	kumm 1 is less them t	oara, enter "O"	in column	2		303	AL.	***************************************	OR	TOTAL	7922
,,,,,,,,,,,,,,,,,,,,,,,,,,,,,,,,,,,,,,,	,,,,,,,,,,,,,,,,,,,,,,,,,,,,,,,,,,,,,,,	CLAIMS AS (Column 1)	AMENDEC	(Co	ktwo 2)	(Column 3)	SW	ALL	ENTITY	QR		r than Entity
AMENDMENT A		CLAIMS REMAINING AFTER AMENOMENT		NU PRE	SHEST IMBER VIOUSLY D FOR	PRESENT EXTRA	RAT	Œ	AODI- TIONAL FEE		RATE	ADDI- TIONAL FEE
	Total	•	Minus	**		20	x\$1	*		OR	x\$22≈	
386	independent	*	Minus	•••	***************************************	*	x40	**		OR	x80≈	
·····	FIRST PRE	SENTATION OF	MULTIPLE	DEPE	VDENT ÇL	AIM	+13	)æ		OR	+260=	
		(Column 1)		(Co	dumn 2)	(Column 3)	TO TICOA	TAL	***************************************	OR ,	TOTAL LODIT FEE	
2 2 2 2 3		CLAIMS REMAINING AFTER AMENDMENT		PRE	SHEST IMBER VIOUSLY ID FOR	PRESENT EXTRA	RAI	E	ADDI- TIONAL FEE		RATE	ADDI- TIONAL FEE
amendment	Total	ंक :	Minus	**		æ	x\$1	1 305	***************************************	OR	x\$22=	
£	Independent	*	Minus	***		*	×40	pzz :		OR	x80=	<b></b>
<b>«</b>	FIRST PRE	SENTATION OF	MULTIPLE	DEPE	VOENT CL	AIM	+13	)æ	***************************************	OR	+280=	
		(Column 1)		<b>(C</b> €	dumn 2)	(Column 3)	TO ADDIT.	TAL	,,,,,,,,,,,,,,,,,,,,,,,,,,,,,,,,,,,,,,	OR.	YOYAL AOOIT, FEE	
u Z		CLAIMS REMAINING AFTER AMENDMENT		PRE	3HEST IMBER VIOUSLY IO FOR	PRESENT EXTRA	RAT	Œ	AODI- TIONAL FEE		RATE	ADDI- TIONAI FEE
amendment	Total	٠	Minus	**	22442222	×	x\$1	×	······	OR	x\$22=	<b></b>
	Independent	*	Minus			=	X40	  st:	***************************************	OR	x80=	
		SENTATION OF	************************		*****	****************	+13		***************************************	OR	+260=	<b></b>
****	he entry in odk he "Highest Nut he "Highest Nut he "Highest Nut	nn 1 is less than th hiber Previously Pe hiber Previously Pe ber Previously Pak	e entry in con id for in Thi id for in Thi id for Mass	UNN 2. W IS SPACE IS SPACE	rite "V" in coli E is less then E is less then Visini in the	oma 3. SO, emer "20." 3. enter "3." Nother combo	ADDIT.	PEE	nelate has w	OR	TOTAL ADDIT: FEE	

**Rembrandt Wireless** 

k. 2012



# Thomson Innovation Patent Export, 2016-06-02 03:50:54 -0500

## **Table of Contents**

1. US5982807A High data rate spread spectrum transceiver and associated methods

### Family 1/1

# 13 record(s) per family, collapsed by 7 record(s)

Record 1/7 US5982807A High data rate spread spectrum transceiver and associated methods

Publication Number: US5982807A 19991109

Title: High data rate spread spectrum transceiver and associated methods

**Title - DWPI:** High data rate spread spectrum transceiver has baseband processor and interconnected radio circuit modulator for spread spectrum; PSK modulating information for transmission via radio circuit, and includes at least one modified Walsh code for reducing average

DC signal during AC sig

Priority Number: US1997819846A

Priority Date: 1997-03-17

Application Number: US1997819846A

Application Date: 1997-03-17 Publication Date: 1999-11-09

IPC Class Table:

IPC	Section	Class	Subclass	Class Group	Subgroup
H04B000140	Н	H04	Н04В	H04B0001	H04B000140
H04B0001707	н	H04	H04B	H04B0001	H04B0001707
H04J001300	Н	H04	H04J	H04J0013	H04J001300
H04J001312	н	H04	H04J	H04J0013	H04J001312
H04L002718	Н	H04	H04L	H04L0027	H04L002718
H04L002730	н	H04	H04L	H04L0027	H04L002730
H04Q000732	Н	H04	H04Q	H04Q0007	H04Q000732

# IPC Class Table - DWPI:

IPC - DWPI	Section - DWPI	Class - DWPI	Subclass - DWPI	Class Group - DWPI	Subgroup - DWPI
H04B000140	Н	H04	H04B	H04B0001	H04B000140
H04B0001707	Н	H04	H04B	H04B0001	H04B0001707
***************************************		***********************	**********************	*****************************	

Rembrandt Wireless

Ex. 2012

Apple Inc. v. Rembrandt Wireless Technologies, LP, IPR2020-00033 IPR2020-00036 Page 00091 Page 91

H04J001300	Н	H04	H04J	H04J0013	H04J001300
H04J001312	н	H04	H04J	H04J0013	H04J001312
H04L002718	Н	H04	H04L	H04L0027	H04L002718
H04L002730	Н	H04	H04L	H04L0027	H04L002730
H04Q000732	Н	H04	H04Q	H04Q0007	H04Q000732
H04B000169	Н	H04	H04B	H04B0001	H04B000169

Assignee/Applicant: Harris Corporation, Palm Bay, FL, US

JP F Terms: JP FI Codes:

Assignee - Original: Harris Corporation

Any CPC Table:

	Туре	Invention	Additional	Version	Office
	Current	H04J 13/0048	-	20130101	EP
	Current	H04B 1/707		20130101	EP
	Current	H04J 13/12		20130101	EP
- 3	Current	H04L 27/18		20130101	EP

ECLA: H04J001300B7B | H04B0001707 | H04J001312 | H04L002718 | T04J001300B7B | T04J001312

Abstract:

A spread spectrum radio transceiver includes a high data rate baseband processor and a radio circuit connected thereto. The baseband processor preferably includes a modulator for spread spectrum phase shift keying (PSK) modulating information for transmission via the radio circuit. The modulator may include at least one modified Walsh code function encoder for encoding information according to a modified Walsh code for substantially reducing an average DC signal component to thereby enhance overall system performance when AC-coupling the received signal through at least one analog-to-digital converter to the demodulator. The demodulator is for spread spectrum PSK demodulating information received from the radio circuit. The modulator and demodulator are each preferably operable in one of a bi-phase PSK (BPSK) mode at a first data rate and a quadrature PSK (QPSK) mode at a second data rate. These formats may also be switched on-the-fly in the demodulator. Method aspects are also disclosed.

Language of Publication: EN

# INPADOC Legal Status Table:

Gazette Date	Code	INPADOC Legal Status Impact
2009-01-02	AS	-
Description: ASSIGNMENT XOCYST ASSIGNOR:CONEXANT, INC.; REEL/FF	TRANSFER AG L.L.C.,DELAWARE ASSI (AME:022043/0591 2008-10-16	IGNMENT OF ASSIGNORS INTEREST;
	:	:
2008-10-27	AS	-
•	NT, INC.,CALIFORNIA RELEASE BY SEC Y, N.A. (FORMERLY, BANK OF NEW YOF 7	
2008-08-28	AS	-
·	PANVIRATA, INC., NEW JERSEY CONFIF I; INTERSIL AMERICAS, INC., REEL/FRAI	<u> </u>
2007-05-09	FPAY	+
Description: FEE PAYMENT		
2007-01-31	AS	-
	CORPORATION, FLORIDA RELEASE E STON, AS COLLATERAL AGENT; REEL/F	5
2006-11-20	AS	-
Description: ASSIGNMENT BANK OF ASSIGNOR:CONEXANT, INC.; REEL/FF		inois security interest;
	;	:
2005-11-01	AS	-
Description: ASSIGNMENT CONEXA INC.; REEL/FRAME:016937/0061 2004	NT, INC.,NEW JERSEY CHANGE OF NA -05-28	ME; ASSIGNOR:GLOBESPANVIRATA,
2005-07-25	AS	-
	PANVIRATA, INC.,NEW JERSEY ASSIGN REEL/FRAME:016561/0550 2003-07-15	NMENT OF ASSIGNORS INTEREST;
	:	
2005-07-25	AS	-
-	PAN VIRATA, INC., NEW JERSEY ASSIG REEL/FRAME:016561/0040 2003-07-15	NMENT OF ASSIGNORS INTEREST;
***************************************	***************************************	***************************************

2003-05-08	FPAY	÷				
Description: FEE PAYMENT						
2002-09-24	RF	-				
Description: REISSUE APPLICATION F	FILED 2002-11-09					
1999-11-08	AS	-				
Description: ASSIGNMENT CREDITS ASSIGNOR:INTERSIL CORPORATION;	UISSE FIRST BOSTON, AS COLLATERAI REEL/FRAME:010351/0410 1999-08-13	L AGENT, N SECURITY INTEREST;				
1999-09-27	AS	-				
Description: ASSIGNMENT INTERSIL CORPORATION, FLORIDA AMEND TO ADD PROPERTIES RECORDED ON REEL 10247, FRAME 0043.; ASSIGNOR:HARRIS CORPORATION; REEL/FRAME:010884/0394 1999-08-13						
1997-09-19	AS	-				
Description: ASSIGNMENT HARRIS C ASSIGNOR:SNELL, JAMES LEROY; REI	CORPORATION, FLORIDA ASSIGNMENT EL/FRAME:008728/0769 1997-08-11	r of Assignors Interest;				

Post-Issuance (US): REIS Reissue Statement 2002-09-09 2002 2002-09-24 2002 Re. S.N. 10/005,843 Ex. Gp.: 2734 | REIS Reissue Statement 2008-04-08 2008 RE040231 Reassignment (US) Table:

Assignee	Assignor	Date Signed	Reel/Frame	Date				
CONEXANT INC.,NEWPORT BEACH,CA,US	BANK OF NEW YORK MELLON TRUST COMPANY, N.A. (FORMERLY, BANK OF NEW YORK TRUST COMPANY, N.A.)	2008-10-17	021731/0845	2008-10-27				
Conveyance: RELEASE BY S	SECURED PARTY (SEE DOCUM	MENT FOR DETAILS	).					
Corresponent: HAW-MINN LI	Corresponent: HAW-MINN LU 9645 SCRANTON ROAD, SUITE 140 SAN DIEGO, CA 92121							
XOCYST TRANSFER AG L.L.C.,WILMINGTON,DE,US	CONEXANT, INC.	2008-10-16	022043/0591	2009-01-02				
Conveyance: ASSIGNMENT	OF ASSIGNORS INTEREST (SI	EE DOCUMENT FOR	R DETAILS).					
Corresponent: MCDONNELL BOEHNEN HULBERT & BERGHOFF LLP 300 SOUTH WACKER DRIVE ROBERT J. IRVINE III CHICAGO, IL 60606								
GLOBESPANVIRATA	INTERSIL CORPORATION	2008-08-27	021450/0637	2008-08-28				

INC.,RED BANK,NJ,US				
	INTERSIL AMERICAS, INC.	2008-08-27		•
Conveyance: CONFIRMAT	ORY ASSIGNMENT			*******************************
Corresponent: PATRICIA E	DAILEY 100 SCHULZ DRIVE CON	EXANT SYSTEM	S, INC. RED BANK, N	J 07701
		:		
BANK OF NEW YORK TRUST COMPANY N.A.,CHICAGO,IL,US	CONEXANT, INC.	2006-11-13	018545/0298	2006-11-20
Conveyance: SECURITY IN	NTEREST (SEE DOCUMENT FOR	R DETAILS).		
Corresponent: WALTER G	. HANCHUK CHADBOURNE & PA	ARKE LLP 30 ROC	KEFELLER PLAZA N	EW YORK, NY 10112
CONEXANT INC.,RED BANK,NJ,US	GLOBESPANVIRATA, INC.	2004-05-28	016937/0061	2005-11-01
Conveyance: CHANGE OF	NAME (SEE DOCUMENT FOR E	ETAILS).		
Corresponent: SAM TELPS	SLACKY SB4-407 9868 SCRANTO	ON RD. SAN DIEG	O, CA 92121	
GLOBESPANVIRATA INC.,RED BANK,NJ,US	INTERSIL CORPORATION	2003-07-15	016561/0550	2005-07-25
Conveyance: ASSIGNMEN	T OF ASSIGNORS INTEREST (S	EE DOCUMENT F	FOR DETAILS).	
Corresponent: SAM TALPA	ALATSKY SB4-407 9868 SCRANT	ON RD. SAN DIE	GO, CA 92121	
	:			
GLOBESPAN VIRATA INC.,RED BANK,NJ,US	INTERSIL CORPORATION	2003-07-15	016561/0040	2005-07-25
Conveyance: ASSIGNMEN	IT OF ASSIGNORS INTEREST (S	EE DOCUMENT F	FOR DETAILS).	
Corresponent: SAM TALP/	ALATSKY SB4-407 9868 SCRANT	ON RD. SAN DIE	GO, CA 92121	
		:		
INTERSIL CORPORATION,PALM BAY,FL,US	CREDIT SUISSE FIRST BOSTON, AS COLLATERAL AGENT	2003-03-06	018826/0359	2007-01-31
	Y SECURED PARTY (SEE DOCU		,	
	PKINS CHADBOURNE & PARKE			YORK, NY 10112
INTERSIL CORPORATION,PALM BAY,FL,US	HARRIS CORPORATION	1999-08-13	010884/0394	1999-09-27
Conveyance: AMEND TO A	ADD PROPERTIES RECORDED (	ON REEL 10247, F	RAME 0043.	
	ADD PROPERTIES RECORDED OF THE PROPERTY AND THE PROPERTY		*************	N, MA 02110-2804

CREDIT SUISSE FIRST BOSTON AS COLLATERAL AGENT,NEW YORK,NY,US	INTERSIL CORPORATION	1999-08-13	010351/0410	1999-11-08			
Conveyance: SECURITY IN	ITEREST (SEE DOCUMENT FO	R DETAILS).					
Corresponent: CRAVATH, NEW YORK, NY 10019	SWAINE & MOORE CHIANN BA	AO WORLDWIDE P	LAZA, 44TH FLOOR 8	325 EIGHTH AVENUE			
HARRIS CORPORATION,PALM BAY,FL,US	SNELL, JAMES LEROY	1997-08-11	008728/0769	1997-09-19			
Conveyance: ASSIGNMENT OF ASSIGNORS INTEREST (SEE DOCUMENT FOR DETAILS).							
Corresponent: ALLEN, DYE	ER, DOPPELT, MILBRATH ET A	L. CHRISTOPHER	F. REGAN, ESQ. 255	S. ORANGE AVE.,			

Maintenance Status (US):

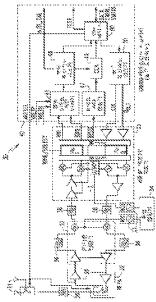
Litigation (US):

Opposition (EP):

License (EP):

**EPO Procedural Status:** 

# Front Page Drawing:



Assignee - Current US: CONEXANT INC.

Record 2/7 EP1401114A3 High data rate spread spectrum transceiver and associated methods | Bandspreizender Sendeempfänger mit hoher Übertragungsgeschwindigkeit und zugehörige Verfahren | Emetteur récepteur à spectre dispersé avec débit élevé et procédés associés

Publication Number: EP1401114A3 20040519

EP1401114A2 20040324

**Title:** High data rate spread spectrum transceiver and associated methods | Bandspreizender Sendeempfänger mit hoher Übertragungsgeschwindigkeit und zugehörige Verfahren | Emetteur récepteur à spectre dispersé avec débit élevé et procédés associés

Title - DWPI:

Priority Number: US1997819846A | EP1998103451A

Priority Date: 1997-03-17 | 1998-02-26 Application Number: EP200322554A

Application Date: 1998-02-26 Publication Date: 2004-05-19

IPC Class Table:

IPC	Section	Class	Subclass	Class Group	Subgroup
H04B000140	Н	H04	H04B	H04B0001	H04B000140
H04B0001707	Н	H04	H04B	H04B0001	H04B0001707
H04J001300	Н	H04	H04J	H04J0013	H04J001300
H04J001312	Н	H04	H04J	H04J0013	H04J001312
H04L002718	н	H04	H04L	H04L0027	H04L002718
H04L002730	Н	H04	H04L	H04L0027	H04L002730
H04Q000732	Н	H04	H04Q	H04Q0007	H04Q000732

IPC Class Table - DWPI:

Assignee/Applicant: HARRIS CORPORATION, Melbourne, FL 32919, US, 02197180

JP F Terms: JP FI Codes:

Assignee - Original: HARRIS CORPORATION

Any CPC Table:

Туре	Invention	Additional	Version	Office
Current	H04J 13/0048	-	20130101	EP
Current	H04B 1/707		20130101	EP
Current	H04J 13/12		20130101	EP
Current	H04L 27/18		20130101	EP

ECLA: H04J001300B7B | H04B0001707 | H04J001312 | H04L002718 | T04J001300B7B | T04J001312

7

Rembrandt Wireless

Ex. 2012

#### Abstract:

A method of generating an rf signal for transmitting binary information in a packet format including a header field followed by a data field. The method comprises the steps of:

- * spread spectrum encoding a sequence of first data symbols from said binary information within said header field by combining said first data symbols with a spreading sequence generated at a predetermined chip rate;
- * encoding a sequence of N-bit second data symbols, where N is greater than 1, from said binary information within said data field by generating for each of said N-bit second data symbols one of a set of 2N chip sequences generated at the same chip rate as said spreading sequence: and
- * applying the spread-spectrum encoded symbols of said header field and the selected chip sequences of said data field to the I and Q inputs of a phase shift modulator to produce said if signal.

# Language of Publication: EN INPADOC Legal Status Table:

Gazette Date	Code	INPADOC Legal Status Impact				
2014-12-24	RAP1	-				
Description: TRANSFER OF RIGHTS C	F AN EP PUBLISHED APPLICATION IN	TELLECTUAL VENTURES I LLC				
2010-01-20	RAP1	-				
Description: TRANSFER OF RIGHTS C	F AN EP PUBLISHED APPLICATION X	DCYST TRANSFER AG L.L.C.				
2008-12-17	RAP1	-				
Description: TRANSFER OF RIGHTS OF AN EP PUBLISHED APPLICATION CONEXANT, INC.						
2006-08-23	17Q	÷				
Description: FIRST EXAMINATION REF	PORT 2004-07-20					
2005-02-09	AKX	÷				
Description: PAYMENT OF DESIGNAT	ON FEES DE; FR; GB; IT; SE					
2004-09-01	17Q	+				
Description: FIRST EXAMINATION REF	PORT 2004-07-20					
2004-05-19	AX	÷				
Description: REQUEST FOR EXTENSE	ON OF THE EUROPEAN PATENT TO					
2004-05-19	AK	+				

0001.00.01	A.V.		
2004-03-24	AX	+	
Description: REQUEST F	OR EXTENSION OF THE EUROPEAN	PATENT TO	
	:		
2004-03-24	AK	+	
Description: DESIGNATE	ED CONTRACTING STATES: EP 140	01114 A2 DE; FR; GB; IT; SE	
	<u> </u>		
2004-03-24	AC	-	
Description: DIVISIONAL	APPLICATION (ART. 76) OF: EP 08	866588 P	*****
2004-03-24	17P	+	

Post-Issuance (US):

Reassignment (US) Table:

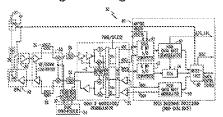
Maintenance Status (US):

Litigation (US): Opposition (EP):

License (EP):

EPO Procedural Status: EX-RQ 2003-10-02 2003 Request for examination

Front Page Drawing:



Assignee - Current US:

Record 3/7 EP866588B1 High data rate spread spectrum transceiver and associated methods | Bandspreizender Sendeempfänger mit hoher Übertragungsgeschwindigkeit und zugehörige Verfahren | Emetteur récepteur à spectre dispersé avec débit élevé et procédé associé

Publication Number: EP866588B1 20041201

EP866588A2 19980923 EP866588A3 20021204

**Title:** High data rate spread spectrum transceiver and associated methods | Bandspreizender Sendeempfänger mit hoher Übertragungsgeschwindigkeit und zugehörige Verfahren | Emetteur récepteur à spectre dispersé avec débit élevé et procédé associé

Title - DWPI: High data rate spread spectrum transceiver has baseband processor and interconnected radio circuit modulator for spread spectrum; PSK modulating information for transmission via radio circuit, and includes at least one modified Walsh code for reducing average

DC signal during AC sig

Priority Number: US1997819846A

Priority Date: 1997-03-17

Application Number: EP1998103451A

Application Date: 1998-02-26 Publication Date: 2004-12-01

IPC Class Table:

IPC	Section	Class	Subclass	Class Group	Subgroup
H04B000140	Н	H04	H04B	H04B0001	H048000140
H04B0001707	н	H04	H04B	H04B0001	H04B0001707
H04J001300	Н	H04	H04J	H04J0013	H04J001300
H04J001312	Н	H04	H04J	H04J0013	H04J001312
H04L002718	Н	H04	H04L	H04L0027	H04L002718
H04L002730	Н	H04	H04L	H04L0027	H04L002730
H04Q000732	н	H04	H04Q	H04Q0007	H04Q000732

#### IPC Class Table - DWPI:

IPC - DWPI	Section - DWPI	Class - DWPI	Subclass - DWPI	Class Group - DWPI	Subgroup - DWPI
H04B000140	Н	H04	H04B	H04B0001	H04B000140
H04B0001707	Н	H04	H04B	H0480001	H04B0001707
H04J001300	Н	H04	H04J	H04J0013	H04J001300
H04J001312	Н	H04	H04J	H04J0013	H04J001312
H04L002718	Н	H04	H04L	H04L0027	H04L002718

 H04L002730	Н	H04	H04L	H04L0027	H04L002730
H04Q000732	Н	H04	H04Q	H04Q0007	H04Q000732
H04B000169	Н	H04	H04B	H04B0001	H04B000169

Assignee/Applicant: HARRIS CORPORATION, Melbourne, Florida 32903, US, 00313798

JP F Terms: JP FI Codes:

Assignee - Original: HARRIS CORPORATION

Any CPC Table:

Туре	Invention	Additional	Version	Office
Current	H04J 13/0048	-	20130101	EP
Current	H04B 1/707		20130101	EP
Current	H04J 13/12		20130101	EP
Current	H04L 27/18		20130101	EP

ECLA: H04J001300B7B | H04B0001707 | H04J001312 | H04L002718 | T04J001300B7B |

T04J001312 Abstract:

A spread spectrum radio transceiver includes a high data rate baseband processor and a interconnected radio circuit. The baseband processor includes a modulator for spread spectrum phase shift keying (PSK) modulating information for transmission via the radio circuit. The modulator includes at least one modified Walsh code function encoder for encoding information according to a modified Walsh code for substantially reducing an average DC signal component to enhance overall system performance when AC-coupling the received signal through at least one analog-to-digital converter to the demodulator. The demodulator is for spread spectrum PSK demodulating information received from the radio circuit. The modulator and demodulator are each operable in one of a bi-phase PSK (BPSK) mode at a first data rate and a quadrature PSK (QPSK) mode at a second data rate.

Language of Publication: EN INPADOC Legal Status Table:

Gazette Date	Code	INPADOC Legal Status Impact
2016-04-29	PGFP	+
Description: POSTGRAN	T: ANNUAL FEES PAID TO NATIONAL	LOFFICE DE
2016-01-25	REG	-
Description: REFERENCE	ETO A NATIONAL CODE FR PLFP	FEE PAYMENT
2045 05 00	2052	
2015-05-29	PGFP	<u></u>
Description: POSTGRAN	T: ANNUAL FEES PAID TO NATIONAL	L OFFICE FR

2015-05-29	PGFP	+
Description: POSTGRANT	: ANNUAL FEES PAID TO NATIONAL	LOFFICE GB
2015-04-30	PGFP	*
Description: POSTGRANT	: ANNUAL FEES PAID TO NATIONAL	LOFFICE DE
2015-01-26	REG	-
Description: REFERENCE	TO A NATIONAL CODE FR PLFP	FEE PAYMENT
2014-06-30	PGFP	+
Description: POSTGRANT	: ANNUAL FEES PAID TO NATIONAL	_OFFICE GB
2014-05-30	PGFP	+
Bescription: POSTGRANT	: ANNUAL FEES PAID TO NATIONAL	L OFFICE FR
Decempasii. 1 Con Civilia	THE POLICE PROPERTY OF	207702 77
2014-04-30	PGFP	*
Description: POSTGRANT	: ANNUAL FEES PAID TO NATIONAL	L OFFICE DE
2013-04-30	PGFP	+
Description: POSTGRANT	: ANNUAL FEES PAID TO NATIONAL	LOFFICE DE
2013-04-30	PGFP	+
Description: POSTGRANT	: ANNUAL FEES PAID TO NATIONAL	_OFFICE FR
2013-04-30	PGFP	÷
Description: POSTGRANT	: ANNUAL FEES PAID TO NATIONAL	LOFFICE GB
2012-06-29	PGFP	+
Description: POSTGRANT	: ANNUAL FEES PAID TO NATIONAL	LOFFICE GB
-	,	
2012-05-31	PGFP	+
Description: POSTGRANT	: ANNUAL FEES PAID TO NATIONAL	LOFFICE DE
	:	
2012-04-30	PGFP	+
Description: POSTGRANT	: ANNUAL FEES PAID TO NATIONAL	LOFFICE FR

2011-07-29	PGFP	+
Description: POSTGRAN	T: ANNUAL FEES PAID TO NATIONAL (	OFFICE GB
2011-05-31	PGFP	+
Description: POSTGRAN	T: ANNUAL FEES PAID TO NATIONAL (	OFFICE FR
	:	
2011-05-31	PGFP	+
Description: POSTGRAN	T: ANNUAL FEES PAID TO NATIONAL (	OFFICE DE
	:	:
2010-06-30	PGFP	+
Description: POSTGRAN	T: ANNUAL FEES PAID TO NATIONAL (	OFFICE DE
	;	,
2010-06-30	PGFP	+
Description: POSTGRAN	T: ANNUAL FEES PAID TO NATIONAL (	OFFICE GB
		Ţ.
2010-05-31	PGFP	÷
Description: POSTGRAN	T: ANNUAL FEES PAID TO NATIONAL (	OFFICE FR
		,
2009-12-18	REG	-
Description: REFERENCE	E TO A NATIONAL CODE FR TP TR.	ANSMISSION OF PROPERTY
2009-10-30	PGFP	+
Description: POSTGRAN	T: ANNUAL FEES PAID TO NATIONAL (	OFFICE FR
		·
2009-09-09	REG	-
•		AMENDMENTS TO THE REGISTER IN RESPECT OF . 32/1977) REGISTERED BETWEEN 20090813 AND
2009-06-30	PGFP	+
Description: POSTGRAN	T: ANNUAL FEES PAID TO NATIONAL (	OFFICE GB
	Ţ.	
2009-05-29	PGFP	+
Description: POSTGRAN	T: ANNUAL FEES PAID TO NATIONAL (	OFFICE DE
	;	
2009-02-20	REG	-

2009-02-20	REG	-	
Description: REFERENCE TO A	NATIONAL CODE FR CD CH	ANGE OF NAME OR COMPANY NAME	
2008-10-31	PGFP	+	
Description: POSTGRANT: ANN	UAL FEES PAID TO NATIONAL C	OFFICE GB	
		:	
2008-07-31	PGFP	+	
Description: POSTGRANT: ANN	UAL FEES PAID TO NATIONAL C	PFFICE DE	
2000 07 24	PGFP	+	
2008-07-31			
Description: POSTGRANT: ANN	UAL FEES PAID TO NATIONAL C	PFFICE FR	
2008-05-30	PGFP	+	
		NECOT OF	
Description: POSTGRANT, ANN	UAL FEES PAID TO NATIONAL C	irrice GD	
2008-04-30	PGFP	+	
Description: POSTGRANT: ANN	UAL FEES PAID TO NATIONAL C	DFFICE FR	
2007-04-25	REG	-	
	NATIONAL CODE GB 732E A BES AFFECTING RIGHTS (SECT.	MENDMENTS TO THE REGISTER IN RE 32/1977)	SPECT OF
2007-04-25	25	•	************
Description: LAPSED IN A CON' EPO SE 2005-03-01	TRACTING STATE ANNOUNCED	VIA POSTGRANT INFORM, FROM NAT.	OFFICE TO
2007-03-30	PGFP	+	
Description: POSTGRANT: ANN	UAL FEES PAID TO NATIONAL C	DEFICE DE	
2007-02-23	PGFP	+	
Description: POSTGRANT: ANN	UAL FEES PAID TO NATIONAL C	OFFICE GB	
2006-02-17	PGFP	+	
Description: POSTGRANT: ANN	UAL FEES PAID TO NATIONAL C	OFFICE FR	

Description: FR: TRANSI	LATION FILED	
2005-11-23	26N	4
Description: NO OPPOS	ITION FILED 2005-09-02	
2005-03-01	PG25	-
•		IA POSTGRANT INFORM. FROM NAT. OFFICE TO TION OF THE DESCRIPTION OR TO PAY THE FEE
WITHIN THE PRESCRIBE	ED TIME-LIMIT 2005-03-01	
2005-01-05	REF	-
Description: CORRESPO	DNDS TO: DE 69827866 P	
2004-12-01	REG	-
Description: REFERENC	CE TO A NATIONAL CODE GB FG4D EU	ROPEAN PATENT GRANTED
0004.45.04	PG25	_
EPO IT LAPSE BECAUS	A CONTRACTING STATE ANNOUNCED VI	IA POSTGRANT INFORM. FROM NAT. OFFICE TO ON OF THE DESCRIPTION OR TO PAY THE FEE
Description: LAPSED IN EPO IT LAPSE BECAUSE	A CONTRACTING STATE ANNOUNCED VI SE OF FAILURE TO SUBMIT A TRANSLATI	
Description: LAPSED IN EPO IT LAPSE BECAUS WITHIN THE PRESCRIBE 2004-12-01	A CONTRACTING STATE ANNOUNCED VI SE OF FAILURE TO SUBMIT A TRANSLATI ED TIME-LIMIT 2004-12-01	ON OF THE DESCRIPTION OR TO PAY THE FEE
Description: LAPSED IN EPO IT LAPSE BECAUS WITHIN THE PRESCRIBE 2004-12-01	A CONTRACTING STATE ANNOUNCED VI SE OF FAILURE TO SUBMIT A TRANSLATI ED TIME-LIMIT 2004-12-01	ON OF THE DESCRIPTION OR TO PAY THE FEE
Description: LAPSED IN EPO IT LAPSE BECAUS WITHIN THE PRESCRIBE 2004-12-01 Description: DESIGNATE	A CONTRACTING STATE ANNOUNCED VI SE OF FAILURE TO SUBMIT A TRANSLATI ED TIME-LIMIT 2004-12-01	ON OF THE DESCRIPTION OR TO PAY THE FEE
Description: LAPSED IN EPO IT LAPSE BECAUS WITHIN THE PRESCRIBE 2004-12-01 Description: DESIGNATE 2003-08-27	A CONTRACTING STATE ANNOUNCED VI SE OF FAILURE TO SUBMIT A TRANSLATI ED TIME-LIMIT 2004-12-01  AK  ED CONTRACTING STATES: EP 0866588	ON OF THE DESCRIPTION OR TO PAY THE FEE  +  B B1 DE; FR; GB; IT; SE
Description: LAPSED IN EPO IT LAPSE BECAUS WITHIN THE PRESCRIBE 2004-12-01 Description: DESIGNATE 2003-08-27	A CONTRACTING STATE ANNOUNCED VI SE OF FAILURE TO SUBMIT A TRANSLATI ED TIME-LIMIT 2004-12-01  AK  ED CONTRACTING STATES: EP 0866588	ON OF THE DESCRIPTION OR TO PAY THE FEE  +  B B1 DE; FR; GB; IT; SE
Description: LAPSED IN EPO IT LAPSE BECAUS WITHIN THE PRESCRIBE 2004-12-01 Description: DESIGNATE 2003-08-27	A CONTRACTING STATE ANNOUNCED VI SE OF FAILURE TO SUBMIT A TRANSLATI ED TIME-LIMIT 2004-12-01  AK  ED CONTRACTING STATES: EP 0866588	ON OF THE DESCRIPTION OR TO PAY THE FEE  +  B B1 DE; FR; GB; IT; SE
Description: LAPSED IN EPO IT LAPSE BECAUS WITHIN THE PRESCRIBE 2004-12-01 Description: DESIGNATE 2003-08-27 Description: PAYMENT C	A CONTRACTING STATE ANNOUNCED VI SE OF FAILURE TO SUBMIT A TRANSLATI ED TIME-LIMIT 2004-12-01  AK  ED CONTRACTING STATES: EP 0866588  AKX  OF DESIGNATION FEES DE; FR; GB; IT; S	ON OF THE DESCRIPTION OR TO PAY THE FEE  +  B B1 DE; FR; GB; IT; SE  +
Description: LAPSED IN EPO IT LAPSE BECAUS WITHIN THE PRESCRIBE  2004-12-01  Description: DESIGNATE  2003-08-27  Description: PAYMENT C	A CONTRACTING STATE ANNOUNCED VI SE OF FAILURE TO SUBMIT A TRANSLATI ED TIME-LIMIT 2004-12-01  AK  ED CONTRACTING STATES: EP 0866588  AKX  OF DESIGNATION FEES DE; FR; GB; IT; S	ON OF THE DESCRIPTION OR TO PAY THE FEE  +  B B1 DE; FR; GB; IT; SE  +
Description: LAPSED IN EPO IT LAPSE BECAUS WITHIN THE PRESCRIBE 2004-12-01 Description: DESIGNATE 2003-08-27 Description: PAYMENT C	A CONTRACTING STATE ANNOUNCED VI SE OF FAILURE TO SUBMIT A TRANSLATI ED TIME-LIMIT 2004-12-01  AK  ED CONTRACTING STATES: EP 0866588  AKX  OF DESIGNATION FEES DE; FR; GB; IT; S	ON OF THE DESCRIPTION OR TO PAY THE FEE  +  B B1 DE; FR; GB; IT; SE  +
Description: LAPSED IN EPO IT LAPSE BECAUS WITHIN THE PRESCRIBE  2004-12-01  Description: DESIGNATE  2003-08-27  Description: PAYMENT C  2003-05-07  Description: FIRST EXAM	A CONTRACTING STATE ANNOUNCED VI SE OF FAILURE TO SUBMIT A TRANSLATI ED TIME-LIMIT 2004-12-01  AK  ED CONTRACTING STATES: EP 0866588  AKX  OF DESIGNATION FEES DE; FR; GB; IT; S  17Q  MINATION REPORT 2003-03-25	ON OF THE DESCRIPTION OR TO PAY THE FEE  + 3 B1 DE; FR; GB; IT; SE  + SE
Description: LAPSED IN EPO IT LAPSE BECAUS WITHIN THE PRESCRIBE  2004-12-01  Description: DESIGNATE  2003-08-27  Description: PAYMENT C  2003-05-07  Description: FIRST EXAM	A CONTRACTING STATE ANNOUNCED VI SE OF FAILURE TO SUBMIT A TRANSLATI ED TIME-LIMIT 2004-12-01  AK  ED CONTRACTING STATES: EP 0866588  AKX  OF DESIGNATION FEES DE; FR; GB; IT; S  17Q  MINATION REPORT 2003-03-25	ON OF THE DESCRIPTION OR TO PAY THE FEE  + 3 B1 DE; FR; GB; IT; SE  + SE
Description: LAPSED IN EPO IT LAPSE BECAUS WITHIN THE PRESCRIBE  2004-12-01  Description: DESIGNATE  2003-08-27  Description: PAYMENT C  2003-05-07  Description: FIRST EXAM	A CONTRACTING STATE ANNOUNCED VI SE OF FAILURE TO SUBMIT A TRANSLATI ED TIME-LIMIT 2004-12-01  AK  ED CONTRACTING STATES: EP 0866588  AKX  OF DESIGNATION FEES DE; FR; GB; IT; S  17Q  MINATION REPORT 2003-03-25	ON OF THE DESCRIPTION OR TO PAY THE FEE   +  B B1 DE; FR; GB; IT; SE  +  SE   +
Description: LAPSED IN EPO IT LAPSE BECAUS WITHIN THE PRESCRIBE  2004-12-01  Description: DESIGNATE  2003-08-27  Description: PAYMENT C  2003-05-07  Description: FIRST EXAM  2003-04-02  Description: REQUEST F	A CONTRACTING STATE ANNOUNCED VI SE OF FAILURE TO SUBMIT A TRANSLATI ED TIME-LIMIT 2004-12-01  AK  ED CONTRACTING STATES: EP 0866588  AKX  OF DESIGNATION FEES DE; FR; GB; IT; S  17Q  MINATION REPORT 2003-03-25  17P  FOR EXAMINATION FILED 2003-02-04  RIC1	ON OF THE DESCRIPTION OR TO PAY THE FEE  +  B B1 DE; FR; GB; IT; SE  +  -  -  -  -  -  -  -  -  -  -  -  -
Description: LAPSED IN EPO IT LAPSE BECAUS WITHIN THE PRESCRIBE  2004-12-01  Description: DESIGNATE  2003-08-27  Description: PAYMENT C  2003-05-07  Description: FIRST EXAM  2003-04-02  Description: REQUEST F	A CONTRACTING STATE ANNOUNCED VI SE OF FAILURE TO SUBMIT A TRANSLATI ED TIME-LIMIT 2004-12-01  AK  ED CONTRACTING STATES: EP 0866588  AKX  OF DESIGNATION FEES DE; FR; GB; IT; S  17Q  MINATION REPORT 2003-03-25  17P  FOR EXAMINATION FILED 2003-02-04	ON OF THE DESCRIPTION OR TO PAY THE FEE  +  B B1 DE; FR; GB; IT; SE  +  -  -  -  -  -  -  -  -  -  -  -  -
Description: LAPSED IN EPO IT LAPSE BECAUS WITHIN THE PRESCRIBE  2004-12-01  Description: DESIGNATE  2003-08-27  Description: PAYMENT C  2003-05-07  Description: FIRST EXAM  2003-04-02  Description: REQUEST F	A CONTRACTING STATE ANNOUNCED VI SE OF FAILURE TO SUBMIT A TRANSLATI ED TIME-LIMIT 2004-12-01  AK  ED CONTRACTING STATES: EP 0866588  AKX  OF DESIGNATION FEES DE; FR; GB; IT; S  17Q  MINATION REPORT 2003-03-25  17P  FOR EXAMINATION FILED 2003-02-04  RIC1	ON OF THE DESCRIPTION OR TO PAY THE FEE  +  B B1 DE; FR; GB; IT; SE  +  -  -  -  -  -  -  -  -  -  -  -  -

2002-12-04	AK	+	
•		6588 A3 AT; BE; CH; DE; DK; ES; FI;	FR; GB; GR; IE;
IT; LI; LU; MC; NL; PT; SE			
1998-09-23	AX	+	
Description: REQUEST F	OR EXTENSION OF THE EUROPEAN	PATENT TO AL; LT; LV; MK; RO; SI	
•			
,			
1998-09-23	AK	+	
1998-09-23	1.77	+ 6588 A2 AT; BE; CH; DE; DK; ES; FI;	FR: GR: GR: IF:

Post-Issuance (US):

Reassignment (US) Table:

Maintenance Status (US):

Litigation (US):

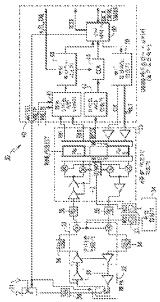
Opposition (EP):

License (EP):

EPO Procedural Status: EX-REPORT 2003-03-25 2003 Dispatch of 1st examination report |

EX-RQ 2003-02-04 2003 Request for examination

# Front Page Drawing:



Assignee - Current US:

**Record 4/7** DE69827866T2 Bandspreizender Sendeempfänger mit hoher Übertragungsgeschwindigkeit und zugehörige Verfahren

Publication Number: DE69827866T2 20051215

DE69827866D1 20050105

Title: Bandspreizender Sendeempfänger mit hoher Übertragungsgeschwindigkeit und zugehörige

Verfahren

Title - DWPI: High data rate spread spectrum transceiver has baseband processor and interconnected radio circuit modulator for spread spectrum; PSK modulating information for transmission via radio circuit, and includes at least one modified Walsh code for reducing average

DC signal during AC sig

Priority Number: US1997819846A

Priority Date: 1997-03-17

Application Number: DE69827866A Application Date: 1998-02-26 Publication Date: 2005-12-15

IPC Class Table:

IPC	Section	Class	Subclass	Class Group	Subgroup
H04B000140	Н	H04	H04B	H04B0001	H04B000140
H04B0001707	Н	H04	H04B	H04B0001	H04B0001707
H04J001300	Н	H04	H04J	H04J0013	H04J001300
H04J001312	Н	H04	H04J	H04J0013	H04J001312
H04L002718	Н	H04	H04L	H04L0027	H04L002718
H04L002730	Н	H04	H04L	H04L0027	H04L002730
H04Q000732	Н	H04	H04Q	H04Q0007	H04Q000732

#### IPC Class Table - DWPI:

IPC - DWPI	Section - DWPI	Class - DWPI	Subclass - DWPI	Class Group - DWPI	Subgroup - DWPI
H04B000140	Н	H04	H04B	H04B0001	H04B000140
H04B0001707	н	H04	H04B	H04B0001	H04B0001707
H04J001300	Н	H04	H04J	H04J0013	H04J001300
H04J001312	Н	H04	H04J	H04J0013	H04J001312
H04L002718	Н	H04	H04L	H04L0027	H04L002718
H04L002730	Н	H04	H04L	H04L0027	H04L002730
H04Q000732	н	H04	H04Q	H04Q0007	H04Q000732

*	 	 	
	1.116.4		

Assignee/Applicant: Harris Corp., US

JP F Terms: JP FI Codes:

Assignee - Original: Harris Corp.

Any CPC Table:

Туре		Additional	Version	Office
Current	H04J 13/0048	-	20130101	EP
Current	H04B 1/707		20130101	EP
Current	H04J 13/12		20130101	EP
Current	H04L 27/18		20130101	EP

ECLA: H04J001300B7B | H04B0001707 | H04J001312 | H04L002718 | T04J001300B7B |

T04J001312 Abstract:

Language of Publication: DE INPADOC Legal Status Table:

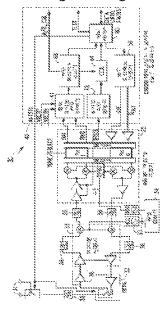
Post-Issuance (US):

Reassignment (US) Table: Maintenance Status (US):

Litigation (US): Opposition (EP): License (EP):

**EPO Procedural Status:** 

Front Page Drawing:





19

Record 5/7 CN1284305C High data rate spread spectrum transceiver and associated methods | High data rate spread spectrum transceiver and related method

Publication Number: CN1284305C 20061108

CN1206254A 19990127

**Title:** High data rate spread spectrum transceiver and associated methods | High data rate spread spectrum transceiver and related method

**Title - DWPI:** High data rate spread spectrum transceiver has baseband processor and interconnected radio circuit modulator for spread spectrum; PSK modulating information for transmission via radio circuit, and includes at least one modified Walsh code for reducing average

DC signal during AC sig

Priority Number: US1997819846A

Priority Date: 1997-03-17

Application Number: CN1998105495A

Application Date: 1998-03-16 Publication Date: 2006-11-08

IPC Class Table:

IPC	Section	Class	Subclass	Class Group	Subgroup
H04B000140	Н	H04	H04B	H04B0001	H04B000140
H04B0001707	Н	H04	H04B	H04B0001	H04B0001707
H04J001300	Н	H04	H04J	H04J0013	H04J001300
H04J001312	Н	H04	H04J	H04J0013	H04J001312
H04L002718	Н	H04	H04L	H04L0027	H04L002718
H04L002730	Н	H04	H04L	H04L0027	H04L002730
H04Q000732	Н	H04	H04Q	H04Q0007	H04Q000732

#### IPC Class Table - DWPI:

IPC - DWPI	Section - DWPI	Class - DWPI	Subclass - DWPI	Class Group - DWPI	Subgroup - DWPI
H04B000140	Н	H04	H04B	H04B0001	H04B000140
H04B0001707	н	H04	H04B	H04B0001	H04B0001707
H04J001300	Н	H04	H04J	H04J0013	H04J001300
H04J001312	Н	H04	H04J	H04J0013	H04J001312
H04L002718	Н	H04	H04L	H04L0027	H04L002718
H04L002730	Н	H04	H04L	H04L0027	H04L002730
H04Q000732	Н	H04	H04Q	H04Q0007	H04Q000732

				,	,
: :::::::::::::::::::::::::::::::::::::	: [7]	: 1-1014	: 17(147)	: [10]4[5]()()()	HO46000000

Assignee/Applicant: Kenext INC

JP F Terms: JP FI Codes:

Assignee - Original: Kenext INC

Any CPC Table:

Type		Additional	Version	Office
Current	H04J 13/0048	-	20130101	EP
Current	H04B 1/707		20130101	EP
Current	H04J 13/12		20130101	EP
Current	H04L 27/18		20130101	EP

ECLA: H04J001300B7B | H04B0001707 | H04J001312 | H04L002718 | T04J001300B7B | T04J001312 | Abstract:

A kind of spread spectrum wireless transceiver comprises a high data rate baseband processor and radio circuit to the first one. The base-band processor comprises a for making via a wireless circuit information transmitted by phase-shift keying (PSK to spread spectrum modulator of modulation mode. The modulator comprises at least one modified Walsh code function encoder according to a modified Walsh code to information code, the average DC signal component in nature, so as to through at least one analogue-to-digital converter to receive alternating current (AC) coupling signal to the demodulator, enhances the performance of the whole system. The demodulator used for making received from the wireless circuit in the information frequency spectrum PSK demodulating method to expand. The modulator and demodulator are or can at a first data rate at phase PSK (BPSK) mode or at a second data rate with four phases PSK (QPSK) mode.

Language of Publication: ZH INPADOC Legal Status Table:

Gazette Date	Code	INPADOC Legal Status Impact
2010-12-29	COR	-
Description: CHANGE C DELAWARE, AMERICA	OF BIBLIOGRAPHIC DATA CORRE	CT: ADDRESS; FROM: AMERICA NEW JERSEY TO:
2010-12-29	C41	-
Description: TRANSFER	R OF PATENT APPLICATION OR PA	ATENT RIGHT OR UTILITY MODEL
2010-12-29	ASS	-
Description: SUCCESSI KENEKST CO. 2010-11-		RIGHT CONEXANT SYSTEMS INC. FORMER OWNER:

2006-11-08	C14	+
Description: GRANT OF P	ATENT OR UTILITY MODEL	
2000-05-31	C10	-
Description: ENTRY INTO	SUBSTANTIVE EXAMINATION	

Post-Issuance (US):

Reassignment (US) Table:

Maintenance Status (US):

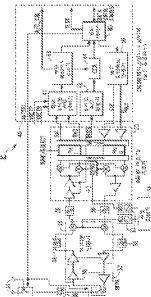
Litigation (US):

Opposition (EP):

License (EP):

**EPO Procedural Status:** 

Front Page Drawing:



Assignee - Current US:

22

Record 6/7 USRE40231E1 High data spread spectrum transceiver and associated methods

Publication Number: USRE40231E1 20080408

Title: High data spread spectrum transceiver and associated methods

Title - DWPI: High data rate spread spectrum transceiver has baseband processor and interconnected radio circuit modulator for spread spectrum; PSK modulating information for transmission via radio circuit, and includes at least one modified Walsh code for reducing average

DC signal during AC sig

Priority Number: US1997819846A

Priority Date: 1997-03-17

Application Number: US20015483A

Application Date: 2001-11-09 Publication Date: 2008-04-08

IPC Class Table:

IPC	Section	Class	Subclass	Class Group	Subgroup
H04B000140	Н	H04	H04B	H04B0001	H04B000140
H04B0001707	Н	H04	H04B	H04B0001	H04B0001707
H04J001300	н	H04	H04J	H04J0013	H04J001300
H04J001312	Н	H04	H04J	H04J0013	H04J001312
H04L002718	н	H04	H04L	H04L0027	H04L002718
H04L002730	Н	H04	H04L	H04L0027	H04L002730
H04Q000732	Н	H04	H04Q	H04Q0007	H04Q000732

#### IPC Class Table - DWPI:

IPC - DWPI	Section - DWPI	Class - DWPI	Subclass - DWPI	Class Group - DWPI	Subgroup - DWPI
H04B000140	н	H04	H04B	H04B0001	H04B000140
H04B0001707	Н	H04	H04B	H04B0001	H04B0001707
H04J001300	Н	H04	H04J	H04J0013	H04J001300
H04J001312	Н	H04	H04J	H04J0013	H04J001312
H04L002718	Н	H04	H04L	H04L0027	H04L002718
H04L002730	н	H04	H04L	H04L0027	H04L002730
H04Q000732	Н	H04	H04Q	H04Q0007	H04Q000732
H04B000169	Н	H04	H04B	H04B0001	H04B000169

Assignee/Applicant: Conexant Inc., Red Bank, NJ, US

JP F Terms: JP Fl Codes:

Assignee - Original: Conexant Inc.

Any CPC Table:

Туре	Invention	Additional	Version	Office
Current	H04J 13/0048	-	20130101	EP
Current	H04B 1/707		20130101	EP
Current	H04J 13/12		20130101	EP
Current	H04L 27/18		20130101	EP

ECLA: H04J001300B7B | H04B0001707 | H04J001312 | H04L002718 | T04J001300B7B |

T04J001312 Abstract:

A spread spectrum radio transceiver includes a high data rate baseband processor and a radio circuit connected thereto. The baseband processor preferably includes a modulator for spread spectrum phase shift keying (PSK) modulating information for transmission via the radio circuit. The modulator may include at least one modified Walsh code function encoder for encoding information according to a modified Walsh code for substantially reducing an average DC signal component to thereby enhance overall system performance when AC-coupling the received signal through at least one analog-to-digital converter to the demodulator. The demodulator is for spread spectrum PSK demodulating information received from the radio circuit. The modulator and demodulator are each preferably operable in one of a bi-phase PSK (BPSK) mode at a first data rate and a quadrature PSK (QPSK) mode at a second data rate. These formats may also be switched on-the-fly in the demodulator. Method aspects are also disclosed.

Language of Publication: EN INPADOC Legal Status Table:

Gazette Date	Code	INPADOC Legal Status Impact
2011-07-22	AS	-
Description: ASSIGNMENT INTELLEC TRANSFER AG L.L.C.; REEL/FRAME:02		MERGER; ASSIGNOR:XOCYST
2011-07-22	AS	-
Description: ASSIGNMENT INTELLECT TRANSFER AG L.L.C.; REEL/FRAME:02		MERGER; ASSIGNOR:XOCYST
2011-07-22	AS	-
Description: ASSIGNMENT INTELLED TRANSFER AG L.L.C.; REEL/FRAME:02	· ·	MERGER; ASSIGNOR:XOCYST
2011-07-22	AS	-

Description: ASSIGNMENT INTEL TRANSFER AG L.L.C.; REEL/FRAM	LLECTUAL VENTURES I LLC, DELAWARE MERGER; ASSIGNOR.XOCYST IE:026637/0603 2011-07-18
	2.2200.000
2011-07-22	AS -
Description: ASSIGNMENT INTER TRANSFER AG L.L.C.; REEL/FRAM	LLECTUAL VENTURES I LLC, DELAWARE MERGER; ASSIGNOR:XOCYST IE:026637/0603 2011-07-18
2011-07-22	AS -
Description: ASSIGNMENT INTEI	LLECTUAL VENTURES I LLC, DELAWARE MERGER; ASSIGNOR:XOCYST IE:026637/0603 2011-07-18
2011-07-22	AS -
Description: ASSIGNMENT INTEI TRANSFER AG L.L.C.; REEL/FRAM	LLECTUAL VENTURES I LLC, DELAWARE MERGER; ASSIGNOR:XOCYST IE:026637/0603 2011-07-18
2011-07-22	AS -
Description: ASSIGNMENT INTE TRANSFER AG L.L.C.; REEL/FRAM	LLECTUAL VENTURES I LLC, DELAWARE MERGER; ASSIGNOR:XOCYST IE:026637/0603 2011-07-18
2011-07-22	AS -
Description: ASSIGNMENT INTER	LLECTUAL VENTURES I LLC, DELAWARE MERGER; ASSIGNOR:XOCYST IE:026637/0603 2011-07-18
2011-07-22	AS -
Description: ASSIGNMENT INTEI TRANSFER AG L.L.C.; REEL/FRAM	LLECTUAL VENTURES I LLC, DELAWARE MERGER; ASSIGNOR:XOCYST IE:026637/0603 2011-07-18
2011-07-22	AS -
Description: ASSIGNMENT INTE	LLECTUAL VENTURES I LLC, DELAWARE MERGER; ASSIGNOR:XOCYST IE:026637/0603 2011-07-18
2011-07-22	AS -
Description: ASSIGNMENT INTE TRANSFER AG L.L.C.; REEL/FRAM	LLECTUAL VENTURES I LLC, DELAWARE MERGER, ASSIGNOR:XOCYST IE:026637/0603 2011-07-18
2011-07-22	AS -
Description: ASSIGNMENT INTE TRANSFER AG L.L.C.; REEL/FRAM	LLECTUAL VENTURES I LLC, DELAWARE MERGER; ASSIGNOR:XOCYST IE:026637/0603 2011-07-18
2011-07-22	AS -

	ITELLECTUAL VENTURES I LLC, DELA RAME:026637/0603 2011-07-18	WARE WERGER, ASSIGNOR.ACCIST
2011-07-22	AS	-
Description: ASSIGNMENT IN TRANSFER AG L.L.C.; REEL/FR		WARE MERGER; ASSIGNOR:XOCYST
2011-04-22	FPAY	+
Description: FEE PAYMENT		
2009-01-02	AS	-
ASSIGNOR:CONEXANT, INC.; F	REEL/FRAME:022043/0591 2008-10-16	ARE ASSIGNMENT OF ASSIGNORS INTEREST;
2009-01-02	AS	-
	REEL/FRAME:022043/0591 2008-10-16	ARE ASSIGNMENT OF ASSIGNORS INTEREST;
•	OCYST TRANSFER AG L.L.C., DELAW/ REEL/FRAME:022043/0591 2008-10-16	ARE ASSIGNMENT OF ASSIGNORS INTEREST;
2009-01-02	AS	-
Description: ASSIGNMENT X	OCYST TRANSFER AG L.L.C., DELAW/ REEL/FRAME:022043/0591 2008-10-16	ARE ASSIGNMENT OF ASSIGNORS INTEREST;
ASSIGNOR:CONEXANT, INC.; F	AS	-
ASSIGNOR:CONEXANT, INC.; F 2009-01-02 Description: ASSIGNMENT X		- .RE ASSIGNMENT OF ASSIGNORS INTEREST;
ASSIGNOR:CONEXANT, INC.; F 2009-01-02 Description: ASSIGNMENT X0	OCYST TRANSFER AG L.L.C.,DELAWA	
ASSIGNOR:CONEXANT, INC.; F  2009-01-02  Description: ASSIGNMENT X	OCYST TRANSFER AG L.L.C.,DELAWA	
ASSIGNOR:CONEXANT, INC.; F  2009-01-02  Description: ASSIGNMENT X  ASSIGNOR:CONEXANT, INC.; F  2009-01-02  Description: ASSIGNMENT X	OCYST TRANSFER AG L.L.C.,DELAWA REEL/FRAME:022043/0591 2008-10-16 AS	- ARE ASSIGNMENT OF ASSIGNORS INTEREST;
ASSIGNOR:CONEXANT, INC.; F  2009-01-02  Description: ASSIGNMENT X  ASSIGNOR:CONEXANT, INC.; F  2009-01-02  Description: ASSIGNMENT X  ASSIGNOR:CONEXANT, INC.; F	OCYST TRANSFER AG L.L.C.,DELAWA REEL/FRAME:022043/0591 2008-10-16 AS OCYST TRANSFER AG L.L.C., DELAWA	- ARE ASSIGNMENT OF ASSIGNORS INTEREST;
ASSIGNOR:CONEXANT, INC.; F  2009-01-02  Description: ASSIGNMENT XO ASSIGNOR:CONEXANT, INC.; F  2009-01-02  Description: ASSIGNMENT XO ASSIGNOR:CONEXANT, INC.; F	OCYST TRANSFER AG L.L.C.,DELAWA REEL/FRAME:022043/0591 2008-10-16  AS  OCYST TRANSFER AG L.L.C., DELAWA REEL/FRAME:022043/0591 2008-10-16  AS	

p						
Description: ASSIGNMENT XOCYST ASSIGNOR:CONEXANT, INC.; REEL/FR	TRANSFER AG L.L.C., DELAWARE ASS AME:022043/0591 2008-10-16	IGNMENT OF ASSIGNORS INTEREST;				
	1	:				
2009-01-02	AS	<b>a</b>				
Description: ASSIGNMENT XOCYST ASSIGNOR:CONEXANT, INC.; REEL/FR	TRANSFER AG L.L.C., DELAWARE ASS AME:022043/0591 2008-10-16	IGNMENT OF ASSIGNORS INTEREST;				
2009-01-02	AS	-				
Description: ASSIGNMENT XOCYST ASSIGNOR:CONEXANT, INC.; REEL/FR	TRANSFER AG L.L.C., DELAWARE ASS AME:022043/0591 2008-10-16	IGNMENT OF ASSIGNORS INTEREST;				
2000 04 02	10					
2009-01-02	AS	•				
Description: ASSIGNMENT XOCYST ASSIGNOR:CONEXANT, INC.; REEL/FR	TRANSFER AG L.L.C., DELAWARE ASS AME:022043/0591 2008-10-16	IGNMENT OF ASSIGNORS INTEREST;				
2009-01-02	AS	-				
Description: ASSIGNMENT XOCYST ASSIGNOR:CONEXANT, INC.; REEL/FR	: TRANSFER AG L.L.C., DELAWARE ASS IAME:022043/0591 2008-10-16	: IGNMENT OF ASSIGNORS INTEREST;				
2008-10-27	AS	-				
	NT, INC., CALIFORNIA RELEASE BY SE Y, N.A. (FORMERLY, BANK OF NEW YOR					
2008-10-27	AS	-				
;	NT, INC., CALIFORNIA RELEASE BY SE Y, N.A. (FORMERLY, BANK OF NEW YOR					
2008-10-27	AS	-				
NEW YORK MELLON TRUST COMPAN'	Description: ASSIGNMENT CONEXANT, INC., CALIFORNIA RELEASE BY SECURED PARTY; ASSIGNOR:BANK OF NEW YORK MELLON TRUST COMPANY, N.A. (FORMERLY, BANK OF NEW YORK TRUST COMPANY, N.A.); REEL/FRAME:021731/0845 2008-10-17					
2008-10-27	AS	-				
Description: ASSIGNMENT CONEXANT, INC., CALIFORNIA RELEASE BY SECURED PARTY; ASSIGNOR:BANK OF NEW YORK MELLON TRUST COMPANY, N.A. (FORMERLY, BANK OF NEW YORK TRUST COMPANY, N.A.); REEL/FRAME:021731/0845 2008-10-17						
2008-10-27	AS	-				
Description: ASSIGNMENT CONEXA	 VT, INC.,CALIFORNIA RELEASE BY SEC	CURED PARTY; ASSIGNOR:BANK OF				

NEW YORK MELLON TRUST COMPANY, N.A. (FORMERLY, BANK OF NEW YORK TRUST COMPANY, N.A.); REEL/FRAME:021731/0845 2008-10-17			
2008-10-27	AS	-	
1	NT, INC.,CALIFORNIA RELEASE BY SEC Y, N.A. (FORMERLY, BANK OF NEW YOR '	}	
0000 46 07			
2008-10-27	AS	-	
:	NT, INC., CALIFORNIA RELEASE BY SE Y, N.A. (FORMERLY, BANK OF NEW YOR		
2008-08-28	AS	-	
•	PANVIRATA, INC., NEW JERSEY CONFI  ; INTERSIL AMERICAS, INC.; REEL/FRAI	1	
2008-08-28	AS	-	
:	PANVIRATA, INC., NEW JERSEY CONFI ; INTERSIL AMERICAS, INC.; REEL/FRAI		
2008-08-28	AS	-	
:	PANVIRATA, INC., NEW JERSEY CONFIF ; INTERSIL AMERICAS, INC.; REEL/FRAI	· · · · · · · · · · · · · · · · · · ·	
		:	
2008-08-28	AS	-	
•	PANVIRATA, INC.,NEW JERSEY CONFIF I; INTERSIL AMERICAS, INC.; REEL/FRAI		
0000 07 45	00		
2008-07-15	cc	-	
Description: CERTIFICATE OF CORRE	CTION		
2007-01-31	AS	-	
•	CORPORATION, FLORIDA RELEASE B STON, AS COLLATERAL AGENT; REEL/F		
2000 44 00			
2006-11-20	AS	n	
Description: ASSIGNMENT BANK OF ASSIGNOR:CONEXANT, INC.; REEL/FR	NEW YORK TRUST COMPANY, N.A., ILL AME:018545/0298   2006-11-13	INOIS SECURITY INTEREST;	

ASSIGNOR:CONEXANT, INC.; REEL/FRA	AS NEW YORK TRUST COMPANY, N.A., ILLIN	-
ASSIGNOR:CONEXANT, INC.; REEL/FRA 2006-11-20  Description: ASSIGNMENT BANK OF N	AME:018545/0298 2006-11-13  AS  NEW YORK TRUST COMPANY, N.A., ILLINAME:018545/0298 2006-11-13	-
Description: ASSIGNMENT BANK OF N	NEW YORK TRUST COMPANY, N.A.,ILLIN AME:018545/0298   2006-11-13	- NOIS SECURITY INTEREST;
Description: ASSIGNMENT BANK OF N	NEW YORK TRUST COMPANY, N.A.,ILLIN AME:018545/0298   2006-11-13	- NOIS SECURITY INTEREST;
	AME:018545/0298 2006-11-13	NOIS SECURITY INTEREST;
	AS	
2006-11-20		-
Description: ASSIGNMENT BANK OF N ASSIGNOR:CONEXANT, INC.; REEL/FRA	NEW YORK TRUST COMPANY, N.A., ILLI AME:018545/0298   2006-11-13	NOIS SECURITY INTEREST;
2006-11-20	AS	•
Description: ASSIGNMENT BANK OF N ASSIGNOR:CONEXANT, INC.; REEL/FRA	NEW YORK TRUST COMPANY, N.A.,ILLIN AME:018545/0298 2006-11-13	NOIS SECURITY INTEREST;
2006-11-20	AS	-
2000-11-20	AU .	•
Description: ASSIGNMENT BANK OF IT ASSIGNOR:CONEXANT, INC.; REEL/FRA	NEW YORK TRUST COMPANY, N.A., ILLI AME:018545/0298   2006-11-13	NOIS SECURITY INTEREST;
2005-11-01	AS	-
Description: ASSIGNMENT CONEXAN INC.; REEL/FRAME:016937/0061 2004-0	IT, INC.,NEW JERSEY CHANGE OF NAM 05-28	ME; ASSIGNOR:GLOBESPANVIRATA,
:		
2005-11-01	AS	u
Description: ASSIGNMENT CONEXAN INC.; REEL/FRAME:016937/0061 2004-0	IT, INC., NEW JERSEY CHANGE OF NAM 05-28	ME; ASSIGNOR:GLOBESPANVIRATA,
2005-11-01	AS	-
Description: ASSIGNMENT CONEXAN INC.; REEL/FRAME:016937/0061 2004-0	IT, INC.,NEW JERSEY CHANGE OF NAM 05-28	ME; ASSIGNOR:GLOBESPANVIRATA,
2005-07-25	AS	-
Description: ASSIGNMENT GLOBESP/ ASSIGNOR:INTERSIL CORPORATION; F	AN VIRATA, INC.,NEW JERSEY ASSIGN REEL/FRAME:016561/0040 2003-07-15	MENT OF ASSIGNORS INTEREST;
2005-07-25	AS	<u></u>
Description: ASSIGNMENT GLOBESP, ASSIGNOR:INTERSIL CORPORATION; F	AN VIRATA, INC.,NEW JERSEY ASSIGN REEL/FRAME:016561/0040 2003-07-15	MENT OF ASSIGNORS INTEREST;

2005-07-25	AS	-		
Description: ASSIGNMENT GLOBESF ASSIGNOR:INTERSIL CORPORATION;	PANVIRATA, INC.,NEW JERSEY ASSIGN REEL/FRAME:016561/0550 2003-07-15	MENT OF ASSIGNORS INTEREST;		
2005-07-26	AS	-		
Description: ASSIGNMENT GLOBESF ASSIGNOR:INTERSIL CORPORATION;	ANVIRATA, INC., NEW JERSEY ASSIGN REEL/FRAME:016561/0550 2003-07-15	NMENT OF ASSIGNORS INTEREST;		
2005-07-25	AS	-		
Description: ASSIGNMENT GLOBESF ASSIGNOR:INTERSIL CORPORATION;	PANVIRATA, INC., NEW JERSEY ASSIGN REEL/FRAME:016561/0550 2003-07-15	NMENT OF ASSIGNORS INTEREST;		
2005-07-25	AS	-		
<b>Description:</b> ASSIGNMENT GLOBESPAN VIRATA, INC., NEW JERSEY ASSIGNMENT OF ASSIGNORS INTEREST; ASSIGNOR:INTERSIL CORPORATION; REEL/FRAME:016561/0040 2003-07-15				
2004-03-05	AS	-		
Description: ASSIGNMENT GLOBESPANVIRATA INCORPORATED, NEW JERSEY ASSIGNMENT OF ASSIGNORS INTEREST; ASSIGNORS:ANDREN, CARL F.; LUCAS, LEONARD VICTOR; REEL/FRAME:015045/0740; SIGNING DATES FROM 20040303 TO 20040304				

Post-Issuance (US): CORR-CERT Certificate of Correction 2008-07-15 2008 2008-08-05 2008 A Certificate of Correction was issued for this patent Reassignment (US) Table:

Assignee	Assignor	Date Signed	Reel/Frame	Date	
INTELLECTUAL VENTURES I LLC,WILMINGTON,DE,US	XOCYST TRANSFER AG L.L.C.	2011-07-18	026637/0603	2011-07-22	
Conveyance: MERGER (SEE	DOCUMENT FOR DETAILS).				
Corresponent: FOLEY & LAF	RDNER LLP 150 EAST GILMAN	STREET MADISON	N, WI 53701-1497		
	:	:			
CONEXANT INC.,NEWPORT BEACH,CA,US	BANK OF NEW YORK MELLON TRUST COMPANY, N.A. (FORMERLY, BANK OF NEW YORK TRUST COMPANY, N.A.)	2008-10-17	021731/0845	2008-10-27	
Conveyance: RELEASE BY S	SECURED PARTY (SEE DOCUI	MENT FOR DETAIL	.S).		
Corresponent: HAW-MINN LU 9645 SCRANTON ROAD, SUITE 140 SAN DIEGO, CA 92121					
XOCYST TRANSFER AG	CONEXANT, INC.	2008-10-16	022043/0591	2009-01-02	

L.L.C., WILMINGTON, DE, US					
Conveyance: ASSIGNMENT	OF ASSIGNORS INTEREST (S	EE DOCUMENT FOF	R DETAILS).		
Corresponent: MCDONNEL III CHICAGO, IL 60606	L BOEHNEN HULBERT & BERG	SHOFF LLP 300 SOU	TH WACKER DRIVE	ROBERT J. IRVINE	
GLOBESPANVIRATA INC.,RED BANK,NJ,US	INTERSIL CORPORATION	2008-08-27	021450/0637	2008-08-28	
INC.,RED DARK,RU,US	INTERSIL AMERICAS, INC.	2008-08-27	-	-	
Conveyance: CONFIRMATO	DRY ASSIGNMENT				
Corresponent: PATRICIA D	AILEY 100 SCHULZ DRIVE CON	IEXANT SYSTEMS, I	NC. RED BANK, NJ (	07701	
BANK OF NEW YORK TRUST COMPANY N.A.,CHICAGO,IL,US	CONEXANT, INC.	2006-11-13	018545/0298	2006-11-20	
Conveyance: SECURITY IN	TEREST (SEE DOCUMENT FOR	R DETAILS).	·····		
Corresponent: WALTER G.	HANCHUK CHADBOURNE & P/	ARKE LLP 30 ROCKE	FELLER PLAZA NEV	W YORK, NY 10112	
CONEXANT INC.,RED BANK,NJ,US	GLOBESPANVIRATA, INC.	2004-05-28	016937/0061	2005-11-01	
Conveyance: CHANGE OF I	NAME (SEE DOCUMENT FOR D	DETAILS).			
Corresponent: SAM TELPS	LACKY SB4-407 9868 SCRANTO	ON RD. SAN DIEGO,	CA 92121		
GLOBESPANVIRATA	ANDREN, CARL F.	2004-03-03	015045/0740	2004-03-05	
INCORPORATED,RED BANK,NJ,US	LUCAS, LEONARD VICTOR	2004-03-04	-		
Conveyance: ASSIGNMENT OF ASSIGNORS INTEREST (SEE DOCUMENT FOR DETAILS).					
Corresponent: HUNTON & V WASHINGTON, DC 20006-11	WILLIAMS LLP KEVIN T. DUNC/ 109	AN, ESQ. 1900 K STF	EET, N.W. SUITE 12	200 SUITE 1200	
GLOBESPANVIRATA INC.,RED BANK,NJ,US	INTERSIL CORPORATION	2003-07-15	016561/0550	2005-07-25	
Conveyance: ASSIGNMENT	OF ASSIGNORS INTEREST (S	EE DOCUMENT FOR	R DETAILS).		
Corresponent: SAM TALPA	LATSKY SB4-407 9868 SCRANT	TON RD. SAN DIEGO	, CA 92121		
GLOBESPAN VIRATA INC.,RED BANK,NJ,US	INTERSIL CORPORATION	2003-07-15	016561/0040	2005-07-25	
Conveyance: ASSIGNMENT	OF ASSIGNORS INTEREST (S	EE DOCUMENT FOF	R DETAILS).		
Corresponent: SAM TALPA	LATSKY SB4-407 9868 SCRANT	TON RD. SAN DIEGO	, CA 92121		

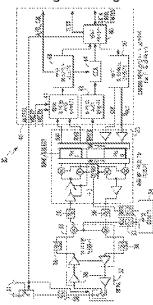
INTERSIL CORPORATION,PALM	CREDIT SUISSE FIRST BOSTON, AS COLLATERAL	2003-03-06	018826/0359	2007-01-31	
BAY,FL,US AGENT  Conveyance: RELEASE BY SECURED PARTY (SEE DOCUMENT FOR DETAILS).					
Corresponent: DENNIS HOPKINS CHADBOURNE & PARKE LLP 30 ROCKEFELLER PLAZA NEW YORK, NY 10112					

Maintenance Status (US): CC

Litigation (US): Opposition (EP): License (EP):

**EPO Procedural Status:** 

Front Page Drawing:



Assignee - Current US: INTELLECTUAL VENTURES I LLC

Record 7/7 JP04203551B2 The high data rate spread-spectrum transceiver and a related method

Publication Number: JP04203551B2 20090107

JP10322242A 19981204

Title: The high data rate spread-spectrum transceiver and a related method

**Title - DWPI:** High data rate spread spectrum transceiver has baseband processor and interconnected radio circuit modulator for spread spectrum; PSK modulating information for transmission via radio circuit, and includes at least one modified Walsh code for reducing average

DC signal during AC sig

Priority Number: US1997819846A

**Priority Date: 1997-03-17** 

Application Number: JP199867463A

**Application Date:** 1998-03-17 **Publication Date:** 2009-01-07

IPC Class Table:

IPC	Section	Class	Subclass	Class Group	Subgroup
H04B000140	Н	H04	H04B	H04B0001	H04B000140
H04B0001707	Н	H04	H04B	H04B0001	H04B0001707
H04J001300	Н	H04	H04J	H04J0013	H04J001300
H04J001312	Н	H04	H04J	H04J0013	H04J001312
H04L002718	Н	H04	H04L	H04L0027	H04L002718
H04L002730	Н	H04	H04L	H04L0027	H04L002730
H04Q000732	Н	H04	H04Q	H04Q0007	H04Q000732

#### IPC Class Table - DWPI:

IPC - DWPI	Section - DWPI	Class - DWPI	Subclass - DWPI	Class Group - DWPI	Subgroup - DWPI
H04B000140	Н	H04	H04B	H04B0001	H04B000140
H04B0001707	н	H04	H04B	H04B0001	H04B0001707
H04J001300	н	H04	H04J	H04J0013	H04J001300
H04J001312	Н	H04	H04J	H04J0013	H04J001312
H04L002718	Н	H04	H04L	H04L0027	H04L002718
H04L002730	Н	H04	H04L	H04L0027	H04L002730
H04Q000732	н	H04	H04Q	H04Q0007	H04Q000732
H04B000169	Н	H04	H04B	H04B0001	H04B000169

Assignee/Applicant: CONEXANT INC, JP

JP F Terms: | 5K011BA10 | 5K011DA15 | 5K011JA01 | 5K022EE02 | 5K022EE22 | 5K022EE32 | 5K033AA01 | 5K033BA02 | 5K033BA04 | 5K033BA11 | 5K033DA17 | 5K033DA19 | 5K033DB09 | 5K033DB10 | 5K067AA23 | 5K067BB02 | 5K067CC10 | 5K067EE02 | 5K067EE10 | 5K067HH11 JP FI Codes: | H04B00013822 | H04B000140 | H04B0001707 | H04B000726-V | H04J001300-200 | H04J001300-400 | H04J001300-D | H04J001316 | H04L001100-310B | H04L001228-300Z |

H04Q000700-641 | H04W008802 Assignee - Original: CONEXANT INC

Any CPC Table:

Туре		Additional	Version	Office
Current	H04J 13/0048	-	20130101	EP
Current	H04B 1/707		20130101	EP
Current	H04J 13/12		20130101	EP
Current	H04L 27/18		20130101	EP

ECLA: H04J001300B7B | H04B0001707 | H04J001312 | H04L002718 | T04J001300B7B |

T04J001312 Abstract:

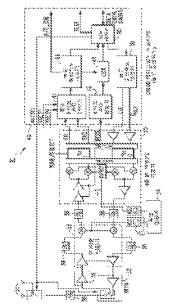
Language of Publication: JA INPADOC Legal Status Table:

Gazette Date	Code	INPADOC Legal Status Impact
2014-10-07	R250	+
Description: RECEIPT OF AN	INUAL FEES JAPANESE INTERN	MEDIATE CODE: R250
2013-10-08	R250	+
Description: RECEIPT OF AN	INUAL FEES JAPANESE INTERN	IEDIATE CODE: R250
2012-10-16	FPAY	+
Description: RENEWAL FEE	PAYMENT (PRS DATE IS RENEW	AL DATE OF DATABASE) PAYMENT UNTIL: 20131024
2011-10-25	FPAY	+
Description: RENEWAL FEE	PAYMENT (PRS DATE IS RENEW	AL DATE OF DATABASE) PAYMENT UNTIL: 20121024
2011-10-20	FPAY	+
Description: RENEWAL FEE	PAYMENT (PRS DATE IS RENEW	AL DATE OF DATABASE) PAYMENT UNTIL: 20111024
2010-11-24	R350	-
Description: WRITTEN NOTII	FICATION OF REGISTRATION OF	TRANSFER JAPANESE INTERMEDIATE CODE: R350

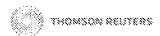
2010-11-24	FPAY	+
Description: RENEWAL FEE	PAYMENT (PRS DATE IS RENEWA	AL DATE OF DATABASE) PAYMENT UNTIL: 20111024
2010-11-15	S111	_
Description: BEOLIECT EAD	CHANCE OF OWNERSHIP OF DA	
CODE: R313113	CHANGE OF OWNERSHIP OR PAI	RT OF OWNERSHIP JAPANESE INTERMEDIATE
		· ·
2010-11-15	FPAY	+
Description: RENEWAL FEE	PAYMENT (PRS DATE IS RENEWA	AL DATE OF DATABASE) PAYMENT UNTIL: 20111024
	:	
2008-10-24	R150	+
	OF PATENT (=GRANT) OR REGISTE	RATION OF UTILITY MODEL JAPANESE
INTERMEDIATE CODE: R150		
2008-10-24	FPAY	+
		U DATE OF DATABASE) BAVAAENT LINTII - 204444224
Description: RENEWAL FEE	FAINEN (FRO DATE 10 KENEWA	AL DATE OF DATABASE) PAYMENT UNTIL: 20111024
2008-10-01	A521	-
Description: WRITTEN AMEN		ATE CODE: A821 2008-09-01
2008-09-04	A61	+
Description: FIRST PAYMEN A61 2008-08-29	T OF ANNUAL FEES (DURING GRA	ANT PROCEDURE) JAPANESE INTERMEDIATE CODE:
2008-08-30	A711	-
Description: NOTIFICATION	OF CHANGE IN APPLICANT JAPA	NESE INTERMEDIATE CODE: A711 2008-08-29
2008-08-11	A602	-
Description: WRITTEN PERM	MISSION OF EXTENSION OF TIME	JAPANESE INTERMEDIATE CODE: A602 2008-08-08
2009 07 24	AG01	
2008-07-31	A601	
Description: WRITTEN REQU	JEST FOR EXTENSION OF TIME .	JAPANESE INTERMEDIATE CODE: A601 2008-07-30
2008-07-02	A01	+
**********************************		
Description: WRITTEN DECI: JAPANESE INTERMEDIATE C		GRANT A REGISTRATION (UTILITY MODEL)
2009 62 29	A534	
2008-02-28	A521	

Description: WRITTEN AMENDMENT	JAPANESE INTERMEDIATE CODE: A523	2008-02-27				
2007-11-28	A131	-				
Description: NOTIFICATION OF REASONS FOR REFUSAL JAPANESE INTERMEDIATE CODE: A131 2007-11-27						
2007-05-02	A521	-				
Description: WRITTEN AMENDMENT	JAPANESE INTERMEDIATE CODE: A523	2007-05-01				
2007-01-31	A131	-				
Description: NOTIFICATION OF REAS	ONS FOR REFUSAL JAPANESE INTERM	EDIATE CODE: A131 2007-01-30				
2007-01-11	A977	-				
Description: REPORT ON RETRIEVAL	JAPANESE INTERMEDIATE CODE: A97	1007 2007-01-11				
2005-02-24	A621	+				
<b>Description:</b> WRITTEN REQUEST FOR APPLICATION EXAMINATION JAPANESE INTERMEDIATE CODE: A621 2005-02-23						

Post-Issuance (US):
Reassignment (US) Table:
Maintenance Status (US):
Litigation (US):
Opposition (EP):
License (EP):
EPO Procedural Status:
Front Page Drawing:



Assignee - Current US:



Copyright 2007-2016 THOMSON REUTERS

37



#### **United States Patent and Trademark Office**

Office of the Commissioner for Patents

# HIGH DATA RATE SPREAD SPECTRUM TRANSCEIVER AND ASSOCIATED METHODS

PATENT# 5982807 APPLICATION # 08819846

FILING DATE 03/17/1997 ISSUE DATE 11/09/1999

#### Payment Window Status

wiiwoow 11.5 Year		status Not Open		FEES Not Due	
- Veletalow	First Day to Pay	Swenerge Starts	Lost Day to Pay	Sistes	Fees
3.5 Year	11/09/2002	05/10/2003	11/10/2003	Closed	Paid
7.5 Year	11/09/2006	05/10/2007	11/09/2007	Closed	Paid
11.5 Year	11/09/2010	05/10/2011	11/09/2011	Not Open	Not Due

Patent has been reissued as Patent Number RE40231, Application Number 10005483.

#### Patent Holder Information

Customer # 204

Entity Status UNDISCOUNTED

Phone Number 3014248890

Address COMPUTER PACKAGES, INC.

414 HUNGERFORD DRIVE ROCKVILLE, MD 20850 UNITED STATES

Generated: 00/09/0016 01:19.50

P.O. Box 1459, Alexandria, VA 20319-1466 r www.espie.gov

Rembrandt Wireless

Ex. 2012

Apple Inc. v. Rembrandt Wireless Technologies, LP, IPR2020-00033 IPR2020-00036 Page 00128 Page 128

Electronic Patent Application Fee Transmittal						
Application Number:						
Filing Date:						
Title of Invention:	SYSTEM AND METHOD OF COMMUNICATION USING AT LEAST TWO MODULATION METHODS					
First Named Inventor/Applicant Name:	Gordon E. Bremer					
Filer:	Jor	n Steven Baughman	/ginny blundell			
Attorney Docket Number:	116	0797-0019-502				
Filed as Large Entity						
Filing Fees for ex parte reexam						
Description		Fee Code	Quantity	Amount	Sub-Total in USD(\$)	
Basic Filing:						
REQUEST FOR EX PARTE REEXAMINATION		1812	1	12000	12000	
Pages:		•	<u>'</u>			
Claims:						
Miscellaneous-Filing:						
Petition:						
Patent-Appeals-and-Interference:						
Post-ARevalore and Wistelses ance:						
EA. EVIE				IDD 2020 00	026 Daga 00120	

Apple Inc. v. Rembrandt Wireless Technologies, LP, IPR2020-00033 IPR2020-00036 Page 00129 Page 129

Description	Fee Code	Quantity	Amount	Sub-Total in USD(\$)
Extension-of-Time:				
Miscellaneous:				
	Tot	al in USD	(\$)	12000

Electronic Acknowledgement Receipt			
EFS ID:	26903085		
Application Number:	90013809		
International Application Number:			
Confirmation Number:	7821		
Title of Invention:	SYSTEM AND METHOD OF COMMUNICATION USING AT LEAST TWO MODULATION METHODS		
First Named Inventor/Applicant Name:	Gordon E. Bremer		
Customer Number:	28120		
Filer:	Jon Steven Baughman/giny blundell		
Filer Authorized By:	Jon Steven Baughman		
Attorney Docket Number:	110797-0019-502		
Receipt Date:	12-SEP-2016		
Filing Date:			
Time Stamp:	23:50:24		
Application Type:	Reexam (Third Party)		

### **Payment information:**

Submitted with Payment	yes
Payment Type	Deposit Account
Payment was successfully received in RAM	\$12000
RAM confirmation Number	7693
Deposit Account	181945
Authorized User	BAUGHMAN, STEVEN

The Director of the USPTO is hereby authorized to charge indicated fees and credit any overpayment as follows:

Ex. 2012

Apple In 6 divired in the randie Windless Frech Mollogies i ceten in Apple In 2020 1000 38 Cessing Teles 10036 Page 00131

=11 :1 :1					
File Listin			File Size(Bytes)/	Multi	Pages
Number	Document Description	File Name	Message Digest	Part /.zip	(if appl
			1289823		
1	Reexam - Affidavit/Decl/Exhibit Filed by 3rd Party	Ex_A_US8457228_Bremer.pdf	123eb0eb5e9be30a8abeb2adc1b2560fdfa e6c78	no	19
Warnings:					
Information:					
	Decrease Affiderita/Decl/Cubihita Filad bu		1602468		
2	Reexam - Affidavit/Decl/Exhibit Filed by 3rd Party	Ex_B_US13198568.pdf	69126666b6c8579d7c227661e1e08d1d23 b9b9ee	no	41
Warnings:	-			•	
Information:					
			16496599		
3	Reexam - Correspondence Address Change for 3rd Party	Ex_C_US8457228_Prosecution _History.pdf	5f35ee96936d57aa603464b8fc8e68d2cf8c 7eb4	no	384
Warnings:				•	
Information:					
			1052194		
4	Reexam - Affidavit/Decl/Exhibit Filed by 3rd Party	Ex_D_US5982807_Snell.pdf	fbfe0015e0bfabfcc8e63dc3a8e8aaab12e54 099	no	16
Warnings:	•		•		
Information:			,		
			1809503		
5	Reexam - Affidavit/Decl/Exhibit Filed by 3rd Party	Ex_H_US6075814.pdf	14a396002760612fae7e9933ed896c5554f5 ad3b	no	24
Warnings:					
Information:					
			1084692		
6	Reexam - Affidavit/Decl/Exhibit Filed by 3rd Party	Ex_I_Kamerman.pdf	6b8e686c52b581a67b7cf9682d8561be954 f50e7	no	12

Information	; brandt Wireless				
Warnings:					
13	Reexam - Affidavit/Decl/Exhibit Filed by 3rd Party	Ex_G_Mears_Decl_and_Upend er.pdf	c00bf38d68856317ac68c153091e76edce6 7896f	no	12
	Reevam - Affidavit/Docl/Evhibit Filad but	Ev G Maare Dock and Hoard	5397882		
Information	:		,		
Warnings:					
12	Reexam - Affidavit/Decl/Exhibit Filed by 3rd Party	Ex_F_Harris_4064_4.pdf	7ac92eb00b688fd1846cee7e296781c35abf e2b8	no	40
omation			9185991		
Information	•				
Warnings:			807.24		
11	Reexam - Affidavit/Decl/Exhibit Filed by 3rd Party	Ex_E_Harris_AN9614.pdf	3907873 80048f185afcd4837c5d0d1b9c1172b1a28 8b724	no	3
Information	<b>:</b>		- I		
Warnings:					
10	3rd Party	3 1 2011.pdf	2449fe1fed304ad3104521e03a2ee602fca1 45f3	no	23
	Reexam - Affidavit/Decl/Exhibit Filed by	Ev M 1158023580 Poply 4+4	1004556		
Information	•		,		
Warnings:					
9	Reexam - Affidavit/Decl/Exhibit Filed by 3rd Party	Ex_L_US5982807_Snell_File_Hi story_Part1.pdf	27cf2e50fa96f62545bf98e9067567fc6a487 b0f	no	125
			16516996		
Information	:				
Warnings:					
8	Reexam - Affidavit/Decl/Exhibit Filed by 3rd Party	Ex_K_US6614838_10_1_01_Re ply.pdf	955d26fe9607f728c8cee8ac5b6170b1e5c1 62be	no	9
			952745		
nformation	:				
Warnings:					
7	Reexam - Affidavit/Decl/Exhibit Filed by 3rd Party	Ex_J_09205205_OA_dtd_6_28 _01.pdf	01dd5a7591959c1a7212b6eb44cd633747 2d11e6	no	6
			794930		

Ex. 2012

Warnings: Information:	Copy of patent for which reexamination is requested	Copy_Patent_US8457228_Bre mer.pdf	1278700 1c154fc8c6ef3d788574694612028fa3e744 a0c2	no	19
Warnings:				no	19
Information:					
				'	
15					
15			1155777		
	Receipt of Orig. Ex Parte Request by Third Party	Request.pdf	421eb6909714c8494c7800c98e8cc797409 4ad46	no	127
Warnings:	-		•		
Information:					
			96089		
16	Reexam Certificate of Service	COS.pdf	c2ae07e2e0d22346c79bd045bfd1f964178 084eb	no	3
Warnings:					
Information:					
			131549		
17	Reexam - Info Disclosure Statement Filed by 3rd Party	SB08.pdf	7176d0c05f09f7f9b7b75cb14554f2d23fdb dbf3	no	2
Warnings:				•	
Information:					
			182288		
18	Transmittal of New Application	Transmittal 2.pdf	ab12c6b4008695c376aa54cd683b3186c56 984a0	no	3
Warnings:				l	
Information:					
			22920296		
19 R	eexam - Affidavit/Decl/Exhibit Filed by 3rd Party	Ex_L_US5982807_Snell_File_Hi story_Part2_labeled_u.pdf		no	125
Warnings:					
Information:					
			30230		
20	Fee Worksheet (SB06)	fee-info.pdf	bbf619b3d344a7cc41fd1fbc2750a9729801 85a2	no	2
Warnings:	-				
Information: Rembra	andt Wirologo				
Ex. 201	andt vvireiess o	Total Files Size (in bytes)	868		

Apple Inc. v. Rembrandt Wireless Technologies, LP, IPR2020-00033 IPR2020-00036 Page 00134 Page 134

This Acknowledgement Receipt evidences receipt on the noted date by the USPTO of the indicated documents, characterized by the applicant, and including page counts, where applicable. It serves as evidence of receipt similar to a Post Card, as described in MPEP 503.

#### New Applications Under 35 U.S.C. 111

If a new application is being filed and the application includes the necessary components for a filing date (see 37 CFR 1.53(b)-(d) and MPEP 506), a Filing Receipt (37 CFR 1.54) will be issued in due course and the date shown on this Acknowledgement Receipt will establish the filing date of the application.

#### National Stage of an International Application under 35 U.S.C. 371

If a timely submission to enter the national stage of an international application is compliant with the conditions of 35 U.S.C. 371 and other applicable requirements a Form PCT/DO/EO/903 indicating acceptance of the application as a national stage submission under 35 U.S.C. 371 will be issued in addition to the Filing Receipt, in due course.

#### New International Application Filed with the USPTO as a Receiving Office

If a new international application is being filed and the international application includes the necessary components for an international filing date (see PCT Article 11 and MPEP 1810), a Notification of the International Application Number and of the International Filing Date (Form PCT/RO/105) will be issued in due course, subject to prescriptions concerning national security, and the date shown on this Acknowledgement Receipt will establish the international filing date of the application.

US008457228B2

## (12) United States Patent

**Bremer** 

(10) Patent No.:

US 8,457,228 B2

(45) Date of Patent:

*Jun. 4, 2013

#### (54) SYSTEM AND METHOD OF COMMUNICATION USING AT LEAST TWO MODULATION METHODS

(76) Inventor: Gordon F. Bremer, Clearwater, FL (US)

(*) Notice: Subject to any disclaimer, the term of this

patent is extended or adjusted under 35

U.S.C. 154(b) by 0 days.

This patent is subject to a terminal dis-

claimer.

(21) Appl. No.: 13/198,568

(22) Filed: Aug. 4, 2011

(65) Prior Publication Data

US 2012/0106604 A1 May 3, 2012

#### Related U.S. Application Data

- (63) Continuation of application No. 12/543,910, filed on Aug. 19, 2009, now Pat. No. 8,023,580, which is a continuation of application No. 11/774,803, filed on Jul. 9, 2007, now Pat. No. 7,675,965, which is a continuation of application No. 10/412,878, filed on Apr. 14, 2003, now Pat. No. 7,248,626, which is a continuation-in-part of application No. 09/205,205, filed on Dec. 4, 1998, now Pat. No. 6,614,838.
- (60) Provisional application No. 60/067,562, filed on Dec. 5, 1997.
- (51) **Int. Cl. H04L 5/12** (2006.01)

375/305, 308; 455/102, 110; 332/108, 119, 332/120, 151

See application file for complete search history.

#### (56) References Cited

#### U.S. PATENT DOCUMENTS

A	5/1973	Acker et al.
A	9/1973	Bremer
A	7/1976	Rigby et al.
A	5/1978	Amster
A	6/1982	Armstrong et al.
A	4/1983	Armstrong
	A A A A	A 9/1973 A 7/1976 A 5/1978 A 6/1982

(Continued)

#### OTHER PUBLICATIONS

"Conelrad Emergency Radio Notification System Born in 1951", www.modestoradiomuseum.org, Accessed on Dec. 5, 2010, 2 pages.

#### (Continued)

Primary Examiner — Dac Ha

(74) Attorney, Agent, or Firm — Condo Roccia LLP

#### (57) ABSTRACT

A device may be capable of communicating using at least two type types of modulation methods. Methods and systems are provided for communication of data according to a communications method in which a master transceiver communicates with one or more slave transceivers according to a master/slave relationship. A first data message may include first information and second information that are modulated according to a first modulation method. The second information may include lower data rate data. A second data message may include third information that may be modulated according to the first modulation method and that may indicate an impending change to a second modulation method. The second modulation method may be used for transmitting fourth information, and the fourth information may be included in the second message. The fourth information may include higher data rate data, for example Internet access data.

#### 52 Claims, 8 Drawing Sheets

Type A Medalation	Type A Madulation	Type A Modulation
Training Signal	Data Signal to Type A Trib	Traiting Signal
(with Type A Address)		

#### <u>170</u>

	Type A Modulation	Type B Modernation	Type A Modulesce
	Training Signal	Dana Signal to Type 8 Trib with Type B address	Trailing Signal
-	(with notification of		
- 8	change to Type B)		

<u>172</u>

Rembrandt Wireless

Ex. 2012

### US 8,457,228 B2

Page 2

	U.S.	PATENT	DOCUMENTS	5,805,755	A	9/1998	Amersfoort et al.
1 161 767		9/1094	D	5,812,537	A	9/1998	Betts et al.
4,464,767			Bremer	5,825,517	A	10/1998	Antoniades et al.
4,503,545			Bremer et al.	5,828,657	A	10/1998	Betts et al.
4,509,171			Bremer et al.	5,841,500	A	11/1998	Patel
4,516,216			Armstrong	5,844,944	A		Betts et al.
4,525,846			Bremer et al.	5,859,877	A	1/1999	Betts et al.
4,525,847			Bremer	5,881,047		3/1999	Bremer et al.
4,532,640			Bremer et al.	5,881,142	A	3/1999	Frankel et al.
4,630,286		12/1986		5,901,205		5/1999	Smith et al.
4,645,871			Bremer et al.	5,915,003	A	6/1999	Bremer et al.
4,654,807			Bremer	5,936,949	A	8/1999	Pasternak et al.
4,663,766			Bremer	5,940,438			Poon et al.
4,677,625			Betts et al.	5,960,400	A		Bremer
4,782,498			Copeland, III	5,963,620	A	10/1999	Frankel et al.
4,811,357			Betts et al.	5,999,563			Polley et al.
4,862,464			Betts et al.	6,011,814	A	1/2000	Martinez et al.
4,924,516			Bremer et al.	6,021,158	A	2/2000	Schurr et al.
4,926,448			Kraul et al.	6,031,897		2/2000	Bremer et al.
4,939,748			Betts et al.	6,061,392	A	5/2000	Bremer et al.
5,008,903			Betts et al.	6,067,297	A	5/2000	Beach
5,050,536		9/1991		6,072,779	A	6/2000	Tzannes et al.
5,070,536			Mahany et al.	6,075,512		6/2000	Patel et al.
5,081,647			Bremer	6,097,858	A	8/2000	Laor
5,099,478			Bremer et al.	6,097,860	A	8/2000	Laor
5,168,535		12/1992		6,101,299	A	8/2000	Laor
5,206,854			Betts et al.	6,108,347	A	8/2000	Holmquist
5,230,010			Betts et al.	6,111,936	A	8/2000	Bremer
5,239,306			Siwiak et al.	6,125,148	A	9/2000	Frodigh et al.
5,239,607			da Silva et al.	6,134,245	A	10/2000	Scarmalis
5,251,236			Brehmer et al.	6,154,524	A	11/2000	Bremer
5,251,328		10/1993		6,157,680	A	12/2000	Betts et al.
5,257,396			Auld, Jr. et al.	6,160,790	A	12/2000	Bremer
5,280,503			Betts et al.	6,175,436	В1	1/2001	Jackel
5,311,557			Betts et al.	6,185,083	В1	2/2001	Mathieu et al.
5,311,578			Bremer et al.	6,208,663	B1*	3/2001	Schramm et al 370/465
5,345,332			daSilva et al.	6,212,227	В1	4/2001	Ko et al.
5,355,362			Gorshe et al.	6,236,481	В1	5/2001	Laor
5,373,149			Rasmussen	6,236,717	В1	5/2001	Bremer et al.
5,392,154			Chang et al.	6,243,391	В1	6/2001	Holmquist
5,412,651			Gorshe	6,252,644	В1	6/2001	Patel
5,414,540			Patel et al.	6,272,108	В1	8/2001	Chapman
5,436,930			Bremer et al.	6,272,154	B1	8/2001	Bala et al.
5,444,704			Henderson et al.	6,292,281	В1	9/2001	Bala et al.
5,448,555			Bremer et al.	6,307,653	В1	10/2001	Bala et al.
5,450,456			Mueller	6,307,893	B1	10/2001	Bremer et al.
5,473,675			Chapman et al.	6,307,923	В1	10/2001	Bremer et al.
5,475,713			Bremer et al.	6,320,879	В1	11/2001	Bremer
5,506,866			Bremer et al.	6,320,993		11/2001	Laor
5,513,212			Bremer	6,330,275	В1	12/2001	Bremer
5,513,213			Patel et al. Betts et al.	6,335,992	B1	1/2002	Bala et al.
5,521,942				6,347,008	B1	2/2002	Vodhanel
5,530,718			Gradeler et al.	6,348,986			Doucet et al.
5,537,398		7/1996	Siwiak 370/204	6,408,056	В1	6/2002	Bremer et al.
5,537,411 5,537,436			Bottoms et al.	6,445,733	B1	9/2002	Zuranski et al.
5,540,456			Meier-Burkamp et al.	6,470,110		10/2002	
5,548,222			Jensen et al.	6,480,645			Peale et al.
5,550,881			Sridhar et al.	6,493,475		12/2002	
5,559,791			Bremer et al.	6,529,652		3/2003	
5,559,791			Bottoms et al.	6,535,589			Nauman et al.
5,559,810			Gilbert et al.	6,546,090			Bremer et al.
5,563,883		10/1996		6,549,692			Harel et al.
5,570,295			Isenberg et al.	6,556,540			Mawhinney et al.
5,577,087		11/1996		6,580,709			Gorshe et al.
5,602,869		2/1997		6,580,785			Bremer et al.
5,629,992			Amersfoort et al.	6,591,029			Lin et al.
5,642,379			Bremer	6,597,827			Brener et al.
5,651,114			Davidson, Jr.	6,603,894		8/2003	
5,661,718			Bremer et al.	6,614,838			Bremer 375/220
5,671,250			Bremer et al.	6,628,857			Bonadeo et al.
5,684,825		11/1997		6,631,119	В1	10/2003	Mawhinney et al.
			Betts et al.	6,633,693	В1		Peale et al.
5,684,834 5,711,012			Bottoms et al.	6,647,058			Bremer et al.
5,719,922			Bremer et al.	6,658,096			Bremer et al.
5,719,922			Bremer et al.	6,671,328			Poon et al.
5,748,811			Amersfoort et al.	6,690,644		2/2004	
3,740,011 D 4.764,600		5/1998 9/1000:	Needham et al	6,690,849			Dadap, Jr. et al.
Rembigand	ťχVV	ırejess	Iviha et al	6,715,124		3/2004	
Ex. 2012	Δ.	0/1000	Bingel et al.	6,744,883			Bingel et al.
LA. 204209	А	J/ 1778	andt Wireless Technologies	0,777,003	וע	0/2004	IDD2020 Annak Da
Annla Ina	, c	Ombro	ndt Wirologo Toobnologioo		ロつり	20 00	U3311 174070-00030 1 9

Apple Inc. v. Rembrandt Wireless Technologies, LP, IPR2020-00033 IPR2020-00036 Page 00137 Page 137

6,771,740 B1	8/2004	Bingel	Benson (Ed.), "Television Engineering Handbook", McGraw-Hill
6,775,355 B1	8/2004	Bingel et al.	Publishers, NY, 1992, 4.14, 4.15, 4.24, 4.34 and 4.35.
6,782,094 B1		Venz et al.	Bluetooth®, "Specification of the Bluetooth System, Master Table of
6,782,096 B1		Bremer et al.	
6,885,730 B1		Bremer	Contents & Compliance Requirements", Specification vol. 0, Nov. 4,
6,922,415 B1		Bremer et al.	2004, V2.0, 1-1230.
6,950,444 B1		Holmquist et al.	Bluetooth®, "Specification of the Bluetooth System, Core", Dec. 1,
6,970,501 B1		Bremer et al.	1999, V1.0B, 1-1082.
7,006,445 B1		Cole et al.	Bluetooth®, "Specification of the Bluetooth System, Profiles",
	3/2006		Specification vol. 2, Dec. 1, 1999, V1.0B, 1-440.
7,013,421 B2			Chorafas (Ed.), "Telephony: Today and Tomorrow", Prentice-Hall,
7,020,266 B2		Bremer et al.	
7,023,829 B1		Holmquist et al.	Inc., NJ, 1984, Chapter 15, 191-197.
7,035,380 B1		Bingel et al.	Erickson (Ed.), "Options for Presentation of Multilingual Text: Use
7,046,798 B2		Betts et al.	of the Unicode Standard", Mar. 14, 1997, 20 pages.
7,058,833 B1		Bremer et al.	Freeman (Ed.), "Telecommunications Systems Engineering: Analog
7,065,205 B1		Bingel et al.	and Digital Network Design", John Wiley and Sons, Inc., NY, 1980,
7,127,048 B2		Bremer et al.	180.
7,130,338 B2		Bremer et al.	Goodman (Ed.), "Radio Amateur's Handbook", The American Radio
7,155,016 B1	12/2006	Betts et al.	•
7,170,867 B2	1/2007	O'Toole et al.	Relay League, Inc., CN, 1965, Chapter 10, 291-295.
7,248,626 B2	7/2007	Bremer	Green (Ed.), "RTTY Handbook", Tab Books, 1972, Chapter 4, 266-
7,272,215 B2	9/2007	Bremer et al.	273.
7,289,604 B2	10/2007	Bremer	IEEE Information Technology, "Wireless LAN Medium Access Con-
7,289,610 B2		Bremer et al.	trol (MAC) and Physical Layer (PHY) Specifications", 1997, 1-466.
7,352,803 B2		Bremer et al.	Jurgen (Ed.), "Digital Consumer Electronics Handbook", McGraw-
7,471,777 B2		Bremer et al.	Hill Publications, NY, 1997, 27.7-27.10.
7,675,965 B2		Bremer	
7,707,446 B2		Bremer et al.	Kuecken (Ed.), "Talking Computers and Telecommunications", Van
7,711,109 B2		Betts et al.	Nostrand Reinhold Company, Inc., NY, 1983, 32-36.
7,747,000 B2		Bremer et al.	Margulies (Ed.), "SCSA Book", Telecom Library, Inc., NJ, 1993,
		Bremer	Chapter 8, 250.
8,023,580 B2 *			Martin (Ed.), "Telecommunications and the Computer", Prentice-
2001/0022836 A1		Bremer et al.	Hall, Inc., NJ, 2nd Edition, 1976, Chapter 21, 410-423.
2002/0041662 A1		Bremer et al.	Mazda, (Ed.), "Electronics Engineer's Reference Book", 5.sup.th
2002/0167949 A1		Bremer et al.	
2003/0039348 A1		Bremer et al.	Edition, Butterworth and Company Publishers, London, 1983, 54.5-
2003/0210773 A1		Bremer et al.	54.8.
2003/0210779 A1		Bremer et al.	Newton (Ed.), "Newton's Telecom Dictionary", Flatiron Publica-
2004/0013183 A1		Bremer	tions, Inc., NY, Apr. 1994, 7th Edition, 9, 363, 364, 426, 427, 428, 429
2004/0042510 A1		Bremer et al.	and 430.
2004/0052361 A1		Betts et al.	Pallott and Miller, "Implementing Message Priority Polices Over an
2004/0066929 A1	4/2004	Bremer et al.	802.11 Based Mobile Ad Hoc Network", IEEE, Military Communi-
2004/0081233 A1	4/2004	Bremer et al.	cations Conference, 2001, MILCOM 2001, Communications for
2004/0179662 A1	9/2004	Bremer et al.	
2004/0213170 A1	10/2004	Bremer	Network-Centric Operations: Creating the Information Force, Oct.
2004/0258236 A1	12/2004	Bremer et al.	28-31, 2001, 2, 860-864.
2005/0025153 A1	2/2005	Bremer et al.	The National Association for Amateur Radio (ARRL), Radioteletype
2005/0074057 A1	4/2005	Bremer et al.	(RTTY), "Basic Principles and Machines", Chapter 2.1, Book or
2005/0147158 A1	7/2005	Bremer et al.	Journal Title Unknown, Date Unknown, pp. 13 and 14.
2005/0152404 A1		Holmquist et al.	The National Association for Amateur Radio (ARRL). Radioteletype
2005/0152404 A1 2005/0163303 A1	7/2005	Holmquist et al. Bremer et al.	The National Association for Amateur Radio (ARRL), Radioteletype (RTTY), "Autostart", Chapter 3.4. "references", Chapter 8. Book or
2005/0163303 A1	7/2005 7/2005	Bremer et al.	(RTTY), "Autostart", Chapter 3.4, "references", Chapter 8, Book or
2005/0163303 A1 2005/0180545 A1	7/2005 7/2005 8/2005	Bremer et al. Bremer	(RTTY), "Autostart", Chapter 3.4, "references", Chapter 8, Book or Journal Title Unknown, Date Unknown, pp. 107-111, 183, 185, 186
2005/0163303 A1 2005/0180545 A1 2006/0188088 A1	7/2005 7/2005 8/2005 8/2006	Bremer et al. Bremer Bingel et al.	(RTTY), "Autostart", Chapter 3.4, "references", Chapter 8, Book or Journal Title Unknown, Date Unknown, pp. 107-111, 183, 185, 186 and 187.
2005/0163303 A1 2005/0180545 A1 2006/0188088 A1 2006/0193465 A1	7/2005 7/2005 8/2005 8/2006 8/2006	Bremer et al. Bremer Bingel et al. Betts et al.	(RTTY), "Autostart", Chapter 3.4, "references", Chapter 8, Book or Journal Title Unknown, Date Unknown, pp. 107-111, 183, 185, 186 and 187. Rzeszewski (Ed.), "Color Television", IEEE Press, John Wiley and
2005/0163303 A1 2005/0180545 A1 2006/0188088 A1 2006/0193465 A1 2006/0195712 A1	7/2005 7/2005 8/2005 8/2006 8/2006 8/2006	Bremer et al. Bremer Bingel et al. Betts et al. Bremer et al.	(RTTY), "Autostart", Chapter 3.4, "references", Chapter 8, Book or Journal Title Unknown, Date Unknown, pp. 107-111, 183, 185, 186 and 187.
2005/0163303 A1 2005/0180545 A1 2006/0188088 A1 2006/0193465 A1 2006/0195712 A1 2007/0047730 A1	7/2005 7/2005 8/2005 8/2006 8/2006 8/2006 3/2007	Bremer et al. Bremer Bingel et al. Betts et al. Bremer et al. Bremer et al.	(RTTY), "Autostart", Chapter 3.4, "references", Chapter 8, Book or Journal Title Unknown, Date Unknown, pp. 107-111, 183, 185, 186 and 187. Rzeszewski (Ed.), "Color Television", IEEE Press, John Wiley and
2005/0163303 A1 2005/0180545 A1 2006/0188088 A1 2006/0193465 A1 2006/0195712 A1 2007/0047730 A1 2007/0047733 A1	7/2005 7/2005 8/2005 8/2006 8/2006 8/2006 3/2007 3/2007	Bremer et al. Bremer Bingel et al. Betts et al. Bremer et al. Bremer et al. Bremer et al.	(RTTY), "Autostart", Chapter 3.4, "references", Chapter 8, Book or Journal Title Unknown, Date Unknown, pp. 107-111, 183, 185, 186 and 187.  Rzeszewski (Ed.), "Color Television", IEEE Press, John Wiley and Sons, Inc, NY, 1983, 3, 8 and 9.
2005/0163303 A1 2005/0180545 A1 2006/0188088 A1 2006/0193465 A1 2006/0195712 A1 2007/0047730 A1 2007/0047733 A1 2007/0286187 A1	7/2005 7/2005 8/2005 8/2006 8/2006 8/2006 3/2007 3/2007 12/2007	Bremer et al. Bremer Bingel et al. Betts et al. Bremer et al. Bremer et al. Bremer et al. Bremer et al.	(RTTY), "Autostart", Chapter 3.4, "references", Chapter 8, Book or Journal Title Unknown, Date Unknown, pp. 107-111, 183, 185, 186 and 187.  Rzeszewski (Ed.), "Color Television", IEEE Press, John Wiley and Sons, Inc, NY, 1983, 3, 8 and 9.  Shrader (Ed.), "Electronic Communication", McGraw-Hill Publishers, NY, 1959, 551-555.
2005/0163303 A1 2005/0180545 A1 2006/0188088 A1 2006/0193465 A1 2006/0195712 A1 2007/0047730 A1 2007/0047733 A1 2007/0286187 A1 2008/0013608 A1	7/2005 7/2005 8/2005 8/2006 8/2006 8/2006 3/2007 3/2007 1/2008	Bremer et al. Bremer Bingel et al. Betts et al. Bremer et al.	(RTTY), "Autostart", Chapter 3.4, "references", Chapter 8, Book or Journal Title Unknown, Date Unknown, pp. 107-111, 183, 185, 186 and 187.  Rzeszewski (Ed.), "Color Television", IEEE Press, John Wiley and Sons, Inc, NY, 1983, 3, 8 and 9.  Shrader (Ed.), "Electronic Communication", McGraw-Hill Publishers, NY, 1959, 551-555.  Shrader (Ed.), "Electronic Communication", McGraw-Hill Publish-
2005/0163303 A1 2005/0180545 A1 2006/0188088 A1 2006/0193465 A1 2007/0047730 A1 2007/0286187 A1 2008/0013608 A1 2008/0019432 A1	7/2005 7/2005 8/2005 8/2006 8/2006 8/2006 3/2007 3/2007 1/2008 1/2008	Bremer et al. Bremer Bingel et al. Betts et al. Bremer et al.	(RTTY), "Autostart", Chapter 3.4, "references", Chapter 8, Book or Journal Title Unknown, Date Unknown, pp. 107-111, 183, 185, 186 and 187.  Rzeszewski (Ed.), "Color Television", IEEE Press, John Wiley and Sons, Inc, NY, 1983, 3, 8 and 9.  Shrader (Ed.), "Electronic Communication", McGraw-Hill Publishers, NY, 1959, 551-555.  Shrader (Ed.), "Electronic Communication", McGraw-Hill Publishers, NY, 1959, 519.
2005/0163303 A1 2005/0180545 A1 2006/0188088 A1 2006/0193465 A1 2007/0047730 A1 2007/0047733 A1 2007/0286187 A1 2008/0013608 A1 2008/0019432 A1 2009/0111422 A1	7/2005 7/2005 8/2005 8/2006 8/2006 8/2006 3/2007 3/2007 1/2008 1/2008 4/2009	Bremer et al. Bremer Bingel et al. Betts et al. Bremer et al.	(RTTY), "Autostart", Chapter 3.4, "references", Chapter 8, Book or Journal Title Unknown, Date Unknown, pp. 107-111, 183, 185, 186 and 187.  Rzeszewski (Ed.), "Color Television", IEEE Press, John Wiley and Sons, Inc, NY, 1983, 3, 8 and 9.  Shrader (Ed.), "Electronic Communication", McGraw-Hill Publishers, NY, 1959, 551-555.  Shrader (Ed.), "Electronic Communication", McGraw-Hill Publishers, NY, 1959, 519.  Third Generation Partnership Project (3GPP)-Technologies Web
2005/0163303 A1 2005/0180545 A1 2006/0188088 A1 2006/0193465 A1 2006/0195712 A1 2007/0047730 A1 2007/0286187 A1 2008/0013608 A1 2008/0019432 A1 2009/0111422 A1 2009/0262911 A1	7/2005 7/2005 8/2005 8/2006 8/2006 8/2006 3/2007 3/2007 1/2008 1/2008 4/2009 10/2009	Bremer et al. Bremer Bingel et al. Betts et al. Bremer et al.	(RTTY), "Autostart", Chapter 3.4, "references", Chapter 8, Book or Journal Title Unknown, Date Unknown, pp. 107-111, 183, 185, 186 and 187.  Rzeszewski (Ed.), "Color Television", IEEE Press, John Wiley and Sons, Inc, NY, 1983, 3, 8 and 9.  Shrader (Ed.), "Electronic Communication", McGraw-Hill Publishers, NY, 1959, 551-555.  Shrader (Ed.), "Electronic Communication", McGraw-Hill Publishers, NY, 1959, 519.  Third Generation Partnership Project (3GPP)-Technologies Web Page, http://www.3gpp.org/-technologies-, Accessed on Feb. 8,
2005/0163303 A1 2005/0180545 A1 2006/0188088 A1 2006/0193465 A1 2006/0195712 A1 2007/0047730 A1 2007/0286187 A1 2008/0013608 A1 2008/0019432 A1 2009/0262911 A1 2009/0262912 A1	7/2005 7/2005 8/2005 8/2006 8/2006 8/2006 3/2007 3/2007 1/2008 1/2008 4/2009 10/2009	Bremer et al. Bremer Bingel et al. Betts et al. Bremer et al.	(RTTY), "Autostart", Chapter 3.4, "references", Chapter 8, Book or Journal Title Unknown, Date Unknown, pp. 107-111, 183, 185, 186 and 187.  Rzeszewski (Ed.), "Color Television", IEEE Press, John Wiley and Sons, Inc, NY, 1983, 3, 8 and 9.  Shrader (Ed.), "Electronic Communication", McGraw-Hill Publishers, NY, 1959, 551-555.  Shrader (Ed.), "Electronic Communication", McGraw-Hill Publishers, NY, 1959, 519.  Third Generation Partnership Project (3GPP)-Technologies Web Page, http://www.3gpp.org/-technologies-, Accessed on Feb. 8, 2011, 2 pages.
2005/0163303 A1 2005/0180545 A1 2006/0188088 A1 2006/0193465 A1 2006/0195712 A1 2007/0047730 A1 2007/0286187 A1 2008/0013608 A1 2008/0019432 A1 2009/0111422 A1 2009/0262911 A1 2009/0262912 A1 2010/0183055 A1	7/2005 7/2005 8/2005 8/2006 8/2006 8/2006 3/2007 1/2008 1/2008 4/2009 10/2009 10/2009 7/2010	Bremer et al. Bremer Bingel et al. Betts et al. Bremer et al.	(RTTY), "Autostart", Chapter 3.4, "references", Chapter 8, Book or Journal Title Unknown, Date Unknown, pp. 107-111, 183, 185, 186 and 187.  Rzeszewski (Ed.), "Color Television", IEEE Press, John Wiley and Sons, Inc, NY, 1983, 3, 8 and 9.  Shrader (Ed.), "Electronic Communication", McGraw-Hill Publishers, NY, 1959, 551-555.  Shrader (Ed.), "Electronic Communication", McGraw-Hill Publishers, NY, 1959, 519.  Third Generation Partnership Project (3GPP)-Technologies Web Page, http://www.3gpp.org/-technologies-, Accessed on Feb. 8, 2011, 2 pages.  Vilips (Ed.), "Data Modem: Selection and Evaluation Guide", Artech
2005/0163303 A1 2005/0180545 A1 2006/0188088 A1 2006/0193465 A1 2006/0195712 A1 2007/0047730 A1 2007/0286187 A1 2008/0013608 A1 2008/0019432 A1 2009/0262911 A1 2009/0262912 A1	7/2005 7/2005 8/2005 8/2006 8/2006 8/2006 3/2007 1/2008 1/2008 4/2009 10/2009 10/2009 7/2010	Bremer et al. Bremer Bingel et al. Betts et al. Bremer et al.	(RTTY), "Autostart", Chapter 3.4, "references", Chapter 8, Book or Journal Title Unknown, Date Unknown, pp. 107-111, 183, 185, 186 and 187.  Rzeszewski (Ed.), "Color Television", IEEE Press, John Wiley and Sons, Inc, NY, 1983, 3, 8 and 9.  Shrader (Ed.), "Electronic Communication", McGraw-Hill Publishers, NY, 1959, 551-555.  Shrader (Ed.), "Electronic Communication", McGraw-Hill Publishers, NY, 1959, 519.  Third Generation Partnership Project (3GPP)-Technologies Web Page, http://www.3gpp.org/-technologies-, Accessed on Feb. 8, 2011, 2 pages.
2005/0163303 A1 2005/0180545 A1 2006/0188088 A1 2006/0193465 A1 2006/0195712 A1 2007/0047730 A1 2007/0286187 A1 2008/0013608 A1 2008/0019432 A1 2009/0111422 A1 2009/0262911 A1 2009/0262912 A1 2010/0183055 A1 2010/0246598 A1	7/2005 7/2005 8/2005 8/2006 8/2006 8/2007 3/2007 12/2007 1/2008 1/2008 4/2009 10/2009 7/2010 9/2010	Bremer et al. Bremer Bingel et al. Betts et al. Bremer Bremer et al.	(RTTY), "Autostart", Chapter 3.4, "references", Chapter 8, Book or Journal Title Unknown, Date Unknown, pp. 107-111, 183, 185, 186 and 187.  Rzeszewski (Ed.), "Color Television", IEEE Press, John Wiley and Sons, Inc, NY, 1983, 3, 8 and 9.  Shrader (Ed.), "Electronic Communication", McGraw-Hill Publishers, NY, 1959, 551-555.  Shrader (Ed.), "Electronic Communication", McGraw-Hill Publishers, NY, 1959, 519.  Third Generation Partnership Project (3GPP)-Technologies Web Page, http://www.3gpp.org/-technologies-, Accessed on Feb. 8, 2011, 2 pages.  Vilips (Ed.), "Data Modem: Selection and Evaluation Guide", Artech
2005/0163303 A1 2005/0180545 A1 2006/0188088 A1 2006/0193465 A1 2006/0195712 A1 2007/0047730 A1 2007/0286187 A1 2008/0013608 A1 2008/0019432 A1 2009/0111422 A1 2009/0262911 A1 2009/0262912 A1 2010/0183055 A1 2010/0246598 A1	7/2005 7/2005 8/2005 8/2006 8/2006 8/2007 3/2007 12/2007 1/2008 1/2008 4/2009 10/2009 7/2010 9/2010	Bremer et al. Bremer Bingel et al. Betts et al. Bremer et al.	(RTTY), "Autostart", Chapter 3.4, "references", Chapter 8, Book or Journal Title Unknown, Date Unknown, pp. 107-111, 183, 185, 186 and 187.  Rzeszewski (Ed.), "Color Television", IEEE Press, John Wiley and Sons, Inc, NY, 1983, 3, 8 and 9.  Shrader (Ed.), "Electronic Communication", McGraw-Hill Publishers, NY, 1959, 551-555.  Shrader (Ed.), "Electronic Communication", McGraw-Hill Publishers, NY, 1959, 519.  Third Generation Partnership Project (3GPP)-Technologies Web Page, http://www.3gpp.org/-technologies-, Accessed on Feb. 8, 2011, 2 pages.  Vilips (Ed.), "Data Modem: Selection and Evaluation Guide", Artech House, Inc, MA, 1972, Section 1, 3 pages.

Federal Communications Commission(FCC), "Emergency Alert System", Public Safety and Homeland Security Bureau, www.fcc. gov/pshs/services/eas, Accessed on Dec. 5, 2010, 2 pages.

"Specialized Communications Techniques for the Radio Amateur", The American Radio Relay League, Inc., 1975, 1st Edition, Chapter 4, 78-83.

"Specialized Communications Techniques for the Radio Amateur", The American Radio Relay League, Inc., 1975, 1st Edition, Chapter 5, 99-113.

Rates be Fahred "Twindbands Telecommunications Handbook", McGraw-Hill Publishing, NY, 2000, Chapter 9, 128, 129, 131, 132, Ex. 2012

Wilson et al. (Ed.), "The ARRL Handbook for Radio Communications", 85th Edition, The American Radio Relay League, 2008, Chapter 9, 9.32, 9.33 and 9.34.

Wilson et al. (Ed.) "The ARRL Handbook for Radio Communica-

Wilson et al. (Ed.), "The ARRL Handbook for Radio Communications", 64th Edition, The American Radio Relay League Inc., 1986, Chapter 14, 14-13 and 14-14.

International Telecommunications Union, Telecommunication Standardization Sector of ITU (ITU-T), Series T: Terminal Equipments and Protocols for Telematic Services, "Procedures for Document Facsimile Transmission in the General Switched Telephone Network", ITU-T Recommendation T.30, Jul. 1996, 176 pages.

Apple Inc. v. Rembrandt Wireless Technologies, LP, IPR2020-00033 IPR2020-00036 Page 00138 Page 138

Chapter 19, 19-9-19-13.

International Telecommunications Union, The International Telegraph and Telephone Consultative Committee (CCITT), Data Communication Over the Telephone Network, "A 2-Wire Modem for Facsimile Applications with Rates Up to 14 400 bit/s", Recommendation V.17, Feb. 1991, 13 pages.

International Telecommunications Union, Telecommunication Standardization Sector of ITU (ITU-T), Series T: Terminal Equipments and Protocols for Telematic Services, "Standardization of Group 3 Facsimile Terminals for Document Transmission", ITU-T Recommendation T.4, Jul. 1996, 60 pages.

International Telecommunications Union, Telecommunication Standardization Sector of ITU (ITU-T), Series T: Terminal for Telematic Services, "Standardization of Group 3 Facsimile Terminals for Document Transmission", ITU-T Recommendation T.4-Amendment 1, Jul. 1997, 10 pages.

International Telecommunications Union, Telecommunication Standardization Sector of ITU (ITU-T), Series T: Terminals for Telematic

Services, "Standardization of Group 3 Facsimile Terminals for Document Transmission", ITU-T Recommendation T.4-Amendment 2, Oct. 1997, 14 pages.

International Telecommunications Union, Telecommunication Standardization Sector of ITU (ITU-T), Series T: Terminals for Telematic Services, "Procedures for Document Facsimile Transmission in the General Switched Telephone Network", ITU-T Recommendation T.30-Amendment 1, Jul. 1997, 110 pages.

International Telecommunications Union, Telecommunication Standardization Sector of ITU (ITU-T), Series T: Terminals for Telematic Services, "Procedures for Document Facsimile Transmission in the General Switched Telephone Network", ITU-T Recommendation T.30-Amendment 2, Oct. 1997, 18 pages.

* cited by examiner

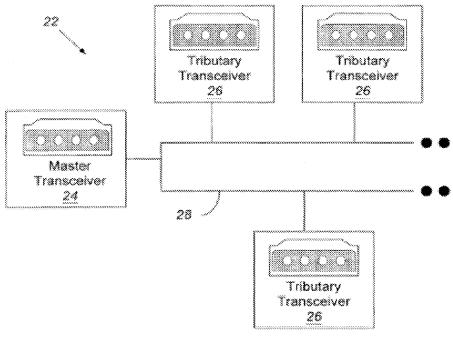
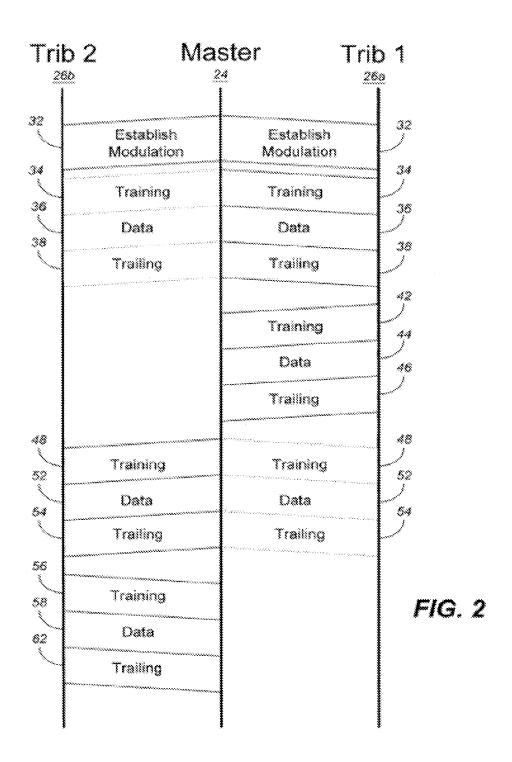


FIG. 1 Prior Art



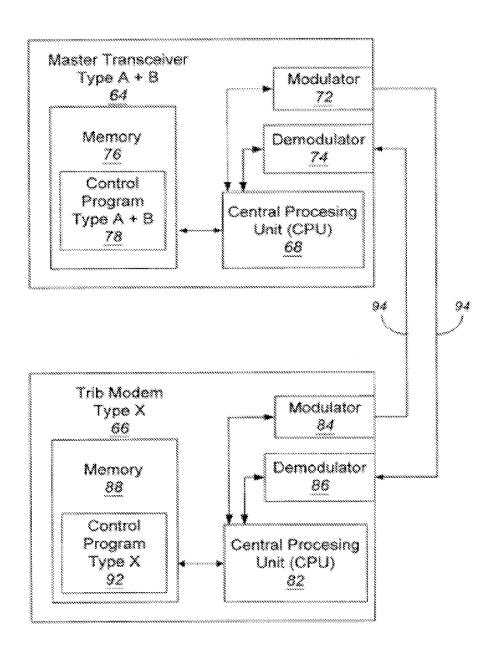


FIG. 3

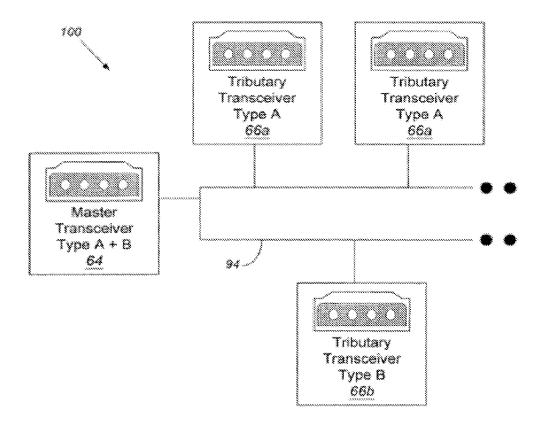
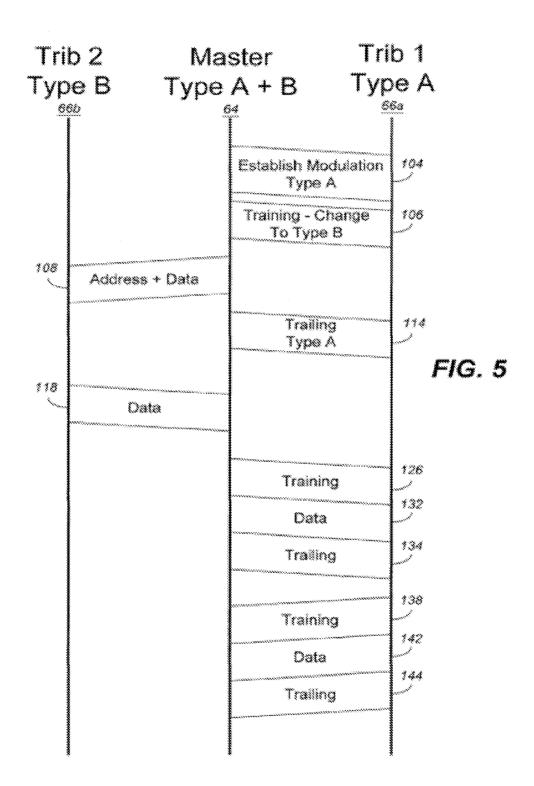


FIG. 4



Rembrandt Wireless

Ex. 2012

Apple Inc. v. Rembrandt Wireless Technologies, LP, IPR2020-00033 IPR2020-00036 Page 00144 Page 144

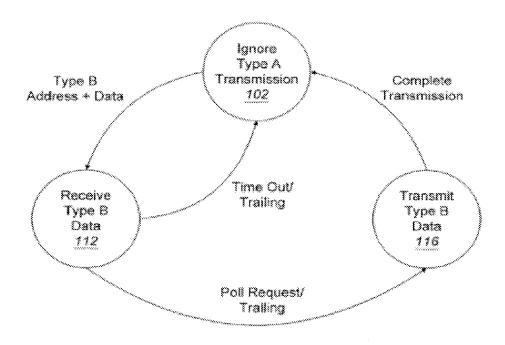


FIG. 6

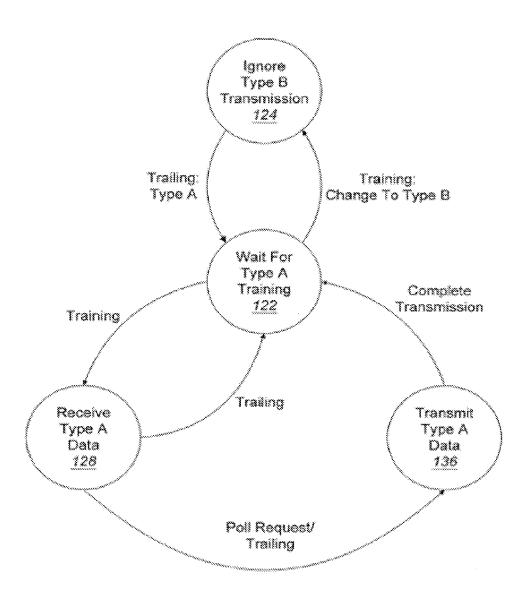


FIG. 7

U.S. Patent

Jun. 4, 2013

170  Type A Modulation  Type A Modulation  Type B Modulation  Thing Signal to Type B Modulation  Thing Signal  Thing Signal  Thing Signal  The B Modulation  The B Modulation
Type & Modulation. The A Modulation. The A Modulation. Training Signal to Type & Trib with Type B address Could notification of Grange to Type B).
Charles 19 Type B :
TZ

## SYSTEM AND METHOD OF COMMUNICATION USING AT LEAST TWO MODULATION METHODS

#### CROSS REFERENCE TO RELATED APPLICATION

This application is a continuation of U.S. application Ser. No. 12/543,910 filed on Aug. 19, 2009, which is a continuation of U.S. application Ser. No. 11/774,803, filed on Jul. 9, 10 2007, which is a continuation of U.S. application Ser. No. 10/412,878, filed Apr. 14, 2003, which is a continuation-inpart of U.S. application Ser. No. 09/205,205, filed Dec. 4, 1998, and which claims priority to and the benefit of the filing date of U.S. Provisional Application No. 60/067,562, filed Dec. 5, 1997, each of which is incorporated by reference herein.

#### TECHNICAL FIELD

The present invention relates generally to the fields of data communications and modulator/demodulators (modems), and, more particularly, to a data communications system in which a plurality of modulation methods are used to facilitate communication among a plurality of modem types.

#### BACKGROUND

In existing data communications systems, a transmitter and receiver modem pair can successfully communicate only 30 when the modems are compatible at the physical layer. That is, the modems must use compatible modulation methods. This requirement is generally true regardless of the network topology. For example, point- to-point, dial-up modems operate in either the industry standard V.34 mode or the industry 35 standard V.22 mode. Similarly, in a multipoint architecture, all modems operate, for example, in the industry standard V.27bis mode. While the modems may be capable of using several different modulation methods, a single common modulation is negotiated at the beginning of a data session to 40 be used throughout the duration of the session. Should it become necessary to change modulation methods, the existing data session is torn down, and a new session is negotiated using the new modulation method. Clearly, tearing down an existing data session causes a significant disruption in com- 45 munication between the two modems.

As discussed in the foregoing, communication between modems is generally unsuccessful unless a common modulation method is used. In a point-to-point network architecture, if a modem attempts to establish a communication ses- 50 sion with an incompatible modem, one or both of the modems will make several attempts to establish the communication link until giving up after a timeout period has expired or the maximum number of retry attempts has been reached. Essentially, communication on the link is impossible without 55 replacing one of the modems such that the resulting modem pair uses a common modulation method.

In a multipoint architecture, a single central, or "master," modem communicates with two or more tributary or "trib" modems using a single modulation method. If one or more of 60 the trib modems are not compatible with the modulation method used by the master, those tribs will be unable to receive communications from the master. Moreover, repeated attempts by the master to communicate with the incompatible Ring (s) will disturb communications with compatible trib(s) 65 Exten2012

2

Thus, communication systems comprised of both high performance and low or moderate performance applications can be very cost inefficient to construct. For example, some applications (e.g., internet access) require high performance modulation, such as quadrature amplitude modulation (QAM), carrier amplitude and phase (CAP) modulation, or discrete multitone (DMT) modulation, while other applications (e.g., power monitoring and control) require only modest data rates and therefore a low performance modulation method. All users in the system will generally have to be equipped with a high performance modem to ensure modulation compatibility. These state of the art modems are then run at their lowest data rates for those applications that require relatively low data throughput performance. The replacement of inexpensive modems with much more expensive state of the art devices due to modulation compatibility imposes a substantial cost that is unnecessary in terms of the service and performance to be delivered to the end user.

Accordingly, what is sought, and what is not believed to be provided by the prior art, is a system and method of communication in which multiple modulation methods are used to facilitate communication among a plurality of modems in a network, which have heretofore been incompatible.

#### **SUMMARY**

The present invention disclosed herein includes methods and systems for communication of data according to a communications method in which a master transceiver communicates with one or more slave transceivers according to a master/slave relationship. Communication from the one or more slave transceivers may be in response to a communication from the master to at least one of the one or more slave transceivers. Example communication methods may include transmitting at least a first message, which may be low data rate message, of a plurality of data messages. The plurality of data messages may be transmitted over a communication medium from the master transceiver to the one or more slave transceivers. The first message may include first information, and the first information may be modulated according to a first modulation method. The first message may include second information. The second information may be modulated according to the first modulation method. The second information may comprise lower data rate data, for example low data rate application data. The first message may include first message address data that may be indicative of an identity of one of the one or more slave transceivers as an intended destination of the second information. Example communication methods may include transmitting a second message, which may be a high data rate message, of the plurality of data messages. The second message may comprise third information (e.g., first information of the second message/high data rate message), and the third information may be modulated according to the first modulation method. The third information may be indicative of an impending change in modulation to a second modulation method for transmission of fourth information (e.g., second information of the second message/ high data rate message). The second message may comprise the fourth information, and the fourth information may be transmitted after transitioning from the first modulation method to the second modulation method. The fourth information may be modulated according to the second modulation method. The second modulation method may be of a different type than the first modulation method. The fourth information may comprise higher data rate data, for example Internet access application data. The fourth information may be intended for a single slave transceiver of the one or more

Apple Inc. v. Rembrandt Wireless Technologies, LP, IPR2020-00033 IPR2020-00036 Page 00148

slave transceivers. The higher data rate data may be transmitted at a higher data rate than the low data rate application data. The second message may indicate an identity of the single slave transceiver as being an intended destination of the fourth information using second message address data 5 included in the second message.

The present invention has many advantages, a few of which are delineated hereafter as merely examples.

One advantage of the present invention is that it provides to the use of a plurality of modem modulation methods on the 10 same communication medium.

Another advantage of the present invention is that a master transceiver can communicate seamlessly with tributary transceivers or modems using incompatible modulation methods.

Other features and advantages of the present invention will become apparent to one with skill in the art upon examination of the following drawings and detailed description. It is intended that all such additional features and advantages be included herein within the scope of the present invention.

#### BRIEF DESCRIPTION OF THE DRAWINGS

The present invention can be better understood with reference to the following drawings. The components and representations in the drawings are not necessarily to scale, emphasis instead being placed upon clearly illustrating the principles of the present invention. Moreover, in the drawings, like reference numerals designate corresponding parts throughout the several views.

FIG. 1 is a block diagram of a prior art multipoint communication system including a master transceiver and a plurality of tributary transceivers;

FIG. 2 is a ladder diagram illustrating the operation of the multipoint communication system of FIG. 1;

FIG. 3 is a block diagram of a master transceiver and ³⁵ tributary transceiver for use in the multipoint communication system of FIG. 1 in accordance with the principles of the present invention;

FIG. **4** is a block diagram of a multipoint communication system including the master transceiver and a plurality of ⁴⁰ tributary transceivers of the type illustrated in FIG. **3**;

FIG. 5 is a ladder diagram illustrating the operation of the multipoint communication system of FIG. 4;

FIG. 6 is a state diagram for a tributary transceiver of FIGS.

3-5 using a secondary modulation method in accordance with 45 the principles of the present invention;

FIG. 7 is a state diagram for a tributary transceiver of FIGS. **3-5** using a primary modulation method in accordance with the principles of the present invention; and

FIG. **8** is a signal diagram for an exemplary transmission 50 according to an embodiment.

# DETAILED DESCRIPTION OF ILLUSTRATIVE EMBODIMENTS

While the invention is susceptible to various modifications and alternative forms, a specific embodiment thereof is shown by way of example in the drawings and will herein be described in detail. It should be understood, however, that there is no intent to limit the invention to the particular form 60 disclosed, but on the contrary, the invention is to cover all modifications, equivalents, and alternatives falling within the spirit and scope of the invention as defined by the claims.

With reference to FIG. 1, a prior art multipoint communication system 22 is shown to comprise a master modem or 65 minutes 12 the communicates with a plurality of tributary 2012 (tribs) or transceivers 26-26 over communications.

4

tion medium 28. Note that all tribs 26-26 are identical in that they share a common modulation method with the master transceiver 24. Thus, before any communication can begin in multipoint system 22, the master transceiver and the tribs **26-26** must agree on a common modulation method. If a common modulation method is found, the master transceiver 24 and a single trib 26 will then exchange sequences of signals that are particular subsets of all signals that can be communicated via the agreed upon common modulation method. These sequences are commonly referred to as training signals and can be used for the following purposes: 1) to confirm that the common modulation method is available, 2) to establish received signal level compensation, 3) to establish time recovery and/or carrier recovery, 4) to permit channel equalization and/or echo cancellation, 5) to exchange parameters for optimizing performance and/or to select optional features, and 6) to confirm agreement with regard to the foregoing purposes prior to entering into data communication mode between the users. In a multipoint system, the 20 address of the trib with which the master is establishing communication is also transmitted during the training interval. At the end of a data session a communicating pair of modems will typically exchange a sequence of signals known as trailing signals for the purpose of reliably stopping the session and confirming that the session has been stopped. In a multipoint system, failure to detect the end of a session will delay or disrupt a subsequent session.

Referring now to FIG. 2, an exemplary multipoint communication session is illustrated through use of a ladder diagram. This system uses polled multipoint communication protocol. That is, a master controls the initiation of its own transmission to the tribs and permits transmission from a trib only when that trib has been selected. At the beginning of the session, the master transceiver 24 establishes a common modulation as indicated by sequence 32 that is used by both the master 24 and the tribs 26a, 26b for communication. Once the modulation scheme is established among the modems in the multipoint system, The master transceiver 24 transmits a training sequence 34 that includes the address of the trib that the master seeks to communicate with. In this case, the training sequence 34 includes the address of trib 26a. As a result, trib **26**b ignores training sequence **34**. After completion of the training sequence 34, master transceiver 24 transmits data 36 to trib 26a followed by trailing sequence 38, which signifies the end of the communication session. Similarly, with reference to FIG. 8, the sequence 170 illustrates a Type A modulation training signal, followed by a Type A modulation data signal. Note that trib 26b ignores data 36 and trailing sequence 38 as it was not requested for communication during training sequence 34.

At the end of trailing sequence 38, trib 26a transmits training sequence 42 to initiate a communication session with master transceiver 24. Because master transceiver 24 selected trib 26a for communication as part of training sequence 34, trib 26a is the only modem that will return a transmission. Thus, trib 26a transmits data 44 destined for master transceiver 24 followed by trailing sequence 46 to terminate the communication session.

The foregoing procedure is repeated except master transceiver identifies trib 26b in training sequence 48. In this case, trib 26a ignores the training sequence 48 and the subsequent transmission of data 52 and trailing sequence 54 because it does not recognize its address in training sequence 48. Master transceiver 24 transmits data 52 to trib 26b followed by trailing sequence 54 to terminate the communication session. Similarly, with reference to FIG. 8, sequence 172 illustrates a Type A modulation signal, with notification of a changes to

Apple Inc. v. Rembrandt Wireless Technologies, LP, IPR2020-00033 IPR2020-00036 Page 00149 Page 149

Types B, followed by a Types B modulation data signal. To send information back to master transceiver 24, trib 26b transmits training sequence 56 to establish a communication session. Master transceiver 24 is conditioned to expect data only from trib 26b because trib 26b was selected as part of training sequence 48. Trib 26b transmits data 58 to master transceiver 24 terminated by trailing sequence 62.

The foregoing discussion is based on a two-wire, halfduplex multipoint system. Nevertheless, it should be understood that the concept is equally applicable to four-wire systems.

Consider the circumstance in which master transceiver 24 and trib **26**b share a common modulation type A while trib 26a uses a second modulation type B. When master transceiver attempts to establish A as a common modulation during sequence 32, trib 26a will not be able to understand that communication. Moreover, trib 26a will not recognize its own address during training interval 34 and will therefore ignore data 36 and trailing sequence 38. Master transceiver 24 20 may time out waiting for a response from trib 26a because trib 26a will never transmit training sequence 42, data 44, and trailing sequence 46 due to the failure of trib 26a to recognize the communication request (training sequence 34) from master transceiver 24. Thus, if the tribs in a multipoint commu- 25 nication system use a plurality of modulation methods, the overall communication efficiency will be disrupted as specific tribs will be unable to decipher certain transmissions from the master transceiver and any unilateral transmission by a trib that has not been addressed by the master transceiver 30 will violate the multipoint protocol.

As discussed hereinbefore, however, it is desirable to design a multipoint communication system comprising tribs that use a plurality of modulation methods. For example, one moderately priced trib may be used to communicate at a 35 relatively high data rate for some applications, such as Internet access, while another, lower priced, trib is used to communicate at a lower data rate for other applications, such as power monitoring and control. The needs of these different applications cannot be efficiently met by a single modulation. 40 While it is possible to use high performance tribs running state of the art modulation methods such as QAM, CAP, or DMT to implement both the high and low data rate applications, significant cost savings can be achieved if lower cost tribs using low performance modulation methods are used to 45 implement the lower data rate applications.

A block diagram of a master transceiver 64 in communication with a trib 66 in accordance with the principles of the present invention is shown in FIG. 3. Master transceiver 64 comprises a central processing unit (CPU) 68 in communication with modulator 72, demodulator 74, and memory 76. Memory 76 holds software control program 78 and any data necessary for the operation of master transceiver 64. Control program 78 includes logic for implementing a plurality of modulation methods. For purposes of illustration, control 55 program 78 can implement both a type A and a type B modulation through modulator 72 and demodulator 74.

Trib 66 comprises CPU 82 in communication with modulator 84, demodulator 86, and memory 88. Memory 88, likewise holds software control program 92 and any data necessary for the operation of trib 66. Control programs 78 and 92, are executed by CPUs 68 and 82 and provide the control logic for the processes to be discussed herein. Control program 92 includes logic for implementing a particular modulation method, which, for purposes of illustration, is called type X 65 includes 100 master transcrive 64 is capable of running Exhelo 1012 A or a type B modulation method, type X refers

6

to one of those two modulation methods. The master transceiver 64 communicates with trib 66 over communication medium 94

Referring now to FIG. 4, a multipoint communication system 100 is shown comprising a master transceiver 64 along with a plurality of tribs 66-66. In this example, two tribs 66a-66a run a type A modulation method while one trib 66b runs a type B modulation method. The present invention permits a secondary or embedded modulation method (e.g., type B) to replace the standard modulation method (e.g., type A) after an initial training sequence. This allows the master transceiver 64 to communicate seamlessly with tribs of varying types.

The operation of multipoint communication system 100 will be described hereafter with reference to the ladder diagram of FIG. 5 and the state diagrams of FIGS. 6 and 7. A communication session between the master transceiver 64 and a type B trib 66b will be discussed first. A state diagram for a type B trib 66b is shown in FIG. 6. Type B trib 66b is initialized in state 102 in which type A modulation transmissions are ignored. In the present example, the primary modulation method is type A, thus, as shown in FIG. 5, master transceiver 64 establishes type A as the primary modulation in sequence 104. Note that because trib 66b responds only to type B modulation transmissions, only the type A tribs 66a-66a are receptive to transmission sequence 104.

To switch from type A modulation to type B modulation, master transceiver 64 transmits a training sequence 106 to type A tribs 66a in which these tribs are notified of an impending change to type B modulation. The switch to type B modulation could be limited according to a specific time interval or for the communication of a particular quantity of data. After notifying the type A tribs 66a of the change to type B modulation, master transceiver 64, using type B modulation, transmits data along with an address in sequence 108, which is destined for a particular type B trib 66b. In an example, embedded modulation permits a secondary modulation to replace the usual primary modulation for a user data segment located after a primary training sequence. For example, master transceiver 64 may change to modulation Type B and may convey user information to type B trib **66**b. The type B trib **66**b targeted by the master transceiver **64** will transition to state 112 as shown in FIG. 6 upon detecting its own address where it processes the data transmitted in sequence 108.

After completing transmission sequence 108, master transceiver 64 transmits a trailing sequence 114 using type A modulation thus notifying all type A tribs 66a that type B modulation transmission is complete. If master transceiver 64 has not transmitted a poll request to the type B trib 66b in sequence 108, then the type B trib 66b that was in communication with the master transceiver 64 will return to state 102 after timing out based on the particular time interval defined for the type B modulation transmission or transfer of the particular quantity of data. Note that the trailing sequence 114 is ineffective in establishing the termination of a communication session between master transceiver 64 and a type B trib 66b because the trailing sequence is transmitted using type A modulation.

If, however, master transceiver **64** transmitted a poll request in sequence **108**, then the type B trib **66***b* transitions to state **116** where it will transmit data, using type B modulation, to master transceiver **64** in sequence **118**. After completion of this transmission, the type B trib **66***b* returns to state **102** where type A transmissions are ignored.

With reference to FIG. 5 and FIG. 7, a communication session between the master transceiver 64 and a type A trib 66a will now be discussed. A state diagram for a type A trib

Apple Inc. v. Rembrandt Wireless Technologies, LP, IPR2020-00033 IPR2020-00036 Page 00150 Page 150

66a is shown in FIG. 7. A type A trib 66a is initialized in state 122 in which it awaits a type A modulation training sequence. If, however, master transceiver transmits a training sequence in which the type A tribs 66a-66a are notified of a change to type B modulation as indicated by sequence 106, then a 5 transition is made to state 124 where all type B transmissions are ignored until a type A modulation trailing sequence (e.g., sequence 114) is detected. Upon detecting the type A trailing sequence, a type A trib 66a returns to state 122 where it awaits a training sequence.

To initiate a communication session with a type A trib **66***a*, master transceiver **64** transmits a training sequence **126** in which an address of a particular type A trib **66***a* is identified. The identified type A trib **66***a* recognizes its own address and transitions to state **128** to receive data from master transceiver 15 **64** as part of sequence **132**.

After completing transmission sequence 132, which may include a user data segment transmitted using the usual primary (e.g., type A) modulation, master transceiver 64 transmits a trailing sequence 134 using type A modulation signifying the end of the current communication session. If master transceiver 64 has not transmitted a poll request to the type A trib 66a in sequence 132, then the type A trib 66a that was in communication with the master transceiver 64 will return to state 122 after receiving trailing sequence 134.

If, however, master transceiver 64 transmitted a poll request in sequence 132, then the type A trib 66a transitions to state 136 after receiving trailing sequence 134 where it will transmit training sequence 138, followed by data sequence 142, and terminated by trailing sequence 144 all using type A 30 modulation. After completion of these transmissions, the type A trib 66a returns to state 122 to await the next type A modulation training sequence by master transceiver 64.

The control programs **78** and **92** of the present invention can be implemented in hardware, software, firmware, or a 35 combination thereof In the preferred embodiment(s), the control programs **78** and **92** are implemented in software or firmware that is stored in a memory and that is executed by a suitable instruction execution system.

The control programs 78 and 92, which comprise an 40 ordered listing of executable instructions for implementing logical functions, can be embodied in any computer-readable medium for use by or in connection with an instruction execution system, apparatus, or device, such as a computer-based system, processor-containing system, or other system that 45 can fetch the instructions from the instruction execution system, apparatus, or device and execute the instructions. In the context of this document, a "computer-readable medium" can be any means that can contain, store, communicate, propagate, or transport the program for use by or in connection with 50 the instruction execution system, apparatus, or device. The computer readable medium can be, for example but not limited to, an electronic, magnetic, optical, electromagnetic, infrared, or semiconductor system, apparatus, device, or propagation medium. More specific examples (a nonexhaus- 55 tive list) of the computer-readable medium would include the following: an electrical connection (electronic) having one or more wires, a portable computer diskette (magnetic), a random access memory (RAM) (magnetic), a read-only memory (ROM) (magnetic), an erasable programmable read-only memory (EPROM or Flash memory) (magnetic), an optical fiber (optical), and a portable compact disc read-only memory (CDROM) (optical). Note that the computer-readable medium could even be paper or another suitable medium Rupon which the program is printed, as the program can be 65 grant taptiled, \$10 instance optical scanning of Exe 20et 2r other medium, then compiled, interpreted or

8

otherwise processed in a suitable manner if necessary, and then stored in a computer memory.

In concluding the detailed description, it should be noted that it will be obvious to those skilled in the art that many variations and modifications can be made to the preferred embodiment without substantially departing from the principles of the present invention. All such variations and modifications are intended to be included herein within the scope of the present invention, as set forth in the following claims. Further, in the claims hereafter, the corresponding structures, materials, acts, and equivalents of all means or step plus function elements are intended to include any structure, material, or acts for performing the functions with other claimed elements as specifically claimed.

## What is claimed:

- 1. A master communication device configured to communicate with one or more slave transceivers according to a master/slave relationship in which a slave communication from a slave device to the master communication device occurs in response to a master communication from the master communication device to the slave device, the master communication device comprising:
  - a master transceiver configured to transmit a first message over a communication medium from the master transceiver to the one or more slave transceivers, wherein the first message comprises:
    - first information modulated according to a first modulation method.
    - second information, including a payload portion, modulated according to the first modulation method, wherein the second information comprises data intended for one of the one or more slave transceivers and
    - first message address information that is indicative of the one of the one or more slave transceivers being an intended destination of the second information; and
  - said master transceiver configured to transmit a second message over the communication medium from the master transceiver to the one or more slave transceivers wherein the second message comprises:
    - third information modulated according to the first modulation method, wherein the third information comprises information that is indicative of an impending change in modulation to a second modulation method, and
    - fourth information, including a payload portion, transmitted after transmission of the third information, the fourth information being modulated according to the second modulation method, the second modulation method being of a different type than the first modulation method, wherein the fourth information comprises data intended for a single slave transceiver of the one or more slave transceivers, and
    - second message address information that is indicative of the single slave transceiver being an intended destination of the fourth information; and
    - wherein the second modulation method results in a higher data rate than the first modulation method.
- 2. The master communication device as in claim 1, wherein the master transceiver is configured to communicate over the communication medium in accordance with a multi-point communication network communication architecture.
- 3. The master communication device as in claim 1, wherein the master transceiver is configured to transmit the first message before the second message.

Apple Inc. v. Rembrandt Wireless Technologies, LP, IPR2020-00033 IPR2020-00036 Page 00151 Page 151

- **4.** The method as in claim **1**, wherein the master transceiver is configured to transmit the first message after the second message
- **5.** The master communication device as in claim **1**, wherein the master transceiver is configured additional data modulated according to the first modulation method after transmitting the fourth information.
- **6**. The master communication device of claim **1**, wherein the payload portion included in the fourth information is provided for a high data rate application.
- 7. The master communication device as in claim 6, wherein the high data rate application is configured to access the Internet.
- **8**. The master communication device of claim **1**, wherein the payload portion included in the second information is 15 provided for a low data rate application.
- **9.** The master communication device of claim **8**, wherein the low data rate application is selected from the group consisting of: power monitoring or control applications.
- 10. The master communication device as in claim 1, 20 wherein the master transceiver is configured to receive slave data from the single slave transceiver of the one or more slave transceivers, and the slave data is received after transmission of the second message and is modulated according to the second modulation method.
- 11. The master communication device as in claim 10, wherein the slave data from the single slave transceiver is received in response to a request sent from the master transceiver to the single slave transceiver, the request indicating that the master transceiver requests data from the single slave 30 transceiver.
- 12. The master communication device as in claim 1, wherein the second information comprises user data.
- 13. The master communication device as in claim 1, wherein the fourth information comprises user data.
- 14. The master communication device as in claim 1, wherein the master transceiver is configured to transmit a plurality of user data messages, and the first and second messages correspond to messages in the plurality of user data messages.
- 15. The master communication device as in claim 14, wherein each of the plurality of user data messages comprises message-specific first information and message-specific second information, and for each of the plurality of user data messages:
  - the message-specific first information is modulated according to the first modulation method and the message-specific first information is indicative of whether the message-specific second information will be modulated using a different type of modulation method than is 50 used for the message-specific first information; and
  - the user data message is indicative of a message-specific slave transceiver from among the one or more slave transceivers being an intended destination of the message-specific second information.
- 16. The master communication device as in claim 15, wherein:
  - for the first message, the message-specific first information comprises the first information and the message-specific second information comprises the second information; 60 and
  - for the second message, the message-specific first information comprises the third information and the messagespecific second information comprises the fourth infor-

Remoration device as in claim 15, Expe2012 message-specific first information is indicative of

10

whether the message-specific second information will be modulated according to the first modulation method or the second modulation method.

- **18**. The master communication device as in claim **1**, wherein the master transceiver is configured to transmit a third message, wherein the third message comprises:
  - fifth information, modulated according to the first modulation method, wherein the fifth information is indicative of an impending change in modulation to the second modulation method;
  - sixth information, including a payload portion, transmitted after the fifth information and being modulated according to the second modulation method, wherein the sixth information comprises additional data intended for an individual slave transceiver of the one or more slave transceivers, and
  - third message address information that is indicative of the individual slave transceiver of the one or more slave transceivers being an intended destination of the sixth information.
- 19. The master communication device as in claim 18, wherein the master transceiver is configured to transmit the third message after the transmitting of the first message and after the transmitting of the second message.
- 20. The master communication device as in claim 18, wherein the single slave transceiver and the individual slave transceiver are the same slave transceiver.
- 21. The master communication device as in claim 1, wherein the first information that is included in the first message comprises the first message address data.
- 22. A communication device configured to communicate according to a master/slave relationship in which a slave communication from a slave to a master occurs in response to a master communication from the master to the slave, the device comprising:
  - a transceiver in the role of the master according to the master/slave relationship that is configured to send at least a plurality of communications, wherein each communication from among said plurality of communications comprises at least a respective first portion and a respective payload portion, wherein each communication from among said plurality of communications is addressed for an intended destination of the respective payload portion of that communication, and wherein for each communication from among said plurality of communications:
    - said respective first portion is modulated according to a first modulation method from among at least two types of modulation methods, wherein the at least two types of modulation methods comprise the first modulation method and a second modulation method, wherein the second modulation method is of a different type than the first modulation method,
    - said respective first portion comprises an indication of which of the first modulation method and the second modulation method is used for modulating respective payload data in the respective payload portion, and
    - the payload data is modulated according to at least one of the first modulation method or the second modulation method in accordance with what is indicated by the respective first portion;
  - the transceiver further configured to send at least a first communication of the plurality of communications such that payload data included in a payload portion of the first communication is modulated according to the second modulation method based on a first portion of the first communication indicating that the second modula-

40

55

tion method will be used for modulating the payload data in the payload portion of the first communication, wherein the payload data is included in the first communication after the first portion of the first communication:

- the transceiver further configured to send at least a second communication of the plurality of communications such that payload data included in a payload portion of the second communication is modulated according to the first modulation method based on a first portion of the second communication indicating that the first modulation method will be used for modulating the payload data in the payload portion of the second communication
- 23. The communication device as in claim 22, wherein the transceiver is further configured to receive at least a first response from a slave transceiver based on sending the first communication, and the first response comprises at least first response data that modulated according to the second modulation method.
- 24. The communication device as in claim 23, wherein the first response was explicitly requested in the first communication.
- 25. The communication device as in claim 23, Wherein the 25 transceiver is further configured to receive at least a second response based on sending the second communication, and the second response comprises at least second response data that is modulated according to the first modulation method.
- 26. A master communication device configured to communicate according to a master/slave relationship in which a slave communication from a slave device to the master communication device occurs in response to a master communication from the master communication device to the slave device, the master communication device comprising:

  35
  - a transceiver configured to transmit signals over a communications medium to a slave device using at least two different types of modulation methods and to receive one or more responses over the communication medium that comprise at least respective response data that is 40 modulated according to one of the at least two different types of modulation methods, the at least two different types of modulation methods comprising a first modulation method and a second modulation method, wherein the transmitted signals comprise first transmit- 45 ted signals and second transmitted signals, the first transmitted signals comprise at least two transmission sequences, the at least two transmission sequences include a first transmission sequence and a second transmission sequence, the transceiver is configured to trans- 50 mit the first transmission sequence using the first modulation method, and the transceiver is configured to transmit the second transmission sequence using the second modulation method wherein:
    - the first transmission sequence includes information that 55 is indicative of an impending change in modulation method from the first modulation method to the second modulation method.
    - the second transmission sequence includes a payload portion that is transmitted after the first transmission 60 sequence,
    - the first transmitted signals include first address information that is indicative of the slave device being an intended destination of the payload portion,

the second transmitted signals comprise at least a third 65 Rembrands source less and a fourth transmission Ex. 2042 tence,

12

- the transceiver is configured to transmit the third transmission sequence using the first modulation method, the transceiver is configured to transmit the fourth transmission sequence using the first modulation method, the third transmission sequence includes information
- indicative that the fourth transmission sequence will be transmitted using the first modulation method, the fourth transmission sequence includes a second pay-
- load portion that is transmitted after the third transmission sequence, and the second transmitted signals include second address information that is indicative of a specified slave
- device being an intended destination of the second payload portion.

  27. The master communication device as in claim 26, wherein the first transmission sequence also includes information.
- 27. The master communication device as in claim 26, wherein the first transmission sequence also includes information that is indicative of the type of modulation method used for the second transmission sequence.
- 28. The master communication device as in claim 26, wherein the master communication device is configured to implement a polled multipoint protocol.
- 29. The master communication device as in claim 26, wherein the first transmission sequence includes a training signal.
- **30**. The master communication device as in claim **29**, wherein the training signal confirms that a slave may communicate using a particular type of modulation method.
- 31. The master communication device as in claim 29, wherein the training signal establishes signal level compensation.
- 32. The master communication device as in claim 29, wherein the training signal establishes a recovery time.
- 33. The master communication device as in claim 29, wherein the training signal permits channel equalization.
  - **34**. The master communication device as in claim **29**, wherein the training signal permits echo cancellation.
  - **35**. The master communication device as in claim **29**, wherein the training signal includes parameters for optimizing performance.
  - **36**. The master communication device as in claim **29**, wherein the training signal includes parameters for the selection of optional features.
  - 37. The master communication device as in claim 26, wherein the transceiver comprises a modulator configured to modulate information according to one or more of the first modulation method or the second modulation method.
  - **38**. The master communication device as in claim **37**, wherein the transceiver further comprises a demodulator, the demodulator is configured to demodulate information from a signal transmitted by a slave, and the signal transmitted by the slave is modulated according to the first modulation method or the second modulation method.
  - **39**. The master communication device as in claim **38**, wherein the transceiver further comprises a central processing unit (CPU) operably coupled to the modulator, said CPU configured to operate according to programmed instructions to select either said first modulation method or said second modulation method.
  - **40**. The master communication device as in claim **39**, wherein the transceiver further comprises a memory device operably coupled to said CPU, and wherein said memory device is configured to store said programmed instructions.
  - **41**. The master communication device as in claim **26**, wherein the second modulation method communicates at a data rate that is higher than that of the first modulation method.

Apple Inc. v. Rembrandt Wireless Technologies, LP, IPR2020-00033 IPR2020-00036 Page 00153 Page 153

13

- **42**. The master communication device as in claim **41**, wherein said second modulation method is used for an application requiring Internet access.
- **43**. The master communication device as in claim **26**, wherein at least one of said first or second modulation methods implements phase modulation.
- **44**. The master communication device as in claim **43**, wherein said at least one of said first or second modulation methods also implements amplitude modulation.
- **45**. The master communication device as in claim **26**, 10 wherein at least one of said first or second modulation methods implements quadrature amplitude modulation.
- **46**. The master communication device as in claim **26**, wherein at least one of said first or second modulation methods implements discrete multitone modulation.
- 47. The master communication device as in claim 26, wherein said master communication device is configured to communicate with a first slave using said first modulation method and to communicate with a second slave using said second modulation method.
- **48**. The master communication device as in claim **47**, wherein said transceiver is configured to transmit data in a third payload portion according to said first modulation method, and wherein said transceiver is configured to receive a slave response from a slave device with a received payload 25 portion modulated using the first modulation method.
- 49. The master communication device as in claim 26, wherein said transceiver is configured to receive transmission

14

signals from a slave device according to one or more of said first modulation method or said second modulation method.

- **50**. The master communication device as in claim **26**, wherein said master communication device is configured to operate in a multipoint network with a plurality of slave devices.
- **51**. The master communication device as in claim **26**, wherein the master communication device is configured to transmit a trailing signal to complete the master communication transmission.
- **52**. The master communication device as in claim **26**, wherein the master transceiver is configured to transmit a plurality of user data messages, wherein each of the plurality of user data messages comprises message-specific first information and message-specific second information, and for each of the plurality of user data messages:
  - the message-specific first information is modulated according to the first modulation method and the message-specific first information is indicative of whether the message-specific second information will be modulated using a different type of modulation method than is used for the message-specific first information; and the user data message is indicative of a message-specific slave transceiver from among one or more slave transceivers being an intended destination of the message-specific second information.

* * * * *

PTO/SB/05 (08-08)

Approved for use through 09/30/2010. OMB 0651-0032 U.S. Patent and Trademark Office. U.S. DEPARTMENT OF COMMERCE

Under the Paperwork Reduction Act of 1995, no persons are required to respond to a collection of information unless it displays a valid OMB control number.

# UTILITY PATENT APPLICATION **TRANSMITTAL**

Attorney Docket No.	REMB_0109_USCON2
First Inventor	Gordon Bremer
Title	System and Method of Communication
Everage Meil Lobel No	

(Only for new no.	onprovisional applications under 37 CFR 1	1.53(b))	Express Mail Label No	o		
	PLICATION ELEMENTS r 600 concerning utility patent application	contents.	ADDRESS TO:	P	Commissioner for P.O. Box 1450 Alexandria VA 22	
1. Fee Transmi	ittal Form (e.g., PTO/SB/17)		ACCOMPA	NYII	NG APPLICAT	TON PARTS
See 37 CFR	aims small entity status. 8 1.27.		9. Assignment	t Pape	ers (cover sheet &	document(s))
3. Specification Both the claim	n [Total Pages 14] ns and abstract must start on a new page on the preferred arrangement, see MPEP 608.0		Name of A	ssigne	ee	
	(35 U.S.C. 113) [Total Sheets	,				
	ecuted (original or copy)		10. <b>37 CFR 3.73</b> (when then		atement n assignee)	Power of Attorney
(for contin	om a prior application (37 CFR 1.63( inuation/divisional with Box 18 compl ETION OF INVENTOR(S)		11. English Tra	nslati	on Document (if a	applicable)
Signed name i	I statement attached deleting inventor(s) in the prior application, see 37 CFR ()(2) and 1.33(b).				osure Statement citations attached	(PTO/SB/08 or PTO-1449)
6. Application	Data Sheet. See 37 CFR 1.76		13. Preliminary	Amer	ndment	
Ç <u>om</u> puter P	CD-R in duplicate, large table or Program <i>(Appendix)</i> ape Table on CD		14. Return Receipt Postcard (MPEP 503) (Should be specifically itemized)			03)
(if applicable, iter	/or Amino Acid Sequence Submis ms a. – c. are required) uter Readable Form (CRF)	sion	15. Certified Copy of Priority Document(s) (if foreign priority is claimed)			
	fication Sequence Listing on:		16. Nonpublication Request under 35 U.S.C. 122(b)(2)(B)(i). Applicant must attach form PTO/SB/35 or equivalent.			
	CD-ROM or CD-R (2 copies); or Paper		17. Other: Autho	orizatio	on to Treat a Reply	as
	ments verifying identity of above cop				xtension of Time U	
	G APPLICATION, check appropriate g the title, or in an Application Data S			ation be	elow and in the firs	st sentence of the
✓ Continuation	Divisional	Continua	ation-in-part (CIP) o	f prior a	application No.:12/5	43,910
Prior application informa				t Unit: <u>1</u>	2611	
	19. CC	DRRESPON	DENCE ADDRESS			
The address associ	The address associated with Customer Number: 15027 OR Correspondence address below					
Name						
Address	s					
City				Zip Code		
Country		Telephone			Email	
	/Joseph R. Klinicki/	•		Date	August 4, 2011	
Name (Print/Type)	Joseph R. Klinicki  Registration No. (Attorney/Agent)  68505					

This collection of information is required by 37 CFR 1.53(b). The information is required to obtain or retain a benefit by the public which is to file (and by the USPTO to process) an application. Confidentiality is governed by 35 U.S.C. 122 and 37 CFR 1.11 and 1.14. This collection is estimated to take 12 minutes to complete, including gathering, preparing, and submitting the completed application form to the USPTO. Time will vary depending upon the individual case. Any complete, including gathering, preparing, and submitting the completed application form to the USPTO. Time will vary depending upon the individual case. Any complete many preparing the complete this form and/or suggestions for reducing this burden, should be sent to the Chief Information Officer, U.S. Patent and Trademark Office, U.S. Department of Commerce, P.O. Box 1450, Alexandria, VA 22313-1450. DO NOT SEND FEES OR COMPLETED FORM DO PRESS. SEND TO: Commissioner for Patents, P.O. Box 1450, Alexandria, VA 22313-1450.

Apple Inc. V. Rembrandt Wireless Technologies, LP, IPR2020-00033

## Privacy Act Statement

The **Privacy Act of 1974 (P.L. 93-579)** requires that you be given certain information in connection with your submission of the attached form related to a patent application or patent. Accordingly, pursuant to the requirements of the Act, please be advised that: (1) the general authority for the collection of this information is 35 U.S.C. 2(b)(2); (2) furnishing of the information solicited is voluntary; and (3) the principal purpose for which the information is used by the U.S. Patent and Trademark Office is to process and/or examine your submission related to a patent application or patent. If you do not furnish the requested information, the U.S. Patent and Trademark Office may not be able to process and/or examine your submission, which may result in termination of proceedings or abandonment of the application or expiration of the patent.

The information provided by you in this form will be subject to the following routine uses:

- The information on this form will be treated confidentially to the extent allowed under the Freedom of Information Act (5 U.S.C. 552) and the Privacy Act (5 U.S.C 552a). Records from this system of records may be disclosed to the Department of Justice to determine whether disclosure of these records is required by the Freedom of Information Act.
- 2. A record from this system of records may be disclosed, as a routine use, in the course of presenting evidence to a court, magistrate, or administrative tribunal, including disclosures to opposing counsel in the course of settlement negotiations.
- A record in this system of records may be disclosed, as a routine use, to a Member of Congress submitting a request involving an individual, to whom the record pertains, when the individual has requested assistance from the Member with respect to the subject matter of the record.
- 4. A record in this system of records may be disclosed, as a routine use, to a contractor of the Agency having need for the information in order to perform a contract. Recipients of information shall be required to comply with the requirements of the Privacy Act of 1974, as amended, pursuant to 5 U.S.C. 552a(m).
- 5. A record related to an International Application filed under the Patent Cooperation Treaty in this system of records may be disclosed, as a routine use, to the International Bureau of the World Intellectual Property Organization, pursuant to the Patent Cooperation Treaty.
- 6. A record in this system of records may be disclosed, as a routine use, to another federal agency for purposes of National Security review (35 U.S.C. 181) and for review pursuant to the Atomic Energy Act (42 U.S.C. 218(c)).
- 7. A record from this system of records may be disclosed, as a routine use, to the Administrator, General Services, or his/her designee, during an inspection of records conducted by GSA as part of that agency's responsibility to recommend improvements in records management practices and programs, under authority of 44 U.S.C. 2904 and 2906. Such disclosure shall be made in accordance with the GSA regulations governing inspection of records for this purpose, and any other relevant (i.e., GSA or Commerce) directive. Such disclosure shall not be used to make determinations about individuals.
- 8. A record from this system of records may be disclosed, as a routine use, to the public after either publication of the application pursuant to 35 U.S.C. 122(b) or issuance of a patent pursuant to 35 U.S.C. 151. Further, a record may be disclosed, subject to the limitations of 37 CFR 1.14, as a routine use, to the public if the record was filed in an application which became abandoned or in which the proceedings were terminated and which application is referenced by either a published application, an application open to public inspection or an issued patent.
- A record from this system of records may be disclosed, as a routine use, to a Federal, State, or local law enforcement agency, if the USPTO becomes aware of a violation or potential violation of law or regulation.

Under the Paperwork Reduction Act of 1995, no persons are required to respond to a collection of information unless it contains a valid OMB control number.

Application Data Sheet 37 CFR 1.76			Attorney Docket Number REMB_0109_USCON2							
			Application Number							
Title of Invention	System and Method	of Comm	unication U	sing at Le	ast Two M	odulatio	on Methods			
bibliographic data arrang This document may be	The application data sheet is part of the provisional or nonprovisional application for which it is being submitted. The following form contains the bibliographic data arranged in a format specified by the United States Patent and Trademark Office as outlined in 37 CFR 1.76.  This document may be completed electronically and submitted to the Office in electronic format using the Electronic Filing System (EFS) or the document may be printed and included in a paper filed application.									
Secrecy Order	37 CFR 5.2									
	the application asso aper filers only. Ap									suant to
Applicant Info	rmation:									
Applicant 1								Remo	ve	
Applicant Authorit	y	_egal Rep	resentative	under 35	U.S.C. 11	7	OParty of In	terest un	der 35 U.S.	C. 118
Prefix Given Nam		Mi	iddle Nam	е		Fam	ily Name			Suffix
Gordon						Brem	er			
Residence Inform	ation (Select One)	) ⊙ ∪s	Residency	N	on US Res	sidency	. Active	e US Milit	ary Service	!
City Clearwater		State/	Province	FL	Countr	y of R	esidence i	US		
Citizenship under	37 CFR 1.41(b) ^j	US								
Mailing Address of	f Applicant:									
Address 1	1930 Clove La	ine								
Address 2										
City Clearwa	ter			Sta	te/Provin	ıce	FL			
Postal Code	33764		•	Country	US					
All Inventors Must generated within this				ormation	blocks	may b	e	Add		
Corresponden	ce Information	on:								
Enter either Custo For further informa			the Corres	sponden	ce Inforn	nation	section be	low.		
☐ An Address is	being provided f	or the co	orrespond	ence Inf	ormation	of thi	s applicatio	n.		
Customer Number	15027									
Email Address							Add E	mail	Remove	Email
Application In	formation:									
Title of the Invention	on System and	d Method	of Commun	ication Us	ing at Lea	st Two	Modulation M	lethods		
Attorney Docket N	Attorney Docket Number REMB_0109_USCON2 Small Entity Status Claimed									
Application Type	Application Type Nonprovisional									
Subject Matter Utility										
Suggested Class (	if any)				Sub Class	s (if ar	ıy)			
Suggestærthtvænde	il <b>Voʻgiyed ens</b> er(ifan	ıy)		I						
Total Number of D	rawing Sheets (if	any)	8 Technol	onies !	Suggeste	d Figu	ire for Publ	<b>2020</b> 200		e 00157
Page 157	v. Rembianat VV	110000	1 COI HOR	ogico, L	. , 11 112	.0203	,,,,,,		003	

U.S. Patent and Trademark Office; U.S. DEPARTMENT OF COMMERCE Under the Paperwork Reduction Act of 1995, no persons are required to respond to a collection of information unless it contains a valid OMB control number.

Application Data Sheet 37 CFR 1.76		Attorney Docket Number	REMB_0109_USCON2	
Application D	ata Sheet 37 CFK 1.70	Application Number		
Title of Invention	System and Method of Comm	unication Using at Least Two M	odulation Methods	
Publication	Information:			
Request Ear	y Publication (Fee required a	t time of Request 37 CFR 1.2	219)	
Request Not to Publish. I hereby request that the attached application not be published under 35 U.S.  C. 122(b) and certify that the invention disclosed in the attached application has not and will not be the subject of an application filed in another country, or under a multilateral international agreement, that requires publication at eighteen months after filing.				

# Representative Information:

Representative information should be provided for all practitioners having a power of attorney in the application. Providing this information in the Application Data Sheet does not constitute a power of attorney in the application (see 37 CFR 1.32). Enter either Customer Number or complete the Representative Name section below. If both sections are completed the Customer Number will be used for the Representative Information during processing.					
Please Select One:   Customer Number US Patent Practitioner Limited Recognition (37 CFR 11.9)					
Customer Number	15027				

# **Domestic Benefit/National Stage Information:**

This section allows for the applicant to either claim benefit under 35 U.S.C. 119(e), 120, 121, or 365(c) or indicate National Stage entry from a PCT application. Providing this information in the application data sheet constitutes the specific reference required by 35 U.S.C. 119(e) or 120, and 37 CFR 1.78(a)(2) or CFR 1.78(a)(4), and need not otherwise be made part of the specification.

Prior Applicati	on Status	Pending			R	emove
Application N	Application Number Continuity Type		inuity Type	Prior Application Number Filing Date (YYYY-N		
		Continuation of	of	12543910 2009-08-19		9
Prior Applicati	on Status	Patented			R	emove
Application Number	Cont	tinuity Type	Prior Application Number	Filing Date (YYYY-MM-DD)	Patent Number	Issue Date (YYYY-MM-DD)
12543910	Continuat	tion of	11774803	2007-07-09	7675965	2010-03-09
Prior Applicati	Prior Application Status Patented				R	emove
Application Number	Cont	tinuity Type	Prior Application Number	Filing Date (YYYY-MM-DD)	Patent Number	Issue Date (YYYY-MM-DD)
11774803	Continuat	tion of	10412878	2003-04-14	7248626	2007-07-24
Prior Applicati	on Status	Patented			R	emove
Application Number	I CONTINUITY LYNE		Prior Application Number	Filing Date (YYYY-MM-DD)	Patent Number	Issue Date (YYYY-MM-DD)
10412878	10412878 Continuation in part of 09205205		09205205	1998-12-04	6614838	2003-09-02
Prior Application Status Expired			Remove			
Application Number Continuity Type		inuity Type	Prior Application Num	nber Filing D	Pate (YYYY-MM-DD)	
092052 <b>25</b> x. 2012		non provisiona	al of	60067562	1997-12-0	· =
					IPK/11/1	<del>)_00036                                  </del>

Under the Paperwork Reduction Act of 1995, no persons are required to respond to a collection of information unless it contains a valid OMB control number.

Application Data Sheet 37 CFR 1.76		Attorney Docket Number	REMB_0109_USCON2	
		Application Number		
Title of Invention	System and Method of Comm	unication Using at Least Two M	odulation Methods	
Additional Domestic Benefit/National Stage Data may be generated within this form by selecting the Add button.				
Foreign Briggity Information:				

# Foreign Priority Information:

This section allows for the applicant to claim benefit of foreign priority and to identify any prior foreign application for which priority is not claimed. Providing this information in the application data sheet constitutes the claim for priority as required by 35 U.S.C. 119(b) and 37 CFR 1.55(a). Remove Country i Parent Filing Date (YYYY-MM-DD) Application Number **Priority Claimed** Yes ( No Additional Foreign Priority Data may be generated within this form by selecting the Add Add button.

# **Assignee Information:**

•		ne application data sheet does not subment recorded in the Office.	stitute for compliance wi	h any requirement of part 3 of Title 37			
Assignee 1				Remove			
If the Assignee is	s an Orgar	nization check here.					
Organization Na	me _{Su}	mmit Technology Systems, LP	mit Technology Systems, LP				
Mailing Address	s Informat	tion:					
Address 1 401 City Avenue							
Address 2							
City		Bala Cynwyd	State/Province	PA			
Country   US	•		Postal Code	19004			
Phone Number			Fax Number				
Email Address							
Additional Assignee Data may be generated within this form by selecting the Add button.							

# Signature:

A signature of the applicant or representative is required in accordance with 37 CFR 1.33 and 10.18. Please see 37 CFR 1.4(d) for the form of the signature.						
Signature	nature /Joseph R. Klinicki/			Date (YYYY-MM-DD)	2011-08-04	
First Name	irst Name Joseph Last Name Klinicki			Registration Number	68505	

Rembrandt Wireless

Ex. 2012

PTO/SB/14 (11-08) Approved for use through 09/30/2010. OMB 0651-0032

U.S. Patent and Trademark Office: U.S. DEPARTMENT OF COMMERCE

Under the Paperwork Reduction Act of 1995, no persons are required to respond to a collection of information unless it contains a valid OMB control number.

Application Da	nta Sheet 37 CFR 1.76	Attorney Docket Number	REMB_0109_USCON2
Application Da	ita Sheet 37 Ch K 1.70	Application Number	
Title of Invention	System and Method of Communication Using at Least Two Modulation Methods		

This collection of information is required by 37 CFR 1.76. The information is required to obtain or retain a benefit by the public which is to file (and by the USPTO to process) an application. Confidentiality is governed by 35 U.S.C. 122 and 37 CFR 1.14. This collection is estimated to take 23 minutes to complete, including gathering, preparing, and submitting the completed application data sheet form to the USPTO. Time will vary depending upon the individual case. Any comments on the amount of time you require to complete this form and/or suggestions for reducing this burden, should be sent to the Chief Information Officer, U.S. Patent and Trademark Office, U.S. Department of Commerce, P.O. Box 1450, Alexandria, VA 22313-1450. DO NOT SEND FEES OR COMPLETED FORMS TO THIS ADDRESS. SEND TO: Commissioner for Patents, P.O. Box 1450, Alexandria, VA 22313-1450.

# Privacy Act Statement

The Privacy Act of 1974 (P.L. 93-579) requires that you be given certain information in connection with your submission of the attached form related to a patent application or patent. Accordingly, pursuant to the requirements of the Act, please be advised that: (1) the general authority for the collection of this information is 35 U.S.C. 2(b)(2); (2) furnishing of the information solicited is voluntary; and (3) the principal purpose for which the information is used by the U.S. Patent and Trademark Office is to process and/or examine your submission related to a patent application or patent. If you do not furnish the requested information, the U.S. Patent and Trademark Office may not be able to process and/or examine your submission, which may result in termination of proceedings or abandonment of the application or expiration of the patent.

The information provided by you in this form will be subject to the following routine uses:

- 1 The information on this form will be treated confidentially to the extent allowed under the Freedom of Information Act (5 U.S.C. 552) and the Privacy Act (5 U.S.C. 552a). Records from this system of records may be disclosed to the Department of Justice to determine whether the Freedom of Information Act requires disclosure of these records.
- A record from this system of records may be disclosed, as a routine use, in the course of presenting evidence to a court, magistrate, or administrative tribunal, including disclosures to opposing counsel in the course of settlement negotiations.
- A record in this system of records may be disclosed, as a routine use, to a Member of Congress submitting a request involving an individual, to whom the record pertains, when the individual has requested assistance from the Member with respect to the subject matter of
- A record in this system of records may be disclosed, as a routine use, to a contractor of the Agency having need for the information in order to perform a contract. Recipients of information shall be required to comply with the requirements of the Privacy Act of 1974, as amended, pursuant to 5 U.S.C. 552a(m).
- 5. A record related to an International Application filed under the Patent Cooperation Treaty in this system of records may be disclosed, as a routine use, to the International Bureau of the World Intellectual Property Organization, pursuant to the Patent Cooperation Treaty.
- A record in this system of records may be disclosed, as a routine use, to another federal agency for purposes of National Security review (35 U.S.C. 181) and for review pursuant to the Atomic Energy Act (42 U.S.C. 218(c)).
- 7. A record from this system of records may be disclosed, as a routine use, to the Administrator, General Services, or his/her designee, during an inspection of records conducted by GSA as part of that agency's responsibility to recommend improvements in records management practices and programs, under authority of 44 U.S.C. 2904 and 2906. Such disclosure shall be made in accordance with the GSA regulations governing inspection of records for this purpose, and any other relevant (i.e., GSA or Commerce) directive. Such disclosure shall not be used to make determinations about individuals.
- A record from this system of records may be disclosed, as a routine use, to the public after either publication of the application pursuant to 35 U.S.C. 122(b) or issuance of a patent pursuant to 35 U.S.C. 151. Further, a record may be disclosed, subject to the limitations of 37 CFR 1.14, as a routine use, to the public if the record was filed in an application which became abandoned or in which the proceedings were terminated and which application is referenced by either a published application, an application open to public inspections or an issued
- A record from this system of records may be disclosed, as a routine use, to a Federal, State, or local law enforcement agency, if the USPTO becomes aware of a violation or potential violation of law or regulation.

Rembrandt Wireless

Ex. 2012

Apple Inc. v. Rembrandt Wireless Technologies, LP, IPR2020-00033 IPR2020-00036 Page 00161

**DOCKET NO.:** REMB_0109_USCON2 PATENT

IN THE UNITED STATES PATENT AND TRADEMARK OFFICE

In re Application of: Gordon Bremer

For: System and Method of Communication Using at Least Two Modulation Methods

Commissioner for Patents P.O. Box 1450 Alexandria, VA 22313-1450

Sir:

AUTHORIZATION TO TREAT A REPLY AS INCORPORATING AN EXTENSION OF TIME UNDER C.F.R. § 1.136(a)(3)

The Commissioner is hereby requested to grant an extension of time for the appropriate length of time, should one be necessary, in connection with this filing or any further filing submitted to the U.S. Patent and Trademark Office in the above-identified application during the pendency of this application. The Commissioner is further authorized to charge any fees related to any such extension of time to Deposit Account No. 50-5519.

Date: August 4, 2011 /Joseph R. Klinicki / Joseph R. Klinicki

Registration No.: 68,505

# SYSTEM AND METHOD OF COMMUNICATION USING AT LEAST TWO MODULATION METHODS

## CROSS REFERENCE TO RELATED APPLICATION

[0001] This application is a continuation of U.S. Application No. 12/543,910 filed on August 19, 2009, which is a continuation of U.S. Application No. 11/774,803, filed on July 9, 2007, which is a continuation of U.S. Application No. 10/412,878, filed April 14, 2003, which is a continuation-in-part of U.S. Application No. 09/205,205, filed December 4, 1998, and which claims priority to and the benefit of the filing date of U.S. Provisional Application No. 60/067,562, filed December 5, 1997, each of which is incorporated by reference herein.

### **TECHNICAL FIELD**

[0002] The present invention relates generally to the fields of data communications and modulator/demodulators (modems), and, more particularly, to a data communications system in which a plurality of modulation methods are used to facilitate communication among a plurality of modem types.

## **BACKGROUND**

[0003] In existing data communications systems, a transmitter and receiver modem pair can successfully communicate only when the modems are compatible at the physical layer. That is, the modems must use compatible modulation methods. This requirement is generally true regardless of the network topology. For example, point-to-point, dial-up modems operate in

- 1 -

Rembrandt Wireless

Ex. 2012

Apple Inc. v. Rembrandt Wireless Technologies, LP, IPR2020-00033 IPR2020-00036 Page 00163

Page 163

either the industry standard V.34 mode or the industry standard V.22 mode. Similarly, in a multipoint architecture, all modems operate, for example, in the industry standard V.27bis mode. While the modems may be capable of using several different modulation methods, a single common modulation is negotiated at the beginning of a data session to be used throughout the duration of the session. Should it become necessary to change modulation methods, the existing data session is torn down, and a new session is negotiated using the new modulation method. Clearly, tearing down an existing data session causes a significant disruption in communication between the two modems.

[0004] As discussed in the foregoing, communication between modems is generally unsuccessful unless a common modulation method is used. In a point-to-point network architecture, if a modem attempts to establish a communication session with an incompatible modem, one or both of the modems will make several attempts to establish the communication link until giving up after a timeout period has expired or the maximum number of retry attempts has been reached. Essentially, communication on the link is impossible without replacing one of the modems such that the resulting modem pair uses a common modulation method.

[0005] In a multipoint architecture, a single central, or "master," modem communicates with two or more tributary or "trib" modems using a single modulation method. If one or more of the trib modems are not compatible with the modulation method used by the master, those tribs will be unable to receive communications from the master. Moreover, repeated attempts by the master to communicate with the incompatible trib(s) will disturb communications with compatible trib(s) due to time wasted in making the futile communication attempts.

[0006] Thus, communication systems comprised of both high performance and low or moderate performance applications can be very cost inefficient to construct. For example, some applications (e.g., internet access) require high performance modulation, such as quadrature amplitude modulation (QAM), carrier amplitude and phase (CAP) modulation, or discrete multitone (DMT) modulation, while other applications (e.g., power monitoring and control) require only modest data rates and therefore a low performance modulation method. All users in the system will generally have to be equipped with a high performance modem to ensure modulation compatibility. These state of the art modems are then run at their lowest data rates for those applications that require relatively low data throughput performance. The replacement of inexpensive modems with much more expensive state of the art devices due to modulation compatibility imposes a substantial cost that is unnecessary in terms of the service and performance to be delivered to the end user.

Rembrandt Wireless

Ex. 2012

[0007] Accordingly, what is sought, and what is not believed to be provided by the prior art, is a system and method of communication in which multiple modulation methods are used to facilitate communication among a plurality of modems in a network, which have heretofore been incompatible.

### **SUMMARY**

The present invention disclosed herein includes communication systems, 180001 devices, and methods. For example, a device may be capable of communicating according to a master/slave relationship in which a communication from a slave to a master occurs in response to a communication from the master to the slave. The device may include a transceiver in the role of the master for sending transmissions modulated using at least two types of modulation methods, for example a first modulation method and a second modulation method. The first modulation method may be of a different type than the second modulation method. The transmissions may be groups of transmission sequences. A group may be structured with a first portion and a payload portion. First information in the first portion may indicate which of the first modulation method or the second modulation method is used for modulating second information in the payload portion. The transmissions may be addressed for an intended destination of the payload portion. First information in a transmission that includes an address for an intended destination may include a first sequence in the first portion that is modulated according to the first modulation method and that indicates an impending change from the first modulation method to the second modulation method. Second information in a transmission that includes an address for an intended destination may include a second sequence in the payload portion that is modulated according to the second modulation method. The second sequence may be transmitted after the first sequence.

- [0009] The present invention has many advantages, a few of which are delineated hereafter as merely examples.
- [0010] One advantage of the present invention is that it provides to the use of a plurality of modern modulation methods on the same communication medium.
- [0011] Another advantage of the present invention is that a master transceiver can communicate seamlessly with tributary transceivers or modems using incompatible modulation methods.
- [0012] Other features and advantages of the present invention will become apparent to one with skill in the art upon examination of the following drawings and detailed description. It

is intended that all such additional features and advantages be included herein within the scope of the present invention.

#### BRIEF DESCRIPTION OF THE DRAWINGS

- [0013] The present invention can be better understood with reference to the following drawings. The components and representations in the drawings are not necessarily to scale, emphasis instead being placed upon clearly illustrating the principles of the present invention. Moreover, in the drawings, like reference numerals designate corresponding parts throughout the several views.
- [0014] FIG. 1 is a block diagram of a prior art multipoint communication system including a master transceiver and a plurality of tributary transceivers;
- [0015] FIG. 2 is a ladder diagram illustrating the operation of the multipoint communication system of FIG. 1;
- [0016] FIG. 3 is a block diagram of a master transceiver and tributary transceiver for use in the multipoint communication system of FIG. 1 in accordance with the principles of the present invention;
- [0017] FIG. 4 is a block diagram of a multipoint communication system including the master transceiver and a plurality of tributary transceivers of the type illustrated in FIG. 3;
- [0018] FIG. 5 is a ladder diagram illustrating the operation of the multipoint communication system of FIG. 4;
- [0019] FIG. 6 is a state diagram for a tributary transceiver of FIGS. 3-5 using a secondary modulation method in accordance with the principles of the present invention;
- [0020] FIG. 7 is a state diagram for a tributary transceiver of FIGS. 3-5 using a primary modulation method in accordance with the principles of the present invention; and
- [0021] FIG. 8 is a signal diagram for an exemplary transmission according to an embodiment.

## DETAILED DESCRIPTION OF ILLUSTRATIVE EMBODIMENTS

[0022] While the invention is susceptible to various modifications and alternative forms, a specific embodiment thereof is shown by way of example in the drawings and will herein be described in detail. It should be understood, however, that there is no intent to limit the invention to the particular form disclosed, but on the contrary, the invention is to cover all

modifications, equivalents, and alternatives falling within the spirit and scope of the invention as defined by the claims.

[0023] With reference to FIG. 1, a prior art multipoint communication system 22 is shown to comprise a master modem or transceiver 24, which communicates with a plurality of tributary modems (tribs) or transceivers 26-26 over communication medium 28. Note that all tribs 26-26 are identical in that they share a common modulation method with the master transceiver 24. Thus, before any communication can begin in multipoint system 22, the master transceiver and the tribs 26-26 must agree on a common modulation method. If a common modulation method is found, the master transceiver 24 and a single trib 26 will then exchange sequences of signals that are particular subsets of all signals that can be communicated via the agreed upon common modulation method. These sequences are commonly referred to as training signals and can be used for the following purposes: 1) to confirm that the common modulation method is available, 2) to establish received signal level compensation, 3) to establish time recovery and/or carrier recovery, 4) to permit channel equalization and/or echo cancellation, 5) to exchange parameters for optimizing performance and/or to select optional features, and 6) to confirm agreement with regard to the foregoing purposes prior to entering into data communication mode between the users. In a multipoint system, the address of the trib with which the master is establishing communication is also transmitted during the training interval. At the end of a data session a communicating pair of modems will typically exchange a sequence of signals known as trailing signals for the purpose of reliably stopping the session and confirming that the session has been stopped. In a multipoint system, failure to detect the end of a session will delay or disrupt a subsequent session.

[0024] Referring now to FIG. 2, an exemplary multipoint communication session is illustrated through use of a ladder diagram. This system uses polled multipoint communication protocol. That is, a master controls the initiation of its own transmission to the tribs and permits transmission from a trib only when that trib has been selected. At the beginning of the session, the master transceiver 24 establishes a common modulation as indicated by sequence 32 that is used by both the master 24 and the tribs 26a, 26b for communication. Once the modulation scheme is established among the modems in the multipoint system, The master transceiver 24 transmits a training sequence 34 that includes the address of the trib that the master seeks to communicate with. In this case, the training sequence 34 includes the address of trib 26a. As a result, trib 26b ignores training sequence 34. After completion of the training sequence 34, master transceiver 24 transmits data 36 to trib 26a followed by trailing sequence 38, which signifies the end of the communication session. Similarly, with reference to FIG. 8, the sequence - 5 -

Rembrandt Wireless

170 illustrates a Type A modulation training signal, followed by a Type A modulation data signal. Note that trib 26b ignores data 36 and trailing sequence 38 as it was not requested for communication during training sequence 34.

[0025] At the end of trailing sequence 38, trib 26a transmits training sequence 42 to initiate a communication session with master transceiver 24. Because master transceiver 24 selected trib 26a for communication as part of training sequence 34, trib 26a is the only modem that will return a transmission. Thus, trib 26a transmits data 44 destined for master transceiver 24 followed by trailing sequence 46 to terminate the communication session.

[0026] The foregoing procedure is repeated except master transceiver identifies trib 26b in training sequence 48. In this case, trib 26a ignores the training sequence 48 and the subsequent transmission of data 52 and trailing sequence 54 because it does not recognize its address in training sequence 48. Master transceiver 24 transmits data 52 to trib 26b followed by trailing sequence 54 to terminate the communication session. Similarly, with reference to FIG. 8, sequence 172 illustrates a Type A modulation signal, with notification of a changes to Types B, followed by a Types B modulation data signal. To send information back to master transceiver 24, trib 26b transmits training sequence 56 to establish a communication session. Master transceiver 24 is conditioned to expect data only from trib 26b because trib 26b was selected as part of training sequence 48. Trib 26b transmits data 58 to master transceiver 24 terminated by trailing sequence 62.

[0027] The foregoing discussion is based on a two-wire, half-duplex multipoint system. Nevertheless, it should be understood that the concept is equally applicable to four-wire systems.

[0028] Consider the circumstance in which master transceiver 24 and trib 26b share a common modulation type A while trib 26a uses a second modulation type B. When master transceiver attempts to establish A as a common modulation during sequence 32, trib 26a will not be able to understand that communication. Moreover, trib 26a will not recognize its own address during training interval 34 and will therefore ignore data 36 and trailing sequence 38. Master transceiver 24 may time out waiting for a response from trib 26a because trib 26a will never transmit training sequence 42, data 44, and trailing sequence 46 due to the failure of trib 26a to recognize the communication request (training sequence 34) from master transceiver 24. Thus, if the tribs in a multipoint communication system use a plurality of modulation methods, the overall communication efficiency will be disrupted as specific tribs will be unable to decipher certain transmissions from the master transceiver and any unilateral transmission by a trib that has not been addressed by the master transceiver will violate the multipoint protocol.

[0029] As discussed hereinbefore, however, it is desirable to design a multipoint communication system comprising tribs that use a plurality of modulation methods. For example, one moderately priced trib may be used to communicate at a relatively high data rate for some applications, such as Internet access, while another, lower priced, trib is used to communicate at a lower data rate for other applications, such as power monitoring and control. The needs of these different applications cannot be efficiently met by a single modulation. While it is possible to use high performance tribs running state of the art modulation methods such as QAM, CAP, or DMT to implement both the high and low data rate applications, significant cost savings can be achieved if lower cost tribs using low performance modulation methods are used to implement the lower data rate applications.

[0030] A block diagram of a master transceiver 64 in communication with a trib 66 in accordance with the principles of the present invention is shown in FIG. 3. Master transceiver 64 comprises a central processing unit (CPU) 68 in communication with modulator 72, demodulator 74, and memory 76. Memory 76 holds software control program 78 and any data necessary for the operation of master transceiver 64. Control program 78 includes logic for implementing a plurality of modulation methods. For purposes of illustration, control program 78 can implement both a type A and a type B modulation through modulator 72 and demodulator 74.

[0031] Trib 66 comprises CPU 82 in communication with modulator 84, demodulator 86, and memory 88. Memory 88, likewise holds software control program 92 and any data necessary for the operation of trib 66. Control programs 78 and 92, are executed by CPUs 68 and 82 and provide the control logic for the processes to be discussed herein. Control program 92 includes logic for implementing a particular modulation method, which, for purposes of illustration, is called type X. Inasmuch as master transceiver 64 is capable of running either a type A or a type B modulation method, type X refers to one of those two modulation methods. The master transceiver 64 communicates with trib 66 over communication medium 94.

[0032] Referring now to FIG. 4, a multipoint communication system 100 is shown comprising a master transceiver 64 along with a plurality of tribs 66-66. In this example, two tribs 66a-66a run a type A modulation method while one trib 66b runs a type B modulation method. The present invention permits a secondary or embedded modulation method (e.g., type B) to replace the standard modulation method (e.g., type A) after an initial training sequence. This allows the master transceiver 64 to communicate seamlessly with tribs of varying types.

[0033] The operation of multipoint communication system 100 will be described hereafter with reference to the ladder diagram of FIG. 5 and the state diagrams of FIGS. 6 and 7.

A communication session between the master transceiver 64 and a type B trib 66b will be

discussed first. A state diagram for a type B trib 66b is shown in FIG. 6. Type B trib 66b is initialized in state 102 in which type A modulation transmissions are ignored. In the present example, the primary modulation method is type A, thus, as shown in FIG. 5, master transceiver 64 establishes type A as the primary modulation in sequence 104. Note that because trib 66b responds only to type B modulation transmissions, only the type A tribs 66a-66a are receptive to transmission sequence 104.

[0034] To switch from type A modulation to type B modulation, master transceiver 64 transmits a training sequence 106 to type A tribs 66a in which these tribs are notified of an impending change to type B modulation. The switch to type B modulation could be limited according to a specific time interval or for the communication of a particular quantity of data. After notifying the type A tribs 66a of the change to type B modulation, master transceiver 64, using type B modulation, transmits data along with an address in sequence 108, which is destined for a particular type B trib 66b. The type B trib 66b targeted by the master transceiver 64 will transition to state 112 as shown in FIG. 6 upon detecting its own address where it processes the data transmitted in sequence 108.

[0035] After completing transmission sequence 108, master transceiver 64 transmits a trailing sequence 114 using type A modulation thus notifying all type A tribs 66a that type B modulation transmission is complete. If master transceiver 64 has not transmitted a poll request to the type B trib 66b in sequence 108, then the type B trib 66b that was in communication with the master transceiver 64 will return to state 102 after timing out based on the particular time interval defined for the type B modulation transmission or transfer of the particular quantity of data. Note that the trailing sequence 114 is ineffective in establishing the termination of a communication session between master transceiver 64 and a type B trib 66b because the trailing sequence is transmitted using type A modulation.

[0036] If, however, master transceiver 64 transmitted a poll request in sequence 108, then the type B trib 66b transitions to state 116 where it will transmit data, using type B modulation, to master transceiver 64 in sequence 118. After completion of this transmission, the type B trib 66b returns to state 102 where type A transmissions are ignored.

[0037] With reference to FIG. 5 and FIG. 7, a communication session between the master transceiver 64 and a type A trib 66a will now be discussed. A state diagram for a type A trib 66a is shown in FIG. 7. A type A trib 66a is initialized in state 122 in which it awaits a type A modulation training sequence. If, however, master transceiver transmits a training sequence in which the type A tribs 66a-66a are notified of a change to type B modulation as indicated by sequence 106, then a transition is made to state 124 where all type B transmissions are ignored

Rembrandt Wireless

until a type A modulation trailing sequence (e.g., sequence 114) is detected. Upon detecting the type A trailing sequence, a type A trib 66a returns to state 122 where it awaits a training sequence.

[0038] To initiate a communication session with a type A trib 66a, master transceiver 64 transmits a training sequence 126 in which an address of a particular type A trib 66a is identified. The identified type A trib 66a recognizes its own address and transitions to state 128 to receive data from master transceiver 64 as part of sequence 132.

[0039] After completing transmission sequence 132, master transceiver 64 transmits a trailing sequence 134 using type A modulation signifying the end of the current communication session. If master transceiver 64 has not transmitted a poll request to the type A trib 66a in sequence 132, then the type A trib 66a that was in communication with the master transceiver 64 will return to state 122 after receiving trailing sequence 134.

[0040] If, however, master transceiver 64 transmitted a poll request in sequence 132, then the type A trib 66a transitions to state 136 after receiving trailing sequence 134 where it will transmit training sequence 138, followed by data sequence 142, and terminated by trailing sequence 144 all using type A modulation. After completion of these transmissions, the type A trib 66a returns to state 122 to await the next type A modulation training sequence by master transceiver 64.

[0041] The control programs 78 and 92 of the present invention can be implemented in hardware, software, firmware, or a combination thereof. In the preferred embodiment(s), the control programs 78 and 92 are implemented in software or firmware that is stored in a memory and that is executed by a suitable instruction execution system.

[0042] The control programs 78 and 92, which comprise an ordered listing of executable instructions for implementing logical functions, can be embodied in any computer-readable medium for use by or in connection with an instruction execution system, apparatus, or device, such as a computer-based system, processor-containing system, or other system that can fetch the instructions from the instruction execution system, apparatus, or device and execute the instructions. In the context of this document, a "computer-readable medium" can be any means that can contain, store, communicate, propagate, or transport the program for use by or in connection with the instruction execution system, apparatus, or device. The computer readable medium can be, for example but not limited to, an electronic, magnetic, optical, electromagnetic, infrared, or semiconductor system, apparatus, device, or propagation medium. More specific examples (a nonexhaustive list) of the computer-readable medium would include the following: an electrical connection (electronic) having one or more wires, a portable computer diskette

Rembrandt Wireless

(magnetic), a random access memory (RAM) (magnetic), a read-only memory (ROM) (magnetic), an erasable programmable read-only memory (EPROM or Flash memory) (magnetic), an optical fiber (optical), and a portable compact disc read-only memory (CDROM) (optical). Note that the computer-readable medium could even be paper or another suitable medium upon which the program is printed, as the program can be electronically captured, via for instance optical scanning of the paper or other medium, then compiled, interpreted or otherwise processed in a suitable manner if necessary, and then stored in a computer memory.

[0043] In concluding the detailed description, it should be noted that it will be obvious to those skilled in the art that many variations and modifications can be made to the preferred embodiment without substantially departing from the principles of the present invention. All such variations and modifications are intended to be included herein within the scope of the present invention, as set forth in the following claims. Further, in the claims hereafter, the corresponding structures, materials, acts, and equivalents of all means or step plus function elements are intended to include any structure, material, or acts for performing the functions with other claimed elements as specifically claimed.

### What is Claimed:

1. A communication system, comprising:

a transmitter capable of transmitting at least two modulation methods, wherein the at least two modulation methods comprise a first modulation method and a second modulation, wherein the second method is different than the first modulation method, and wherein the first transceiver is configured to transmit

a first sequence, in the first modulation method, that indicates an impending change from the first modulation method to the second modulation method, and a second sequence, in the second modulation method, wherein the second sequence is transmitted after the first data sequence.

- 2. The system of claim 1, wherein the transceiver is configured to transmit a third sequence after the second sequence, wherein the third sequence is transmitted in the first modulation method and indicates that communication has reverted to the first modulation method.
- 3. The system of claim 1, wherein first modulation method is a frequency shift keying modulation.
- 4. The system of claim 3, wherein the second modulation method is a shift keying modulation.
- 5. The system of claim 1, wherein the second modulation method is different than the first modulation method in performance.
- 6. The system of claim 5, wherein the first modulation method has a lower performance than the second modulation method.
- 7. The system of claim 1, wherein the second modulation method is different than the first modulation method in data rate.
- 8. The system of claim 7, wherein the first modulation method has a lower data rate than the second modulation method.

- 9. The system of claim 1, wherein the first transceiver is configured to transmit the second sequence according to a specific time interval.
- 10. The system of claim 1, wherein the first transceiver is configured to transmit the second sequence according to a particular quantity of data.
- 11. The system of claim 1, further comprising a processor and a memory, wherein the memory has stored therein instructions that when executed by the processor cause the transmitter to transmit the first sequence and the second sequence.
- 12. The system of claim 11, wherein the memory has stored therein program code for the first modulation method and the second modulation method.
- 13. The system of claim 11, wherein the memory comprises random access memory.
- 14. The system of claim 11, wherein the memory comprises read-only memory.
- 15. The device of claim 11, wherein the memory has stored therein program code for a multipoint communications protocol.
- 16. The system of claim 1, wherein the first sequence comprises an address.
- 17. The system of claim 1, wherein the first sequence and the second sequence are contained in a burst transmission.
- 18. The system of claim 17, wherein the burst transmission is a poll in accordance with a multipoint communications protocol.
- 19. A communications device, comprising:
  - a processor; and
- a memory having stored therein executable instructions for execution by the processor, wherein the executable instructions direct transmission of first data with a first modulation method followed by second data with a second modulation method, wherein the first modulation method is different than the second modulation method, and wherein the first data comprises an

Rembrandt Wireless Ex. 2012

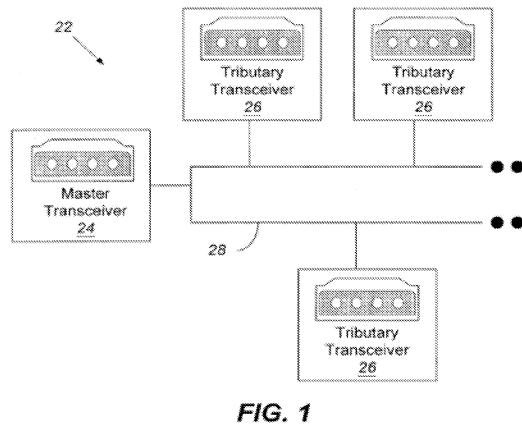
indication of an impending change from the first modulation method to the second modulation method.

20. The device of claim 19, wherein the executable instructions direct transmission of third data with the first modulation method after the second data, wherein the third data indicates that communication has reverted to the first modulation method.

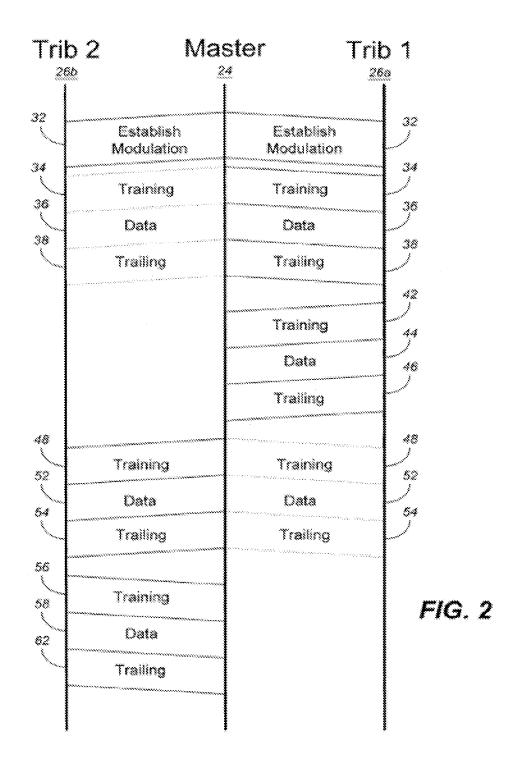
## **ABSTRACT**

A device may be capable of communicating using at least two type types of modulation methods. The device may include a transceiver capable of acting as a master according to a master/slave relationship in which communication from a slave to a master occurs in response to communication from the master to the slave. The master transceiver may send transmissions structured with a first portion and a payload portion. Information in the first portion may be modulated according to a first modulation method and indicate an impending change to a second modulation method, which is used for transmitting the payload portion. The discrete transmissions may be addressed for an intended destination of the payload portion.

- 14 -



**Prior Art** 



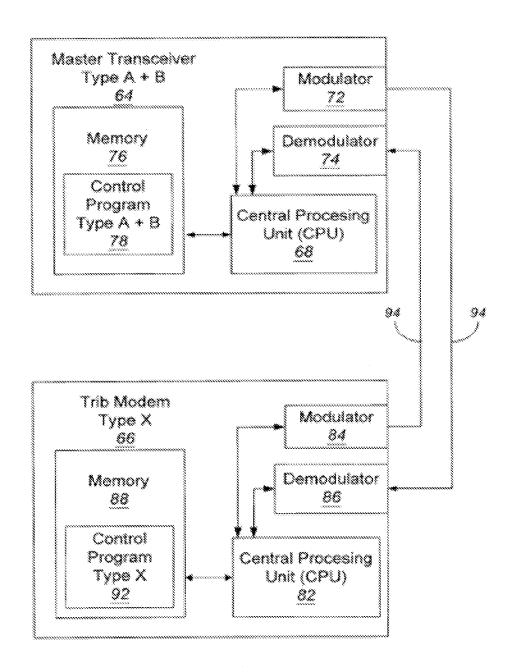


FIG. 3

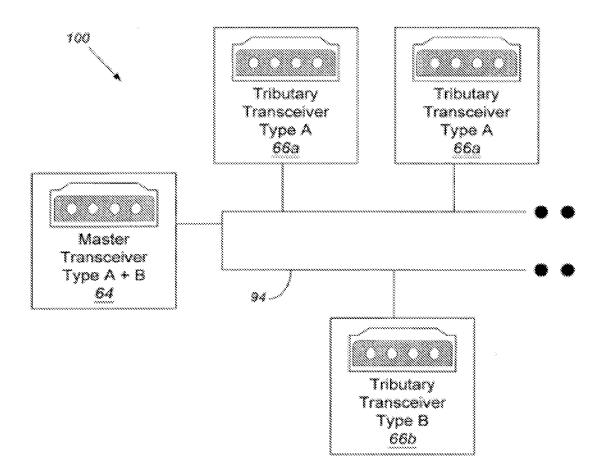
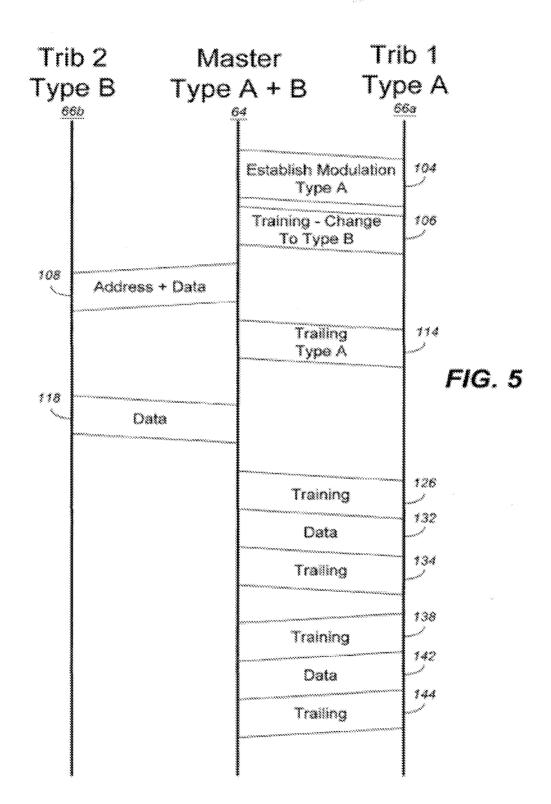


FIG. 4



Ex. 2012

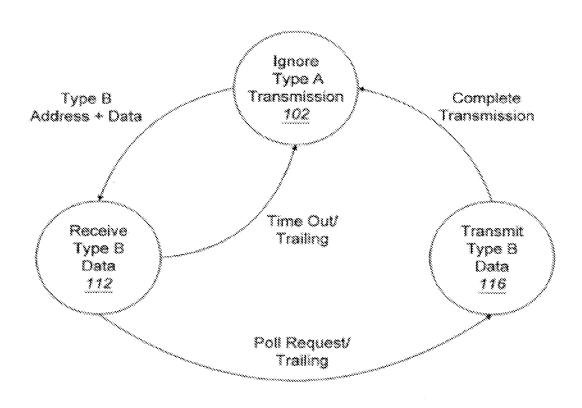


FIG. 6

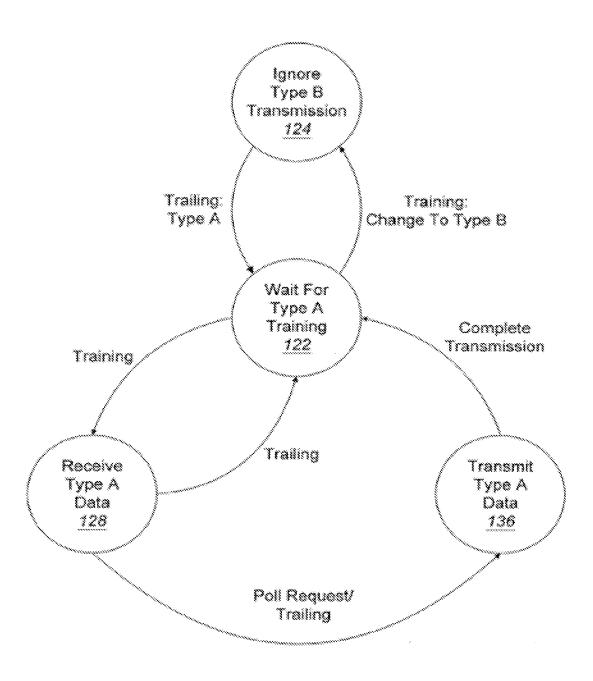


FIG. 7

Ex. 2012

Apple Inc. v. Rembrandt Wireless Technologies, LP, IPR2020-00033 IPR2020-00036 Page 00183 Page 183

Type A Modulation  Training Signal  (with notification of the B)  thange is Type B)	Type A Modelstricer Training Signal Training Signal (with notification of the B)  change in Type B)	Type A Medalanon Tranng Signal (with Type A Address)	Type A Modulation Type A Modulation Training Signal Training Signal Training Signal Training Signal	Trailing Signal
Type & Modulutien  Training Signal  (with notification of the B)  Change is Type B)	Type & Modulation Training Signal (with notification of the B)  Charge is Type B)	Samunammunimmunskaraeen	<u>170</u>	mannamandamandamannamannamannamannamann
	\$1888\$\$ \$3 79¢ \$3 172	Type A Modulation Training Signal (with nonlination of	Type B Wodshish Dan Signal 10 Type B Trio with Type B address	erroren errore
		coasse (s 1998 B)	<u>717</u>	mmmmanaminimmanamamamamamamamamamamamama

Electronic Patent A	- <del>-</del>			
Application Number:				
Filing Date:				
Title of Invention:	System and Method of Methods	of Communicatio	n Using at Least T	wo Modulation
First Named Inventor/Applicant Name:	Gordon Bremer			
Filer:	Michael Koptiw Jr./di	ana kang		
Attorney Docket Number:				
Filed as Large Entity				
Utility under 35 USC 111(a) Filing Fees				
Description	Fee Code	Quantity	Amount	Sub-Total in USD(\$)
Basic Filing:	•			
Utility application filing	1011	1	330	330
Utility Search Fee	1111	1	540	540
Utility Examination Fee	1311	1	220	220
Pages:	'			
Claims:				
Miscellaneous-Filing:				
Petition: Rembrandt Wireless Patent∰spælsand-Interference:				

Description	Fee Code	Quantity	Amount	Sub-Total in USD(\$)		
Post-Allowance-and-Post-Issuance:						
Extension-of-Time:						
Miscellaneous:						
	Tot	al in USD	(\$)	1090		

Electronic Acl	knowledgement Receipt				
EFS ID:	10671713				
Application Number:	13198568				
International Application Number:					
Confirmation Number:	8059				
Title of Invention:	System and Method of Communication Using at Least Two Modulation Methods				
First Named Inventor/Applicant Name:	Gordon Bremer				
Customer Number:	15027				
Filer:	Michael Koptiw Jr./diana kang				
Filer Authorized By:	Michael Koptiw Jr.				
Attorney Docket Number:	REMB_0109_USCON2				
Receipt Date:	04-AUG-2011				
Filing Date:					
Time Stamp:	18:36:20				
Application Type:	Utility under 35 USC 111(a)				

# **Payment information:**

Submitted with Payment	yes
Payment Type	Deposit Account
Payment was successfully received in RAM	\$1090
RAM confirmation Number	5430
Deposit Account	505519
Authorized User	

The Director of the USPTO is hereby authorized to charge indicated fees and credit any overpayment as follows:

Charge any Additional Fees required under 37 C.F.R. Section 1.19 (Document supply fees)

Charge any Additional Fees required under 37 C.F.R. Section 1.20 (Post Issuance fees)

Charge any Additional Fees required under 37 C.F.R. Section 1.21 (Miscellaneous fees and charges)

# File Listing:

D						
Document Number	<b>Document Description</b>	File Name	File Size(Bytes)/ Message Digest	Multi Part /.zip	Pages (if appl.)	
1	Transmittal of New Application	REMB0109USCON2transmittalfi	275225	no	2	
'	Transmittal of New Application	led080411.pdf	008920cf43733dfe23111e3cbfbb1e9af159 b724		_	
Warnings:						
Information:						
2	Application Data Sheet	REMB0109USCON2ADSfiled080	1031825	no	5	
	.,,,,,,,,,,,,,,,,,,,,,,,,,,,,,,,,,,,,,,	411.pdf	8de01cf65cb667ea93bdc6e2f6e0c3c55f92 6581		J	
Warnings:						
Information:						
3	Authorization for Extension of Time all	REMB0109USCON02authexttim	71613	no	1	
	replies	efiled 080411 final.pdf	fd64b709e18d8f8dc875190a2e917d50e17 12526			
Warnings:						
Information:						
4		REMB_0109_USCON2_APPLICA	114148	yes	14	
·		TION.pdf	6b77635c9baeebd245a6574a03539fdce34 c1f41	,		
	Multip	art Description/PDF files in .	zip description			
	Document Des	scription	Start	Eı	nd	
	Specificat	ion	1	1	0	
	Claims		11	1	13	
L						
	Abstrac	t	14	1	4	
Warnings:	Abstrac	t	14	1	4	
Warnings:	Abstrac	t	14	1	4	
_	Drawings-only black and white line	REMB_0109_USCONdrawings.	289281	no 1	8	
Information:						
Information:	Drawings-only black and white line	REMB_0109_USCONdrawings.	289281 54ea8acb8813a393b0b4d77042f16eb85f6			
Information:	Drawings-only black and white line	REMB_0109_USCONdrawings.	289281 54ea8acb8813a393b0b4d77042f16eb85f6			
Information: 5 Warnings:	Drawings-only black and white line	REMB_0109_USCONdrawings.	289281 54ea8acb8813a393b0b4d77042f16eb85f6			
Information:  5  Warnings: Information:	Drawings-only black and white line	REMB_0109_USCONdrawings.	289281 54ea8acb8813a393b0b4d77042f16eb85f6 35dc3			

Information:		
	Total Files Size (in bytes):	1814938

This Acknowledgement Receipt evidences receipt on the noted date by the USPTO of the indicated documents, characterized by the applicant, and including page counts, where applicable. It serves as evidence of receipt similar to a Post Card, as described in MPEP 503.

### **New Applications Under 35 U.S.C. 111**

If a new application is being filed and the application includes the necessary components for a filing date (see 37 CFR 1.53(b)-(d) and MPEP 506), a Filing Receipt (37 CFR 1.54) will be issued in due course and the date shown on this Acknowledgement Receipt will establish the filing date of the application.

## National Stage of an International Application under 35 U.S.C. 371

If a timely submission to enter the national stage of an international application is compliant with the conditions of 35 U.S.C. 371 and other applicable requirements a Form PCT/DO/EO/903 indicating acceptance of the application as a national stage submission under 35 U.S.C. 371 will be issued in addition to the Filing Receipt, in due course.

# New International Application Filed with the USPTO as a Receiving Office

If a new international application is being filed and the international application includes the necessary components for an international filing date (see PCT Article 11 and MPEP 1810), a Notification of the International Application Number and of the International Filing Date (Form PCT/RO/105) will be issued in due course, subject to prescriptions concerning national security, and the date shown on this Acknowledgement Receipt will establish the international filing date of the application.



15027

# United States Patent and Trademark Office

INITED STATES DEPARTMENT OF COMMERCE United States Patent and Trademark Office Address: COMMISSIONER FOR PATENTS P.O. Sox 1450 Alexandria, Virginia 22313-1450 www.uspto.gov

APPLICATION NUMBER 13/198,568

FILING OR 371(C) DATE 08/04/2011

FIRST NAMED APPLICANT Gordon Bremer

ATTY. DOCKET NO./TITLE REMB 0109 USCON2

**CONFIRMATION NO. 8059** 

**FORMALITIES LETTER** 

Condo Roccia LLP 1650 Market Street **Suite 2200** Philadelphia, PA 19103

Date Mailed: 08/17/2011

# NOTICE TO FILE MISSING PARTS OF NONPROVISIONAL APPLICATION

FILED UNDER 37 CFR 1.53(b)

Filing Date Granted

## **Items Required To Avoid Abandonment:**

An application number and filing date have been accorded to this application. The item(s) indicated below, however, are missing. Applicant is given TWO MONTHS from the date of this Notice within which to file all required items below to avoid abandonment. Extensions of time may be obtained by filing a petition accompanied by the extension fee under the provisions of 37 CFR 1.136(a).

- The oath or declaration is missing.
- A properly signed oath or declaration in compliance with 37 CFR 1.63, identifying the application by the above Application Number and Filing Date, is required.
- Note: If a petition under 37 CFR 1.47 is being filed, an oath or declaration in compliance with 37 CFR 1.63 signed by all available joint inventors, or if no inventor is available by a party with sufficient proprietary interest, is required.

The applicant needs to satisfy supplemental fees problems indicated below.

The required item(s) identified below must be timely submitted to avoid abandonment:

 A surcharge (for late submission of filing fee, search fee, examination fee or oath or declaration) as set forth in 37 CFR 1.16(f) of \$130 for a non-small entity, must be submitted.

### **SUMMARY OF FEES DUE:**

Total fee(s) required within TWO MONTHS from the date of this Notice is \$130 for a non-small entity \$130 Surcharge.

# Replies should be mailed to:

Mail Stop Missing Parts Commissioner for Patents P.O. Box 1450 Alexandria VA 22313-1450

Registered users of EFS-Web may alternatively submit their reply to this notice via EFS-Web. <a href="https://sportal.uspto.gov/authenticate/AuthenticateUserLocalEPF.html">https://sportal.uspto.gov/authenticate/AuthenticateUserLocalEPF.html</a>

For more information about EFS-Web please call the USPTO Electronic Business Center at **1-866-217-9197** or visit our website at <a href="http://www.uspto.gov/ebc.">http://www.uspto.gov/ebc.</a>

If you are not using EFS-Web to submit your reply, you must include a copy of this notice.

/sareebuddin/	
Office of Data Management, Application Assista	ance Unit (571) 272-4000, or (571) 272-4200, or 1-888-786-0101

E(a), (b), or (c)) FEE (b(), (i), or (m)) TION FEE (c), (p), or (q)) AIMS (ii)) DENT CLAIMS	N	mn 1) ER FILED	(Col	umn 2) :R EXTRA		ENTITY	OR	OTHER	THAN
E (a), (b), or (c)) FEE (b(k), (i), or (m)) TION FEE (b(o), (p), or (q)) AIMS (b(i)) DENT CLAIM	N	/ <b>A</b>	_	R EXTRA			011	SMALL	ENTITY
6(a), (b), or (c)) FEE 6(k), (i), or (m)) TION FEE 6(o), (p), or (q))  LAIMS 6(i)) DENT CLAIM	N				RATE(\$)	FEE(\$)		RATE(\$)	FEE(\$)
FEE 5(k), (i), or (m)) TION FEE 5(o), (p), or (q)) _AIMS 5(i)) DENT CLAIM		/ <b>A</b>		I/A	N/A			N/A	330
TION FEE 5(0), (p), or (q)) _AIMS 5(i)) DENT CLAIM:	N	SEARCH FEE N/A N/A N/A		N/A		1	N/A	540	
AIMS (i)) DENT CLAIM:		/A	١	I/A	N/A		1	N/A	220
DENT CLAIM	20	minus 2	O = *				OR	x 52 =	0.00
S(h))	S 2	minus 3	= *				1	x 220 =	0.00
ATION SIZE	sheets of p \$270 (\$135 50 sheets	oaper, the 5 for smal or fractior	nd drawings e application si. I entity) for ea thereof. See CFR 1.16(s).	ze fee due is ch additional					0.00
DEPENDEN	NT CLAIM PRE	SENT (37	CFR 1.16(j))						0.00
erence in colı	umn 1 is less th	an zero, e	nter "0" in colur	mn 2.	TOTAL		1	TOTAL	1090
Total *	AFTER AMENDMENT	Minus	PREVIOUSLY PAID FOR	EXTRA	RATE(\$)	FEE(\$)	OR	RATE(\$)	FEE(\$)
<u></u>		$\sqcup$	PAID FOR			FEE(\$)			ΓΕΕ(Φ)
CFR 1.16(i)) ependent *	*		***	=	X =		-	X =	
CFR 1.16(h))					X =		OR	X =	
AMENDMENT									
T PRESENTAT	TION OF MULTIPL	LE DEPEND	ENT CLAIM (37 C	CFR 1.16(j))			OR		
					TOTAL ADD'L FEE		OR	TOTAL ADD'L FEE	
<del></del>	(Column 1) CLAIMS		(Column 2) HIGHEST	(Column 3)		1	1		
	REMAINING AFTER AMENDMENT		NUMBER PREVIOUSLY PAID FOR	PRESENT EXTRA	RATE(\$)	ADDITIONAL FEE(\$)		RATE(\$)	ADDITIONA FEE(\$)
	*	Minus	**	=	х =		OR	x =	
Total *	*	Minus	***	=	x =		OR	x =	
	(37 CFR 1.16(s))						]		
CFR 1.16(i)) ependent * CFR 1.16(h))	TION OF MULTIPL	E DEPEND	ENT CLAIM (37 C	OFR 1.16(j))			OR		
ependent CFR 1.16(h))  cation Size Fee					TOTAL			TOTAL	
	.16(i)) dent 16(h)) n Size Fee	.16(i)) dent * 16(h)) 1 Size Fee (37 CFR 1.16(s))	dent 16(h) Minus 116(h) Misz Fee (37 CFR 1.16(s))	16(h)   Minus *** 16(h)   Minus *** 16(h)   Size Fee (37 CFR 1.16(s))	1.16(i)   Minus *** = 1.16(h)	16(ii)	X	16(ii)	1.16(i)



**Suite 2200** 

Philadelphia, PA 19103

# UNITED STATES PATENT AND TRADEMARK OFFICE

UNITED STATES DEPARTMENT OF COMMERCE United States Patent and Trademark Office Address: COMMISSIONER FOR PATENTS P.O. Box 1450 Alexandria, Virginia 22313-1450 www.uspto.gov

APPLICATION	FILING or	GRP ART				
NUMBER	371(c) DATE	UNIT	FIL FEE REC'D	ATTY.DOCKET.NO	TOT CLAIMS	IND CLAIMS
13/198 568	08/04/2011	2611	1090	REMB 0109 LISCON2	20	2

**CONFIRMATION NO. 8059** 

15027 Condo Roccia LLP 1650 Market Street

*OC00000049356167*

FILING RECEIPT

Date Mailed: 08/17/2011

Receipt is acknowledged of this non-provisional patent application. The application will be taken up for examination in due course. Applicant will be notified as to the results of the examination. Any correspondence concerning the application must include the following identification information: the U.S. APPLICATION NUMBER, FILING DATE, NAME OF APPLICANT, and TITLE OF INVENTION. Fees transmitted by check or draft are subject to collection. Please verify the accuracy of the data presented on this receipt. If an error is noted on this Filing Receipt, please submit a written request for a Filing Receipt Correction. Please provide a copy of this Filing Receipt with the changes noted thereon. If you received a "Notice to File Missing Parts" for this application, please submit any corrections to this Filing Receipt with your reply to the Notice. When the USPTO processes the reply to the Notice, the USPTO will generate another Filing Receipt incorporating the requested corrections

Applicant(s)

Gordon Bremer, Clearwater, FL;

**Assignment For Published Patent Application** 

SUMMIT TECHNOLOGY SYSTEMS, LP, Bala Cynwyd, PA

Power of Attorney: None

Domestic Priority data as claimed by applicant

This application is a CON of 12/543,910 08/19/2009 which is a CON of 11/774,803 07/09/2007 PAT 7,675,965 which is a CON of 10/412,878 04/14/2003 PAT 7,248,626 which is a CIP of 09/205,205 12/04/1998 PAT 6,614,838 which plains happeft of CO/067 FCO 16/05/1007

which claims benefit of 60/067,562 12/05/1997

**Foreign Applications** (You may be eligible to benefit from the **Patent Prosecution Highway** program at the USPTO. Please see <a href="http://www.uspto.gov">http://www.uspto.gov</a> for more information.)

If Required, Foreign Filing License Granted: 08/16/2011

The country code and number of your priority application, to be used for filing abroad under the Paris Convention, is **US 13/198,568** 

Projected Publication Date: To Be Determined - pending completion of Missing Parts

Non-Publication Request: No

Early Publication Request: No

page 1 of 3

Rembrandt Wireless

Ex. 2012

Apple Inc. v. Rembrandt Wireless Technologies, LP, IPR2020-00033 IPR2020-00036 Page 00193

Page 193

**Title** 

System and Method of Communication Using at Least Two Modulation Methods

# **Preliminary Class**

375

## PROTECTING YOUR INVENTION OUTSIDE THE UNITED STATES

Since the rights granted by a U.S. patent extend only throughout the territory of the United States and have no effect in a foreign country, an inventor who wishes patent protection in another country must apply for a patent in a specific country or in regional patent offices. Applicants may wish to consider the filing of an international application under the Patent Cooperation Treaty (PCT). An international (PCT) application generally has the same effect as a regular national patent application in each PCT-member country. The PCT process **simplifies** the filing of patent applications on the same invention in member countries, but **does not result** in a grant of "an international patent" and does not eliminate the need of applicants to file additional documents and fees in countries where patent protection is desired.

Almost every country has its own patent law, and a person desiring a patent in a particular country must make an application for patent in that country in accordance with its particular laws. Since the laws of many countries differ in various respects from the patent law of the United States, applicants are advised to seek guidance from specific foreign countries to ensure that patent rights are not lost prematurely.

Applicants also are advised that in the case of inventions made in the United States, the Director of the USPTO must issue a license before applicants can apply for a patent in a foreign country. The filing of a U.S. patent application serves as a request for a foreign filing license. The application's filing receipt contains further information and guidance as to the status of applicant's license for foreign filing.

Applicants may wish to consult the USPTO booklet, "General Information Concerning Patents" (specifically, the section entitled "Treaties and Foreign Patents") for more information on timeframes and deadlines for filing foreign patent applications. The guide is available either by contacting the USPTO Contact Center at 800-786-9199, or it can be viewed on the USPTO website at http://www.uspto.gov/web/offices/pac/doc/general/index.html.

For information on preventing theft of your intellectual property (patents, trademarks and copyrights), you may wish to consult the U.S. Government website, http://www.stopfakes.gov. Part of a Department of Commerce initiative, this website includes self-help "toolkits" giving innovators guidance on how to protect intellectual property in specific countries such as China, Korea and Mexico. For questions regarding patent enforcement issues, applicants may call the U.S. Government hotline at 1-866-999-HALT (1-866-999-4158).

## LICENSE FOR FOREIGN FILING UNDER

Title 35, United States Code, Section 184

Title 37, Code of Federal Regulations, 5.11 & 5.15

## **GRANTED**

The applicant has been granted a license under 35 U.S.C. 184, if the phrase "IF REQUIRED, FOREIGN FILING LICENSE GRANTED" followed by a date appears on this form. Such licenses are issued in all applications where the conditions for issuance of a license have been met, regardless of whether or not a license may be required as

page 2 of 3

Rembrandt Wireless

Ex. 2012

Apple Inc. v. Rembrandt Wireless Technologies, LP, IPR2020-00033 IPR2020-00036 Page 00194 Page 194

set forth in 37 CFR 5.15. The scope and limitations of this license are set forth in 37 CFR 5.15(a) unless an earlier license has been issued under 37 CFR 5.15(b). The license is subject to revocation upon written notification. The date indicated is the effective date of the license, unless an earlier license of similar scope has been granted under 37 CFR 5.13 or 5.14.

This license is to be retained by the licensee and may be used at any time on or after the effective date thereof unless it is revoked. This license is automatically transferred to any related applications(s) filed under 37 CFR 1.53(d). This license is not retroactive.

The grant of a license does not in any way lessen the responsibility of a licensee for the security of the subject matter as imposed by any Government contract or the provisions of existing laws relating to espionage and the national security or the export of technical data. Licensees should apprise themselves of current regulations especially with respect to certain countries, of other agencies, particularly the Office of Defense Trade Controls, Department of State (with respect to Arms, Munitions and Implements of War (22 CFR 121-128)); the Bureau of Industry and Security, Department of Commerce (15 CFR parts 730-774); the Office of Foreign AssetsControl, Department of Treasury (31 CFR Parts 500+) and the Department of Energy.

## **NOT GRANTED**

No license under 35 U.S.C. 184 has been granted at this time, if the phrase "IF REQUIRED, FOREIGN FILING LICENSE GRANTED" DOES NOT appear on this form. Applicant may still petition for a license under 37 CFR 5.12, if a license is desired before the expiration of 6 months from the filing date of the application. If 6 months has lapsed from the filing date of this application and the licensee has not received any indication of a secrecy order under 35 U.S.C. 181, the licensee may foreign file the application pursuant to 37 CFR 5.15(b).

PTO/SB/05 (08-08)

Approved for use through 09/30/2010. OMB 0651-0032 U.S. Patent and Trademark Office. U.S. DEPARTMENT OF COMMERCE

Under the Paperwork Reduction Act of 1995, no persons are required to respond to a collection of information unless it displays a valid OMB control number.

# UTILITY PATENT APPLICATION **TRANSMITTAL**

Attorney Docket No.	REMB_0109_USCON2
First Inventor	Gordon Bremer
Title	System and Method of Communication
Evnress Mail Lahel No	

(Only for new n	nonprovisional applications under 37 CFR 1	1.53(b))	Express Mail Label	No.				
	PPLICATION ELEMENTS er 600 concerning utility patent application	contents.	ADDRESS TO:	P	Commissioner for P.O. Box 1450 Alexandria VA 22			
1. Fee Transn	mittal Form (e.g., PTO/SB/17)		ACCOM	PANYII	NG APPLICAT	TON PARTS		
See 37 CF	claims small entity status. R 1.27.		9. Assignment Papers (cover sheet & document(s))					
3. Specification  Both the claim	ms and abstract must start on a new page	·	Name o	f Assigne	ee			
	on on the preferred arrangement, see MPEP 608.0 ) (35 U.S.C. 113) [Total Sheets							
	executed (original or copy)	<del></del> -	10. <b>37 CFR 3</b> (when the		atement n assignee)	Power of Attorney		
(for con	from a prior application (37 CFR 1.63) tinuation/divisional with Box 18 compl		11. English T	ranslati	on Document (if a	applicable)		
Signe name	<u>LETION OF INVENTOR(S)</u> and statement attached deleting inventor(s) as in the prior application, see 37 CFR (d)(2) and 1.33(b).				osure Statement citations attached	(PTO/SB/08 or PTO-1449)		
6. Application	n Data Sheet. See 37 CFR 1.76		13. Prelimina	ıry Amer	ndment			
Ç <u>om</u> puter	or CD-R in duplicate, large table or Program (Appendix) scape Table on CD		14. Return Receipt Postcard (MPEP 503) (Should be specifically itemized)					
	d/or Amino Acid Sequence Submis ems a. – c. are required)	sion	15. Certified Copy of Priority Document(s) (if foreign priority is claimed)					
a. Com	puter Readable Form (CRF) cification Sequence Listing on:		16. Nonpublication Request under 35 U.S.C. 122(b)(2)(B)(i). Applicant must attach form PTO/SB/35 or equivalent.					
i. 🔲 ii. 🔲	CD-ROM or CD-R (2 copies); or Paper		17. Other: Authorization to Treat a Reply as					
c. State	ements verifying identity of above cop	oies	Incorporating an Extension of Time Under CFR 1.136					
18. If a CONTINUIN specification following	NG APPLICATION, check appropriate ng the title, or in an Application Data S	box, and sup Sheet under 3	oply the requisite inform 77 CFR 1.76:	mation b	elow and in the fire	st sentence of the		
Continuatio	on Divisional	Continua	ation-in-part (CIP)	of prior a	application No.:12/5	43,910		
Prior application inform	nation: Examiner <u>Dac V.</u>	На	Art Unit: <u>2611</u>					
	19. CC	DRRESPON	DENCE ADDRESS	<u> </u>				
The address associated with Customer Number:						lence address below		
Name								
Address								
City		State			Zip Code			
Country		Telephone			Email			
Signature	/Joseph R. Klinicki/			Date	August 4, 2011	1		
Name (Print/Type)	Joseph R. Klinicki				Registration No. (Attorney/Agent)	68505		

This collection of information is required by 37 CFR 1.53(b). The information is required to obtain or retain a benefit by the public which is to file (and by the USPTO to process) an application. Confidentiality is governed by 35 U.S.C. 122 and 37 CFR 1.11 and 1.14. This collection is estimated to take 12 minutes to complete, including gathering, preparing, and submitting the completed application form to the USPTO. Time will vary depending upon the individual case. Any commeta-methy wire less equire to complete this form and/or suggestions for reducing this burden, should be sent to the Chief Information Officer, U.S. Patent and Trademark Office, U.S. Department of Commerce, P.O. Box 1450, Alexandria, VA 22313-1450. DO NOT SEND FEES OR COMPLETED FORM DO PRESS. SEND TO: Commissioner for Patents, P.O. Box 1450, Alexandria, VA 22313-1450.

If you need assistance in completing the form, call 1-800-PTO-9199 and select option 1PR2020-00036 Page 00196

Apple Inc. V. Rembrandt Wireless Technologies, LP, IPR2020-00033

# **Privacy Act Statement**

The **Privacy Act of 1974 (P.L. 93-579)** requires that you be given certain information in connection with your submission of the attached form related to a patent application or patent. Accordingly, pursuant to the requirements of the Act, please be advised that: (1) the general authority for the collection of this information is 35 U.S.C. 2(b)(2); (2) furnishing of the information solicited is voluntary; and (3) the principal purpose for which the information is used by the U.S. Patent and Trademark Office is to process and/or examine your submission related to a patent application or patent. If you do not furnish the requested information, the U.S. Patent and Trademark Office may not be able to process and/or examine your submission, which may result in termination of proceedings or abandonment of the application or expiration of the patent.

The information provided by you in this form will be subject to the following routine uses:

- The information on this form will be treated confidentially to the extent allowed under the Freedom of Information Act (5 U.S.C. 552) and the Privacy Act (5 U.S.C 552a). Records from this system of records may be disclosed to the Department of Justice to determine whether disclosure of these records is required by the Freedom of Information Act.
- 2. A record from this system of records may be disclosed, as a routine use, in the course of presenting evidence to a court, magistrate, or administrative tribunal, including disclosures to opposing counsel in the course of settlement negotiations.
- A record in this system of records may be disclosed, as a routine use, to a Member of Congress submitting a request involving an individual, to whom the record pertains, when the individual has requested assistance from the Member with respect to the subject matter of the record.
- 4. A record in this system of records may be disclosed, as a routine use, to a contractor of the Agency having need for the information in order to perform a contract. Recipients of information shall be required to comply with the requirements of the Privacy Act of 1974, as amended, pursuant to 5 U.S.C. 552a(m).
- 5. A record related to an International Application filed under the Patent Cooperation Treaty in this system of records may be disclosed, as a routine use, to the International Bureau of the World Intellectual Property Organization, pursuant to the Patent Cooperation Treaty.
- 6. A record in this system of records may be disclosed, as a routine use, to another federal agency for purposes of National Security review (35 U.S.C. 181) and for review pursuant to the Atomic Energy Act (42 U.S.C. 218(c)).
- 7. A record from this system of records may be disclosed, as a routine use, to the Administrator, General Services, or his/her designee, during an inspection of records conducted by GSA as part of that agency's responsibility to recommend improvements in records management practices and programs, under authority of 44 U.S.C. 2904 and 2906. Such disclosure shall be made in accordance with the GSA regulations governing inspection of records for this purpose, and any other relevant (i.e., GSA or Commerce) directive. Such disclosure shall not be used to make determinations about individuals.
- 8. A record from this system of records may be disclosed, as a routine use, to the public after either publication of the application pursuant to 35 U.S.C. 122(b) or issuance of a patent pursuant to 35 U.S.C. 151. Further, a record may be disclosed, subject to the limitations of 37 CFR 1.14, as a routine use, to the public if the record was filed in an application which became abandoned or in which the proceedings were terminated and which application is referenced by either a published application, an application open to public inspection or an issued patent.
- A record from this system of records may be disclosed, as a routine use, to a Federal, State, or local law enforcement agency, if the USPTO becomes aware of a violation or potential violation of law or regulation.

Under the Paperwork Reduction Act of 1995, no persons are required to respond to a collection of information unless it contains a valid OMB control number.

Application Data Sheet 37 CFR 1.76			76	Attorney Docket Number F			REMB_0109_USCON2								
			.70	Application Number											
Title of	Title of Invention System and Method of Communication Using at Least Two Modulation Methods														
	The application data sheet is part of the provisional or nonprovisional application for which it is being submitted. The following form contains the bibliographic data arranged in a format specified by the United States Patent and Trademark Office as outlined in 37 CFR 1.76.														
This doc	ument may be o	completed election	ronically an	d subr	mitted to th									stem (EF	S) or the
documer	document may be printed and included in a paper filed application.														
Secre	Secrecy Order 37 CFR 5.2														
	Portions or all of the application associated with this Application Data Sheet may fall under a Secrecy Order pursuant to 37 CFR 5.2 (Paper filers only. Applications that fall under Secrecy Order may not be filed electronically.)														
Applic	cant Infor	mation:						•	-					<u> </u>	
Applic	ant 1											Re	move	1	
	ant Authority	√   ● Inventor	CLega	ıl Rep	resentativ	e unde	er 35	U.S.C. 11	7	Pa	rty of In	terest	unde	er 35 U.S	S.C. 118
Prefix				Mi	iddle Na	me			Fami	ily Na	ame				Suffix
	Gordon								Brem	er					
Resid	ence Informa	ation (Select	One)	) US	Residenc	у (	) N	on US Res	sidency	· C	) Activ	e US N	/lilitar	y Servic	ж
City	Clearwater		S	tate/	Province	e F	L	Countr	y of R	eside	ence i	US			
Citizen	ship under 3	37 CFR 1.41(	( <b>b)</b> i ∪	S											
Mailing	g Address of	Applicant:													
Addres	ss 1	1930 Cl	ove Lane												
Addres	ss 2														
City	Clearwat	er					Sta	te/Provin	ice	FI	=				
Postal	Code	33764				Cou	ntryi	US		·					
	entors Must ted within this					nform	ation	blocks	may b	е			Add		
Corre	sponden	ce Inforn	nation	:											
	either Custor ther informa		-		the Corr	espor	nden	ce Inform	nation	sect	ion be	low.			
Aı	n Address is	being provi	ded for t	he co	orrespor	ndenc	e Info	ormation	of thi	s app	olicatio	n.			
Custor	mer Number	1502	7												
Email A	Address										Add E	mail		Remove	e Email
Applic	Application Information:														
Title of	f the Invention	n Syst	em and Me	ethod	of Comm	unicati	on Us	ing at Leas	st Two	Modu	lation M	1ethod	s		
Attorn	Title of the Invention System and Method of Communication Using at Least Two Modulation Methods  Attorney Docket Number REMB_0109_USCON2 Small Entity Status Claimed														
	ation Type		orovisional												
	t Matter	Utilit													
	sted Class (i		-				S	ub Class	s (if ar	17)					
	Benpeandt		(if anv)												
	Cv 2012			,	8			linneeto	d Fia:	ire fo	r Doin	1000		22m Dil.	TO 00100
TOTAL N	Tumber of Dr Apple Inc. V	. Rembrar	idt'Wire	less.	Techno	ologie	esļ L	P, PFR2	020-0	0003	3	TATA.	שטי	JU TA	ge 00198

U.S. Patent and Trademark Office; U.S. DEPARTMENT OF COMMERCE

Under the Paperwork Reduction Act of 1995, no persons are required to respond to a collection of information unless it contains a valid OMB control number.

Application Da	ita Sheet 37 CFR 1.76	Attorney Docket Number	REMB_0109_USCON2					
Application Da	ita Sileet 37 CFK 1.70	Application Number						
Title of Invention	System and Method of Comm	unication Using at Least Two M	odulation Methods					
Publication	Publication Information:							
Request Early	Request Early Publication (Fee required at time of Request 37 CFR 1.219)							
Request Not to Publish. I hereby request that the attached application not be published under 35 U.S.  C. 122(b) and certify that the invention disclosed in the attached application has not and will not be the subject of an application filed in another country, or under a multilateral international agreement, that requires publication at eighteen months after filing.								

# Representative Information:

Representative information should be provided for all practitioners having a power of attorney in the application. Providing this information in the Application Data Sheet does not constitute a power of attorney in the application (see 37 CFR 1.32). Enter either Customer Number or complete the Representative Name section below. If both sections are completed the Customer Number will be used for the Representative Information during processing.								
Please Select One:   Customer Number US Patent Practitioner Limited Recognition (37 CFR 11.9)								
Customer Number	15027							

# **Domestic Benefit/National Stage Information:**

This section allows for the applicant to either claim benefit under 35 U.S.C. 119(e), 120, 121, or 365(c) or indicate National Stage entry from a PCT application. Providing this information in the application data sheet constitutes the specific reference required by 35 U.S.C. 119(e) or 120, and 37 CFR 1.78(a)(2) or CFR 1.78(a)(4), and need not otherwise be made part of the specification.

55 5:5:5: 1:0(0)	, and	J. J	(=, =: =: :: (a)( 1)	,	of other interest into open made part of the interest into open made part of the open made into open made open made open made of the interest into open made						
Prior Application Status		Pending		Remove							
Application Number		Cont	inuity Type	Prior Application Num	ber Filing Da	Filing Date (YYYY-MM-DD)					
		Continuation of	of	12543910	2009-08-19	2009-08-19					
Prior Applicati	on Status	Patented			Re	move					
Application Continuity Type		tinuity Type	Prior Application Number	Filing Date (YYYY-MM-DD)		Issue Date (YYYY-MM-DD)					
12543910	Continua	tion of	11774803	2007-07-09	7675965	2010-03-09					
Prior Applicati	on Status	Patented		Remove		move					
Application Number	Continuity Type		Prior Application Number	Filing Date (YYYY-MM-DD)	Patent Number	Issue Date (YYYY-MM-DD)					
11774803	Continua	tion of	10412878	2003-04-14 7248626		2007-07-24					
Prior Applicati	on Status	Patented			Re	move					
Application Number	I CONTINUITY I VIDE		Prior Application Number	Filing Date (YYYY-MM-DD)	Patent Number	Issue Date (YYYY-MM-DD)					
10412878 Continuation in part of		09205205	1998-12-04	6614838	2003-09-02						
Prior Application Status Expired				Remove							
Application Numberiteless Continuity Type			inuity Type	Prior Application Num	ber Filing Da	ate (YYYY-MM-DD)					
09205205x. 2012 non provisional of			al of	60067562	1997-12-05						
10036 Page 001						-UUU.30 PAYE UUT <b>9</b> 9					

Under the Paperwork Reduction Act of 1995, no persons are required to respond to a collection of information unless it contains a valid OMB control number.

Application Da	uta Shaat 37 CED 1 76	Attorney Docket Number	REMB_0109_USCON2				
Application Data Sheet 37 CFR 1.76		Application Number					
Title of Invention	System and Method of Comm	unication Using at Least Two M	odulation Methods				
Additional Domestic Benefit/National Stage Data may be generated within this form by selecting the <b>Add</b> button.							
Foreign Priority Information:							

This section allows for the applicant to claim benefit of foreign priority and to identify any prior foreign application for which priority is not claimed. Providing this information in the application data sheet constitutes the claim for priority as required by 35 U.S.C. 119(b) and 37 CFR 1.55(a).						
		Re	emove			
Application Number	Country i	Parent Filing Date (YYYY-MM-DD)	Priority Claimed			
			Yes     No			
Additional Foreign Priority Data may be generated within this form by selecting the  Add button.						

# **Assignee Information:**

	n the application data sheet doe gnment recorded in the Office.	s not substitute for compliance wi	th any requirement of part 3 of Title 37				
Assignee 1			Remove				
If the Assignee is an Org	ganization check here.	X					
Organization Name							
Mailing Address Inforn	nation:						
Address 1	401 City Avenue	401 City Avenue					
Address 2							
City	Bala Cynwyd	State/Province	PA				
Country   US	·	Postal Code	19004				
Phone Number		Fax Number					
Email Address		·					
Additional Assignee Data may be generated within this form by selecting the Add button.							

# Signature:

A signature of the applicant or representative is required in accordance with 37 CFR 1.33 and 10.18. Please see 37 CFR 1.4(d) for the form of the signature.									
Signature	/Joseph R. Klinicki/		Date (YYYY-MM-DD)	2011-08-04					
First Name	Joseph	Last Name	Klinicki	Registration Number	68505				

Rembrandt Wireless

Ex. 2012

PTO/SB/14 (11-08) Approved for use through 09/30/2010. OMB 0651-0032

U.S. Patent and Trademark Office: U.S. DEPARTMENT OF COMMERCE

Under the Paperwork Reduction Act of 1995, no persons are required to respond to a collection of information unless it contains a valid OMB control number.

Application Data Sheet 37 CFR 1.76		Attorney Docket Number	REMB_0109_USCON2	
Application Da	ita Sheet 37 Ch K 1.70	Application Number		
Title of Invention	System and Method of Communication Using at Least Two Modulation Methods			

This collection of information is required by 37 CFR 1.76. The information is required to obtain or retain a benefit by the public which is to file (and by the USPTO to process) an application. Confidentiality is governed by 35 U.S.C. 122 and 37 CFR 1.14. This collection is estimated to take 23 minutes to complete, including gathering, preparing, and submitting the completed application data sheet form to the USPTO. Time will vary depending upon the individual case. Any comments on the amount of time you require to complete this form and/or suggestions for reducing this burden, should be sent to the Chief Information Officer, U.S. Patent and Trademark Office, U.S. Department of Commerce, P.O. Box 1450, Alexandria, VA 22313-1450. DO NOT SEND FEES OR COMPLETED FORMS TO THIS ADDRESS. **SEND TO: Commissioner for Patents, P.O. Box 1450, Alexandria, VA 22313-1450.** 

# Privacy Act Statement

The Privacy Act of 1974 (P.L. 93-579) requires that you be given certain information in connection with your submission of the attached form related to a patent application or patent. Accordingly, pursuant to the requirements of the Act, please be advised that: (1) the general authority for the collection of this information is 35 U.S.C. 2(b)(2); (2) furnishing of the information solicited is voluntary; and (3) the principal purpose for which the information is used by the U.S. Patent and Trademark Office is to process and/or examine your submission related to a patent application or patent. If you do not furnish the requested information, the U.S. Patent and Trademark Office may not be able to process and/or examine your submission, which may result in termination of proceedings or abandonment of the application or expiration of the patent.

The information provided by you in this form will be subject to the following routine uses:

- 1 The information on this form will be treated confidentially to the extent allowed under the Freedom of Information Act (5 U.S.C. 552) and the Privacy Act (5 U.S.C. 552a). Records from this system of records may be disclosed to the Department of Justice to determine whether the Freedom of Information Act requires disclosure of these records.
- A record from this system of records may be disclosed, as a routine use, in the course of presenting evidence to a court, magistrate, or administrative tribunal, including disclosures to opposing counsel in the course of settlement negotiations.
- A record in this system of records may be disclosed, as a routine use, to a Member of Congress submitting a request involving an individual, to whom the record pertains, when the individual has requested assistance from the Member with respect to the subject matter of
- A record in this system of records may be disclosed, as a routine use, to a contractor of the Agency having need for the information in order to perform a contract. Recipients of information shall be required to comply with the requirements of the Privacy Act of 1974, as amended, pursuant to 5 U.S.C. 552a(m).
- 5. A record related to an International Application filed under the Patent Cooperation Treaty in this system of records may be disclosed, as a routine use, to the International Bureau of the World Intellectual Property Organization, pursuant to the Patent Cooperation Treaty.
- A record in this system of records may be disclosed, as a routine use, to another federal agency for purposes of National Security review (35 U.S.C. 181) and for review pursuant to the Atomic Energy Act (42 U.S.C. 218(c)).
- 7. A record from this system of records may be disclosed, as a routine use, to the Administrator, General Services, or his/her designee, during an inspection of records conducted by GSA as part of that agency's responsibility to recommend improvements in records management practices and programs, under authority of 44 U.S.C. 2904 and 2906. Such disclosure shall be made in accordance with the GSA regulations governing inspection of records for this purpose, and any other relevant (i.e., GSA or Commerce) directive. Such disclosure shall not be used to make determinations about individuals.
- A record from this system of records may be disclosed, as a routine use, to the public after either publication of the application pursuant to 35 U.S.C. 122(b) or issuance of a patent pursuant to 35 U.S.C. 151. Further, a record may be disclosed, subject to the limitations of 37 CFR 1.14, as a routine use, to the public if the record was filed in an application which became abandoned or in which the proceedings were terminated and which application is referenced by either a published application, an application open to public inspections or an issued
- A record from this system of records may be disclosed, as a routine use, to a Federal, State, or local law enforcement agency, if the USPTO becomes aware of a violation or potential violation of law or regulation.

Rembrandt Wireless

Ex. 2012

Apple Inc. v. Rembrandt Wireless Technologies, LP, IPR2020-00033 IPR2020-00036 Page 00202

**DOCKET NO.:** REMB_0109_USCON2 PATENT

IN THE UNITED STATES PATENT AND TRADEMARK OFFICE

In re Application of: Gordon Bremer

For: System and Method of Communication Using at Least Two Modulation Methods

Commissioner for Patents P.O. Box 1450 Alexandria, VA 22313-1450

Sir:

AUTHORIZATION TO TREAT A REPLY AS INCORPORATING AN EXTENSION OF TIME UNDER C.F.R. § 1.136(a)(3)

The Commissioner is hereby requested to grant an extension of time for the appropriate length of time, should one be necessary, in connection with this filing or any further filing submitted to the U.S. Patent and Trademark Office in the above-identified application during the pendency of this application. The Commissioner is further authorized to charge any fees related to any such extension of time to Deposit Account No. 50-5519.

Date: August 4, 2011 /Joseph R. Klinicki / Joseph R. Klinicki

Registration No.: 68,505

# SYSTEM AND METHOD OF COMMUNICATION USING AT LEAST TWO **MODULATION METHODS**

## CROSS REFERENCE TO RELATED APPLICATION

[0001] This application is a continuation of U.S. Application No. 12/543,910 filed on August 19, 2009, which is a continuation of U.S. Application No. 11/774,803, filed on July 9, 2007, which is a continuation of U.S. Application No. 10/412,878, filed April 14, 2003, which is a continuation-in-part of U.S. Application No. 09/205,205, filed December 4, 1998, and which claims priority to and the benefit of the filing date of U. S. Provisional Application No. 60/067,562, filed December 5, 1997, each of which is incorporated by reference herein.

### **TECHNICAL FIELD**

[0002] The present invention relates generally to the fields of data communications and modulator/demodulators (modems), and, more particularly, to a data communications system in which a plurality of modulation methods are used to facilitate communication among a plurality of modem types.

# **BACKGROUND**

[0003] In existing data communications systems, a transmitter and receiver modern pair can successfully communicate only when the modems are compatible at the physical layer. That is, the modems must use compatible modulation methods. This requirement is generally true regardless of the network topology. For example, point- to-point, dial-up modems operate in

Rembrandt Wireless

Ex. 2012

- 1 -

Apple Inc. v. Rembrandt Wireless Technologies, LP, IPR2020-00033 IPR2020-00036 Page 00204

either the industry standard V.34 mode or the industry standard V.22 mode. Similarly, in a multipoint architecture, all modems operate, for example, in the industry standard V.27bis mode. While the modems may be capable of using several different modulation methods, a single common modulation is negotiated at the beginning of a data session to be used throughout the duration of the session. Should it become necessary to change modulation methods, the existing data session is torn down, and a new session is negotiated using the new modulation method. Clearly, tearing down an existing data session causes a significant disruption in communication between the two modems.

[0004] As discussed in the foregoing, communication between modems is generally unsuccessful unless a common modulation method is used. In a point-to-point network architecture, if a modem attempts to establish a communication session with an incompatible modem, one or both of the modems will make several attempts to establish the communication link until giving up after a timeout period has expired or the maximum number of retry attempts has been reached. Essentially, communication on the link is impossible without replacing one of the modems such that the resulting modem pair uses a common modulation method.

[0005] In a multipoint architecture, a single central, or "master," modem communicates with two or more tributary or "trib" modems using a single modulation method. If one or more of the trib modems are not compatible with the modulation method used by the master, those tribs will be unable to receive communications from the master. Moreover, repeated attempts by the master to communicate with the incompatible trib(s) will disturb communications with compatible trib(s) due to time wasted in making the futile communication attempts.

[0006] Thus, communication systems comprised of both high performance and low or moderate performance applications can be very cost inefficient to construct. For example, some applications (e.g., internet access) require high performance modulation, such as quadrature amplitude modulation (QAM), carrier amplitude and phase (CAP) modulation, or discrete multitone (DMT) modulation, while other applications (e.g., power monitoring and control) require only modest data rates and therefore a low performance modulation method. All users in the system will generally have to be equipped with a high performance modem to ensure modulation compatibility. These state of the art modems are then run at their lowest data rates for those applications that require relatively low data throughput performance. The replacement of inexpensive modems with much more expensive state of the art devices due to modulation compatibility imposes a substantial cost that is unnecessary in terms of the service and performance to be delivered to the end user.

Rembrandt Wireless

Ex. 2012

[0007] Accordingly, what is sought, and what is not believed to be provided by the prior art, is a system and method of communication in which multiple modulation methods are used to facilitate communication among a plurality of modems in a network, which have heretofore been incompatible.

### **SUMMARY**

The present invention disclosed herein includes communication systems, 180001 devices, and methods. For example, a device may be capable of communicating according to a master/slave relationship in which a communication from a slave to a master occurs in response to a communication from the master to the slave. The device may include a transceiver in the role of the master for sending transmissions modulated using at least two types of modulation methods, for example a first modulation method and a second modulation method. The first modulation method may be of a different type than the second modulation method. The transmissions may be groups of transmission sequences. A group may be structured with a first portion and a payload portion. First information in the first portion may indicate which of the first modulation method or the second modulation method is used for modulating second information in the payload portion. The transmissions may be addressed for an intended destination of the payload portion. First information in a transmission that includes an address for an intended destination may include a first sequence in the first portion that is modulated according to the first modulation method and that indicates an impending change from the first modulation method to the second modulation method. Second information in a transmission that includes an address for an intended destination may include a second sequence in the payload portion that is modulated according to the second modulation method. The second sequence may be transmitted after the first sequence.

- [0009] The present invention has many advantages, a few of which are delineated hereafter as merely examples.
- [0010] One advantage of the present invention is that it provides to the use of a plurality of modern modulation methods on the same communication medium.
- [0011] Another advantage of the present invention is that a master transceiver can communicate seamlessly with tributary transceivers or modems using incompatible modulation methods.
- [0012] Other features and advantages of the present invention will become apparent to one with skill in the art upon examination of the following drawings and detailed description. It

is intended that all such additional features and advantages be included herein within the scope of the present invention.

#### BRIEF DESCRIPTION OF THE DRAWINGS

- [0013] The present invention can be better understood with reference to the following drawings. The components and representations in the drawings are not necessarily to scale, emphasis instead being placed upon clearly illustrating the principles of the present invention. Moreover, in the drawings, like reference numerals designate corresponding parts throughout the several views.
- [0014] FIG. 1 is a block diagram of a prior art multipoint communication system including a master transceiver and a plurality of tributary transceivers;
- [0015] FIG. 2 is a ladder diagram illustrating the operation of the multipoint communication system of FIG. 1;
- [0016] FIG. 3 is a block diagram of a master transceiver and tributary transceiver for use in the multipoint communication system of FIG. 1 in accordance with the principles of the present invention;
- [0017] FIG. 4 is a block diagram of a multipoint communication system including the master transceiver and a plurality of tributary transceivers of the type illustrated in FIG. 3;
- [0018] FIG. 5 is a ladder diagram illustrating the operation of the multipoint communication system of FIG. 4;
- [0019] FIG. 6 is a state diagram for a tributary transceiver of FIGS. 3-5 using a secondary modulation method in accordance with the principles of the present invention;
- [0020] FIG. 7 is a state diagram for a tributary transceiver of FIGS. 3-5 using a primary modulation method in accordance with the principles of the present invention; and
- [0021] FIG. 8 is a signal diagram for an exemplary transmission according to an embodiment.

# DETAILED DESCRIPTION OF ILLUSTRATIVE EMBODIMENTS

[0022] While the invention is susceptible to various modifications and alternative forms, a specific embodiment thereof is shown by way of example in the drawings and will herein be described in detail. It should be understood, however, that there is no intent to limit the invention to the particular form disclosed, but on the contrary, the invention is to cover all

modifications, equivalents, and alternatives falling within the spirit and scope of the invention as defined by the claims.

[0023] With reference to FIG. 1, a prior art multipoint communication system 22 is shown to comprise a master modem or transceiver 24, which communicates with a plurality of tributary modems (tribs) or transceivers 26-26 over communication medium 28. Note that all tribs 26-26 are identical in that they share a common modulation method with the master transceiver 24. Thus, before any communication can begin in multipoint system 22, the master transceiver and the tribs 26-26 must agree on a common modulation method. If a common modulation method is found, the master transceiver 24 and a single trib 26 will then exchange sequences of signals that are particular subsets of all signals that can be communicated via the agreed upon common modulation method. These sequences are commonly referred to as training signals and can be used for the following purposes: 1) to confirm that the common modulation method is available, 2) to establish received signal level compensation, 3) to establish time recovery and/or carrier recovery, 4) to permit channel equalization and/or echo cancellation, 5) to exchange parameters for optimizing performance and/or to select optional features, and 6) to confirm agreement with regard to the foregoing purposes prior to entering into data communication mode between the users. In a multipoint system, the address of the trib with which the master is establishing communication is also transmitted during the training interval. At the end of a data session a communicating pair of modems will typically exchange a sequence of signals known as trailing signals for the purpose of reliably stopping the session and confirming that the session has been stopped. In a multipoint system, failure to detect the end of a session will delay or disrupt a subsequent session.

[0024] Referring now to FIG. 2, an exemplary multipoint communication session is illustrated through use of a ladder diagram. This system uses polled multipoint communication protocol. That is, a master controls the initiation of its own transmission to the tribs and permits transmission from a trib only when that trib has been selected. At the beginning of the session, the master transceiver 24 establishes a common modulation as indicated by sequence 32 that is used by both the master 24 and the tribs 26a, 26b for communication. Once the modulation scheme is established among the modems in the multipoint system, The master transceiver 24 transmits a training sequence 34 that includes the address of the trib that the master seeks to communicate with. In this case, the training sequence 34 includes the address of trib 26a. As a result, trib 26b ignores training sequence 34. After completion of the training sequence 34, master transceiver 24 transmits data 36 to trib 26a followed by trailing sequence 38, which signifies the end of the communication session. Similarly, with reference to FIG. 8, the sequence

Rembrandt Wireless

170 illustrates a Type A modulation training signal, followed by a Type A modulation data signal. Note that trib 26b ignores data 36 and trailing sequence 38 as it was not requested for communication during training sequence 34.

[0025] At the end of trailing sequence 38, trib 26a transmits training sequence 42 to initiate a communication session with master transceiver 24. Because master transceiver 24 selected trib 26a for communication as part of training sequence 34, trib 26a is the only modem that will return a transmission. Thus, trib 26a transmits data 44 destined for master transceiver 24 followed by trailing sequence 46 to terminate the communication session.

[0026] The foregoing procedure is repeated except master transceiver identifies trib 26b in training sequence 48. In this case, trib 26a ignores the training sequence 48 and the subsequent transmission of data 52 and trailing sequence 54 because it does not recognize its address in training sequence 48. Master transceiver 24 transmits data 52 to trib 26b followed by trailing sequence 54 to terminate the communication session. Similarly, with reference to FIG. 8, sequence 172 illustrates a Type A modulation signal, with notification of a changes to Types B, followed by a Types B modulation data signal. To send information back to master transceiver 24, trib 26b transmits training sequence 56 to establish a communication session. Master transceiver 24 is conditioned to expect data only from trib 26b because trib 26b was selected as part of training sequence 48. Trib 26b transmits data 58 to master transceiver 24 terminated by trailing sequence 62.

[0027] The foregoing discussion is based on a two-wire, half-duplex multipoint system. Nevertheless, it should be understood that the concept is equally applicable to four-wire systems.

[0028] Consider the circumstance in which master transceiver 24 and trib 26b share a common modulation type A while trib 26a uses a second modulation type B. When master transceiver attempts to establish A as a common modulation during sequence 32, trib 26a will not be able to understand that communication. Moreover, trib 26a will not recognize its own address during training interval 34 and will therefore ignore data 36 and trailing sequence 38. Master transceiver 24 may time out waiting for a response from trib 26a because trib 26a will never transmit training sequence 42, data 44, and trailing sequence 46 due to the failure of trib 26a to recognize the communication request (training sequence 34) from master transceiver 24. Thus, if the tribs in a multipoint communication system use a plurality of modulation methods, the overall communication efficiency will be disrupted as specific tribs will be unable to decipher certain transmissions from the master transceiver and any unilateral transmission by a trib that has not been addressed by the master transceiver will violate the multipoint protocol.

[0029] As discussed hereinbefore, however, it is desirable to design a multipoint communication system comprising tribs that use a plurality of modulation methods. For example, one moderately priced trib may be used to communicate at a relatively high data rate for some applications, such as Internet access, while another, lower priced, trib is used to communicate at a lower data rate for other applications, such as power monitoring and control. The needs of these different applications cannot be efficiently met by a single modulation. While it is possible to use high performance tribs running state of the art modulation methods such as QAM, CAP, or DMT to implement both the high and low data rate applications, significant cost savings can be achieved if lower cost tribs using low performance modulation methods are used to implement the lower data rate applications.

[0030] A block diagram of a master transceiver 64 in communication with a trib 66 in accordance with the principles of the present invention is shown in FIG. 3. Master transceiver 64 comprises a central processing unit (CPU) 68 in communication with modulator 72, demodulator 74, and memory 76. Memory 76 holds software control program 78 and any data necessary for the operation of master transceiver 64. Control program 78 includes logic for implementing a plurality of modulation methods. For purposes of illustration, control program 78 can implement both a type A and a type B modulation through modulator 72 and demodulator 74.

[0031] Trib 66 comprises CPU 82 in communication with modulator 84, demodulator 86, and memory 88. Memory 88, likewise holds software control program 92 and any data necessary for the operation of trib 66. Control programs 78 and 92, are executed by CPUs 68 and 82 and provide the control logic for the processes to be discussed herein. Control program 92 includes logic for implementing a particular modulation method, which, for purposes of illustration, is called type X. Inasmuch as master transceiver 64 is capable of running either a type A or a type B modulation method, type X refers to one of those two modulation methods. The master transceiver 64 communicates with trib 66 over communication medium 94.

[0032] Referring now to FIG. 4, a multipoint communication system 100 is shown comprising a master transceiver 64 along with a plurality of tribs 66-66. In this example, two tribs 66a-66a run a type A modulation method while one trib 66b runs a type B modulation method. The present invention permits a secondary or embedded modulation method (e.g., type B) to replace the standard modulation method (e.g., type A) after an initial training sequence. This allows the master transceiver 64 to communicate seamlessly with tribs of varying types.

[0033] The operation of multipoint communication system 100 will be described hereafter with reference to the ladder diagram of FIG. 5 and the state diagrams of FIGS. 6 and 7.

A communication session between the master transceiver 64 and a type B trib 66b will be

discussed first. A state diagram for a type B trib 66b is shown in FIG. 6. Type B trib 66b is initialized in state 102 in which type A modulation transmissions are ignored. In the present example, the primary modulation method is type A, thus, as shown in FIG. 5, master transceiver 64 establishes type A as the primary modulation in sequence 104. Note that because trib 66b responds only to type B modulation transmissions, only the type A tribs 66a-66a are receptive to transmission sequence 104.

[0034] To switch from type A modulation to type B modulation, master transceiver 64 transmits a training sequence 106 to type A tribs 66a in which these tribs are notified of an impending change to type B modulation. The switch to type B modulation could be limited according to a specific time interval or for the communication of a particular quantity of data. After notifying the type A tribs 66a of the change to type B modulation, master transceiver 64, using type B modulation, transmits data along with an address in sequence 108, which is destined for a particular type B trib 66b. The type B trib 66b targeted by the master transceiver 64 will transition to state 112 as shown in FIG. 6 upon detecting its own address where it processes the data transmitted in sequence 108.

[0035] After completing transmission sequence 108, master transceiver 64 transmits a trailing sequence 114 using type A modulation thus notifying all type A tribs 66a that type B modulation transmission is complete. If master transceiver 64 has not transmitted a poll request to the type B trib 66b in sequence 108, then the type B trib 66b that was in communication with the master transceiver 64 will return to state 102 after timing out based on the particular time interval defined for the type B modulation transmission or transfer of the particular quantity of data. Note that the trailing sequence 114 is ineffective in establishing the termination of a communication session between master transceiver 64 and a type B trib 66b because the trailing sequence is transmitted using type A modulation.

[0036] If, however, master transceiver 64 transmitted a poll request in sequence 108, then the type B trib 66b transitions to state 116 where it will transmit data, using type B modulation, to master transceiver 64 in sequence 118. After completion of this transmission, the type B trib 66b returns to state 102 where type A transmissions are ignored.

[0037] With reference to FIG. 5 and FIG. 7, a communication session between the master transceiver 64 and a type A trib 66a will now be discussed. A state diagram for a type A trib 66a is shown in FIG. 7. A type A trib 66a is initialized in state 122 in which it awaits a type A modulation training sequence. If, however, master transceiver transmits a training sequence in which the type A tribs 66a-66a are notified of a change to type B modulation as indicated by sequence 106, then a transition is made to state 124 where all type B transmissions are ignored

Rembrandt Wireless

until a type A modulation trailing sequence (e.g., sequence 114) is detected. Upon detecting the type A trailing sequence, a type A trib 66a returns to state 122 where it awaits a training sequence.

[0038] To initiate a communication session with a type A trib 66a, master transceiver 64 transmits a training sequence 126 in which an address of a particular type A trib 66a is identified. The identified type A trib 66a recognizes its own address and transitions to state 128 to receive data from master transceiver 64 as part of sequence 132.

[0039] After completing transmission sequence 132, master transceiver 64 transmits a trailing sequence 134 using type A modulation signifying the end of the current communication session. If master transceiver 64 has not transmitted a poll request to the type A trib 66a in sequence 132, then the type A trib 66a that was in communication with the master transceiver 64 will return to state 122 after receiving trailing sequence 134.

[0040] If, however, master transceiver 64 transmitted a poll request in sequence 132, then the type A trib 66a transitions to state 136 after receiving trailing sequence 134 where it will transmit training sequence 138, followed by data sequence 142, and terminated by trailing sequence 144 all using type A modulation. After completion of these transmissions, the type A trib 66a returns to state 122 to await the next type A modulation training sequence by master transceiver 64.

[0041] The control programs 78 and 92 of the present invention can be implemented in hardware, software, firmware, or a combination thereof. In the preferred embodiment(s), the control programs 78 and 92 are implemented in software or firmware that is stored in a memory and that is executed by a suitable instruction execution system.

[0042] The control programs 78 and 92, which comprise an ordered listing of executable instructions for implementing logical functions, can be embodied in any computer-readable medium for use by or in connection with an instruction execution system, apparatus, or device, such as a computer-based system, processor-containing system, or other system that can fetch the instructions from the instruction execution system, apparatus, or device and execute the instructions. In the context of this document, a "computer-readable medium" can be any means that can contain, store, communicate, propagate, or transport the program for use by or in connection with the instruction execution system, apparatus, or device. The computer readable medium can be, for example but not limited to, an electronic, magnetic, optical, electromagnetic, infrared, or semiconductor system, apparatus, device, or propagation medium. More specific examples (a nonexhaustive list) of the computer-readable medium would include the following: an electrical connection (electronic) having one or more wires, a portable computer diskette

Rembrandt Wireless

(magnetic), a random access memory (RAM) (magnetic), a read-only memory (ROM) (magnetic), an erasable programmable read-only memory (EPROM or Flash memory) (magnetic), an optical fiber (optical), and a portable compact disc read-only memory (CDROM) (optical). Note that the computer-readable medium could even be paper or another suitable medium upon which the program is printed, as the program can be electronically captured, via for instance optical scanning of the paper or other medium, then compiled, interpreted or otherwise processed in a suitable manner if necessary, and then stored in a computer memory.

[0043] In concluding the detailed description, it should be noted that it will be obvious to those skilled in the art that many variations and modifications can be made to the preferred embodiment without substantially departing from the principles of the present invention. All such variations and modifications are intended to be included herein within the scope of the present invention, as set forth in the following claims. Further, in the claims hereafter, the corresponding structures, materials, acts, and equivalents of all means or step plus function elements are intended to include any structure, material, or acts for performing the functions with other claimed elements as specifically claimed.

### What is Claimed:

1. A communication system, comprising:

a transmitter capable of transmitting at least two modulation methods, wherein the at least two modulation methods comprise a first modulation method and a second modulation, wherein the second method is different than the first modulation method, and wherein the first transceiver is configured to transmit

a first sequence, in the first modulation method, that indicates an impending change from the first modulation method to the second modulation method, and a second sequence, in the second modulation method, wherein the second sequence is transmitted after the first data sequence.

- 2. The system of claim 1, wherein the transceiver is configured to transmit a third sequence after the second sequence, wherein the third sequence is transmitted in the first modulation method and indicates that communication has reverted to the first modulation method.
- 3. The system of claim 1, wherein first modulation method is a frequency shift keying modulation.
- 4. The system of claim 3, wherein the second modulation method is a shift keying modulation.
- 5. The system of claim 1, wherein the second modulation method is different than the first modulation method in performance.
- 6. The system of claim 5, wherein the first modulation method has a lower performance than the second modulation method.
- 7. The system of claim 1, wherein the second modulation method is different than the first modulation method in data rate.
- 8. The system of claim 7, wherein the first modulation method has a lower data rate than the second modulation method.

- 9. The system of claim 1, wherein the first transceiver is configured to transmit the second sequence according to a specific time interval.
- 10. The system of claim 1, wherein the first transceiver is configured to transmit the second sequence according to a particular quantity of data.
- 11. The system of claim 1, further comprising a processor and a memory, wherein the memory has stored therein instructions that when executed by the processor cause the transmitter to transmit the first sequence and the second sequence.
- 12. The system of claim 11, wherein the memory has stored therein program code for the first modulation method and the second modulation method.
- 13. The system of claim 11, wherein the memory comprises random access memory.
- 14. The system of claim 11, wherein the memory comprises read-only memory.
- 15. The device of claim 11, wherein the memory has stored therein program code for a multipoint communications protocol.
- 16. The system of claim 1, wherein the first sequence comprises an address.
- 17. The system of claim 1, wherein the first sequence and the second sequence are contained in a burst transmission.
- 18. The system of claim 17, wherein the burst transmission is a poll in accordance with a multipoint communications protocol.
- 19. A communications device, comprising:
  - a processor; and
- a memory having stored therein executable instructions for execution by the processor, wherein the executable instructions direct transmission of first data with a first modulation method followed by second data with a second modulation method, wherein the first modulation method is different than the second modulation method, and wherein the first data comprises an

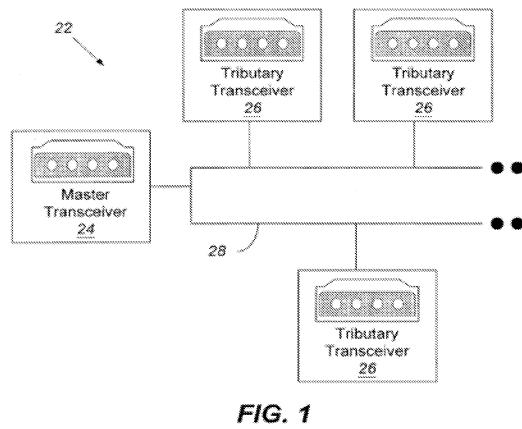
Rembrandt Wireless

indication of an impending change from the first modulation method to the second modulation method.

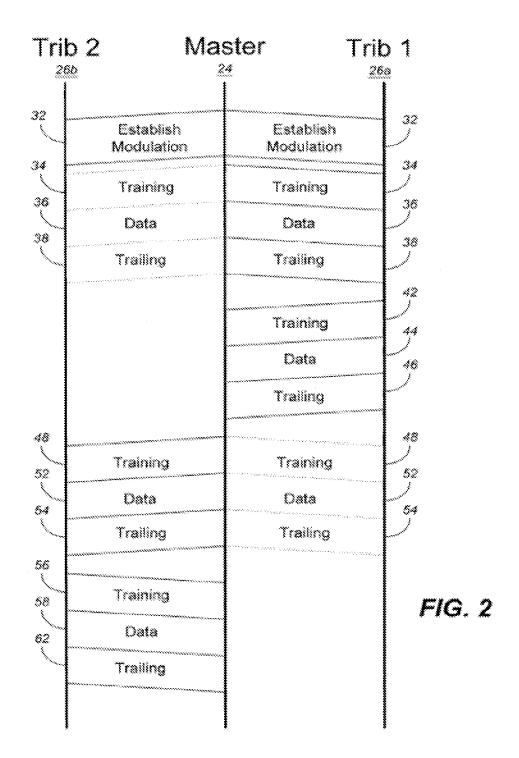
20. The device of claim 19, wherein the executable instructions direct transmission of third data with the first modulation method after the second data, wherein the third data indicates that communication has reverted to the first modulation method.

## **ABSTRACT**

A device may be capable of communicating using at least two type types of modulation methods. The device may include a transceiver capable of acting as a master according to a master/slave relationship in which communication from a slave to a master occurs in response to communication from the master to the slave. The master transceiver may send transmissions structured with a first portion and a payload portion. Information in the first portion may be modulated according to a first modulation method and indicate an impending change to a second modulation method, which is used for transmitting the payload portion. The discrete transmissions may be addressed for an intended destination of the payload portion.



**Prior Art** 






FIG. 3





FIG. 4



Ex. 2012

Apple Inc. v. Rembrandt Wireless Technologies, LP, IPR2020-00033 IPR2020-00036 Page 00222 Page 222

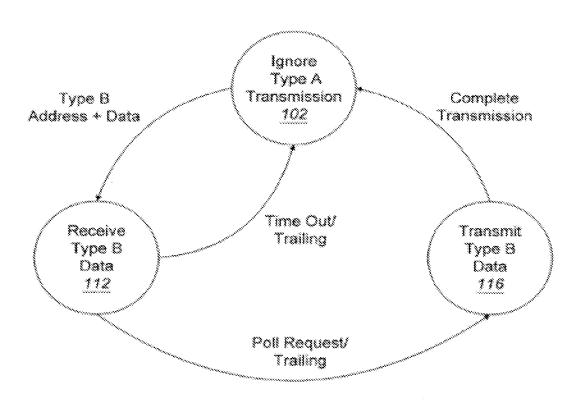


FIG. 6

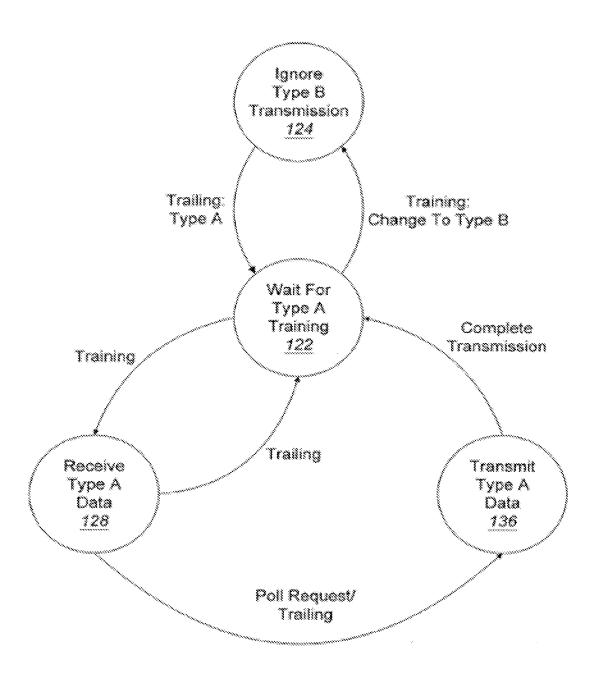


FIG. 7

Ex. 2012

Apple Inc. v. Rembrandt Wireless Technologies, LP, IPR2020-00033 IPR2020-00036 Page 00224 Page 224

Type A Modulation  Training Signal  (with notification of the B)  thange is Type B)	Type A Modelstricer Training Signal Training Signal (with notification of the B)  change in Type B)	Type A Medalanon Tranng Signal (with Type A Address)	Type A Modulation Type A Modulation Training Signal Training Signal Training Signal Training Signal	Trailing Signal
Type & Modulutien  Training Signal  (with notification of the B)  Change is Type B)	Type & Modulation Training Signal (with notification of the B)  Charge is Type B)	Samunammunimmunskaraeen	<u>170</u>	mannamandamandamannamannamannamannamann
	\$1888\$\$ \$3 79¢ \$3 172	Type A Modulation Training Signal (with nonlination of	Type B Wodshish Dan Signal 10 Type B Trio with Type B address	erroren errore
		coasse (s 1998 B)	<u>717</u>	mmmmanaminimmanamamamamamamamamamamamama

And Profession Name Land					
Application Number:					
Filing Date:					
Title of Invention:	System and Method Methods	l of Communicatio	n Using at Least T	wo Modulation	
First Named Inventor/Applicant Name:	Gordon Bremer				
Filer:	Michael Koptiw Jr./o	diana kang			
Attorney Docket Number: REMB_0109_USCON2					
Filed as Large Entity					
Utility under 35 USC 111(a) Filing Fees					
Description	Fee Code	Quantity	Amount	Sub-Total in USD(\$)	
Basic Filing:					
Utility application filing	1011	1	330	330	
Utility Search Fee	1111	1	540	540	
Utility Examination Fee	1311	1	220	220	
Pages:	1				
Claims:					
Miscellaneous-Filing:					
Petition: Rembrandt Wireless Patent∰pp@81\$-2and-Interference:					

Description	Fee Code	Quantity	Amount	Sub-Total in USD(\$)
Post-Allowance-and-Post-Issuance:				
Extension-of-Time:				
Miscellaneous:				
	Tot	al in USD	(\$)	1090

Electronic Acknowledgement Receipt					
EFS ID:	10671713				
Application Number:	13198568				
International Application Number:					
Confirmation Number:	8059				
Title of Invention:	System and Method of Communication Using at Least Two Modulation Methods				
First Named Inventor/Applicant Name:	Gordon Bremer				
Customer Number:	15027				
Filer:	Michael Koptiw Jr./diana kang				
Filer Authorized By:	Michael Koptiw Jr.				
Attorney Docket Number:	REMB_0109_USCON2				
Receipt Date:	04-AUG-2011				
Filing Date:					
Time Stamp:	18:36:20				
Application Type:	Utility under 35 USC 111(a)				

# **Payment information:**

Submitted with Payment	yes
Payment Type	Deposit Account
Payment was successfully received in RAM	\$1090
RAM confirmation Number	5430
Deposit Account	505519
Authorized User	

The Director of the LISPTO is bereby authorized to charge indicated fees and credit any overpayment as follows:

Charge any Additional Fees required under 37 C.F.R. Section 1.19 (Document supply fees)

Charge any Additional Fees required under 37 C.F.R. Section 1.20 (Post Issuance fees)

Charge any Additional Fees required under 37 C.F.R. Section 1.21 (Miscellaneous fees and charges)

# File Listing:

Document Number	Document Description	File Name	File Size(Bytes)/ Message Digest	Multi Part /.zip	Pages (if appl.)
1	Transmittal of New Application	REMB0109USCON2transmittalfi	275225	no	2
'	Transmittal of New Application	led 080411.pdf	008920cf43733dfe23111e3cbfbb1e9af159 b724	110	2
Warnings:			1	'	
Information:					
2	Application Data Sheet	REMB0109USCON2ADSfiled080	1031825	no	5
		411.pdf	8de01cf65cb667ea93bdc6e2f6e0c3c55f92 6581		
Warnings:					
Information:					
3	Authorization for Extension of Time all	REMB0109USCON02authexttim	71613	no	1
	replies	efiled 080411 final.pdf	fd64b709e18d8f8dc875190a2e917d50e17 12526		
Warnings:					
Information:					
4		REMB_0109_USCON2_APPLICA	114148	yes	14
·		TION.pdf	6b77635c9baeebd245a6574a03539fdce34 c1f41	,	
_	Multip	art Description/PDF files in .	zip description		
	Document Des	scription	Start	E	nd
	Specificat	ion	1	1	0
	Claims	Claims 11		13	
	Abstrac	t	14	1	4
Warnings:					
Information:					
5	Drawings-only black and white line	REMB_0109_USCONdrawings.	289281	no	8
	drawings	pdf	54ea8acb8813a393b0b4d77042f16eb85f6 35dc3		
Warnings:					
Information:					
			32846		
6	Fee Worksheet (SB06)	fee-info.pdf	c0ef9d7ed0cbfbaf50858f3254f74415e917a	no	2
Ramh	orandt Wireless		ceb	I	

Information:		
	Total Files Size (in bytes):	1814938

This Acknowledgement Receipt evidences receipt on the noted date by the USPTO of the indicated documents, characterized by the applicant, and including page counts, where applicable. It serves as evidence of receipt similar to a Post Card, as described in MPEP 503.

#### **New Applications Under 35 U.S.C. 111**

If a new application is being filed and the application includes the necessary components for a filing date (see 37 CFR 1.53(b)-(d) and MPEP 506), a Filing Receipt (37 CFR 1.54) will be issued in due course and the date shown on this Acknowledgement Receipt will establish the filing date of the application.

#### National Stage of an International Application under 35 U.S.C. 371

If a timely submission to enter the national stage of an international application is compliant with the conditions of 35 U.S.C. 371 and other applicable requirements a Form PCT/DO/EO/903 indicating acceptance of the application as a national stage submission under 35 U.S.C. 371 will be issued in addition to the Filing Receipt, in due course.

#### New International Application Filed with the USPTO as a Receiving Office

If a new international application is being filed and the international application includes the necessary components for an international filing date (see PCT Article 11 and MPEP 1810), a Notification of the International Application Number and of the International Filing Date (Form PCT/RO/105) will be issued in due course, subject to prescriptions concerning national security, and the date shown on this Acknowledgement Receipt will establish the international filing date of the application.



15027

**Suite 2200** 

Condo Roccia LLP 1650 Market Street

Philadelphia, PA 19103

# United States Patent and Trademark Office

INITED STATES DEPARTMENT OF COMMERCE United States Patent and Trademark Office Address: COMMISSIONER FOR PATENTS P.O. Sox 1450 Alexandria, Virginia 22313-1450 www.uspto.gov

ATTY. DOCKET NO./TITLE APPLICATION NUMBER FILING OR 371(C) DATE FIRST NAMED APPLICANT 13/198,568 REMB 0109 USCON2

08/04/2011 Gordon Bremer

**CONFIRMATION NO. 8059** 

Date Mailed: 08/17/2011

**FORMALITIES LETTER** 

#### NOTICE TO FILE MISSING PARTS OF NONPROVISIONAL APPLICATION

FILED UNDER 37 CFR 1.53(b)

Filing Date Granted

#### **Items Required To Avoid Abandonment:**

An application number and filing date have been accorded to this application. The item(s) indicated below, however, are missing. Applicant is given TWO MONTHS from the date of this Notice within which to file all required items below to avoid abandonment. Extensions of time may be obtained by filing a petition accompanied by the extension fee under the provisions of 37 CFR 1.136(a).

• The oath or declaration is missing.

A properly signed oath or declaration in compliance with 37 CFR 1.63, identifying the application by the above Application Number and Filing Date, is required.

Note: If a petition under 37 CFR 1.47 is being filed, an oath or declaration in compliance with 37 CFR 1.63 signed by all available joint inventors, or if no inventor is available by a party with sufficient proprietary interest, is required.

The applicant needs to satisfy supplemental fees problems indicated below.

The required item(s) identified below must be timely submitted to avoid abandonment:

 A surcharge (for late submission of filing fee, search fee, examination fee or oath or declaration) as set forth in 37 CFR 1.16(f) of \$130 for a non-small entity, must be submitted.

#### **SUMMARY OF FEES DUE:**

Total fee(s) required within TWO MONTHS from the date of this Notice is \$130 for a non-small entity \$130 Surcharge.

page 1 of 2

#### Replies should be mailed to:

Mail Stop Missing Parts Commissioner for Patents P.O. Box 1450 Alexandria VA 22313-1450

Registered users of EFS-Web may alternatively submit their reply to this notice via EFS-Web. <a href="https://sportal.uspto.gov/authenticate/AuthenticateUserLocalEPF.html">https://sportal.uspto.gov/authenticate/AuthenticateUserLocalEPF.html</a>

For more information about EFS-Web please call the USPTO Electronic Business Center at **1-866-217-9197** or visit our website at <a href="http://www.uspto.gov/ebc.">http://www.uspto.gov/ebc.</a>

If you are not using EFS-Web to submit your reply, you must include a copy of this notice.

/sareebuddin/	
Office of Data Management, Application Assista	ance Unit (571) 272-4000, or (571) 272-4200, or 1-888-786-0101

E(a), (b), or (c)) FEE (b(), (i), or (m)) TION FEE (c), (p), or (q)) AIMS (ii)) DENT CLAIMS	N	mn 1)	(Col	umn 2) :R EXTRA		ENTITY	OR	OTHER	THAN
E (a), (b), or (c)) FEE (b(k), (i), or (m)) TION FEE (b(o), (p), or (q)) AIMS (b(i)) DENT CLAIM	N	/ <b>A</b>	_	R EXTRA			011	SMALL	ENTITY
6(a), (b), or (c)) FEE 6(k), (i), or (m)) TION FEE 6(o), (p), or (q))  LAIMS 6(i)) DENT CLAIM	N			NUMBER FILED NUMBER EXTRA RATE(\$) FEE(\$)				RATE(\$)	FEE(\$)
FEE 5(k), (i), or (m)) TION FEE 5(o), (p), or (q)) _AIMS 5(i)) DENT CLAIM		/ <b>A</b>		I/A	N/A			N/A	330
TION FEE 5(0), (p), or (q)) _AIMS 5(i)) DENT CLAIM:	N		١	I/A	N/A		1	N/A	540
AIMS (i)) DENT CLAIM:		/A	١	I/A	N/A		1	N/A	220
DENT CLAIM	20	minus 2	0= *				OR	x 52 =	0.00
S(h))	S 2	minus 3	= *				1	x 220 =	0.00
ATION SIZE	sheets of p \$270 (\$135 50 sheets	oaper, the 5 for smal or fractior	nd drawings e application si. I entity) for ea thereof. See CFR 1.16(s).	ze fee due is ch additional					0.00
DEPENDEN	NT CLAIM PRE	SENT (37	CFR 1.16(j))						0.00
erence in colı	umn 1 is less th	an zero, e	nter "0" in colur	mn 2.	TOTAL		1	TOTAL	1090
Total *	AFTER AMENDMENT	Minus	PREVIOUSLY PAID FOR	EXTRA	RATE(\$)	FEE(\$)	OR	RATE(\$)	FEE(\$)
<u></u>		$\sqcup$	PAID FOR			FEE(\$)			ΓΕΕ(Φ)
CFR 1.16(i)) ependent *	*		***	=	X =		-	X =	
CFR 1.16(h))					X =		OR	X =	
	e (37 CFR 1.16(s))								
T PRESENTAT	TION OF MULTIPL	LE DEPEND	ENT CLAIM (37 C	CFR 1.16(j))			OR		
					TOTAL ADD'L FEE		OR	TOTAL ADD'L FEE	
<del></del>	(Column 1) CLAIMS		(Column 2) HIGHEST	(Column 3)		1	1		
	REMAINING AFTER AMENDMENT		NUMBER PREVIOUSLY PAID FOR	PRESENT EXTRA	RATE(\$)	ADDITIONAL FEE(\$)		RATE(\$)	ADDITIONA FEE(\$)
	*	Minus	**	=	х =		OR	x =	
Total *	*	Minus	***	=	x =		OR	x =	
	(37 CFR 1.16(s))						]		
CFR 1.16(i)) ependent * CFR 1.16(h))	TION OF MULTIPL	E DEPEND	ENT CLAIM (37 C	OFR 1.16(j))			OR		
ependent CFR 1.16(h))  cation Size Fee					TOTAL			TOTAL	
	.16(i)) dent 16(h)) n Size Fee	.16(i)) dent * 16(h)) 1 Size Fee (37 CFR 1.16(s))	dent 16(h) Minus 116(h) Misz Fee (37 CFR 1.16(s))	16(h)   Minus *** 16(h)   Minus *** 16(h)   Size Fee (37 CFR 1.16(s))	1.16(i)   Minus *** = 1.16(h)	16(ii)	X	16(ii)	1.16(i)



# UNITED STATES PATENT AND TRADEMARK OFFICE

UNITED STATES DEPARTMENT OF COMMERCE United States Patent and Trademark Office Address: COMMISSIONER FOR PATENTS P.O. Box 1450 Alexandria, Virginia 22313-1450 WWW.18910.gov

APPLICATION	FILING or	GRP ART				
NUMBER	371(c) DATE	UNIT	FIL FEE REC'D	ATTY.DOCKET.NO	TOT CLAIMS	IND CLAIMS
13/198,568	08/04/2011	2611	1090	REMB_0109_USCON2	20	2

**CONFIRMATION NO. 8059** 

FILING RECEIPT

*OC00000049356167*

15027 Condo Roccia LLP 1650 Market Street Suite 2200 Philadelphia, PA 19103

Date Mailed: 08/17/2011

Receipt is acknowledged of this non-provisional patent application. The application will be taken up for examination in due course. Applicant will be notified as to the results of the examination. Any correspondence concerning the application must include the following identification information: the U.S. APPLICATION NUMBER, FILING DATE, NAME OF APPLICANT, and TITLE OF INVENTION. Fees transmitted by check or draft are subject to collection. Please verify the accuracy of the data presented on this receipt. If an error is noted on this Filing Receipt, please submit a written request for a Filing Receipt Correction. Please provide a copy of this Filing Receipt with the changes noted thereon. If you received a "Notice to File Missing Parts" for this application, please submit any corrections to this Filing Receipt with your reply to the Notice. When the USPTO processes the reply to the Notice, the USPTO will generate another Filing Receipt incorporating the requested corrections

Applicant(s)

Gordon Bremer, Clearwater, FL;

**Assignment For Published Patent Application** 

SUMMIT TECHNOLOGY SYSTEMS, LP, Bala Cynwyd, PA

Power of Attorney: None

Domestic Priority data as claimed by applicant

This application is a CON of 12/543,910 08/19/2009 which is a CON of 11/774,803 07/09/2007 PAT 7,675,965 which is a CON of 10/412,878 04/14/2003 PAT 7,248,626 which is a CIP of 09/205,205 12/04/1998 PAT 6,614,838 which claims benefit of 60/067,562 12/05/1997

**Foreign Applications** (You may be eligible to benefit from the **Patent Prosecution Highway** program at the USPTO. Please see <a href="http://www.uspto.gov">http://www.uspto.gov</a> for more information.)

If Required, Foreign Filing License Granted: 08/16/2011

The country code and number of your priority application, to be used for filing abroad under the Paris Convention, is **US 13/198,568** 

Projected Publication Date: To Be Determined - pending completion of Missing Parts

Non-Publication Request: No

Early Publication Request: No

page 1 of 3

Rembrandt Wireless

Ex. 2012

Apple Inc. v. Rembrandt Wireless Technologies, LP, IPR2020-00033 IPR2020-00036 Page 00234

Page 234

**Title** 

System and Method of Communication Using at Least Two Modulation Methods

## **Preliminary Class**

375

#### PROTECTING YOUR INVENTION OUTSIDE THE UNITED STATES

Since the rights granted by a U.S. patent extend only throughout the territory of the United States and have no effect in a foreign country, an inventor who wishes patent protection in another country must apply for a patent in a specific country or in regional patent offices. Applicants may wish to consider the filing of an international application under the Patent Cooperation Treaty (PCT). An international (PCT) application generally has the same effect as a regular national patent application in each PCT-member country. The PCT process **simplifies** the filing of patent applications on the same invention in member countries, but **does not result** in a grant of "an international patent" and does not eliminate the need of applicants to file additional documents and fees in countries where patent protection is desired.

Almost every country has its own patent law, and a person desiring a patent in a particular country must make an application for patent in that country in accordance with its particular laws. Since the laws of many countries differ in various respects from the patent law of the United States, applicants are advised to seek guidance from specific foreign countries to ensure that patent rights are not lost prematurely.

Applicants also are advised that in the case of inventions made in the United States, the Director of the USPTO must issue a license before applicants can apply for a patent in a foreign country. The filing of a U.S. patent application serves as a request for a foreign filing license. The application's filing receipt contains further information and quidance as to the status of applicant's license for foreign filing.

Applicants may wish to consult the USPTO booklet, "General Information Concerning Patents" (specifically, the section entitled "Treaties and Foreign Patents") for more information on timeframes and deadlines for filing foreign patent applications. The guide is available either by contacting the USPTO Contact Center at 800-786-9199, or it can be viewed on the USPTO website at http://www.uspto.gov/web/offices/pac/doc/general/index.html.

For information on preventing theft of your intellectual property (patents, trademarks and copyrights), you may wish to consult the U.S. Government website, http://www.stopfakes.gov. Part of a Department of Commerce initiative, this website includes self-help "toolkits" giving innovators guidance on how to protect intellectual property in specific countries such as China, Korea and Mexico. For questions regarding patent enforcement issues, applicants may call the U.S. Government hotline at 1-866-999-HALT (1-866-999-4158).

#### LICENSE FOR FOREIGN FILING UNDER

Title 35, United States Code, Section 184

Title 37, Code of Federal Regulations, 5.11 & 5.15

#### **GRANTED**

The applicant has been granted a license under 35 U.S.C. 184, if the phrase "IF REQUIRED, FOREIGN FILING LICENSE GRANTED" followed by a date appears on this form. Such licenses are issued in all applications where the conditions for issuance of a license have been met, regardless of whether or not a license may be required as

page 2 of 3

Rembrandt Wireless

Ex. 2012

Apple Inc. v. Rembrandt Wireless Technologies, LP, IPR2020-00033 IPR2020-00036 Page 00235 Page 235

set forth in 37 CFR 5.15. The scope and limitations of this license are set forth in 37 CFR 5.15(a) unless an earlier license has been issued under 37 CFR 5.15(b). The license is subject to revocation upon written notification. The date indicated is the effective date of the license, unless an earlier license of similar scope has been granted under 37 CFR 5.13 or 5.14.

This license is to be retained by the licensee and may be used at any time on or after the effective date thereof unless it is revoked. This license is automatically transferred to any related applications(s) filed under 37 CFR 1.53(d). This license is not retroactive.

The grant of a license does not in any way lessen the responsibility of a licensee for the security of the subject matter as imposed by any Government contract or the provisions of existing laws relating to espionage and the national security or the export of technical data. Licensees should apprise themselves of current regulations especially with respect to certain countries, of other agencies, particularly the Office of Defense Trade Controls, Department of State (with respect to Arms, Munitions and Implements of War (22 CFR 121-128)); the Bureau of Industry and Security, Department of Commerce (15 CFR parts 730-774); the Office of Foreign AssetsControl, Department of Treasury (31 CFR Parts 500+) and the Department of Energy.

#### **NOT GRANTED**

No license under 35 U.S.C. 184 has been granted at this time, if the phrase "IF REQUIRED, FOREIGN FILING LICENSE GRANTED" DOES NOT appear on this form. Applicant may still petition for a license under 37 CFR 5.12, if a license is desired before the expiration of 6 months from the filing date of the application. If 6 months has lapsed from the filing date of this application and the licensee has not received any indication of a secrecy order under 35 U.S.C. 181, the licensee may foreign file the application pursuant to 37 CFR 5.15(b).

Doc Code: TRAN.LET

Document Description: Transmittal Letter

PTO/SB/21 (07-09)

Under the Par	perwork Redu	uction Act of 1995	no persons			Trademarl	k Office; l	J.S. DEPARTMENT OF COMMERCE displays a valid OMB control number.			
				Application Number	13/198,56						
TR	ANSM	IITTAL		Filing Date	08-04-20	11					
	FOR	М		First Named Inventor	Gordon E	Bremer					
				Art Unit	2611						
(to be used for	all correspon	dence after initial	filina)	Examiner Name	Not Yet A	Not Yet Assigned					
Total Number of			,,,,,,	Attorney Docket Number	REMB_0	109_USC	ON2				
Total Number of	r ages III TIII	3 045111331011									
			ENCL	OSURES (Check a	all that appl	ly)	A 51 /	NII			
Fee Trans	smittal Form	า	□ -	Drawing(s)			After A	Allowance Communication to TC			
☐ F∈	ee Attached		🗆 .	icensing-related Papers				ll Communication to Board leals and Interferences			
<b> </b>	t/D t- :		lm .	Petition			Appeal Communication to TC				
Amendme				Petition to Convert to a				al Notice, Brief, Reply Brief)			
│	After Final			Provisional Application Power of Attorney, Revoca	tion		•	etary Information			
│				Change of Correspondence				Letter Enclosure(s) (please Identify			
Extension	Extension of Time Request			Terminal Disclaimer			below				
Express A	Express Abandonment Request						cuted de (b) State	claration from parent application; ment			
Information	Information Disclosure Statement			CD, Number of CD(s)			(b) Glaic	mont			
	711 <b>2</b> 100100 <b>4</b> 1	o otatomon.	Landscape Table on CD								
Certified (	Copy of Pric	prity	Remar								
Documen	` '	-									
	Missing Part te Applicatio										
. Re	eply to Miss										
	idel 37 Ci i	V 1.52 01 1.55									
		SIGNA	TUDE O	F APPLICANT, ATT	OBNEV	OB AC	ENT				
Firm Name		SIGNA	TORE	F AFFLICANT, ATT	ORNE I,	OK AG	LINI				
	Condo Ro	ccia LLP									
Signature	/Joseph R	. Klinicki/									
Printed name	Joseph R.	Klinicki									
Date 01/17/2012					Reg. No.	68,505	5				
		С	ERTIFIC	ATE OF TRANSMIS	SION/MA	ILING					
								ited States Postal Service with			
the date shown be		ss mail in an en	velope add	uressed to: Commissioner	ior Patents,	P.O. Box	x 145U, /	Alexandria, VA 22313-1450 on			
Signature											
	+						Data				
Typed or printed i	_{name} I						Date	l			

This collection of information is required by 37 CFR 1.5. The information is required to obtain or retain a benefit by the public which is to file (and by the USPTO to process) an application. Confidentiality is governed by 35 U.S.C. 122 and 37 CFR 1.11 and 1.14. This collection is estimated to 2 hours to complete, including gathering, preparing, and submitting the completed application form to the USPTO. Time will vary depending upon the individual case. Any comments on the amount of time you require to complete this form and/or suggestions for reducing this burden, should be sent to the Chief Information Officer, U.S. Patent and Trademark Office, U.S. Department of Commerce, P.O. Box 1450, Alexandria, VA 22313-1450. DO NOT SEND FEES OR COMPLETED FORMS TO THIS ADDRESS. SEND TO: Commissioner for Patents, P.O. Box 1450, Alexandria, VA 22313-1450.

Rembrandt Wireless

If you need assistance in completing the form, call 1-800-PTO-9199 and select option 2. Ex. 2012

# **Privacy Act Statement**

The **Privacy Act of 1974 (P.L. 93-579)** requires that you be given certain information in connection with your submission of the attached form related to a patent application or patent. Accordingly, pursuant to the requirements of the Act, please be advised that: (1) the general authority for the collection of this information is 35 U.S.C. 2(b)(2); (2) furnishing of the information solicited is voluntary; and (3) the principal purpose for which the information is used by the U.S. Patent and Trademark Office is to process and/or examine your submission related to a patent application or patent. If you do not furnish the requested information, the U.S. Patent and Trademark Office may not be able to process and/or examine your submission, which may result in termination of proceedings or abandonment of the application or expiration of the patent.

The information provided by you in this form will be subject to the following routine uses:

- The information on this form will be treated confidentially to the extent allowed under the Freedom of Information Act (5 U.S.C. 552) and the Privacy Act (5 U.S.C 552a). Records from this system of records may be disclosed to the Department of Justice to determine whether disclosure of these records is required by the Freedom of Information Act.
- 2. A record from this system of records may be disclosed, as a routine use, in the course of presenting evidence to a court, magistrate, or administrative tribunal, including disclosures to opposing counsel in the course of settlement negotiations.
- A record in this system of records may be disclosed, as a routine use, to a Member of Congress submitting a request involving an individual, to whom the record pertains, when the individual has requested assistance from the Member with respect to the subject matter of the record.
- 4. A record in this system of records may be disclosed, as a routine use, to a contractor of the Agency having need for the information in order to perform a contract. Recipients of information shall be required to comply with the requirements of the Privacy Act of 1974, as amended, pursuant to 5 U.S.C. 552a(m).
- 5. A record related to an International Application filed under the Patent Cooperation Treaty in this system of records may be disclosed, as a routine use, to the International Bureau of the World Intellectual Property Organization, pursuant to the Patent Cooperation Treaty.
- 6. A record in this system of records may be disclosed, as a routine use, to another federal agency for purposes of National Security review (35 U.S.C. 181) and for review pursuant to the Atomic Energy Act (42 U.S.C. 218(c)).
- 7. A record from this system of records may be disclosed, as a routine use, to the Administrator, General Services, or his/her designee, during an inspection of records conducted by GSA as part of that agency's responsibility to recommend improvements in records management practices and programs, under authority of 44 U.S.C. 2904 and 2906. Such disclosure shall be made in accordance with the GSA regulations governing inspection of records for this purpose, and any other relevant (i.e., GSA or Commerce) directive. Such disclosure shall not be used to make determinations about individuals.
- 8. A record from this system of records may be disclosed, as a routine use, to the public after either publication of the application pursuant to 35 U.S.C. 122(b) or issuance of a patent pursuant to 35 U.S.C. 151. Further, a record may be disclosed, subject to the limitations of 37 CFR 1.14, as a routine use, to the public if the record was filed in an application which became abandoned or in which the proceedings were terminated and which application is referenced by either a published application, an application open to public inspection or an issued patent.
- A record from this system of records may be disclosed, as a routine use, to a Federal, State, or local law enforcement agency, if the USPTO becomes aware of a violation or potential violation of law or regulation.

Under the Paperwork Reduction Act of 1995, no persons are required to respond to a collection of information unless it displays a valid OMB control number.

# DECLARATION (37 CFR 1.63) FOR UTILITY OR DESIGN APPLICATION USING AN APPLICATION DATA SHEET (37 CFR 1.76)

Title of Invention	Splitterless Communication				
As the belo	w named inventor(s), I/we declare that:				
This declar	ation is directed to:				
	The attached application, or				
	Application No. 12/543,910 filed on August 19, 2009				
	As amended on(if applicable);				
I/we believe sought;	e that I/we am/are the original and first inventor(s) of the subject matter which is claimed and for which a patent is				
	reviewed and understand the contents of the above-identified application, including the claims, as amended by any it specifically referred to above;				
material to became av	wledge the duty to disclose to the United States Patent and Trademark Office all information known to me/us to be patentability as defined in 37 CFR 1.56, including for continuation-in-part applications, material information which vailable between the filing date of the prior application and the national or PCT International filing date of the n-in-part application.				
Continuatio	WARNING:				
Petitioner/applicant is cautioned to avoid submitting personal information in documents filed in a patent application that may contribute to identity theft. Personal information such as social security numbers, bank account numbers, or credit card numbers (other than a check or credit card authorization form PTO-2038 submitted for payment purposes) is never required by the USPTO to support a petition or an application. If this type of personal information is included in documents submitted to the USPTO, petitioners/applicants should consider redacting such personal information from the documents before submitting them to the USPTO. Petitioner/applicant is advised that the record of a patent application is available to the public after publication of the application (unless a non-publication request in compliance with 37 CFR 1.213(a) is made in the application) or issuance of a patent. Furthermore, the record from an abandoned application may also be available to the public if the application is referenced in a published application or an issued patent (see 37 CFR 1.14). Checks and credit card authorization forms PTO-2038 submitted for payment purposes are not retained in the application file and therefore are not publicly available.					
believed to are punish	ents made herein of my/our own knowledge are true, all statements made herein on information and belief are be true, and further that these statements were made with the knowledge that willful false statements and the like hable by fine or imprisonment, or both, under 18 U.S.C. 1001, and may jeopardize the validity of the application or any ting thereon.				
FULL NAM	IE OF INVENTOR(S)				
Inventor or	ne: Gordon F. Bremer				
Signature:	Jacan F. Szames Citizen of: United States				
Inventorty	Date:				
Signature:	Citizen of:				
Addit	ional inventors or a legal representative are being named onadditional form(s) attached hereto.				
This collection	n of information is required by 35 U.S.C. 115 and 37 CFR 1.63. The information is required to obtain or retain a benefit by the public which is to file (and				

Inis collection of imformation is required by 35 U.S.C. 115 and 37 CFR 1.63. The information is required to obtain or retain a benefit by the public which is to file (and by the USPTO to process) an application. Confidentiality is governed by 35 U.S.C. 122 and 37 CFR 1.11 and 1.14. This collection is estimated to take 1 minute to complete, including gathering, preparing, and submitting the completed application form to the USPTO. Time will vary depending upon the individual case. Any comments on the amount of time you require to complete this form and/or suggestions for reducing this burden, should be sent to the Chief Information Officer, U.S. Patent and Trademark Office, U.S. Department of Commerce, P.O. Box 1450, Alexandria, VA 22313-1450. DO NOT SEND FEES OR COMPLETED FORMS TO THIS ADDRESS. SEND TO: Commissioner for Patents, P.O. Box 1450, Alexandria, VA 22313-1450.

If you need assistance in completing the form, call 1-800-PTO-9199 and select option 2.

Rembrandt Wireless

Ex. 2012

Apple Inc. v. Rembrandt Wireless Technologies, LP, IPR2020-00033 IPR2020-00036 Page 00239

Under the Paperwork Reduction Act of 1995, no persons are required to respond to a collection of information unless it displays a valid OMB control number:

## POWER OF ATTORNEY TO PROSECUTE APPLICATIONS BEFORE THE USPTO

I hereby r 37 CFR 3		revious powers of attorney	given in the app	lication identified	in the attached state	ement under
I hereby a				***************************************		***************************************
✓ Pract	titioners assoc	stated with the Customer Number:		15027		
OR						
Pract	titioner(s) nam	ed below (if more than ten patent)	practitioners are to l	be named, then a cust	omer number must be us	sed):
		Name	Registration Number	١	lame	Registration Number
	***************************************		(Marrise)	***************************************		Adumer
	***************************************					<b></b>
-	000000000000000000000000000000000000000	<del></del>		***************************************	00000000000000000000000000000000000000	
<b></b>						<b></b>
	***************************************	***************************************		***************************************	***************************************	
		to represent the undersigned befo				
		itions assigned <u>only</u> to the undersign or the undersign of the undersign	gned according to the	e USPTO assignmen	t records or assignment	documents
****	************	pondence address for the applicat	ion identified in the	attached statement ur	rder 37 CFR 3 73(b) to	***************************************
, 10000 01.,	90 11.0 00.1.00	portion against the training parties.			3	
✓ TI	ha address as	sociated with Customer Number:		15027		
$\overline{OR}$	ne sources do	sociated with obstomer reamber.				
Firm	or vidual Name					
Address	noual realite					
City			State	······································	1 7 %	
City			State		Zip	
Country						
Telephone	9	·		Email		
A delica a N	Care a man al M al al					
•	ame and Addi					
401 City		Systems, LP				
	wyd, PA 19	004				
		***************************************	***************************************			
A copy of filed in ea	this form, f ch applicat	ogether with a statement und ion in which this form is use	der 37 CFR 3.73( d. The statemen	b) (Form PTO/SB/ t under 37 CFR 3.)	96 or equivalent) is r 73(b) mav be comole	equired to be ted by one of
the practi	tioners app	ointed in this form if the app	ointed practition	er is authorized to		
and must	identity the	application in which this Po	***************************************	***************************************	***************************************	***************************************
	Their	SIGNA dividual whose signature and title	TURE of Assignee is supplied below it		behalf of the assignee	
Signature		Jul Wind	***************************************		Date 6 / 2/	
Name		Derek Wo	od		Telephone 🐉 🔭	2-0100
Title		cretary of Rembrandt Techr				
This collectio	n of information	is required by 37 CFR 1.31, 1.32 and	1.33. The information	is required to obtain or n	etain a benefit by the public	which is to file (and

This collection of information is required by 37 CFR 1.31, 1.32 and 1.33. The information is required to obtain or retain a benefit by the public which is to file (and by the USPTO to process) an application. Confidentiality is governed by 35 U.S.C. 122 and 37 CFR 1.11 and 1.14. This collection is estimated to take 3 minutes to complete, including gathering, preparing, and submitting the completed application form to the USPTO. Time will vary depending upon the individual case. Any comments on the amount of time you require to complete this form and/or suggestions for reducing this burden, should be sent to the Chief Information Officer, U.S. Patent and Trademark Office, U.S. Department of Commerce, P.O. Box 1450, Alexandria, VA 22313-1450. DO NOT SEND FEES OR COMPLETED FORMS TO THIS ADDRESS. SEND TO: Commissioner for Patents, P.O. Box 1450, Alexandria, VA 22313-1450.

If you need assistance in completing the form, call 1-800-PTO-9199 and select option 2.

Rembrandt Wireless

Ex. 2012

#### Privacy Act Statement

The **Privacy Act of 1974 (P.L. 93-579)** requires that you be given certain information in connection with your submission of the attached form related to a patent application or patent. Accordingly, pursuant to the requirements of the Act, please be advised that: (1) the general authority for the collection of this information is 35 U.S.C. 2(b)(2); (2) furnishing of the information solicited is voluntary; and (3) the principal purpose for which the information is used by the U.S. Patent and Trademark Office is to process and/or examine your submission related to a patent application or patent. If you do not furnish the requested information, the U.S. Patent and Trademark Office may not be able to process and/or examine your submission, which may result in termination of proceedings or abandonment of the application or expiration of the patent.

The information provided by you in this form will be subject to the following routine uses:

- The information on this form will be treated confidentially to the extent allowed under the Freedom of Information Act (5 U.S.C. 552) and the Privacy Act (5 U.S.C 552a). Records from this system of records may be disclosed to the Department of Justice to determine whether disclosure of these records is required by the Freedom of Information Act.
- 2. A record from this system of records may be disclosed, as a routine use, in the course of presenting evidence to a court, magistrate, or administrative tribunal, including disclosures to opposing counsel in the course of settlement negotiations.
- A record in this system of records may be disclosed, as a routine use, to a Member of Congress submitting a request involving an individual, to whom the record pertains, when the individual has requested assistance from the Member with respect to the subject matter of the record
- 4. A record in this system of records may be disclosed, as a routine use, to a contractor of the Agency having need for the information in order to perform a contract. Recipients of information shall be required to comply with the requirements of the Privacy Act of 1974, as amended, pursuant to 5 U.S.C. 552a(m).
- 5. A record related to an International Application filed under the Patent Cooperation Treaty in this system of records may be disclosed, as a routine use, to the International Bureau of the World Intellectual Property Organization, pursuant to the Patent Cooperation Treaty.
- 6. A record in this system of records may be disclosed, as a routine use, to another federal agency for purposes of National Security review (35 U.S.C. 181) and for review pursuant to the Atomic Energy Act (42 U.S.C. 218(c)).
- 7. A record from this system of records may be disclosed, as a routine use, to the Administrator, General Services, or his/her designee, during an inspection of records conducted by GSA as part of that agency's responsibility to recommend improvements in records management practices and programs, under authority of 44 U.S.C. 2904 and 2906. Such disclosure shall be made in accordance with the GSA regulations governing inspection of records for this purpose, and any other relevant (i.e., GSA or Commerce) directive. Such disclosure shall not be used to make determinations about individuals.
- 8. A record from this system of records may be disclosed, as a routine use, to the public after either publication of the application pursuant to 35 U.S.C. 122(b) or issuance of a patent pursuant to 35 U.S.C. 151. Further, a record may be disclosed, subject to the limitations of 37 CFR 1.14, as a routine use, to the public if the record was filed in an application which became abandoned or in which the proceedings were terminated and which application is referenced by either a published application, an application open to public inspection or an issued patent.
- A record from this system of records may be disclosed, as a routine use, to a Federal, State, or local law enforcement agency, if the USPTO becomes aware of a violation or potential violation of law or regulation.

Under the Paperwork Reduction Act of 1995, no persons are required to respond to a collection of information unless it displays a valid OMB control number.

STATEMENT UNDE	ER 37 CFR 3.73(b)
Applicant/Patent Owner: SUMMIT TECHNOLOGY SYSTEMS, I	LP
Application No./Patent No.: 13/198,568	Filed/Issue Date: 08-04-2011
Titled: System and Method of Communication Using at Lea	ast Two Modulation Methods
SUMMIT TECHNOLOGY SYSTEMS, LP, aCORP	ORATION
(Name of Assignee) (Type of	of Assignee, e.g., corporation, partnership, university, government agency, etc.
states that it is:	
1. X the assignee of the entire right, title, and interest in;	
2. an assignee of less than the entire right, title, and interest (The extent (by percentage) of its ownership interest is	
3. the assignee of an undivided interest in the entirety of (a c	complete assignment from one of the joint inventors was made)
the patent application/patent identified above, by virtue of either:	
A. An assignment from the inventor(s) of the patent application the United States Patent and Trademark Office at Reel copy therefore is attached.	ion/patent identified above. The assignment was recorded in, Frame, or for which a
	on/patent identified above, to the current assignee as follows:
1. From: INVENTORS	To: PARADYNE CORPORATION
The document was recorded in the United State	
2. From: ZHONE TECHNOLOGIES, INC.; PARAE	DYNE To: SUMMIT TECHNOLOGY SYSTEMS, LP
The document was recorded in the United State	es Patent and Trademark Office at
Reel <u>019649</u> , Frame <u>0818</u>	, or for which a copy thereof is attached.
3. From:	To:
The document was recorded in the United State	es Patent and Trademark Office at
Reel, Frame,  Additional documents in the chain of title are listed on a second	, or for which a copy thereof is attached.
As required by 37 CFR 3.73(b)(1)(i), the documentary eviden	ce of the chain of title from the original owner to the assignee was,
	gnment document(s)) must be submitted to Assignment Division in
accordance with 37 CFR Part 3, to record the assignment in the Undersigned (whose title is supplied below) is authorized to act of	<del></del> ·
/Joseph R. Klinicki/	•
Signature	January 17, 2012 - Date
Joseph R. Klinicki/Reg. No. 68,505	Attorney of Record
Printed or Typed Name	Title

This collection of information is required by 37 CFR 3.73(b). The information is required to obtain or retain a benefit by the public which is to file (and by the USPTO to process) an application. Confidentiality is governed by 35 U.S.C. 122 and 37 CFR 1.11 and 1.14. This collection is estimated to take 12 minutes to complete, including gathering, proceeding upon the individual case. Any comments on the amount of time you require to complete this form and/or suggestions for reducing this burden, should be sent to the Chief Information Officer, U.S. Patent and Trademark Office, U.S. Department of Commerce, P.O. Box 1450, Alexandria, VA 22313-1450. DO NOT SEND FEES OR COMPLETED FORMS TO THIS PORTION OF PATENTIAL TOP OF THE PORTION OF

# Privacy Act Statement

The **Privacy Act of 1974 (P.L. 93-579)** requires that you be given certain information in connection with your submission of the attached form related to a patent application or patent. Accordingly, pursuant to the requirements of the Act, please be advised that: (1) the general authority for the collection of this information is 35 U.S.C. 2(b)(2); (2) furnishing of the information solicited is voluntary; and (3) the principal purpose for which the information is used by the U.S. Patent and Trademark Office is to process and/or examine your submission related to a patent application or patent. If you do not furnish the requested information, the U.S. Patent and Trademark Office may not be able to process and/or examine your submission, which may result in termination of proceedings or abandonment of the application or expiration of the patent.

The information provided by you in this form will be subject to the following routine uses:

- 1. The information on this form will be treated confidentially to the extent allowed under the Freedom of Information Act (5 U.S.C. 552) and the Privacy Act (5 U.S.C 552a). Records from this system of records may be disclosed to the Department of Justice to determine whether disclosure of these records is required by the Freedom of Information Act.
- 2. A record from this system of records may be disclosed, as a routine use, in the course of presenting evidence to a court, magistrate, or administrative tribunal, including disclosures to opposing counsel in the course of settlement negotiations.
- 3. A record in this system of records may be disclosed, as a routine use, to a Member of Congress submitting a request involving an individual, to whom the record pertains, when the individual has requested assistance from the Member with respect to the subject matter of the record
- 4. A record in this system of records may be disclosed, as a routine use, to a contractor of the Agency having need for the information in order to perform a contract. Recipients of information shall be required to comply with the requirements of the Privacy Act of 1974, as amended, pursuant to 5 U.S.C. 552a(m).
- 5. A record related to an International Application filed under the Patent Cooperation Treaty in this system of records may be disclosed, as a routine use, to the International Bureau of the World Intellectual Property Organization, pursuant to the Patent Cooperation Treaty.
- 6. A record in this system of records may be disclosed, as a routine use, to another federal agency for purposes of National Security review (35 U.S.C. 181) and for review pursuant to the Atomic Energy Act (42 U.S.C. 218(c)).
- 7. A record from this system of records may be disclosed, as a routine use, to the Administrator, General Services, or his/her designee, during an inspection of records conducted by GSA as part of that agency's responsibility to recommend improvements in records management practices and programs, under authority of 44 U.S.C. 2904 and 2906. Such disclosure shall be made in accordance with the GSA regulations governing inspection of records for this purpose, and any other relevant (*i.e.*, GSA or Commerce) directive. Such disclosure shall not be used to make determinations about individuals.
- 8. A record from this system of records may be disclosed, as a routine use, to the public after either publication of the application pursuant to 35 U.S.C. 122(b) or issuance of a patent pursuant to 35 U.S.C. 151. Further, a record may be disclosed, subject to the limitations of 37 CFR 1.14, as a routine use, to the public if the record was filed in an application which became abandoned or in which the proceedings were terminated and which application is referenced by either a published application, an application open to public inspection or an issued patent.
- 9. A record from this system of records may be disclosed, as a routine use, to a Federal, State, or local law enforcement agency, if the USPTO becomes aware of a violation or potential violation of law or regulation.

Application Number: 13198568						
Filing Date:	04-	Aug-2011				
Title of Invention:	System and Method of Communication Using at Least Two Modulation Methods					
First Named Inventor/Applicant Name:	Go	rdon Bremer				
Filer:	Joseph R. Klinicki/Darleen Yacovone					
Attorney Docket Number: REMB_0109_USCON2						
Filed as Large Entity	·					
Utility under 35 USC 111(a) Filing Fees						
Description		Fee Code	Quantity	Amount	Sub-Total ir USD(\$)	
Basic Filing:						
Pages:						
Claims:						
Miscellaneous-Filing:						
Late filing fee for oath or declaration		1051	1	130	130	
Petition:						
Patent-Appeals-and-Interference:						
Post-Allowance-and-Post-Issuance: Rembrandt Wireless						

Description	Fee Code	Quantity	Amount	Sub-Total in USD(\$)	
Extension - 3 months with \$0 paid	1253	1	1270	1270	
Miscellaneous:					
	Tot	al in USD	(\$)	1400	

Electronic Ack	knowledgement Receipt
EFS ID:	11856784
Application Number:	13198568
International Application Number:	
Confirmation Number:	8059
Title of Invention:	System and Method of Communication Using at Least Two Modulation Methods
First Named Inventor/Applicant Name:	Gordon Bremer
Customer Number:	15027
Filer:	Joseph R. Klinicki/Darleen Yacovone
Filer Authorized By:	Joseph R. Klinicki
Attorney Docket Number:	REMB_0109_USCON2
Receipt Date:	17-JAN-2012
Filing Date:	04-AUG-2011
Time Stamp:	19:57:59
Application Type:	Utility under 35 USC 111(a)

# **Payment information:**

Submitted with Payment	yes		
Payment Type	Deposit Account		
Payment was successfully received in RAM	\$1400		
RAM confirmation Number	8100		
Deposit Account	505519		
Authorized User			

The Director of the USPTO is hereby authorized to charge indicated fees and credit any overpayment as follows:

Exrge Gry Additional Fees required under 37 C.F.R. Section 1.16 (National application filing, search, and examination fees)

Apple In 6 divide in brande Wireless Teeniologies, the present of the present of

Charge any Additional Fees required under 37 C.F.R. Section 1.19 (Document supply fees)

Charge any Additional Fees required under 37 C.F.R. Section 1.20 (Post Issuance fees)

Charge any Additional Fees required under 37 C.F.R. Section 1.21 (Miscellaneous fees and charges)

# File Listing:

Number	Document Description	File Name	File Size(Bytes)/ Message Digest	Multi Part /.zip	Pages (if appl.)
1	Applicant Response to Pre-Exam	REMB_0109_USCON2_MP_Tra	262512	no	2
·	Formalities Notice	otice nsmittal.pdf 7,2733f57732464bee251e330c289581ff66		110	<b>-</b>
Warnings:			•		
Information:					
2	Oath or Declaration filed	REMB_0109_USCON2_parent_	118852	no	1
· <del>-</del>		executed_declaration.pdf	407a1481a5b4586dbcdd8379210b6872de 5e08e5		'
Warnings:					
Information:					
3	Power of Attorney	REMB_0109_USCON2_Power_	753838	no	2
	, 6116, 617, 116, 116,	of_Attorney.pdf	e72d03ab12c899198d887f0fb0bed479435 ca8d1		
Warnings:					
	n the PDF is too large. The pages should be pper and may affect subsequent processing		tted, the pages will be re	sized upon en	try into the
	pper and may affect subsequent processing		tted, the pages will be re	sized upon en	try into the
lmage File Wra	pper and may affect subsequent processing  Assignee showing of ownership per 37	REMB_0109_USCON2_373b_St	428037		
Image File Wra	pper and may affect subsequent processing		428037	sized upon en	try into the
Image File Wra	pper and may affect subsequent processing  Assignee showing of ownership per 37	REMB_0109_USCON2_373b_St	428037 696baef32819aaf740468b612714da9f5771		
Image File Wra Information: 4	pper and may affect subsequent processing  Assignee showing of ownership per 37  CFR 3.73(b).	REMB_0109_USCON2_373b_St	428037 696baef32819aaf740468b612714da9f5771		
Image File Wra Information:  4 Warnings: Information:	pper and may affect subsequent processing  Assignee showing of ownership per 37  CFR 3.73(b).	REMB_0109_USCON2_373b_St atement.pdf	428037 696baef32819aaf740468b612714da9f5771	no	2
Image File Wra Information: 4 Warnings:	pper and may affect subsequent processing  Assignee showing of ownership per 37  CFR 3.73(b).	REMB_0109_USCON2_373b_St	428037 696baef32819aaf740468b612714da9f5771 7976		
Image File Wra Information:  4 Warnings: Information:	pper and may affect subsequent processing  Assignee showing of ownership per 37  CFR 3.73(b).	REMB_0109_USCON2_373b_St atement.pdf	428037 696baef32819aaf740468b612714da9f5771 7976 32459 60ae311b27f5ae1e67c4f3997908db712e3f	no	2
Image File Wra Information: 4 Warnings: Information:	Assignee showing of ownership per 37 CFR 3.73(b).  Fee Worksheet (SB06)	REMB_0109_USCON2_373b_St atement.pdf	428037 696baef32819aaf740468b612714da9f5771 7976 32459 60ae311b27f5ae1e67c4f3997908db712e3f	no	2

This Acknowledgement Receipt evidences receipt on the noted date by the USPTO of the indicated documents, characterized by the applicant, and including page counts, where applicable. It serves as evidence of receipt similar to a Post Card, as described in MPEP 503.

#### New Applications Under 35 U.S.C. 111

If a new application is being filed and the application includes the necessary components for a filing date (see 37 CFR 1.53(b)-(d) and MPEP 506), a Filing Receipt (37 CFR 1.54) will be issued in due course and the date shown on this Acknowledgement Receipt will establish the filing date of the application.

#### National Stage of an International Application under 35 U.S.C. 371

If a timely submission to enter the national stage of an international application is compliant with the conditions of 35 U.S.C. 371 and other applicable requirements a Form PCT/DO/EO/903 indicating acceptance of the application as a national stage submission under 35 U.S.C. 371 will be issued in addition to the Filing Receipt, in due course.

#### New International Application Filed with the USPTO as a Receiving Office

If a new international application is being filed and the international application includes the necessary components for an international filing date (see PCT Article 11 and MPEP 1810), a Notification of the International Application Number and of the International Filing Date (Form PCT/RO/105) will be issued in due course, subject to prescriptions concerning national security, and the date shown on this Acknowledgement Receipt will establish the international filing date of the application.

	PATEN	IT APPLIC		N FEE DET		ION RECORI	)		tion or Docket Num 8,568	ber
	APPLIC	CATION AS			umn 2)	SMALL	ENTITY	OR	OTHER SMALL I	
	FOR	NUMBE	R EXTRA	RATE(\$)	FEE(\$)		RATE(\$)	FEE(\$)		
BASIC FEE (37 CFR 1.16(a), (b), or (c))		N	N/A			1	N/A	380		
SEA	RCH FEE FR 1.16(k), (i), or (m))	N/	A	N	I/A	N/A		1	N/A	620
XΑ	MINATION FEE FR 1.16(o), (p), or (q))	N/	A	N	I/A	N/A		1	N/A	250
ОΤ	AL CLAIMS FR 1.16(i))	20	minus 2	0= *				OR	x 60 =	0.00
NDE	EPENDENT CLAIMS FR 1.16(h))	2	minus 3	= *				1	x 250 =	0.00
EE	PLICATION SIZE E ECFR 1.16(s))	sheets of p \$310 (\$155 50 sheets o	aper, the for smal or fraction	nd drawings e. application siz Il entity) for eac thereof. See CFR 1.16(s).	ze fee due is ch additional					0.00
/IUL	TIPLE DEPENDENT	CLAIM PRES	SENT (37	CFR 1.16(j))						0.00
If th	ne difference in colum	nn 1 is less tha	an zero, e	nter "0" in colun	nn 2.	TOTAL		1	TOTAL	1250
AMENDMENI A	Total *	REMAINING AFTER MENDMENT	Minus	NUMBER PREVIOUSLY PAID FOR	PRESENT EXTRA	RATE(\$)	ADDITIONAL FEE(\$)	OR	RATE(\$)	ADDITIONA FEE(\$)
┇┝		MENDMENT	Minus		=	x =		OR	x =	
	Independent *		Minus	***	=	x =		OR	x =	
<b>ا</b> ك	Application Size Fee (3	7 CFR 1.16(s))			<u> </u>			1		
<u> </u>	FIRST PRESENTATION OF MULTIPLE DEPENDENT CLAIM (37 CFR 1.16(j))							OR		
2	FIRST PRESENTATIO				I .					
2	PRESENTATIO					TOTAL ADD'L FEE		OR	TOTAL ADD'L FEE	
		(Column 1)		(Column 2)	(Column 3)			OR		
	F		$\overline{}$	(Column 2) HIGHEST NUMBER PREVIOUSLY PAID FOR	(Column 3) PRESENT EXTRA		ADDITIONAL FEE(\$)	OR		ADDITIONA FEE(\$)
	F	(Column 1)  CLAIMS REMAINING  AFTER	Minus	HIGHEST NUMBER PREVIOUSLY	PRESENT	ADD'L FEE		OR	ADD'L FEE	
	Total (37 CFR 1.16(i)) Independent *	(Column 1)  CLAIMS REMAINING  AFTER	Willius	HIGHEST NUMBER PREVIOUSLY PAID FOR	PRESENT EXTRA	ADD'L FEE			ADD'L FEE	
	Total * (37 CFR 1.16(i))	(Column 1) CLAIMS REMAINING AFTER MENDMENT	Willius	HIGHEST NUMBER PREVIOUSLY PAID FOR	PRESENT EXTRA	ADD'L FEE  RATE(\$)		OR	ADD'L FEE  RATE(\$)	
	Total (37 CFR 1.16(h)) Independent (37 CFR 1.16(h))	(Column 1) CLAIMS REMAINING AFTER MENDMENT	Minus	HIGHEST NUMBER PREVIOUSLY PAID FOR	PRESENT EXTRA	ADD'L FEE  RATE(\$)		OR	ADD'L FEE  RATE(\$)	



# UNITED STATES PATENT AND TRADEMARK OFFICE

UNITED STATES DEPARTMENT OF COMMERCE United States Patent and Trademark Office Address: COMMISSIONER FOR PATENTS P.O. Box 1450 Alexandria, Virginia 22313-1450 WWW.18910.gov

APPLICATION	FILING or	GRP ART				
NUMBER	371(c) DATE	UNIT	FIL FEE REC'D	ATTY.DOCKET.NO	TOT CLAIMS	IND CLAIMS
13/198 568	08/04/2011	2611	1220	REMB 0109 USCON2	20	2.

15027 Condo Roccia LLP 1650 Market Street Suite 2200 Philadelphia, PA 19103 CONFIRMATION NO. 8059
UPDATED FILING RECEIPT



Date Mailed: 01/26/2012

Receipt is acknowledged of this non-provisional patent application. The application will be taken up for examination in due course. Applicant will be notified as to the results of the examination. Any correspondence concerning the application must include the following identification information: the U.S. APPLICATION NUMBER, FILING DATE, NAME OF APPLICANT, and TITLE OF INVENTION. Fees transmitted by check or draft are subject to collection. Please verify the accuracy of the data presented on this receipt. If an error is noted on this Filing Receipt, please submit a written request for a Filing Receipt Correction. Please provide a copy of this Filing Receipt with the changes noted thereon. If you received a "Notice to File Missing Parts" for this application, please submit any corrections to this Filing Receipt with your reply to the Notice. When the USPTO processes the reply to the Notice, the USPTO will generate another Filing Receipt incorporating the requested corrections

## Applicant(s)

Gordon F. Bremer, Clearwater, FL;

#### **Assignment For Published Patent Application**

SUMMIT TECHNOLOGY SYSTEMS, LP, Bala Cynwyd, PA

Power of Attorney: The patent practitioners associated with Customer Number 15027

#### Domestic Priority data as claimed by applicant

This application is a CON of 12/543,910 08/19/2009 PAT 8023580 which is a CON of 11/774,803 07/09/2007 PAT 7675965 which is a CON of 10/412,878 04/14/2003 PAT 7248626 which is a CIP of 09/205,205 12/04/1998 PAT 6614838 which claims benefit of 60/067,562 12/05/1997

**Foreign Applications** (You may be eligible to benefit from the **Patent Prosecution Highway** program at the USPTO. Please see <a href="http://www.uspto.gov">http://www.uspto.gov</a> for more information.)

If Required, Foreign Filing License Granted: 08/16/2011

The country code and number of your priority application, to be used for filing abroad under the Paris Convention, is **US 13/198,568** 

**Projected Publication Date:** 05/03/2012

Non-Publication Request: No

Early Publication Request: No

page 1 of 3

Rembrandt Wireless

Ex. 2012

Apple Inc. v. Rembrandt Wireless Technologies, LP, IPR2020-00033 IPR2020-00036 Page 00250

Page 250

**Title** 

System and Method of Communication Using at Least Two Modulation Methods

## **Preliminary Class**

375

#### PROTECTING YOUR INVENTION OUTSIDE THE UNITED STATES

Since the rights granted by a U.S. patent extend only throughout the territory of the United States and have no effect in a foreign country, an inventor who wishes patent protection in another country must apply for a patent in a specific country or in regional patent offices. Applicants may wish to consider the filing of an international application under the Patent Cooperation Treaty (PCT). An international (PCT) application generally has the same effect as a regular national patent application in each PCT-member country. The PCT process **simplifies** the filing of patent applications on the same invention in member countries, but **does not result** in a grant of "an international patent" and does not eliminate the need of applicants to file additional documents and fees in countries where patent protection is desired.

Almost every country has its own patent law, and a person desiring a patent in a particular country must make an application for patent in that country in accordance with its particular laws. Since the laws of many countries differ in various respects from the patent law of the United States, applicants are advised to seek guidance from specific foreign countries to ensure that patent rights are not lost prematurely.

Applicants also are advised that in the case of inventions made in the United States, the Director of the USPTO must issue a license before applicants can apply for a patent in a foreign country. The filing of a U.S. patent application serves as a request for a foreign filing license. The application's filing receipt contains further information and quidance as to the status of applicant's license for foreign filing.

Applicants may wish to consult the USPTO booklet, "General Information Concerning Patents" (specifically, the section entitled "Treaties and Foreign Patents") for more information on timeframes and deadlines for filing foreign patent applications. The guide is available either by contacting the USPTO Contact Center at 800-786-9199, or it can be viewed on the USPTO website at http://www.uspto.gov/web/offices/pac/doc/general/index.html.

For information on preventing theft of your intellectual property (patents, trademarks and copyrights), you may wish to consult the U.S. Government website, http://www.stopfakes.gov. Part of a Department of Commerce initiative, this website includes self-help "toolkits" giving innovators guidance on how to protect intellectual property in specific countries such as China, Korea and Mexico. For questions regarding patent enforcement issues, applicants may call the U.S. Government hotline at 1-866-999-HALT (1-866-999-4158).

#### LICENSE FOR FOREIGN FILING UNDER

Title 35, United States Code, Section 184

Title 37, Code of Federal Regulations, 5.11 & 5.15

#### **GRANTED**

The applicant has been granted a license under 35 U.S.C. 184, if the phrase "IF REQUIRED, FOREIGN FILING LICENSE GRANTED" followed by a date appears on this form. Such licenses are issued in all applications where the conditions for issuance of a license have been met, regardless of whether or not a license may be required as

page 2 of 3

Rembrandt Wireless

Ex. 2012

Apple Inc. v. Rembrandt Wireless Technologies, LP, IPR2020-00033 IPR2020-00036 Page 00251 Page 251

set forth in 37 CFR 5.15. The scope and limitations of this license are set forth in 37 CFR 5.15(a) unless an earlier license has been issued under 37 CFR 5.15(b). The license is subject to revocation upon written notification. The date indicated is the effective date of the license, unless an earlier license of similar scope has been granted under 37 CFR 5.13 or 5.14.

This license is to be retained by the licensee and may be used at any time on or after the effective date thereof unless it is revoked. This license is automatically transferred to any related applications(s) filed under 37 CFR 1.53(d). This license is not retroactive.

The grant of a license does not in any way lessen the responsibility of a licensee for the security of the subject matter as imposed by any Government contract or the provisions of existing laws relating to espionage and the national security or the export of technical data. Licensees should apprise themselves of current regulations especially with respect to certain countries, of other agencies, particularly the Office of Defense Trade Controls, Department of State (with respect to Arms, Munitions and Implements of War (22 CFR 121-128)); the Bureau of Industry and Security, Department of Commerce (15 CFR parts 730-774); the Office of Foreign AssetsControl, Department of Treasury (31 CFR Parts 500+) and the Department of Energy.

#### **NOT GRANTED**

No license under 35 U.S.C. 184 has been granted at this time, if the phrase "IF REQUIRED, FOREIGN FILING LICENSE GRANTED" DOES NOT appear on this form. Applicant may still petition for a license under 37 CFR 5.12, if a license is desired before the expiration of 6 months from the filing date of the application. If 6 months has lapsed from the filing date of this application and the licensee has not received any indication of a secrecy order under 35 U.S.C. 181, the licensee may foreign file the application pursuant to 37 CFR 5.15(b).

## SelectUSA

The United States represents the largest, most dynamic marketplace in the world and is an unparalleled location for business investment, innovation and commercialization of new technologies. The USA offers tremendous resources and advantages for those who invest and manufacture goods here. Through SelectUSA, our nation works to encourage, facilitate, and accelerate business investment. To learn more about why the USA is the best country in the world to develop technology, manufacture products, and grow your business, visit <u>SelectUSA.gov</u>.



## United States Patent and Trademark Office

UNITED STATES DEPARTMENT OF COMMERCE United States Patent and Trademark Office
Address: COMMISSIONER FOR PATENTS
PO. Box 1450
Alexandria, Virginia 22313-1450
www.uspto.gov

APPLICATION NUMBER FILING OR 371(C) DATE FIRST NAMED APPLICANT ATTY. DOCKET NO./TITLE 13/198,568 08/04/2011 Gordon F. Bremer REMB 0109 USCON2

15027 Condo Roccia LLP 1650 Market Street **Suite 2200** Philadelphia, PA 19103

**CONFIRMATION NO. 8059** POA ACCEPTANCE LETTER



Date Mailed: 01/26/2012

## NOTICE OF ACCEPTANCE OF POWER OF ATTORNEY

This is in response to the Power of Attorney filed 01/17/2012.

The Power of Attorney in this application is accepted. Correspondence in this application will be mailed to the above address as provided by 37 CFR 1.33.

/rdpaz/				
Office of Data Management	 	1000 (	 	

Office of Data Management, Application Assistance Unit (571) 272-4000, or (571) 272-4200, or 1-888-786-0101

UNITED STATES DEPARTMENT OF COMMERCE United States Patent and Trademark Office Address: COMMISSIONER FOR PATENTS P.O. Box 1450 Alexandria, Virginia 22313-1450 www.uspto.gov

APPLICATION NO.	FILING DATE	FIRST NAMED INVENTOR	ATTORNEY DOCKET NO.	CONFIRMATION NO.
13/198,568	08/04/2011	Gordon F. Bremer	REMB_0109_USCON2	8059
15027 Condo Roccia I	7590 04/30/201 LLP	2	EXAM	IINER
1650 Market St			HA, D	OAC V
Suite 2200 Philadelphia, Pa	A 19103		ART UNIT	PAPER NUMBER
•			2611	
			MAIL DATE	DELIVERY MODE
			04/30/2012	PAPER

Please find below and/or attached an Office communication concerning this application or proceeding.

The time period for reply, if any, is set in the attached communication.

	Application No.	Applicant(s)				
0611 4-11 0	13/198,568	BREMER, GORDON F.				
Office Action Summary	Examiner	Art Unit				
	DAC HA	2611				
<ul> <li>The MAILING DATE of this communication app</li> <li>Period for Reply</li> </ul>	ears on the cover sheet with the c	orrespondence address				
A SHORTENED STATUTORY PERIOD FOR REPLY WHICHEVER IS LONGER, FROM THE MAILING DA  - Extensions of time may be available under the provisions of 37 CFR 1.13 after SIX (6) MONTHS from the mailing date of this communication.  - If NO period for reply is specified above, the maximum statutory period w  - Failure to reply within the set or extended period for reply will, by statute, Any reply received by the Office later than three months after the mailing earned patent term adjustment. See 37 CFR 1.704(b).	ATE OF THIS COMMUNICATION  16(a). In no event, however, may a reply be time  ill apply and will expire SIX (6) MONTHS from cause the application to become ABANDONEI	N. nely filed the mailing date of this communication. D (35 U.S.C. § 133).				
Status						
1) ☐ Responsive to communication(s) filed on <u>04 Au</u> 2a) ☐ This action is <b>FINAL</b> . 2b) ☐ This 3) ☐ An election was made by the applicant in responsive to communication(s) filed on <u>04 Au</u> 2b) ☐ This 3) ☐ the restriction requirement and election	action is non-final. onse to a restriction requirement s	<del>-</del>				
4) Since this application is in condition for allowan closed in accordance with the practice under E	·					
Disposition of Claims						
5a) Of the above claim(s) is/are withdraw 6) Claim(s) is/are allowed. 7) Claim(s) <u>1-20</u> is/are rejected. 8) Claim(s) is/are objected to. 9) Claim(s) are subject to restriction and/or						
Application Papers						
<ul> <li>10) ☐ The specification is objected to by the Examiner</li> <li>11) ☑ The drawing(s) filed on 04 August 2011 is/are: Applicant may not request that any objection to the office Replacement drawing sheet(s) including the correction 12) ☐ The oath or declaration is objected to by the Examiner </li> </ul>	a) accepted or b) objected the drawing (s) be held in abeyance. See on is required if the drawing (s) is obj	e 37 CFR 1.85(a). ected to. See 37 CFR 1.121(d).				
Priority under 35 U.S.C. § 119						
<ul> <li>13) Acknowledgment is made of a claim for foreign priority under 35 U.S.C. § 119(a)-(d) or (f).</li> <li>a) All b) Some * c) None of:</li> <li>1. Certified copies of the priority documents have been received.</li> <li>2. Certified copies of the priority documents have been received in Application No.</li> <li>3. Copies of the certified copies of the priority documents have been received in this National Stage application from the International Bureau (PCT Rule 17.2(a)).</li> <li>* See the attached detailed Office action for a list of the certified copies not received.</li> </ul>						
Attachment(s)  1) Notice of References Cited (PTO-892)  2) Notice of Draftsperson's Patent Drawing Review (PTO-948)  3) Information Disclosure Statement(s) (PTO/SB/08)  Parennia (Dan Vireless	4) Interview Summary Paper No(s)/Mail Da 5) Notice of Informal P 6) Other:	nte				

Application/Control Number: 13/198,568 Page 2

Art Unit: 2611

## **DETAILED ACTION**

## Double Patenting

1. The nonstatutory double patenting rejection is based on a judicially created doctrine grounded in public policy (a policy reflected in the statute) so as to prevent the unjustified or improper timewise extension of the "right to exclude" granted by a patent and to prevent possible harassment by multiple assignees. A nonstatutory obviousness-type double patenting rejection is appropriate where the conflicting claims are not identical, but at least one examined application claim is not patentably distinct from the reference claim(s) because the examined application claim is either anticipated by, or would have been obvious over, the reference claim(s). See, e.g., *In re Berg*, 140 F.3d 1428, 46 USPQ2d 1226 (Fed. Cir. 1998); *In re Goodman*, 11 F.3d 1046, 29 USPQ2d 2010 (Fed. Cir. 1993); *In re Longi*, 759 F.2d 887, 225 USPQ 645 (Fed. Cir. 1985); *In re Van Ornum*, 686 F.2d 937, 214 USPQ 761 (CCPA 1982); *In re Vogel*, 422 F.2d 438, 164 USPQ 619 (CCPA 1970); and *In re Thorington*, 418 F.2d 528, 163 USPQ 644 (CCPA 1969).

A timely filed terminal disclaimer in compliance with 37 CFR 1.321(c) or 1.321(d) may be used to overcome an actual or provisional rejection based on a nonstatutory double patenting ground provided the conflicting application or patent either is shown to be commonly owned with this application, or claims an invention made as a result of activities undertaken within the scope of a joint research agreement.

Application/Control Number: 13/198,568 Page 3

Art Unit: 2611

Effective January 1, 1994, a registered attorney or agent of record may sign a terminal disclaimer. A terminal disclaimer signed by the assignee must fully comply with 37 CFR 3.73(b).

- 2. Claims 1, 2, 9-16 are rejected on the ground of nonstatutory obviousness-type double patenting as being unpatentable over claims 1-5, 7-10, 1 of U.S. Patent No. 8,023,580. Although the conflicting claims are not identical, they are not patentably distinct from each other because claims 1, 29-16 are essentially broader version of claims 1-5, 7-10 in Patent No. 8,023,580.
- 3. Claims 1, 2, 9-11, 13-15 and 19-20 are rejected on the ground of nonstatutory obviousness-type double patenting as being unpatentable over claims 40-47, and 40-41, respectively, of U.S. Patent No. 8,023,580. Although the conflicting claims are not identical, they are not patentably distinct from each other because despite slight difference in wording, claims 40-47 and 40-41 recite essentially the same claimed subject matter of claims 1, 2, 9-11, 13-15 of the present application.
- 4. Claims 3-8 are rejected on the ground of nonstatutory obviousness-type double patenting as being unpatentable over claim 1, 40 of U.S. Patent No. 8,023,580.

  Although the conflicting claims are not identical, they are not patentably distinct from each other because these additional claimed subject matter would have been easily realized by one skilled in the art as conventional. For instance, shift keying modulation is among the well-known modulation in digital communication. And each type of modulation offers unique advantage and disadvantage, therefore, its use would depend on particular application.

Application/Control Number: 13/198,568 Page 4

Art Unit: 2611

5. Claim 17 is rejected on the ground of nonstatutory obviousness-type double

patenting as being unpatentable over claim 1 of U.S. Patent No. 8,023,580 in view of

Schramm et al. (US 6,208,663) (hereafter Schramm). Claim 17 recites "burst

transmission". Also relating to plural modulation technique, Schramm discloses such

claimed subject matter is not unknown (Fig. 2). Therefore, it would have been obvious

to one skilled in the art to incorporate such teaching of burst transmission of Schramm

into 8,023,580 and predictable result would have been expected.

6. Claims 1, 2 are rejected on the ground of nonstatutory obviousness-type double

patenting as being unpatentable over claim 1 of U.S. Patent No. 6,614,838. Although

the conflicting claims are not identical, they are not patentably distinct from each other

because claim 1 of Patent No. 6,614,838 recites essentially all claimed subject matter of

claims 1-2 of the present application, despite difference in wording.

7. Claim 18 is rejected on the ground of nonstatutory obviousness-type double

patenting as being unpatentable over claim 4 of U.S. Patent No. 6,614,838 in view of

Schramm. Claim 18 recites "burst transmission". Also relating to plural modulation

technique, Schramm discloses such claimed subject matter is not unknown (Fig. 2).

Therefore, it would have been obvious to one skilled in the art to incorporate such

teaching of burst transmission of Schramm into 6,614,838 and predictable result would

have been expected...

Conclusion

8. The prior art made of record and not relied upon is considered pertinent to

applicant's disclosure.

Application/Control Number: 13/198,568 Page 5

Art Unit: 2611

Siwiak (US 5,537,398)

Any inquiry concerning this communication or earlier communications from the examiner should be directed to DAC HA whose telephone number is (571)272-3040. The examiner can normally be reached on 4/4.

If attempts to reach the examiner by telephone are unsuccessful, the examiner's supervisor, David Payne can be reached on 571-272-3024. The fax phone number for the organization where this application or proceeding is assigned is 571-273-8300.

Information regarding the status of an application may be obtained from the Patent Application Information Retrieval (PAIR) system. Status information for published applications may be obtained from either Private PAIR or Public PAIR. Status information for unpublished applications is available through Private PAIR only. For more information about the PAIR system, see http://pair-direct.uspto.gov. Should you have questions on access to the Private PAIR system, contact the Electronic Business Center (EBC) at 866-217-9197 (toll-free). If you would like assistance from a USPTO Customer Service Representative or access to the automated information system, call 800-786-9199 (IN USA OR CANADA) or 571-272-1000.

/Dac V. Ha/ Primary Examiner, Art Unit 2611

# Notice of References Cited Application/Control No. 13/198,568 Application/Control No. 13/198,568 Application/Control No. Reexamination BREMER, GORDON F. Examiner DAC HA 2611 Page 1 of 1

## U.S. PATENT DOCUMENTS

*		Document Number Country Code-Number-Kind Code	Date MM-YYYY	Name	Classification
*	Α	US-8,023,580	09-2011	Bremer, Gordon F.	375/261
*	В	US-5,537,398	07-1996	Siwiak, Kazimierz	370/204
*	O	US-6,208,663	03-2001	Schramm et al.	370/465
*	D	US-6,614,838	09-2003	Bremer, Gordon	375/220
	Е	US-			
	F	US-			
	G	US-			
	Ι	US-			
	-	US-			
	7	US-			
	K	US-			
	┙	US-			
	М	US-			

#### FOREIGN PATENT DOCUMENTS

*		Document Number Country Code-Number-Kind Code	Date MM-YYYY	Country	Name	Classification
	Ν					
	0					
	Р					
	Ø					
	R					
	S					
	Т					_

#### **NON-PATENT DOCUMENTS**

	NON-FATENT DOCUMENTS								
*		Include as applicable: Author, Title Date, Publisher, Edition or Volume, Pertinent Pages)							
	U								
	V								
	w								
	х								

*A copy of this reference is not being furnished with this Office action. (See MPEP § 707.05(a).) Dates in MM-YYYY format are publication dates. Classifications may be US or foreign.

U.S. Patent and **Remainfrendt Wireless** PTO-892 (Rev. 01-2001)2

**Notice of References Cited** 

Part of Paper No. 20120416



UNITED STATES DEPARTMENT OF COMMERCE United States Patent and Trademark Office Address: COMMISSIONER FOR PATENTS P.O. Box 1450 Alexandria, Virginia 22313-1450 www.uspto.gov

## **BIB DATA SHEET**

#### **CONFIRMATION NO. 8059**

SERIAL NUM	IBER	FILING OF	r_ 371(c)		CLASS	GRO	UP ART	UNIT	ATTC	RNEY DOCKET		
13/198,56	88	08/04/2			375		2611		REME	<b>NO</b> . 3_0109_USCON2		
		RUL	E									
	APPLICANTS Gordon F. Bremer, Clearwater, FL;											
This appl wh wh wh wh	* CONTINUING DATA **********************************											
** FOREIGN A	PPLICA	TIONS *****	*****	*****	×							
** <b>IF REQUIRE</b> 08/16/20		EIGN FILING	3 LICENS	E GRA	NTED **							
Foreign Priority claim		Yes 🕢 No	N-1 - E		STATE OR	{ · · · · ·	HEETS TOTAL INDEPEN					
35 USC 119(a-d) con Verified and	ditions met /DAC V HA	*	Met af Allowa	ter nce	COUNTRY	DRA	NINGS	CLAI		CLAIMS		
	Examiner's		Initials		FL		8	20	)	2		
ADDRESS									*************			
Condo R 1650 Ma Suite 220 Philadelp UNITED	rket Stre )0 _l hia, PA	et 19103										
TITLE												
System a	and Meth	nod of Comm	nunication	Using	at Least Two Mo	dulatio	n Metho	ds				
							☐ All Fe	es				
	1.16 Fees (Filing)											
FILING FEE RECEIVED										ng Ext. of time)		
	1											
							☐ Other					
							☐ Credi	t				
							***************************************	***************************************				

## **EAST Search History**

## **EAST Search History (Prior Art)**

Ref #	Hits	Search Query	DBs	Default Operator	Plurals	Time Stamp
25	223	("20010022836"   "20020041662"	US-	OR	OFF	2012/04/16
		20020167949"   "20030039348"	PGPUB;			12:54
		"20030210773"   "20030210779"	USPAT;			
		"20040013183"   "20040042510"	USOCR			
		"20040052361"   "20040066929"				
		"20040081233"   "20040179662"				
		"20040213170"   "20040258236"				
		"20050025153"   "20050074057"				
		"20050147158"   "20050152404"				
		"20050163303"   "20050180545"				
		"20060188088"   "20060193465"				
		"20060195712"   "20070047730"				
		"20070047733"   "20070286187"				
		"20080013608"   "20080019432"				
		"20090111422"   "20090262911"				
		"20090262912"   "20100183055"				
		"20100246598"   "3736528"   "3761840"				
		"3970926"   "4091422"   "4335464"	-			
		"4381546"   "4464767"   "4503545"				
		"4509171"   "4516216"   "4525846"				
		"4525847"   "4532640"   "4630286"				
		"4645871"   "4654807"   "4663766"				
		"4677625"   "4782498"   "4811357"				
		"4862464"   "4924516"   "4926448"				
		"4939748"   "5008903"   "5050536"				
		"5081647"   "5099478"   "5168535"				
		"5206854"   "5230010"   "5239306"				
		"5239607"   "5251236"   "5251328"				
		"5257396"   "5280503"   "5311557"				
		"5311578"   "5345332"   "5355362"				
		"5373149"   "5392154"   "5412651"				
		28				
		"5414540"   "5436930"   "5444704"				
		"5448555"   "5473675"   "5475713"				
		"5506866"   "5513212"   "5513213"				
		"5521942"   "5530718"   "5537398"				
		"5537411"   "5537436"   "5540456"				
		"5548222"   "5550881"   "5559791"				
		"5559792"   "5559810"   "5563883"				
		"5570295"   "5577087"   "5602869"				
		"5629992"   "5642379"   "5651114"				
		"5661718"   "5671250"   "5684825"				
		"5684834"   "5711012"   "5719922"				
		"5719923"   "5748811"   "5764699"				
		"5793800").PN. OR ("5805669"				
		"5805755"   "5812537"   "5825517"				
		"5828657"   "5841500"   "5844944"				
		"5859877"   "5881047"   "5881142"				
		"5901205"   "5915003"   "5936949"				
		"5940438"   "5960400"   "5963620"				
		"5999563"   "6011814"   "6021158"				
		"6031897"   "6061392"   "6067297"				
embr	ändt Wi	# <b>668</b> 779"   "6075512"   "6097858"				
. 201	12	["6097860"   "6101299"   "6108347"				
	<u>- ا</u>	58	3 \$	:1	IDDAGG	ih 0003 C D
. ZU	<u> </u>	। Rembrandt Wireless Technologies, I	<u> </u>	2000 0000	äIPKZUZ	:U-UUU36_P3

 $\begin{tabular}{llllll} Page 262 \\ file:///Cl/Users/dha/Documents/e-Red\%20Folder/13198568/EASTS earch History. 13198568_Accessible Version. htm [4/16/2012 2:01:52 PM] \\ \end{tabular}$ 

		"6111936"   "6125148"   "6134245"   "6154524"   "6157680"   "6160790"   "6175436"   "6185083"   "6212227"   "6236481"   "6236717"   "6243391"   "6252644"   "6272108"   "6272154"   "6292281"   "6307653"   "6307893"   "6307923"   "6320879"   "6320993"   "6330275"   "6335992"   "6347008"   "6348986"   "6408056"   "6445733"   "6470110"   "6480645"   "6493475"   "6529652"   "6535589"   "6546090"   "6549692"   "6556540"   "6580709"   "6580785"   "6591029"   "6597827"   "6603894"   "6614838"   "6628857"   "6631119"   "6633693"   "6647058"   "6690849"   "6715124"   "6744883"   "6771740"   "6775355"   "6782094"   "6782096"   "6885730"   "6922415"   "7013421"   "7020266"   "7023829"   "7035380"   "7046798"   "7058833"   "7065205"   "7127048"   "7130338"   "7155016"   "7170867"   "7248626"   "7272215"   "7289604"   "7289610"   "7352803"   "7471777"   "7675965"   "7707446"   "7711109"   "7747000").PN.				
<u>1</u> 26	21	("4425665"   "4931250"   "5349635"   "5367563"   "5491832"   "5533004"   "5537398"   "5550881"   "5557634"   "5559810"   "5577087"   "5602868"   "5655003"   "5671253"   "5717471"   "5764699"   "5872810"   "5940438"   "5982819"   "6037835"   "6208663").PN.	US- PGPUB; USPAT; USOCR	OR	OFF	2012/04/16 12:54
L27 6	6	("4731796"   "5239306"   "5497401"   "5537398"   "5671253"   "5680102").PN.	US- PGPUB; USPAT; USOCR	OR	OFF	2012/04/16 12:58
L28 6	64	("5982819").URPN.	USPAT	OR	OFF	2012/04/16 12:59
S11 1	1	"6445733".pn. and ((test\$3 adj signal) with (noise interference antenuat\$4 character\$5 condition fad\$3 distortion))	USPAT	OR	ON	2009/02/03 14:35
S12 5	5111	((test\$3 adj signal) with (noise interference antenuat\$4 character\$5 condition fad\$3 distortion))	US- PGPUB; USPAT	OR	ON	2009/02/03 14:37
S13 1	19	S12 with ((error near1 ratio) ber)	US- PGPUB; USPAT	OR	ON	2009/02/03 14:38
S14 4	4	S13 not @ad>="19971205"	US- PGPUB; USPAT	OR	ON	2009/02/03 14:38
045	4	S14 and (test\$3 near1 signal)	US- PGPUB; USPAT	OR	ON	2009/02/03 14:41
S15 4					,	10000/00/00
	33	S12 same ((error near1 ratio) ber)	US- PGPUB; USPAT	OR	ON	2009/02/03 14:45

PGPUB   USANT   14:49	COC	110	<u> </u>	USPAT	<u> </u>	ONI	0000/00/0
S22   11   S21 not (S14 S18)   US   OR   CN   2009/02/0   14:49	S20	113	(1)	PGPUB;		ON	
S23   97   (test\$3 adj signal) with (data adj rate)   US-RGPUE, USPAT   US	S21	15	S20 not @ad>="19971205"	PGPUB;	OR	ON	2009/02/03 14:49
	S22	11	S21 not (S14 S18)	PGPUB;		ON	2009/02/03 14:49
adj rate	S23	97	(test\$3 adj signal) with (data adj rate)	PGPUB;		ON	2009/02/03 14:59
	S24	130		PGPUB;	OR	ON	2009/02/03 14:59
S29   6176   (channel adj (parameter character\$6 condition)) with ((rate ratio impedance power))   S20   S29 with (data adj rate)   US-RGPUB; USPAT   S2009/02/0   S20   S29 with (data adj rate)   US-RGPUB; USPAT   S2009/02/0   S2009/02/0   S20   S29 with (impedance)   US-RGPUB; USPAT   S2009/02/0   S2	S25	201		PGPUB;	OR	ON	2009/02/03 15:00
S32   1392   S29 with (data adj rate)	S26	47	S25 not @ad>="19971205"	PGPUB;		ON	2009/02/03 15:00
S33   50   S32 not @ad> = "19971205"   US-PGPUB; USPAT   OR PGPUB; USPAT   S36   85   S29 with (impedance)   US-PGPUB; USPAT   OR PGPUB; USPAT   S38   6   S29 with (impedance adj (match\$3   US-PGPUB; USPAT   S38   OR PGPUB; USPAT   OR PGPUB; USPAT   S38   OR PGPUB; USPAT   S38   OR PGPUB; USPAT   S38   OR PGPUB; USPAT   OR PGPUB; USPAT   S38   OR PGPUB; USPAT   OR PGPUB; USPAT   S39 same (impedance adj (match\$3   US-PGPUB; USPAT   OR PGPUB; USPAT   S39 same (impedance adj (match\$3   US-PGPUB; USPAT   OR PGPUB; USPAT   S39 same (impedance adj (match\$3   US-PGPUB; USPAT   OR PGPUB; USPAT   S54   OR PGPUB; USPAT   OR PGPUB; USPAT   OR PGPUB; USPAT   S55   OR PGPUB; USPAT   OR PGPUB; USPAT	S29	6176	condition)) with ((rate ratio impedance	PGPUB;		ON	2009/02/03 15:05
S36   S5   S29 with (impedance)	S32	1392	S29 with (data adj rate)	PGPUB;	OR	ON	2009/02/03 15:06
S38   G   S29 with (impedance adj (match\$3   US-RGPUB; USPAT)   USPAT   USPA	S33	50	S32 not @ad>="19971205"	PGPUB;	OR	ON	2009/02/03 15:06
S40   10   S29 same (impedance adj (match\$3   US-PGPUB; USPAT	S36	85	S29 with (impedance)	PGPUB;		ON	2009/02/03 15:08
mismatch\$3))	S38	6		PGPUB;		ON	2009/02/03 15:09
Condition   With ((noise near1 ratio))	S40	10		PGPUB;	OR	ON	2009/02/03 15:10
S57   1785   (channel adj (parameter character\$6   US-   Condition estimat\$4)) with ((feed\$3 adj   Dack) feedback)   US-   OR   ON   2009/02/0   15:59   US-   OR   ON   2009/02/0   2009/02/0   2009/02/0   2009/02/0   2009/02/0   2009/02/0   2009/02/0   2009/02/0   2009/02/0   2009/02/0   2009/02/0   2009/02/0   2009/02/0   2009/02/0   2009/02/0   2009/02/0   2009/02/0   2009/02/0   2009/02/0   2009/02/0   2009/02/0   2009/02/0   2009/02/0   2009/02/0   2009/02/0   2009/02/0   2009/02/0   2009/02/0   2009/02/0   2009/02/0   2009/02/0   2009/02/0   2009/02/0   2009/02/0   2009/02/0   2009/02/0   2009/02/0   2009/02/0   2009/02/0   2009/02/0   2009/02/0   2009/02/0   2009/02/0   2009/02/0   2009/02/0   2009/02/0   2009/02/0   2009/02/0   2009/02/0   2009/02/0   2009/02/0   2009/02/0   2009/02/0   2009/02/0   2009/02/0   2009/02/0   2009/02/0   2009/02/0   2009/02/0   2009/02/0   2009/02/0   2009/02/0   2009/02/0   2009/02/0   2009/02/0   2009/02/0   2009/02/0   2009/02/0   2009/02/0   2009/02/0   2009/02/0   2009/02/0   2009/02/0   2009/02/0   2009/02/0   2009/02/0   2009/02/0   2009/02/0   2009/02/0   2009/02/0   2009/02/0   2009/02/0   2009/02/0   2009/02/0   2009/02/0   2009/02/0   2009/02/0   2009/02/0   2009/02/0   2009/02/0   2009/02/0   2009/02/0   2009/02/0   2009/02/0   2009/02/0   2009/02/0   2009/02/0   2009/02/0   2009/02/0   2009/02/0   2009/02/0   2009/02/0   2009/02/0   2009/02/0   2009/02/0   2009/02/0   2009/02/0   2009/02/0   2009/02/0   2009/02/0   2009/02/0   2009/02/0   2009/02/0   2009/02/0   2009/02/0   2009/02/0   2009/02/0   2009/02/0   2009/02/0   2009/02/0   2009/02/0   2009/02/0   2009/02/0   2009/02/0   2009/02/0   2009/02/0   2009/02/0   2009/02/0   2009/02/0   2009/02/0   2009/02/0   2009/02/0   2009/02/0   2009/02/0   2009/02/0   2009/02/0   2009/02/0   2009/02/0   2009/02/0   2009/02/0   2009/02/0   2009/02/0   2009/02/0   2009/02/0   2009/02/0   2009/02/0   2009/02/0   2009/02/0   2009/02/0   2009/02/0   2009/02/0   2009/02/0   2009/02/0   2009/02/0   2009/02/0   2009/02/0   200	S49	716		PGPUB;	OR	ON	2009/02/03 15:43
Condition estimat\$4)) with ((feed\$3 adj   PGPUB;   USPAT	S54	7803	(cross adj talk) with (noise interference)	PGPUB;	OR	ON	2009/02/03 15:52
adj office) (base adj station) master)	S57	1785	condition estimat\$4)) with ((feed\$3 adj	PGPUB;	OR	ON	2009/02/03 15:59
PGPUB; USPAT USPAT USPAT US- OR ON 2009/02/0	S62	6251		PGPUB;	OR	ON	2009/02/03 16:12
### US- OR ON 2009/02/0				PGPUB;	OR	ON	2009/02/03 16:13
211 B 2 3 440 40	HAIDI	agdt Wi	<b>363</b> Not @ad>="19971205"			ON	2009/02/03

			USPAT			
S70	56	(test\$3 adj signal) with (group\$3 near1 delay\$3)	US- PGPUB; USPAT; USOCR	OR	ON	2009/02/03 17:46
S90	125714	(plural\$5 multi\$5 among differen\$4) near1 (modulat\$4 cod\$4)	US- PGPUB; USPAT	OR	ON	2010/08/03 15:59
S91	81473	S90 and (modulat\$4 cod\$4).clm.	US- PGPUB; USPAT	OR	ON	2010/08/03 15:59
S92	24337	(identif\$5 indicat\$5 notif\$6 inform\$4 ask\$3 let\$4) with ((modulat\$4 cod\$4) near1 (method scheme technique level type))	US- PGPUB; USPAT	OR	ON	2010/08/03 16:02
S93	6900	S91 and S92	US- PGPUB; USPAT	OR	ON	2010/08/03 16:02
S94	651	(plural\$5 multi\$5 among differen\$4) near1 (modulat\$4 cod\$4).ab. and S93	US- PGPUB; USPAT	OR	ON	2010/08/03 16:02
S95	278	S94 and "375"/\$.ccls.	US- PGPUB; USPAT	OR	ON	2010/08/03 16:03
S96	25	S95 and 375/295.ccls.	US- PGPUB; USPAT	OR	ON	2010/08/03 16:03
S97	1	\$96 not @ad>="19971205"	US- PGPUB; USPAT	OR	ON	2010/08/03 16:04
S100	22	("5537398").URPN.	USPAT	OR	OFF	2010/08/06 14:22
S104	125899	(plural\$5 multi\$5 among differen\$4) near1 (modulat\$4 cod\$4)	US- PGPUB; USPAT	OR	ON	2010/08/06 14:27
S106	125899	(plural\$5 multi\$5 among differen\$4) near1 (modulat\$4 cod\$4)	US- PGPUB; USPAT	OR	ON	2010/08/06 14:31
S107	81583	S106 and (modulat\$4 cod\$4).clm.	US- PGPUB; USPAT	OR	ON	2010/08/06 14:31
S108	24381	(identif\$5 indicat\$5 notif\$6 inform\$4 ask\$3 let\$4) with ((modulat\$4 cod\$4) near1 (method scheme technique level type))	US- PGPUB; USPAT	OR	ON	2010/08/06 14:31
S142	120	(gordon near1 bremer).in.	US- PGPUB; USPAT	OR	ON	2012/04/12 15:43
S143	42	S142 and modula\$5.clm.	US- PGPUB; USPAT	OR	ON	2012/04/12 15:45

4/16/2012 2:01:48 PM

C:\ Users\ dha\ Documents\ EAST\ Workspace2\ 13198568.wsp

Rembrandt Wireless

Ex. 2012

Apple Inc. v. Rembrandt Wireless Technologies, LP, IPR2020-00033 IPR2020-00036 Page 00265  $\begin{tabular}{llllll} Page 265 \\ file:///Cl/Users/dha/Documents/e-Red\%20Folder/13198568/EASTSearchHistory. 13198568_AccessibleVersion.htm [4/16/2012 2:01:52 PM] \\ \end{tabular}$ 

	Application/Control No.	Applicant(s)/Patent Under Reexamination
Index of Claims	13198568	BREMER, GORDON F.
	Examiner	Art Unit
	DAC HA	2611

<b>✓</b>	Rejected	-	Cancelled	N	Non-Elected	A	Appeal
=	Allowed	÷	Restricted	I	Interference	0	Objected

Claims	Claims renumbered in the same order as presented by applicant					☐ CPA	□ т.с	D. 🗆	R.1.47	
CLAIM		DATE								
Final	Original	04/16/2012								
	1	✓								
	2	✓								
	3	✓								
	4	✓								
	5	✓								
	6	✓								
	7	✓								
	8	✓								
	9	✓								
	10	✓								
	11	✓								
	12	✓								
	13	✓								
	14	✓								
	15	✓								
	16	✓								
	17	✓								
	18	✓								
	19	✓								
	20	<b>√</b>								

## Search Notes



Application/Control No.	Applicant(s)/Patent Under Reexamination
13198568	BREMER, GORDON F.
Examiner	Art Unit
DAC HA	2611

Class	Subclass	Date	Examiner
375	261, 269, 285, 222, 298, 298, 302, 305, 308	4/16/2012	DH
455	102, 110	4/16/2012	DH
332	108, 119, 120, 151	4/16/2012	DH

SEARCH NOTES		
Search Notes	Date	Examiner
BRS and Inventor's search	4/16/2012	DH

INTERFERENCE SEARCH							
Class	Subclass	Date	Examiner				
	PGPUB text search	4/16/2012	DH				

Rembrandt Wireless



## United States Patent and Trademark Office

INITED STATES DEPARTMENT OF COMMERCE United States Patent and Trademark Office Address: COMMISSIONER FOR PATENTS P.O. Sox 1450 Alexandria, Virginia 22313-1450 www.uspto.gov

APPLICATION NUMBER 13/198,568

FILING OR 371(C) DATE 08/04/2011

FIRST NAMED APPLICANT Gordon F. Bremer

ATTY. DOCKET NO./TITLE REMB 0109 USCON2

**CONFIRMATION NO. 8059** 

**PUBLICATION NOTICE** 

15027 Condo Roccia LLP 1650 Market Street **Suite 2200** Philadelphia, PA 19103



Title:System and Method of Communication Using at Least Two Modulation Methods

Publication No.US-2012-0106604-A1 Publication Date: 05/03/2012

## NOTICE OF PUBLICATION OF APPLICATION

The above-identified application will be electronically published as a patent application publication pursuant to 37 CFR 1.211, et seg. The patent application publication number and publication date are set forth above.

The publication may be accessed through the USPTO's publically available Searchable Databases via the Internet at www.uspto.gov. The direct link to access the publication is currently http://www.uspto.gov/patft/.

The publication process established by the Office does not provide for mailing a copy of the publication to applicant. A copy of the publication may be obtained from the Office upon payment of the appropriate fee set forth in 37 CFR 1.19(a)(1). Orders for copies of patent application publications are handled by the USPTO's Office of Public Records. The Office of Public Records can be reached by telephone at (703) 308-9726 or (800) 972-6382. by facsimile at (703) 305-8759, by mail addressed to the United States Patent and Trademark Office, Office of Public Records, Alexandria, VA 22313-1450 or via the Internet.

In addition, information on the status of the application, including the mailing date of Office actions and the dates of receipt of correspondence filed in the Office, may also be accessed via the Internet through the Patent Electronic Business Center at www.uspto.gov using the public side of the Patent Application Information and Retrieval (PAIR) system. The direct link to access this status information is currently http://pair.uspto.gov/. Prior to publication, such status information is confidential and may only be obtained by applicant using the private side of PAIR.

Further assistance in electronically accessing the publication, or about PAIR, is available by calling the Patent Electronic Business Center at 1-866-217-9197.

Office of Data Managment, Application Assistance Unit (571) 272-4000, or (571) 272-4200, or 1-888-786-0101

page 1 of 1

Approved for use through 11/30/2011. OMB 0651-0035

U.S. Patent and Trademark Office; U.S. DEPARTMENT OF COMMERCE
Under the Paperwork Reduction Act of 1995, no persons are required to respond to a collection of information unless it displays a valid OMB control number.

## POWER OF ATTORNEY TO PROSECUTE APPLICATIONS BEFORE THE USPTO

I hereby	revoke all previous powers of attorne)	given in the appl	ication identified in	n the attached stater	nent under
I hereby			***************************************		*****
<b>√</b> Prac	titioners associated with the Customer Number	•	15027		
OR					
Prac	titioner(s) named below (if more than ten pater	t practitioners are to b	e named, then a custo	mer number must be use	d):
	Name	Registration Number	Na	ime	Registration Number
-		reamcer		**************************************	140111201
<b> </b>	20000000000000000000000000000000000000		00000000000000000000000000000000000000	100-10	***************************************
<b></b>			**************************************	**************************************	
			nnnnngnogbussessuussessuu <del>s 19</del> 74-O _{akkannanna}	**************************************	
			<del>oonoonoonoonoonoonee</del> gaananaonoonee		
	(s) or agent(s) to represent the undersigned be				
	patent applications assigned only to the under this form in accordance with 37 CFR 3.73(b).	signed according to the	e USPTO assignment	records or assignment do	cuments
	nge the correspondence address for the applic	ation identified in the a	attached statement und	der 37 CFR 3.73(b) to:	***************************************
10000 0110	ngo tho comosponaci, bo addition to the applie				
$\mathbf{Z}_{-}$	he address associated with Customer Number	.   1	5027		
$\overline{OR}$	He address associated with outstones number.			_	
Firm	1				
Address	vidual Name				
City		State		71m	
City		State		Zip	
Country					
Telephone			Email		
<u> </u>				**************************************	
-	ame and Address:	. D			
	INDT WIRELESS TECHNOLOGIES, RTH FORT MEYERS DRIVE, SUITE				
	ON, VIRGINIA 22209	, 00			
	**************************************	***************************************	***************************************	000000000xxxxxxxxxxxxxxxxxxxxxxxxxxxxx	***************************************
	this form, together with a statement unch application in which this form is us	•	• •		
the practi	tioners appointed in this form if the ap	pointed practitions	er is authorized to a	act on behalf of the a	ssignee,
and must	identify the application in which this P		***************************************	2000200000	***************************************
	SIGN. The individual whose signature and title	ATURE of Assignee of a supplied below is		pehalf of the assignee	
Signature	TOWN WOOD			Date 10/12/2012	~~~~~~~~~~~~~~~~~~~~~~~~~~~~~~~~~~~~~~
Name	Derek W	ood		Telephone 610-822-	0100
Title	Scoredary of Rembrand Virginia Mono		I partner of Keni	andbuirely Techn	logics, LP

This collection of information is required by 37 CFR 1.31, 1.32 and 1.33. The minimation is required to obtain a reliant a benief by the USPTO to process) an application. Confidentiality is governed by 35 U.S.C. 122 and 37 CFR 1.11 and 1.14. This collection is estimated to take 3 minutes to complete, including gathering, preparing, and submitting the completed application form to the USPTO. Time will vary depending upon the individual case. Any comments on the amount of time you require to complete this form and/or suggestions for reducing this burden, should be sent to the Chief Information Officer, U.S. Patent and Trademark Office, U.S. Department of Commerce, P.O. Box 1450, Alexandria, VA 22313-1450. DO NOT SEND FEES OR COMPLETED FORMS TO THIS ADDRESS. SEND TO: Commissioner for Patents, P.O. Box 1450, Alexandria, VA 22313-1450.

Rembrandt Wireless assistance in completing the form, call 1-800-PTO-9199 and select option 2.

Ex. 2012

STATEMENT UNDER	R 37 CFR 3.73(b)
Applicant/Patent Owner: Rembrandt Wireless Technologies, LP	
Application No./Patent No.: 13/198,568	Filed/Issue Date: 08-04-2011
Titled: System and Method of Communication Using at Leas	t Two Modulation Methods
Rembrandt Wireless Technologies, LP , a CORPO	RATION
, u, u	Assignee, e.g., corporation, partnership, university, government agency, etc.
states that it is:	
1. X the assignee of the entire right, title, and interest in;	
2. an assignee of less than the entire right, title, and interest ir (The extent (by percentage) of its ownership interest is	
3. the assignee of an undivided interest in the entirety of (a co	mplete assignment from one of the joint inventors was made)
the patent application/patent identified above, by virtue of either:	
copy therefore is attached.	n/patent identified above. The assignment was recorded in, Frame, or for which a
B. A chain of title from the inventor(s), of the patent application	National identified above to the current assigned as follows:
1. From: INVENTORS	To: PARADYNE CORPORATION
The document was recorded in the United States	
Reel 009844 , Frame 0480	
	'NE To: SUMMIT TECHNOLOGY SYSTEMS, LP
The document was recorded in the United States	
Reel 019649 , Frame 0818	
3. From: SUMMIT TECHNOLOGY SYSTEMS, LP	
The document was recorded in the United States	Patent and Trademark Office at
Reel <u>027085</u> , Frame <u>0636</u>	, or for which a copy thereof is attached.
Additional documents in the chain of title are listed on a su	pplemental sheet(s).
As required by 37 CFR 3.73(b)(1)(i), the documentary evidence or concurrently is being, submitted for recordation pursuant to 3	e of the chain of title from the original owner to the assignee was, 7 CFR 3.11.
[NOTE: A separate copy (i.e., a true copy of the original assign accordance with 37 CFR Part 3, to record the assignment in the	ment document(s)) must be submitted to Assignment Division in records of the USPTO. <u>See MPEP 302.08</u> ]
The undersigned (whose title is supplied below) is authorized to act on	behalf of the assignee.
/Joseph R. Klinicki/	10-19-2012
Signature	Date
Joseph R. Klinicki	Attorney of Record
Printed or Typed Name	Title

This collection of information is required by 37 CFR 3.73(b). The information is required to obtain or retain a benefit by the public which is to file (and by the USPTO to process) an application. Confidentiality is governed by 35 U.S.C. 122 and 37 CFR 1.11 and 1.14. This collection is estimated to take 12 minutes to complete, including gathering, presenting the USPTO. Time will vary depending upon the individual case. Any comments on the amount of time you require to complete this form and/or suggestions for reducing this burden, should be sent to the Chief Information Officer, U.S. Patent and Trademark Office, U.S. Department of Commerce, P.O. Box 1450, Alexandria, VA 22313-1450. DO NOT SEND FEES OR COMPLETED FORMS TO THIS REPORT OF THIS REPORT OF THE PROCESS TECHNOLOGIES, LP, IPR2020-00033

## Privacy Act Statement

The **Privacy Act of 1974 (P.L. 93-579)** requires that you be given certain information in connection with your submission of the attached form related to a patent application or patent. Accordingly, pursuant to the requirements of the Act, please be advised that: (1) the general authority for the collection of this information is 35 U.S.C. 2(b)(2); (2) furnishing of the information solicited is voluntary; and (3) the principal purpose for which the information is used by the U.S. Patent and Trademark Office is to process and/or examine your submission related to a patent application or patent. If you do not furnish the requested information, the U.S. Patent and Trademark Office may not be able to process and/or examine your submission, which may result in termination of proceedings or abandonment of the application or expiration of the patent.

The information provided by you in this form will be subject to the following routine uses:

- 1. The information on this form will be treated confidentially to the extent allowed under the Freedom of Information Act (5 U.S.C. 552) and the Privacy Act (5 U.S.C 552a). Records from this system of records may be disclosed to the Department of Justice to determine whether disclosure of these records is required by the Freedom of Information Act.
- 2. A record from this system of records may be disclosed, as a routine use, in the course of presenting evidence to a court, magistrate, or administrative tribunal, including disclosures to opposing counsel in the course of settlement negotiations.
- A record in this system of records may be disclosed, as a routine use, to a Member of Congress submitting a request involving an individual, to whom the record pertains, when the individual has requested assistance from the Member with respect to the subject matter of the record
- 4. A record in this system of records may be disclosed, as a routine use, to a contractor of the Agency having need for the information in order to perform a contract. Recipients of information shall be required to comply with the requirements of the Privacy Act of 1974, as amended, pursuant to 5 U.S.C. 552a(m).
- 5. A record related to an International Application filed under the Patent Cooperation Treaty in this system of records may be disclosed, as a routine use, to the International Bureau of the World Intellectual Property Organization, pursuant to the Patent Cooperation Treaty.
- 6. A record in this system of records may be disclosed, as a routine use, to another federal agency for purposes of National Security review (35 U.S.C. 181) and for review pursuant to the Atomic Energy Act (42 U.S.C. 218(c)).
- 7. A record from this system of records may be disclosed, as a routine use, to the Administrator, General Services, or his/her designee, during an inspection of records conducted by GSA as part of that agency's responsibility to recommend improvements in records management practices and programs, under authority of 44 U.S.C. 2904 and 2906. Such disclosure shall be made in accordance with the GSA regulations governing inspection of records for this purpose, and any other relevant (*i.e.*, GSA or Commerce) directive. Such disclosure shall not be used to make determinations about individuals.
- 8. A record from this system of records may be disclosed, as a routine use, to the public after either publication of the application pursuant to 35 U.S.C. 122(b) or issuance of a patent pursuant to 35 U.S.C. 151. Further, a record may be disclosed, subject to the limitations of 37 CFR 1.14, as a routine use, to the public if the record was filed in an application which became abandoned or in which the proceedings were terminated and which application is referenced by either a published application, an application open to public inspection or an issued patent.
- 9. A record from this system of records may be disclosed, as a routine use, to a Federal, State, or local law enforcement agency, if the USPTO becomes aware of a violation or potential violation of law or regulation.

Electronic Acknowledgement Receipt					
EFS ID:	14027575				
Application Number:	13198568				
International Application Number:					
Confirmation Number:	8059				
Title of Invention:	System and Method of Communication Using at Least Two Modulation Methods				
First Named Inventor/Applicant Name:	Gordon F. Bremer				
Customer Number:	15027				
Filer:	Joseph R. Klinicki/Darleen Yacovone				
Filer Authorized By:	Joseph R. Klinicki				
Attorney Docket Number:	REMB_0109_USCON2				
Receipt Date:	19-OCT-2012				
Filing Date:	04-AUG-2011				
Time Stamp:	12:46:34				
Application Type:	Utility under 35 USC 111(a)				

# **Payment information:**

Submitted with Payment	no
Sabinities With Layment	110

## File Listing:

Document Number	Document Description	File Name	File Size(Bytes)/ Message Digest	Multi Part /₊zip	Pages (if appl.)
1	Power of Attorney	REMB_0109_USCON2_execute	150201	no	1
Poml	brandt Wireless	d_power_of_attorney.pdf	6d0017385b40bff7c8946d03f78c7b9ccd0c 649d		

Warnings: 2012

Information Inc. v. Rembrandt Wireless Technologies, LP, IPR2020-00033 IPR2020-00036 Page 00272
Page 272

2	Assignee showing of ownership per 37	REMB_0109_USCON2_Rembra ndt_Wireless_Technologies_LP		no	2
	CFR 3.73.	a=a1 c	f9d916c6c8bc6ba6121a7f8795fd23a920da b674	э .	
Warnings:					
Information:					
		Total Files Size (in bytes)	5	80949	

This Acknowledgement Receipt evidences receipt on the noted date by the USPTO of the indicated documents, characterized by the applicant, and including page counts, where applicable. It serves as evidence of receipt similar to a Post Card, as described in MPEP 503.

## New Applications Under 35 U.S.C. 111

If a new application is being filed and the application includes the necessary components for a filing date (see 37 CFR 1.53(b)-(d) and MPEP 506), a Filing Receipt (37 CFR 1.54) will be issued in due course and the date shown on this Acknowledgement Receipt will establish the filing date of the application.

## National Stage of an International Application under 35 U.S.C. 371

If a timely submission to enter the national stage of an international application is compliant with the conditions of 35 U.S.C. 371 and other applicable requirements a Form PCT/DO/EO/903 indicating acceptance of the application as a national stage submission under 35 U.S.C. 371 will be issued in addition to the Filing Receipt, in due course.

## New International Application Filed with the USPTO as a Receiving Office

If a new international application is being filed and the international application includes the necessary components for an international filing date (see PCT Article 11 and MPEP 1810), a Notification of the International Application Number and of the International Filing Date (Form PCT/RO/105) will be issued in due course, subject to prescriptions concerning national security, and the date shown on this Acknowledgement Receipt will establish the international filing date of the application.

Under the Paperwork Reduction Act of 1995, no persons are required to respond to a collection of information unless it displays a valid OMB control number.

# TERMINAL DISCLAIMER TO OBVIATE A DOUBLE PATENTING

Docket Number (Optional)

REJECTION OVER A "PRIOR" PATENT	REMB_0109_05CON2
In re Application of: GORDON BREMER	
Application No.: 13/198,568	
Filed: 08-04-2011	
For: System and Method of Communication Using at Least Two Modulation Methods	
The owner*, Rembrandt Wireless Technologies, LP , of 100 percent interest in a except as provided below, the terminal part of the statutory term of any patent granted on the instant at the expiration date of the full statutory term of <b>prior patent</b> No. 6,614,838 as the term of so by any terminal disclaimer. The owner hereby agrees that any patent so granted on the instant application during such period that it and the <b>prior patent</b> are commonly owned. This agreement runs with any part and is binding upon the grantee, its successors or assigns.	application which would extend beyond aid <b>prior patent</b> is presently shortened tion shall be enforceable only for and
In making the above disclaimer, the owner does not disclaim the terminal part of the term of any pater would extend to the expiration date of the full statutory term of the <b>prior patent</b> , "as the term of said <b>prior patent</b> later:  expires for failure to pay a maintenance fee; is held unenforceable; is found invalid by a court of competent jurisdiction; is statutorily disclaimed in whole or terminally disclaimed under 37 CFR 1.321; has all claims canceled by a reexamination certificate; is reissued; or is in any manner terminated prior to the expiration of its full statutory term as presently shorter	ior patent is presently shortened by any
Check either box 1 or 2 below, if appropriate.  1. For submissions on behalf of a business/organization (e.g., corporation, partnership, university etc.), the undersigned is empowered to act on behalf of the business/organization.  I hereby declare that all statements made herein of my own knowledge are true and that all s belief are believed to be true; and further that these statements were made with the knowledge that wi made are punishable by fine or imprisonment, or both, under Section 1001 of Title 18 of the United States.	tatements made on information and Ilful false statements and the like so
statements may jeopardize the validity of the application or any patent issued thereon.	
2. The undersigned is an attorney or agent of record. Reg. No. 68,505	
/Joseph R. Klinicki/	October 19, 2012
Signature	Date
Joseph R. Klinicki	
Typed or printed name	
	215-558-5740
	Telephone Number
Terminal disclaimer fee under 37 CFR 1.20(d) included.	
WARNING: Information on this form may become public. Credit card inform be included on this form. Provide credit card information and authorization	
*Statement under 37 CFR 3.73(b) is required if terminal disclaimer is signed by the assignee (owner). Form PTO/SB/96 may be used for making this certification. See MPEP § 324.	

This collection of information is required by 37 CFR 1.321. The information is required to obtain or retain a benefit by the public which is to file (and by the USPTO to process) an application. Confidentiality is governed by 35 U.S.C. 122 and 37 CFR 1.11 and 1.14. This collection is estimated to take 12 minutes to complete, including gathering, preparing, and submitting the completed application form to the USPTO. Time will vary depending upon the individual case. Any comments on the amount of time you require to complete this form and/or suggestions for reducing this burden, should be sent to the Chief Information Officer, U.S. Patent and Trademark Office, U.S. Department of Commerce, P.O. Box 1450, Alexandria, VA 22313-1450. DO NOT SEND FEES OR COMPLETED FORMS TO THIS ADDRESS. **SEND TO: Commissioner for Patents, P.O. Box 1450, Alexandria, VA 22313-1450.** 

 $\label{eq:Rembrandt Wireless} \textbf{Rembrandt Wireless} \text{ If you need assistance in completing the form, call 1-800-PTO-9199 and select option 2.}$ 

Ex. 2012

## **Privacy Act Statement**

The **Privacy Act of 1974 (P.L. 93-579)** requires that you be given certain information in connection with your submission of the attached form related to a patent application or patent. Accordingly, pursuant to the requirements of the Act, please be advised that: (1) the general authority for the collection of this information is 35 U.S.C. 2(b)(2); (2) furnishing of the information solicited is voluntary; and (3) the principal purpose for which the information is used by the U.S. Patent and Trademark Office is to process and/or examine your submission related to a patent application or patent. If you do not furnish the requested information, the U.S. Patent and Trademark Office may not be able to process and/or examine your submission, which may result in termination of proceedings or abandonment of the application or expiration of the patent.

The information provided by you in this form will be subject to the following routine uses:

- The information on this form will be treated confidentially to the extent allowed under the Freedom of Information Act (5 U.S.C. 552) and the Privacy Act (5 U.S.C 552a). Records from this system of records may be disclosed to the Department of Justice to determine whether disclosure of these records is required by the Freedom of Information Act.
- 2. A record from this system of records may be disclosed, as a routine use, in the course of presenting evidence to a court, magistrate, or administrative tribunal, including disclosures to opposing counsel in the course of settlement negotiations.
- A record in this system of records may be disclosed, as a routine use, to a Member of Congress submitting a request involving an individual, to whom the record pertains, when the individual has requested assistance from the Member with respect to the subject matter of the record.
- 4. A record in this system of records may be disclosed, as a routine use, to a contractor of the Agency having need for the information in order to perform a contract. Recipients of information shall be required to comply with the requirements of the Privacy Act of 1974, as amended, pursuant to 5 U.S.C. 552a(m).
- 5. A record related to an International Application filed under the Patent Cooperation Treaty in this system of records may be disclosed, as a routine use, to the International Bureau of the World Intellectual Property Organization, pursuant to the Patent Cooperation Treaty.
- 6. A record in this system of records may be disclosed, as a routine use, to another federal agency for purposes of National Security review (35 U.S.C. 181) and for review pursuant to the Atomic Energy Act (42 U.S.C. 218(c)).
- 7. A record from this system of records may be disclosed, as a routine use, to the Administrator, General Services, or his/her designee, during an inspection of records conducted by GSA as part of that agency's responsibility to recommend improvements in records management practices and programs, under authority of 44 U.S.C. 2904 and 2906. Such disclosure shall be made in accordance with the GSA regulations governing inspection of records for this purpose, and any other relevant (i.e., GSA or Commerce) directive. Such disclosure shall not be used to make determinations about individuals.
- 8. A record from this system of records may be disclosed, as a routine use, to the public after either publication of the application pursuant to 35 U.S.C. 122(b) or issuance of a patent pursuant to 35 U.S.C. 151. Further, a record may be disclosed, subject to the limitations of 37 CFR 1.14, as a routine use, to the public if the record was filed in an application which became abandoned or in which the proceedings were terminated and which application is referenced by either a published application, an application open to public inspection or an issued patent.
- A record from this system of records may be disclosed, as a routine use, to a Federal, State, or local law enforcement agency, if the USPTO becomes aware of a violation or potential violation of law or regulation.

DOCKET NO.: REMB_0109_USCON2

**PATENT** 

#### IN THE UNITED STATES PATENT AND TRADEMARK OFFICE

In Re Application of:

Confirmation No.: 8059 Bremer, Gordon

**Application No.: 13/198,568 Group Art Unit: 2611** 

Filing Date: August 04, 2011 Examiner: Dac V. Ha

For: System and Method of Communication Using at Least Two Modulation Methods

Filed Via EFS

## INFORMATION DISCLOSURE STATEMENT

Pursuant to 37 CFR § 1.56 and in accordance with 37 CFR §§ 1.97-1.98, information relating to the above-identified application is hereby disclosed. Inclusion of information in this statement is not to be construed as an admission that this information is material as that term is defined in 37 CFR § 1.56(b).

#### IDS Filed Under 37 CFR 1.97(b)

In accordance with § 1.97(b), since this Information Disclosure Statement is being filed either within three months of the filing date of the above-identified application, within three months of the date of entry into the national stage of the above identified application as set forth in § 1.491, before the mailing date of a first Office Action on the merits of the above-identified application, or before the mailing date of a first Office Action after the filing of request for continued examination under § 1.114, no additional fee is required.

#### $\boxtimes$ IDS filed Under 37 CFR 1.97(c)

In accordance with § 1.97(c), this Information Disclosure Statement is being filed after the period set forth in § 1.97(b) above but before the mailing date of either a Final Action under § 1.116 or a Notice of Allowance under § 1.311, or before an action that otherwise closes prosecution in the application, therefore:

X The fee of \$180.00 as set forth in \$1.17(p) is attached.

DOCKET	NO.:	<b>REMB</b>	0109	<b>USCON2</b>

## **PATENT**

] <u>ID</u>	S filed	Under	<u>37</u>	<u>CFR</u>	<u> 1.97(</u>	(d)	

In accordance with § 1.97(d), this Information Disclosure Statement is being filed after the mailing date of either a Final Action under § 1.113 or a Notice of Allowance under § 1.311 but before, or simultaneously with, the payment of the Issue Fee, therefore included are: Certification in Accordance with § 1.97(e); and the submission fee of §180.00 as set forth in § 1.17(p).

## **CONTENT OF IDS PURSUANT TO 37 CFR 1.98**

	Copies of reference numbers 1-225 listed on the attached Form PTO-1449 are not required to be submitted pursuant to 37 CFR § 1.98(a)(2)(ii).						
	Copies of reference herewith.	numbers	listed on the at	tached Form PTO-1449 are enclose	d		
	cited by or submitte	d to the U.S	S. Patent and Trademan	ubmitted because they were previously rk Office in patent application number of priority under 35 U.S.C. § 120 has	21		
	foreign priority date CFR § 1.98(b).	references i	is sufficiently earlier th particular month of pu	is not available. However, the year of the available is not an an the effective US filing date and an ablication is not in issue pursuant to 3	ıy		
			LEVANCE OF REFE				
	<u>FULL CI</u>	TATION II	NFORMATION NOT	AVAILABLE			
	_			nformation available and a copy was e relevance of the references is			
Re	ference With	O'' N	D. I				

Rembrandt Wireless

No Date Available

Ex. 2012

Cite No.

Relevance of Document

## REFERENCES IN A LANGUAGE OTHER THAN ENGLISH

The following documents are not in the English language. Accordingly, a concise explanation
of the relevance of the document was incorporated in the specification passages identified
below, the document was identified in a foreign communication as identified below or an
English language counterpart application has been provided as indicated below.

Foreign Language Document Cite N		Pages of Reference in Specification or Relevance of Document

Foreign Language Document	Cite No.	English Language Counterpart	Cite No.

#### **CERTIFICATION IN ACCORDANCE WITH § 1.97(e)**

I hereby certify that:

Each item of information contained in this information disclosure statement was first cited in
any communication from a foreign patent office in a counterpart foreign application not more
than three months prior to the filing of this information disclosure statement.

No item of information contained in this information disclosure statement was cited in a communication from a foreign patent office in a counterpart foreign application, and, to the knowledge of the person signing the certification after making reasonable inquiry, no item of information contained in this information disclosure statement was known to any individual designated in § 1.56(c) more than three months prior to the filing of this information disclosure statement.

## DOCKET NO.: REMB_0109_USCON2

**PATENT** 

Please charge any deficiency or credit any overpayment to Deposit Account No. 50-5519.

Date: October 19, 2012 /Joseph R. Klinicki/

Joseph R. Klinicki Registration No. 68,505

CONDO ROCCIA LLP One Liberty Place, Suite 2200 1650 Market Street Philadelphia, PA 19103 Telephone: (215) 558-5740

Cub attitute for 4440/DTO				Complete if Known		
Substitute for 1449/PTO				Application Number	13/198,568	
1		DISCLOS		Filing Date	August 04, 2011	
STA	rement e	BY APPLIC	CANT	First Named Inventor	Bremer, Gordon	
				Art Unit	2611	
	(use as many she	ets as necessary)		Examiner Name	Dac V. Ha	
Sheet	1	of	12	Attorney Docket Number	REMB_0109_USCON2	

U. S. PUBLICATION AND PATENT DOCUMENTS							
Examiner	Cite No.	Document Number	Publication or Grant Date	Name of Patentee or Applicant of Cited Document			
Initials	Cité No.	Number – Kind Code (if known)	MM-DD-YYYY	Name of Patentee of Applicant of Cited Document			
	1	3,736,528	05-29-1973	Acker et al.			
	2	3,761,840	09-25-1973	Bremer, Gordon F.			
	3	3,970,926	07-20-1976	Rigby et al.			
	4	4,091,422	05-23-1978	Amster Gerald			
	5	4,335,464	06-15-1982	Armstrong et al.			
	6	4,381,546	04-26-1983	Armstrong, Thomas R.			
	7	4,464,767	08-07-1984	Bremer, Gordon			
	8	4,503,545	03-05-1985	Bremer et al.			
	9	4,509,171	04-02-1985	Bremer et al.			
	10	4,516,216	05-07-1985	Armstrong, Thomas R.			
	11	4,525,846	06-25-1985	Bremer et al.			
	12	4,525,847	06-25-1985	Bremer, Gordon			
	13	4,532,640	07-30-1985	Bremer et al.			
	14	4,630,286	12-16-1986	Betts, William L.			
	15	4,645,871	02-24-1987	Bremer et al.			
	16	4,654,807	03-31-1987	Bremer, Gordon			
	17	4,663,766	05-05-1987	Bremer, Gordon			
	18	4,677,625	06-30-1987	Betts et al.			
	19	4,782,498	11-01-1988	Copeland, III, John A.			
	20	4,811,357	03-07-1989	Betts et al.			
	21	4,862,464	08-29-1989	Betts et al.			
	22	4,924,516	05-08-1990	Bremer et al.			
	23	4,926,448	05-15-1990	Kraul et al.			
	24	4,939,748	07-03-1990	Betts et al.			

Examiner	Date
SignatuRembrandt Wireless	Considered

Substitute for 1449/PTO				Complete if Known		
Substitute for 1	1449/PTO			Application Number	13/198,568	
1		DISCLOS		Filing Date	August 04, 2011	
STA	rement e	BY APPLIC	CANT	First Named Inventor	Bremer, Gordon	
				Art Unit	2611	
	(use as many she	ets as necessary)		Examiner Name	Dac V. Ha	
Sheet	2	of	12	Attorney Docket Number	REMB_0109_USCON2	

	U. S. PUBLICATION AND PATENT DOCUMENTS						
Examiner	Cite No.	Document Number	Publication or	Name of Detented on Applicant of Cited Decompant			
Initials	Cite No.	Number – Kind Code (if known)	Grant Date MM-DD-YYYY	Name of Patentee or Applicant of Cited Document			
	25	5,008,903	04-16-1991	Betts et al.			
	26	5,050,536	09-24-1991	Baker, Reginald D.			
	27	5,070,536	12-03-1991	Mahany et al.			
	28	5,081,647 A	01-14-1992	Bremer, Gordon			
	29	5,099,478 A	03-24-1992	Bremer et al.			
	30	5,168,535 A	12-01-1992	Laor, Herzel			
	31	5,206,854 A	04-27-1993	Betts et al.			
	32	5,230,010 A	07-20-1993	Betts et al.			
	33	5,239,306 A	08-24-1993	Siwiak et al.			
	34	5,239,607 A	08-24-1993	da Silva et al.			
	35	5,251,236 A	10-05-1993	Brehmer et al.			
	36	5,251,328 A	10-05-1993	Shaw, David G.			
	37	5,257,396 A	10-26-1993	Auld Jr. et al.			
	38	5,280,503 A	01-18-1994	Betts et al.			
	39	5,311,557 A	05-10-1994	Betts et al.			
	40	5,311,578 A	05-10-1994	Bremer et al.			
	41	5,345,332 A	09-06-1994	daSilva et al.			
	42	5,355,362 A	10-11-1994	Gorshe et al.			
	43	5,373,149 A	12-13-1994	Rasmussen, Kris A.			
	44	5,392,154 A	02-21-1995	Chang et al.			
	45	5,412,651 A	05-02-1995	Gorshe, Steven S.			
	46	5,414,540 A	05-09-1995	Patel et al.			
	47	5,436,930 A	07-25-1995	Bremer et al.			
	48	5,444,704 A	08-22-1995	Henderson et al.			

Examiner	Date
SignatuRembrandt Wireless	Considered

0.1.17.4.6.4440/DT0				Complete if Known		
Substitute for 7	1449/PTO			Application Number	13/198,568	
INFO	RMATION	DISCLOS	SURE	Filing Date	August 04, 2011	
STA ⁻	TEMENT E	BY APPLIC	CANT	First Named Inventor	Bremer, Gordon	
				Art Unit	2611	
	(use as many she	ets as necessary)		Examiner Name	Dac V. Ha	
Sheet	3	of	12	Attorney Docket Number	REMB_0109_USCON2	

	U. S. PUBLICATION AND PATENT DOCUMENTS						
Examiner	Cite No.	Document Number	Publication or	Name of Detentes on Applicant of Cited Decument			
Initials	Cite No.	Number – Kind Code (if known)	Grant Date MM-DD-YYYY	Name of Patentee or Applicant of Cited Document			
	49	5,448,555 A	09-05-1995	Bremer et al.			
	50	5,450,456 A	09-12-1995	Mueller, Andreas			
	51	5,473,675 A	12-05-1995	Chapman et al.			
	52	5,475,713 A	12-12-1995	Bremer et al.			
	53	5,506,866 A	04-09-1996	Bremer et al.			
	54	5,513,212 A	04-30-1996	Bremer, Gordon			
	55	5,513,213 A	04-30-1996	Patel et al.			
	56	5,521,942 A	05-28-1996	Betts et al.			
	57	5,530,718 A	06-25-1996	Gradeler et al.			
	58	5,537,398 A	07-16-1996	Siwiak, Kazimierz			
	59	5,537,411 A	07-16-1996	Plas, Patrick			
	60	5,537,436 A	07-16-1996	Bottoms et al.			
	61	5,540,456 A	07-30-1996	Meier-Burkamp et al.			
	62	5,548,222 A	08-20-1996	Jensen et al.			
	63	5,550,881 A	08-27-1996	Sridhar et al.			
	64	5,559,791 A	09-24-1996	Bremer et al.			
	65	5,559,792 A	09-24-1996	Bottoms et al.			
	66	5,559,810 A	09-24-1996	Gilbert et al.			
	67	5,563,883 A	10-08-1996	Cheng, Alexander L.			
	68	5,570,295 A	10-29-1996	Isenberg et al.			
	69	5,577,087 A	11-19-1996	Furuya, Yukitsuna			
	70	5,602,869 A	02-11-1997	Scott, Robert E.			
	71	5,629,992 A	05-13-1997	Amersfoort et al.			
	72	5,642,379 A	06-24-1997	Bremer, Gordon			

Examiner	Date
SignatuRembrandt Wireless	Considered

Substitute for 1449/PTO				Complete if Known		
Substitute for 1	1449/PTO			Application Number	13/198,568	
		DISCLOS		Filing Date	August 04, 2011	
STA	rement e	BY APPLIC	CANT	First Named Inventor	Bremer, Gordon	
				Art Unit	2611	
	(use as many she	ets as necessary)		Examiner Name	Dac V. Ha	
Sheet	4	of	12	Attorney Docket Number	REMB_0109_USCON2	

	U. S. PUBLICATION AND PATENT DOCUMENTS						
Examiner	Cite No.	Document Number	Publication or	Name of Detented on Applicant of Cited Decompant			
Initials	Cité No.	Number – Kind Code (if known)	Grant Date MM-DD-YYYY	Name of Patentee or Applicant of Cited Document			
	73	5,651,114 A	07-22-1997	Davidson, Jr., Peter Stewart			
	74	5,661,718 A	08-26-1997	Bremer et al.			
	75	5,671,250 A	09-23-1997	Bremer et al.			
	76	5,684,825 A	11-04-1997	Ko, Kenneth David			
	77	5,684,834 A	11-04-1997	Betts et al.			
	78	5,711,012 A	01-20-1998	Bottoms et al.			
	79	5,719,922 A	02-17-1998	Bremer et al.			
	80	5,719,923 A	02-17-1998	Bremer et al.			
	81	5,748,811 A	05-05-1998	Amersfoort et al.			
	82	5,764,699 A	06-09-1998	Needham et al.			
	83	5,793,800 A	08-11-1998	Jylha et al.			
	84	5,805,669 A	09-08-1998	Bingel et al.			
	85	5,805,755 A	09-08-1998	Amersfoort et al.			
	86	5,812,537 A	09-22-1998	Betts et al.			
	87	5,825,517 A	10-20-1998	Antoniades et al.			
	88	5,828,657 A	10-27-1998	Betts et al.			
	89	5,841,500 A	11-24-1998	Patel, Jayantilal			
	90	5,844,944 A	12-01-1998	Betts et al.			
	91	5,859,877 A	01-12-1999	Betts et al.			
	92	5,881,047 A	03-09-1999	Bremer et al.			
	93	5,881,142 A	03-09-1999	Frankel et al.			
	94	5,901,205 A	05-04-1999	Smith et al.			
	95	5,915,003 A	06-22-1999	Bremer et al.			
	96	5,936,949 A	08-10-1999	Pasternak et al.			

Examiner	Date
SignatuRembrandt Wireless	Considered

Substitute for 1449/PTO				Complete if Known		
Substitute for 1	1449/PTO			Application Number	13/198,568	
1		DISCLOS		Filing Date	August 04, 2011	
STA	rement e	BY APPLIC	CANT	First Named Inventor	Bremer, Gordon	
				Art Unit	2611	
	(use as many she	ets as necessary)		Examiner Name	Dac V. Ha	
Sheet	5	of	12	Attorney Docket Number	REMB_0109_USCON2	

	U. S. PUBLICATION AND PATENT DOCUMENTS						
Examiner	Cite No.	Document Number	Publication or Grant Date	Name of Patentee or Applicant of Cited Document			
Initials	Cite No.	Number – Kind Code (if known)	MM-DD-YYYY	Name of Fatentee of Applicant of Cited Document			
	97	5,940,438 A	08-17-1999	Poon et al.			
	98	5,960,400 A	09-28-1999	Bremer, Gordon			
	99	5,963,620 A	10-05-1999	Frankel et al.			
	100	5,999,563 A	12-07-1999	Polley et al.			
	101	6,011,814 A	01-04-2000	Martinez et al.			
	102	6,021,158 A	02-01-2000	Schurr et al.			
	103	6,031,897 A	02-29-2000	Bremer et al.			
	104	6,061,392 A	05-09-2000	Bremer et al.			
	105	6,067,297 A	05-23-2000	Beach, Robert			
	106	6,072,779 A	06-06-2000	Tzannes et al.			
	107	6,075,512 A	06-13-2000	Patel et al.			
	108	6,097,858 A	08-01-2000	Laor, Herzel			
	109	6,097,860 A	08-01-2000	Laor, Herzel			
	110	6,101,299 A	08-08-2000	Laor, Herzel			
	111	6,108,347 A	08-22-2000	Holmquist, Kurt E.			
	112	6,111,936 A	08-29-2000	Bremer, Gordon			
	113	6,125,148 A	09-26-2000	Frodigh et al.			
	114	6,134,245 A	10-17-2000	Scarmalis, John			
	115	6,154,524 A	11-28-2000	Bremer, Gordon			
	116	6,157,680 A	12-05-2000	Betts et al.			
	117	6,160,790 A	12-12-2000	Bremer, Gordon			
	118	6,175,436 B1	01-16-2001	Jackel, Janet L.			
	119	6,185,083 B1	02-06-2001	Mathieu et al.			
	120	6,212,227 B1	04-03-2001	Ko et al.			

Examiner	Date
SignatuRembrandt Wireless	Considered

Substitute for 1449/PTO				Complete if Known		
Substitute for 1	1449/PTO			Application Number	13/198,568	
1		DISCLOS		Filing Date	August 04, 2011	
STA	LEMENT E	BY APPLIC	ANT	First Named Inventor	Bremer, Gordon	
				Art Unit	2611	
	(use as many she	ets as necessary)		Examiner Name	Dac V. Ha	
Sheet	6	of	12	Attorney Docket Number	REMB_0109_USCON2	

	U. S. PUBLICATION AND PATENT DOCUMENTS						
Examiner	Cite No.	Document Number	Publication or	Name of Potentee or Applicant of Cited Decument			
Initials	Cite No.	Number – Kind Code (if known)	Grant Date MM-DD-YYYY	Name of Patentee or Applicant of Cited Document			
	121	6,236,481 B1	05-22-2001	Laor, Herzel			
	122	6,236,717 B1	05-22-2001	Bremer et al.			
	123	6,243,391 B1	06-05-2001	Holmquist, Kurt E.			
	124	6,252,644 B1	06-26-2001	Patel, Jayantilal			
	125	6,272,108 B1	08-07-2001	Chapman, Joseph Quinn			
	126	6,272,154 B1	08-07-2001	Bala et al.			
	127	6,292,281 B1	09-18-2001	Bala et al.			
	128	6,307,653 B1	10-23-2001	Bala et al.			
	129	6,307,893 B1	10-23-2001	Bremer et al.			
	130	6,307,923 B1	10-23-2001	Bremer et al.			
	131	6,320,879 B1	11-20-2001	Bremer, Gordon			
	132	6,320,993 B1	11-20-2001	Laor, Herzel			
	133	6,330,275 B1	12-11-2001	Bremer, Gordon			
	134	6,335,992 B1	01-01-2002	Bala et al.			
	135	6,347,008 B1	02-12-2002	Vodhanel, Richard S.			
	136	6,348,986 B1	02-19-2002	Doucet et al.			
	137	6,408,056 B1	06-18-2002	Bremer et al.			
	138	6,445,733 B1	09-03-2002	Zuranski et al.			
	139	6,470,110 B1	10-22-2002	Lin, Lih Y.			
	140	6,480,645 B1	11-12-2002	Peale et al.			
	141	6,493,475 B1	12-10-2002	Lin, Lih Y.			
	142	6,529,652 B1	03-04-2003	Brener, Igal			
	143	6,535,589 B1	03-18-2003	Nauman et al.			
	144	6,546,090 B1	04-08-2003	Bremer et al.			

Examiner	Date
SignatuRembrandt Wireless	Considered

O hall ta fan A	Substitute for 1449/PTO			Complete if Known		
Substitute for 1	449/PTO			Application Number	13/198,568	
		DISCLOS		Filing Date	August 04, 2011	
STA	LEMENT E	BY APPLIC	CANT	First Named Inventor	Bremer, Gordon	
				Art Unit	2611	
	(use as many she	ets as necessary)		Examiner Name	Dac V. Ha	
Sheet	7	of	12	Attorney Docket Number	REMB_0109_USCON2	

	U. S. PUBLICATION AND PATENT DOCUMENTS						
Examiner	Cite No.	Document Number	Publication or	Name of Detented or Applicant of Cited Decument			
Initials	Cite No.	Number – Kind Code (if known)	Grant Date MM-DD-YYYY	Name of Patentee or Applicant of Cited Document			
	145	6,549,692 B1	04-15-2003	Harel et al.			
	146	6,556,540 B1	04-29-2003	Mawhinney et al.			
	147	6,580,709 B1	06-17-2003	Gorshe et al.			
	148	6,580,785 B2	06-17-2003	Bremer et al.			
	149	6,591,029 B1	07-08-2003	Lin et al.			
	150	6,597,827 B1	07-22-2003	Brener et al.			
	151	6,603,894 B1	08-05-2003	Pu, Chuan			
	152	6,614,838 B1	09-02-2003	Bremer, Gordon			
	153	6,628,857 B1	09-30-2003	Bonadeo et al.			
	154	6,631,119 B1	10-07-2003	Mawhinney et al.			
	155	6,633,693 B1	10-14-2003	Peale et al.			
	156	6,647,058 B1	11-11-2003	Bremer et al.			
	157	6,658,096 B2	12-02-2003	Bremer et al.			
	158	6,671,328 B1	12-30-2003	Poon et al.			
	159	6,690,644 B1	02-10-2004	Gorshe, Steven S.			
	160	6,690,849 B1	02-10-2004	Dadap, Jr. et al.			
	161	6,715,124 B1	03-30-2004	Betts, William L.			
	162	6,744,883 B1	06-01-2004	Bingel et al.			
	163	6,771,740 B1	08-03-2004	Bingel, Thomas J.			
	164	6,775,355 B1	08-10-2004	Bingel et al.			
	165	6,782,094 B1	08-24-2004	Venz et al.			
	166	6,782,096 B1	08-24-2004	Bremer et al.			
	167	6,885,730 B1	04-26-2005	Bremer, Gordon			
	168	6,922,415 B1	07-26-2005	Bremer et al.			

Examiner	Date
SignatuRembrandt Wireless	Considered

O hall ta fan A	Substitute for 1449/PTO			Complete if Known		
Substitute for 1	1449/PTO			Application Number	13/198,568	
		DISCLOS		Filing Date	August 04, 2011	
STA	rement e	BY APPLIC	CANT	First Named Inventor	Bremer, Gordon	
				Art Unit	2611	
	(use as many she	ets as necessary)		Examiner Name	Dac V. Ha	
Sheet	8	of	12	Attorney Docket Number	REMB_0109_USCON2	

	U. S. PUBLICATION AND PATENT DOCUMENTS						
Examiner	Cite No.	Document Number	Publication or	Name of Detented or Applicant of Cited Decument			
Initials	Cite No.	Number – Kind Code (if known)	Grant Date MM-DD-YYYY	Name of Patentee or Applicant of Cited Document			
	169	6,950,444 B1	09-27-2005	Holmquist et al.			
	170	6,970,501 B1	11-29-2005	Bremer et al.			
	171	7,006,445 B1	02-28-2006	Cole et al.			
	172	7,013,421 B2	03-14-2006	Betts, William L.			
	173	7,020,266 B2	03-28-2006	Bremer et al.			
	174	7,023,829 B1	04-04-2006	Holmquist et al.			
	175	7,035,380 B1	04-25-2006	Bingel et al.			
	176	7,046,798 B2	05-16-2006	Betts et al.			
	177	7,058,833 B1	06-06-2006	Bremer et al.			
	178	7,065,205 B1	06-20-2006	Bingel et al.			
	179	7,127,048 B2	10-24-2006	Bremer et al.			
	180	7,130,338 B2	10-31-2006	Bremer et al.			
	181	7,155,016 B1	12-26-2006	Betts et al.			
	182	7,170,867 B2	01-30-2007	O'Toole et al.			
	183	7,248,626 B2	07-24-2007	Bremer, Gordon			
	184	7,272,215 B2	09-18-2007	Bremer et al.			
	185	7,289,604 B2	10-30-2007	Bremer, Gordon			
	186	7,289,610 B2	10-30-2007	Bremer et al.			
	187	7,352,803 B2	04-01-2008	Bremer et al.			
	188	7,471,777 B2	12-30-2008	Bremer et al.			
	189	7,675,965 B2	03-09-2010	Bremer, Gordon			
	190	7,707,446 B2	04-27-2010	Bremer et al.			
	191	7,711,109 B2	05-04-2010	Betts et al.			
	192	7,747,000 B2	06-29-2010	Bremer et al.			

Examiner	Date
SignatuRembrandt Wireless	Considered

Substitute for 1449/PTO				Complete if Known		
Substitute for 1	1449/PTO			Application Number	13/198,568	
INFO	RMATION	I DISCLOS	SURE	Filing Date	August 04, 2011	
STA	TEMENT E	BY APPLIC	CANT	First Named Inventor	Bremer, Gordon	
				Art Unit	2611	
	(use as many she	eets as necessary)		Examiner Name	Dac V. Ha	
Sheet	9	of	12	Attorney Docket Number	REMB_0109_USCON2	

	U. S. PUBLICATION AND PATENT DOCUMENTS							
Examiner	Cito No	Document Number Publication of Grant Date		Name of Patentee or Applicant of Cited Document				
Initials	Cite No.	Number – Kind Code (if known)	MM-DD-YYYY	Name of Fatentee of Applicant of Ched Document				
	193	2001/0022836 A1	09-20-2001	Bremer et al.				
	194	2002/0041662 A1	04-11-2002	Bremer et al.				
	195	2002/0167949 A1	11-14-2002	Bremer et al.				
	196	2003/0039348 A1	02-27-2003	Bremer et al.				
	197	2003/0210773 A1	11-13-2003	Bremer et al.				
	198	2003/0210779 A1	11-13-2003	Bremer et al.				
	199	2004/0013183 A1	01-22-2004	Bremer, Gordon				
	200	2004/0042510 A1	03-04-2004	Bremer et al.				
	201	2004/0052361 A1	03-18-2004	Betts et al.				
	202	2004/0066929 A1	04-08-2004	Bremer et al.				
	203	2004/0081233 A1	04-29-2004	Bremer et al.				
	204	2004/0179662 A1	09-16-2004	Bremer et al.				
	205	2004/0213170 A1	10-28-2004	Bremer, Gordon				
	206	2004/0258236 A1	12-23-2004	Bremer et al.				
	207	2005/0025153 A1	02-03-2005	Bremer et al.				
	208	2005/0074057 A1	04-07-2005	Bremer et al.				
	209	2005/0147158 A1	07-07-2005	Bremer et al.				
	210	2005/0152404 A1	07-14-2005	Holmquist et al.				
	211	2005/0163303 A1	07-28-2005	Bremer et al.				
	212	2005/0180545 A1	08-18-2005	Bremer, Gordon				
	213	2006/0188088 A1	08-24-2006	Bingel et al.				
	214	2006/0193465 A1	08-31-2006	Betts et al.				
	215	2006/0195712 A1	08-31-2006	Bremer et al.				
	216	2007/0047730 A1	03-01-2007	Bremer et al.				

Examiner	Date
SignatuRembrandt Wireless	Considered

Substitute for 1449/PTO				Complete if Known		
				Application Number	13/198,568	
INFORMATION DISCLOSURE				Filing Date	August 04, 2011	
STATEMENT BY APPLICANT			CANT	First Named Inventor	Bremer, Gordon	
				Art Unit	2611	
(use as many sheets as necessary)				Examiner Name	Dac V. Ha	
Sheet	10	of	12	Attorney Docket Number	REMB_0109_USCON2	

	U. S. PUBLICATION AND PATENT DOCUMENTS								
Examiner Cita No.		Document Number	Publication or	Name of Potentias on Applicant of Cited Programment					
Initials	Cite No.	Number – Kind Code (if known)	Grant Date MM-DD-YYYY	Name of Patentee or Applicant of Cited Document					
	217	2007/0047733 A1	03-01-2007	Bremer et al.					
	218	2007/0286187 A1	12-13-2007	Bremer et al.					
	219	2008/0013608 A1	01-17-2008	Bremer, Gordon					
	220	2008/0019432 A1	01-24-2008	Bremer et al.					
	221	2009/0111422 A1	04-30-2009	Bremer et al.					
	222	2009/0262911 A1	10-22-2009	Bremer et al.					
	223	2009/0262912 A1	10-22-2009	Bremer et al.					
	224	2010/0183055 A1	07-22-2010	Bremer, Gordon F.					
	225	2010/0246598 A1	09-30-2010	Bremer et al.					

NON PATENT LITERATURE DOCUMENTS						
Examiner Initials	Cite No.	Include name of the author, title of the article (when appropriate), title of the item (book, magazine, journal, serial, symposium, catalog, etc.), date, page(s), Volume-issue Number(s), publisher, city and/or country where published.	Т			
	226	"Conelrad Emergency Radio Notification System Born in 1951", www.modestoradiomuseum.org, Accessed on December 5, 2010, 2 pages				
	227	Federal Communications Commission(FCC), "Emergency Alert System", Public Safety and Homeland Security Bureau, www.fcc.gov/pshs/services/eas, Accessed on December 5, 2010, 2 pages				
	228	"Specialized Communications Techniques for the Radio Amateur", The American Radio Relay League, Inc., 1975, 1st Edition, Chapter 4, 78-83				
	229	"Specialized Communications Techniques for the Radio Amateur", The American Radio Relay League, Inc., 1975, 1st Edition, Chapter 5, 99-113				
	230	Bates (Ed.), "Broadband Telecommunications Handbook", McGraw-Hill Publishing, NY, 2000, Chapter 9, 128, 129, 131, 132, 133 and 134				
	231	Benson (Ed.), "Television Engineering Handbook", McGraw-Hill Publishers, NY, 1992, 4.14, 4.15, 4.24, 4.34 and 4.35				
	232	Bluetooth®, "Specification of the Bluetooth System, Master Table of Contents & Compliance Requirements", Specification vol. 0, November 4, 2004, V2.0, 1-1230				
	233	Bluetooth®, "Specification of the Bluetooth System, Core", December 1, 1999, V1.0B, 1-1082				

Examiner		Date	
~15114 CAPCE [ ] [ ]	randt Wireless	Considered	
	TOTAL TELEVISION		

Substitute for 1449/PTO				Complete if Known		
				Application Number	13/198,568	
INFO	RMATION	I DISCLOS	SURE	Filing Date	August 04, 2011	
STATEMENT BY APPLICANT			CANT	First Named Inventor	Bremer, Gordon	
				Art Unit	2611	
(use as many sheets as necessary)				Examiner Name	Dac V. Ha	
Sheet	11	of	12	Attorney Docket Number	REMB_0109_USCON2	

		NON PATENT LITERATURE DOCUMENTS
2	234	Bluetooth®, "Specification of the Bluetooth System, Profiles", Specification vol. 2, December 1, 1999, V1.0B, 1-440
2	235	Chorafas (Ed.), "Telephony: Today and Tomorrow", Prentice-Hall, Inc., NJ, 1984, Chapter 15, 191-197
	236	Erickson (Ed.), "Options for Presentation of Multilingual Text: Use of the Unicode Standard", March 14, 1997, 20 pages
	237	Freeman (Ed.), "Telecommunications Systems Engineering: Analog and Digital Network Design", John Wiley and Sons, Inc., NY, 1980, 180
2	238	Goodman (Ed.), "Radio Amateur's Handbook", The American Radio Relay League, Inc., CN, 1965, Chapter 10, 291-295
	239	Green (Ed.), "RTTY Handbook", Tab Books, 1972, Chapter 4, 266-273
	240	IEEE Information Technology, "Wireless LAN Medium Access Control (MAC) and Physical Layer (PHY) Specifications", 1997, 1-466
	241	Jurgen (Ed.), "Digital Consumer Electronics Handbook", McGraw-Hill Publications, NY, 1997, 27.7-27.10
	242	Kuecken (Ed.), "Talking Computers and Telecommunications", Van Nostrand Reinhold Company, Inc., NY, 1983, 32-36
2	243	Margulies (Ed.), "SCSA Book", Telecom Library, Inc., NJ, 1993, Chapter 8, 250
1	244	Martin (Ed.), "Telecommunications and The Computer", Prentice-Hall, Inc., NJ, 2nd Edition, 1976, Chapter 21, 410-423
2	245	Mazda, (Ed.), "Electronics Engineer's Reference Book", 5.sup.th Edition, Butterworth and Company Publishers, London, 1983, 54.5-54.8
2	246	Newton (Ed.), "Newton's Telecom Dictionary", Flatiron Publications, Inc., NY, April 1994, 7th Edition, 9, 363, 364, 426, 427, 428, 429 and 430
2	247	Pallott and Miller, "Implementing Message Priority Polices Over an 802.11 Based Mobile Ad Hoc Network", IEEE, Military Communications Conference, 2001, MILCOM 2001, Communications for Network-Centric Operations: Creating the Information Force, October 28-31, 2001, 2, 860-864
2	248	The National Association for Amateur Radio (ARRL), Radioteletype (RTTY), "Basic Principles and Machines", Chapter 2.1, Book or Journal Title Unknown, Date Unknown, pp. 13 and 14
2	249	The National Association for Amateur Radio (ARRL), Radioteletype (RTTY), "Autostart", Chapter 3.4, "references", Chapter 8, Book or Journal Title Unknown, Date Unknown, pp. 107-111, 183, 185, 186 and 187
	250	Rzeszewski (Ed.), "Color Television", IEEE Press, John Wiley and Sons, Inc, NY, 1983, 3, 8 and 9
	251	Shrader (Ed.), "Electronic Communication", McGraw-Hill Publishers, NY, 1959, 551-555

Examiner	Date
SignatuRembrandt Wireless	Considered

Substitute for 1449/PTO				Complete if Known		
				Application Number	13/198,568	
INFORMATION DISCLOSURE				Filing Date	August 04, 2011	
STATEMENT BY APPLICANT			CANT	First Named Inventor	Bremer, Gordon	
				Art Unit	2611	
(use as many sheets as necessary)		Examiner Name	Dac V. Ha			
Sheet	12	of	12	Attorney Docket Number	REMB_0109_USCON2	

	NON PATENT LITERATURE DOCUMENTS						
252	Shrader (Ed.), "Electronic Communication", McGraw-Hill Publishers, NY, 1959, 519						
253	Third Generation Partnership Project (3GPP)-Technologies Web Page, http://www.3gpp.org/-technologies-, Accessed on February 8, 2011, 2 pages						
254	Vilips (Ed.), "Data Modem: Selection and Evaluation Guide", Artech House, Inc, MA, 1972, Section 1, 3 pages						
255	Wilson et al (Ed.), "The ARRL Handbook for Radio Communications", 64th Edition, The American Radio Relay League, Inc., 1986, Chapter 19, 19-9-19-13						
256	Wilson et al. (Ed.), "The ARRL Handbook for Radio Communications", 85th Edition, The American Radio Relay League, 2008, Chapter 9, 9.32, 9.33 and 9.34						
257	Wilson et al. (Ed.), "The ARRL Handbook for Radio Communications", 64th Edition, The American Radio Relay League Inc., 1986, Chapter 14, 14-13 and 14-14						
258	International Telecommunications Union, Telecommunication Standardization Sector of ITU (ITU-T), Series T: Terminal Equipments and Protocols for Telematic Services, "Procedures for Document Facsimile Transmission in the General Switched Telephone Network", ITU-T Recommendation T.30, July 1996, 176 pages						
259	International Telecommunications Union, The International Telegraph and Telephone Consultative Committee (CCITT), Data Communication Over The Telephone Network, "A 2-Wire Modem for Facsimile Applications with Rates Up to 14 400 bit/s", Recommendation V.17, February 1991, 13 pages						
260	International Telecommunications Union, Telecommunication Standardization Sector of ITU (ITU-T), Series T: Terminal Equipments and Protocols for Telematic Services, "Standardization of Group 3 Facsimile Terminals for Document Transmission", ITU-T Recommendation T.4, July 1996, 60 pages						
261	International Telecommunications Union, Telecommunication Standardization Sector of ITU (ITU-T), Series T: Terminal for Telematic Services, "Standardization of Group 3 Facsimile Terminals for Document Transmission", ITU-T Recommendation T.4-Amendment 1, July 1997, 10 pages						
262	International Telecommunications Union, Telecommunication Standardization Sector of ITU (ITU-T), Series T: Terminals for Telematic Services, "Standardization of Group 3 Facsimile Terminals for Document Transmission", ITU-T Recommendation T.4-Amendment 2, October 1997, 14 pages						
263	International Telecommunications Union, Telecommunication Standardization Sector of ITU (ITU-T), Series T: Terminals for Telematic Services, "Procedures for Document Facsimile Transmission in the General Switched Telephone Network", ITU-T Recommendation T.30-Amendment 1, July 1997, 110 pages						
264	International Telecommunications Union, Telecommunication Standardization Sector of ITU (ITU-T), Series T: Terminals for Telematic Services, "Procedures for Document Facsimile Transmission in the General Switched Telephone Network", ITU-T Recommendation T.30-Amendment 2, October 1997, 18 pages						

Bauminer	Date	
Signatu <b>R</b> embrandt Wireless	Considered	

Electronic Patent Application Fee Transmittal							
Application Number:	13198568						
Filing Date:	04-Aug-2011						
Title of Invention:  System and Method of Communication Using at Least Two Modulation Methods							
First Named Inventor/Applicant Name:	Gordon F. Bremer						
Filer:	Joseph R. Klinicki/Cassandra Katz						
Attorney Docket Number:	Attorney Docket Number: REMB_0109_USCON2						
Filed as Large Entity							
Utility under 35 USC 111(a) Filing Fees							
Description		Fee Code	Quantity	Amount	Sub-Total in USD(\$)		
Basic Filing:							
Pages:							
Claims:							
Claims in excess of 20		1202	21	62	1302		
Miscellaneous-Filing:							
Petition:							
Patent-Appeals-and-Interference:							
Post-Allowance-and-Post-Issuance: Rembrandt Wireless							
Ex. 2012  Extension of Time: v. Rembrandt Wireless Tech	nolo	gies, LP, IPF	R2020-0003	3IPR2020-00	036 Page 00292 <b>097</b>		
Page 292							

Description	Fee Code	Quantity	Amount	Sub-Total in USD(\$)
Extension - 3 months with \$0 paid	1253	1	1290	1290
Miscellaneous:				
Submission- Information Disclosure Stmt	1806	1	180	180
Statutory or terminal disclaimer	1814	2	160	320
	Total in USD (\$)			3092

Electronic Acknowledgement Receipt					
EFS ID:	14029145				
Application Number:	13198568				
International Application Number:					
Confirmation Number:	8059				
Title of Invention:	System and Method of Communication Using at Least Two Modulation Methods				
First Named Inventor/Applicant Name:	Gordon F. Bremer				
Customer Number:	15027				
Filer:	Joseph R. Klinicki/Cassandra Katz				
Filer Authorized By:	Joseph R. Klinicki				
Attorney Docket Number:	REMB_0109_USCON2				
Receipt Date:	19-OCT-2012				
Filing Date:	04-AUG-2011				
Time Stamp:	15:59:38				
Application Type:	Utility under 35 USC 111(a)				

# **Payment information:**

Submitted with Payment	yes
Payment Type	Deposit Account
Payment was successfully received in RAM	\$3092
RAM confirmation Number	2740
Deposit Account	505519
Authorized User	

The Director of the LISPTO is bereby authorized to charge indicated fees and credit any overpayment as follows:

Charge any Additional Fees required under 37 C.F.R. Section 1.19 (Document supply fees)

Charge any Additional Fees required under 37 C.F.R. Section 1.20 (Post Issuance fees)

Charge any Additional Fees required under 37 C.F.R. Section 1.21 (Miscellaneous fees and charges)

# File Listing:

Multipart Description   Start   End	Document Number	Document Description	File Name	File Size(Bytes)/ Message Digest	Multi Part /.zip	Pages (if appl.)
Marnings:           Information:           2         REMB_0109_USCON2_Response_t_to_4-30-12_NFOA_filed_10-10-10-10-10-10-10-10-10-10-10-10-10-1	1	Extension of Time		83633	no	2
Part			.pdf			
REMB_0109_USCON2_Response_t_0=4-9.0-12_NFOA_filed_10-1	Warnings:					
	Information:					
Multipart Description/PDF files in to provide the provided prov	2			149197	yes	21
Production   Pr						
Amendment/Req. Reconsideration—After Non-Final Reject		Mul	tipart Description/PDF files in .	zip description		
Specification   2   5		Document [	Description	Start	Eı	nd
Claims		Amendment/Req. Reconsider	ration-After Non-Final Reject	1		1
Applicant Arguments/Remarks   Made in an Amendment   16		Specifi	cation	2		5
Warnings:           Information:           3         Abstract         REMB_0109_USCON2_Replace mentAbstract.pdf         59417 mono mentAbstract.pdf         no mono mentAbstract.pdf         1           Warnings:           Information:           4         Terminal Disclaimer Filed         REMB_0109_USCON2_Terminal Disclaimer_US8023580.pdf         374306 mono mono mentAbstract.pdf         no mono mentAbstract.pdf         2           Warnings:           Information:         REMB_0109_USCON2_Terminal Disclaimer_US8023580.pdf         374100 mono mono mono mono mono mono mentAbstract.pdf         no mono mono mono mono mono mono mono m		Clai	6	15		
Note		Applicant Arguments/Remai	16	21		
3         Abstract         REMB_0109_USCON2_Replace mentAbstract.pdf         59417         no         1           Warnings:           Information:           4         Terminal Disclaimer Filed         REMB_0109_USCON2_Terminal Disclaimer_US8023580.pdf         374306	Warnings:					
REMB_0109_USCON2_Replace   mentAbstract.pdf   men	Information:					
Marnings:	3 Abstract			59417		
Name			mentAbstract.pdf			ı
4         Terminal Disclaimer Filed         REMB_0109_USCON2_Terminal Disclaimer_US8023580.pdf         374306         no         2           Warnings:           Information:           5         Terminal Disclaimer Filed         REMB_0109_USCON2_Terminal Disclaimer_US6614838.pdf         374100/876696751bca61bcc143bb7e8cf7c 2587f         no         2           Warnings:	Warnings:		•			
4         Terminal Disclaimer Filed         REMB_0109_USCON2_Terminal Disclaimer_US8023580.pdf         no         2           Warnings:           Information:           5         Terminal Disclaimer Filed         REMB_0109_USCON2_Terminal Disclaimer_US6614838.pdf         374100         no         2           Warnings:	Information:					
Disclaimer_US8023580.pdf	4	Terminal Disclaimer Filed				2
Information:  Solution:  Terminal Disclaimer Filed  REMB_0109_USCON2_Terminal Disclaimer_US6614838.pdf  REMB_0109_USCON2_Terminal Disclaimer_US6614838.pdf  REMB_0109_USCON2_Terminal Disclaimer_US6614838.pdf  REMB_0109_USCON2_Terminal Disclaimer_US6614838.pdf	7	Disclaimer_US8023580.p			110	2
5         Terminal Disclaimer Filed         REMB_0109_USCON2_Terminal Disclaimer_US6614838.pdf         374100         no         2           Warnings:	Warnings:					
Terminal Disclaimer Filed  REMB_0109_USCON2_Terminal	Information:					
Disclaimer_US6614838.pdf	5	Terminal Disclaimer Filed		374100	no	2
			Disclaimer_US6614838.pdf			
Information:	Warnings:					
morniquon.	Information:					

Rembrandt Wireless

Ex. 2012

Apple Inc. v. Rembrandt Wireless Technologies, LP, IPR2020-00033 IPR2020-00036 Page 00295 Page 295

6	Transmittal Letter	REMB_0109_USCON2_IDS_Tra	106463	no	4
0	Hansilittal Letter	ns_CR.pdf	f912a3bcb5825b4a1da3ef5c0a7a018c0ffbe 22a	no	
Warnings:			<u>.                                      </u>		
Information	:				
7	Information Disclosure Statement (IDS)	REMB_0109_USCON2_IDS_144	183021	no	12
,	Form (SB08)	9.pdf	57ab627c0e82087840ea998db0ff600f576a 6c21		
Warnings:					
Information	:				
This is not an U	JSPTO supplied IDS fillable form				
8	Fee Worksheet (SB06)	fee-info.pdf	35594	no	2
			67326d18244aae16578422dd477c0d4593 42cd76		
Warnings:					
Information	:				
		Total Files Size (in bytes)	136	5731	

This Acknowledgement Receipt evidences receipt on the noted date by the USPTO of the indicated documents, characterized by the applicant, and including page counts, where applicable. It serves as evidence of receipt similar to a Post Card, as described in MPEP 503.

#### New Applications Under 35 U.S.C. 111

If a new application is being filed and the application includes the necessary components for a filing date (see 37 CFR 1.53(b)-(d) and MPEP 506), a Filing Receipt (37 CFR 1.54) will be issued in due course and the date shown on this Acknowledgement Receipt will establish the filing date of the application.

#### National Stage of an International Application under 35 U.S.C. 371

If a timely submission to enter the national stage of an international application is compliant with the conditions of 35 U.S.C. 371 and other applicable requirements a Form PCT/DO/EO/903 indicating acceptance of the application as a national stage submission under 35 U.S.C. 371 will be issued in addition to the Filing Receipt, in due course.

#### New International Application Filed with the USPTO as a Receiving Office

If a new international application is being filed and the international application includes the necessary components for an international filing date (see PCT Article 11 and MPEP 1810), a Notification of the International Application Number and of the International Filing Date (Form PCT/RO/105) will be issued in due course, subject to prescriptions concerning national security, and the date shown on this Acknowledgement Receipt will establish the international filing date of the application.

Under the Paperwork Reduction Act of 1995, no persons are required to respond to a collection of information unless it displays a valid OMB control number.

PETITION FOR EXTENSION OF TIME UNDE	ğ	ober (Optional) 0109_USCON2				
Application Number 13/198,568	August 4,	2011				
For System and Method of Communication	on Using at Least	Two Mod	dulation Methods			
^{Art Unit} 2611	Examiner Dac V.	На				
This is a request under the provisions of 37 CFR 1.136(a) to extend the	he period for filing a reply in t	he above-identifi	ed application.			
The requested extension and fee are as follows (check time period de	esired and enter the appropri	ate fee below):				
	Fee Small	Entity Fee				
One month (37 CFR 1.17(a)(1))	\$150	\$75	\$			
Two months (37 CFR 1.17(a)(2))	\$570	\$285	\$			
■ Three months (37 CFR 1.17(a)(3)) \$	1,290	\$645	_{\$_} 1290.00			
Four months (37 CFR 1.17(a)(4)) \$	2,010	61,005	\$			
Five months (37 CFR 1.17(a)(5))	2,730	61,365	\$			
Applicant claims small entity status. See 37 CFR 1.27.						
A check in the amount of the fee is enclosed.						
Payment by credit card. Form PTO-2038 is attached.						
The Director has already been authorized to charge fees in t	this application to a Deposit <i>i</i>	Account.				
The Director is hereby authorized to charge any fees which to Deposit Account Number 50-5519	may be required, or credit an 	y overpayment, t	io.			
Payment made via EFS-Web.						
WARNING: Information on this form may become public. Credit credit card information and authorization on PTO-2038.  I am the  applicant/inventor.  assignee of record of the entire interest. See 37 C  attorney or agent of record. Registration number	FR 3.71, 37 CFR 3.73(b) sta					
attorney or agent acting under 37 CFR 1.34. Registration number						
/Joseph R. Klinicki/	October 19, 201	2				
Signature  Joseph R. Klinicki  Typed or printed name	215-558	Date 3-5727 Telephone Numb				
NOTE: This form must be signed in accordance with 37 CFR 1.33. S multiple forms if more than one signature is required, see below*.	iee 37 CFR 1.4 for signature	requirements an	d certifications. Submit			

This collection of information is required by 37 CFR 1.136(a). The information is required to obtain or retain a benefit by the public, which is to file (and by the USPTO to process) an application. Confidentiality is governed by 35 U.S.C. 122 and 37 CFR 1.11 and 1.14. This collection is estimated to take 6 minutes to complete, including gathering, preparing, and submitting the completed application form to the USPTO. Time will vary depending upon the individual case. Any comments on the amount of time you require to complete this form and/or suggestions for reducing this burden should be sent to the Chief information Officer, U.S. Pent and Trademark Office U.S. Department of Commerce, P.O. Box 1450, Alexandria, VA 22313-1450. DO NOT SEND FEES OR COMPLETED FORMS TO THIS ADDRESS OF COMPLETED FORMS.

forms are submitted

Ex. 2012

* Total of 1

### **Privacy Act Statement**

The **Privacy Act of 1974 (P.L. 93-579)** requires that you be given certain information in connection with your submission of the attached form related to a patent application or patent. Accordingly, pursuant to the requirements of the Act, please be advised that: (1) the general authority for the collection of this information is 35 U.S.C. 2(b)(2); (2) furnishing of the information solicited is voluntary; and (3) the principal purpose for which the information is used by the U.S. Patent and Trademark Office is to process and/or examine your submission related to a patent application or patent. If you do not furnish the requested information, the U.S. Patent and Trademark Office may not be able to process and/or examine your submission, which may result in termination of proceedings or abandonment of the application or expiration of the patent.

The information provided by you in this form will be subject to the following routine uses:

- The information on this form will be treated confidentially to the extent allowed under the Freedom of Information Act (5 U.S.C. 552) and the Privacy Act (5 U.S.C 552a). Records from this system of records may be disclosed to the Department of Justice to determine whether disclosure of these records is required by the Freedom of Information Act.
- A record from this system of records may be disclosed, as a routine use, in the course of presenting evidence
  to a court, magistrate, or administrative tribunal, including disclosures to opposing counsel in the course of
  settlement negotiations.
- 3. A record in this system of records may be disclosed, as a routine use, to a Member of Congress submitting a request involving an individual, to whom the record pertains, when the individual has requested assistance from the Member with respect to the subject matter of the record.
- 4. A record in this system of records may be disclosed, as a routine use, to a contractor of the Agency having need for the information in order to perform a contract. Recipients of information shall be required to comply with the requirements of the Privacy Act of 1974, as amended, pursuant to 5 U.S.C. 552a(m).
- A record related to an International Application filed under the Patent Cooperation Treaty in this system of records may be disclosed, as a routine use, to the International Bureau of the World Intellectual Property Organization, pursuant to the Patent Cooperation Treaty.
- A record in this system of records may be disclosed, as a routine use, to another federal agency for purposes
  of National Security review (35 U.S.C. 181) and for review pursuant to the Atomic Energy Act (42 U.S.C.
  218(c)).
- 7. A record from this system of records may be disclosed, as a routine use, to the Administrator, General Services, or his/her designee, during an inspection of records conducted by GSA as part of that agency's responsibility to recommend improvements in records management practices and programs, under authority of 44 U.S.C. 2904 and 2906. Such disclosure shall be made in accordance with the GSA regulations governing inspection of records for this purpose, and any other relevant (i.e., GSA or Commerce) directive. Such disclosure shall not be used to make determinations about individuals.
- 8. A record from this system of records may be disclosed, as a routine use, to the public after either publication of the application pursuant to 35 U.S.C. 122(b) or issuance of a patent pursuant to 35 U.S.C. 151. Further, a record may be disclosed, subject to the limitations of 37 CFR 1.14, as a routine use, to the public if the record was filed in an application which became abandoned or in which the proceedings were terminated and which application is referenced by either a published application, an application open to public inspection or an issued patent.
- 9. A record from this system of records may be disclosed, as a routine use, to a Federal, State, or local law enforcement agency, if the USPTO becomes aware of a violation or potential violation of law or regulation.

Under the Paperwork Reduction Act of 1995, no persons are required to respond to a collection of information unless it displays a valid OMB control number.

# TERMINAL DISCLAIMER TO OBVIATE A DOUBLE PATENTING

Docket Number (Optional)

REJECTION OVER A "PRIOR" PATENT	REMB_0109_05CON2						
In re Application of: Gordon F. Bremer							
Application No.: 13/198,568							
Filed: 08-04-2011							
For: System and Method of Communication Using at Least Two Modulation Methods							
The owner*, Rembrandt Wireless Technologies, LP , of 100 percent interest in the except as provided below, the terminal part of the statutory term of any patent granted on the instant at the expiration date of the full statutory term of <b>prior patent</b> No. 8,023,580 as the term of so by any terminal disclaimer. The owner hereby agrees that any patent so granted on the instant applicated during such period that it and the <b>prior patent</b> are commonly owned. This agreement runs with any patent is binding upon the grantee, its successors or assigns.	pplication which would extend beyond aid <b>prior patent</b> is presently shortened tion shall be enforceable only for and						
In making the above disclaimer, the owner does not disclaim the terminal part of the term of any patent would extend to the expiration date of the full statutory term of the <b>prior patent</b> , "as the term of said <b>pri</b> terminal disclaimer," in the event that said <b>prior patent</b> later:  expires for failure to pay a maintenance fee; is held unenforceable; is found invalid by a court of competent jurisdiction; is statutorily disclaimed in whole or terminally disclaimed under 37 CFR 1.321; has all claims canceled by a reexamination certificate; is reissued; or is in any manner terminated prior to the expiration of its full statutory term as presently shorter	or patent is presently shortened by any						
Check either box 1 or 2 below, if appropriate.							
1. For submissions on behalf of a business/organization (e.g., corporation, partnership, university etc.), the undersigned is empowered to act on behalf of the business/organization.	, government agency,						
I hereby declare that all statements made herein of my own knowledge are true and that all s belief are believed to be true; and further that these statements were made with the knowledge that wi made are punishable by fine or imprisonment, or both, under Section 1001 of Title 18 of the United Statements may jeopardize the validity of the application or any patent issued thereon.	llful false statements and the like so						
2. The undersigned is an attorney or agent of record. Reg. No. 68,505							
/Joseph R. Klinicki/	October 19, 2012						
Signature	Date						
Joseph R. Klinicki							
Typed or printed name							
	215-558-5740						
	Telephone Number						
Terminal disclaimer fee under 37 CFR 1.20(d) included.	Terminal disclaimer fee under 37 CFR 1.20(d) included.						
WARNING: Information on this form may become public. Credit card inform be included on this form. Provide credit card information and authorization							
*Statement under 37 CFR 3.73(b) is required if terminal disclaimer is signed by the assignee (owner). Form PTO/SB/96 may be used for making this certification. See MPEP § 324.							

This collection of information is required by 37 CFR 1.321. The information is required to obtain or retain a benefit by the public which is to file (and by the USPTO to process) an application. Confidentiality is governed by 35 U.S.C. 122 and 37 CFR 1.11 and 1.14. This collection is estimated to take 12 minutes to c omplete, including gathering, preparing, and submitting the completed application form to the USPTO. Time will vary depending upon the individual case. Any comments on the amount of time you require to complete this form and/or suggestions for reducing this burden, should be sent to the Chief Information Officer, U.S. Patent and Trademark Office, U.S. Department of Commerce, P.O. Box 1450, Alexandria, VA 22313-1450. DO NOT SEND FEES OR COMPLETED FORMS TO THIS ADDRESS. **SEND TO: Commissioner for Patents, P.O. Box 1450, Alexandria, VA 22313-1450.** 

Ex. 2012

 $\label{eq:Rembrandt Wireless} \textbf{Rembrandt Wireless} \text{ If you need assistance in completing the form, call 1-800-PTO-9199 and select option 2}.$ 

## Privacy Act Statement

The **Privacy Act of 1974 (P.L. 93-579)** requires that you be given certain information in connection with your submission of the attached form related to a patent application or patent. Accordingly, pursuant to the requirements of the Act, please be advised that: (1) the general authority for the collection of this information is 35 U.S.C. 2(b)(2); (2) furnishing of the information solicited is voluntary; and (3) the principal purpose for which the information is used by the U.S. Patent and Trademark Office is to process and/or examine your submission related to a patent application or patent. If you do not furnish the requested information, the U.S. Patent and Trademark Office may not be able to process and/or examine your submission, which may result in termination of proceedings or abandonment of the application or expiration of the patent.

The information provided by you in this form will be subject to the following routine uses:

- The information on this form will be treated confidentially to the extent allowed under the Freedom of Information Act (5 U.S.C. 552) and the Privacy Act (5 U.S.C 552a). Records from this system of records may be disclosed to the Department of Justice to determine whether disclosure of these records is required by the Freedom of Information Act.
- 2. A record from this system of records may be disclosed, as a routine use, in the course of presenting evidence to a court, magistrate, or administrative tribunal, including disclosures to opposing counsel in the course of settlement negotiations.
- A record in this system of records may be disclosed, as a routine use, to a Member of Congress submitting a request involving an individual, to whom the record pertains, when the individual has requested assistance from the Member with respect to the subject matter of the record.
- 4. A record in this system of records may be disclosed, as a routine use, to a contractor of the Agency having need for the information in order to perform a contract. Recipients of information shall be required to comply with the requirements of the Privacy Act of 1974, as amended, pursuant to 5 U.S.C. 552a(m).
- 5. A record related to an International Application filed under the Patent Cooperation Treaty in this system of records may be disclosed, as a routine use, to the International Bureau of the World Intellectual Property Organization, pursuant to the Patent Cooperation Treaty.
- 6. A record in this system of records may be disclosed, as a routine use, to another federal agency for purposes of National Security review (35 U.S.C. 181) and for review pursuant to the Atomic Energy Act (42 U.S.C. 218(c)).
- 7. A record from this system of records may be disclosed, as a routine use, to the Administrator, General Services, or his/her designee, during an inspection of records conducted by GSA as part of that agency's responsibility to recommend improvements in records management practices and programs, under authority of 44 U.S.C. 2904 and 2906. Such disclosure shall be made in accordance with the GSA regulations governing inspection of records for this purpose, and any other relevant (i.e., GSA or Commerce) directive. Such disclosure shall not be used to make determinations about individuals.
- 8. A record from this system of records may be disclosed, as a routine use, to the public after either publication of the application pursuant to 35 U.S.C. 122(b) or issuance of a patent pursuant to 35 U.S.C. 151. Further, a record may be disclosed, subject to the limitations of 37 CFR 1.14, as a routine use, to the public if the record was filed in an application which became abandoned or in which the proceedings were terminated and which application is referenced by either a published application, an application open to public inspection or an issued patent.
- A record from this system of records may be disclosed, as a routine use, to a Federal, State, or local law enforcement agency, if the USPTO becomes aware of a violation or potential violation of law or regulation.

**Application No.:** 13/198,568

Office Action Dated: April 30, 2012

### IN THE UNITED STATES PATENT AND TRADEMARK OFFICE

In re Application of:
Gordon F. Bremer

Confirmation No.: 8059

Application No.: 13/198,568 Group Art Unit: 2611
Filing Date: August 4, 2011 Examiner: Dac V. Ha

For: System and Method of Communication Using at Least Two Modulation

Methods

Mail Stop Amendment Commissioner for Patents P.O. Box 1450 Alexandria, VA 22313-1450

Sir:

## REPLY PURSUANT TO 37 CFR § 1.111

In response to the Official Action dated **April 30, 2012**, reconsideration is respectfully requested in view of the amendments and/or remarks as indicated below:

1		
	$\boxtimes$	Amendments to the Specification begin on page 2 of this paper.
	$\boxtimes$	<b>Amendments to the Claims</b> are reflected in the listing of the claims which begins on page 6 of this paper.
		Amendments to the Drawings begin on page of this paper and include an attached replacement sheet.
	$\boxtimes$	Remarks begin on page 16 of this paper.
		The Commissioner is hereby authorized to charge any fee deficiency, charge any additional fees, or credit any overpayment of fees, associated with this application in connection with this filing, or any future filing, submitted to the U.S. Patent and Trademark Office during the pendency of this application, to Deposit

Account No. 50-5519.

**Application No.:** 13/198,568 **Office Action Dated:** April 30, 2012

#### **Amendments to the Specification:**

Please replace the Summary section, which corresponds to paragraphs [0008] – [0012] of the specification, as follows:

[0008] The present invention disclosed herein includes methods and systems for communication of data according to a communications method in which a master transceiver communicates with one or more slave transceivers according to a master/slave relationship. Communication from the one or more slave transceivers may be in response to a communication from the master to at least one of the one or more slave transceivers. Example communication methods may include transmitting at least a first message, which may be low data rate message, of a plurality of data messages. The plurality of data messages may be transmitted over a communication medium from the master transceiver to the one or more slave transceivers. The first message may include first information, and the first information may be modulated according to a first modulation method. The first message may include second information. The second information may be modulated according to the first modulation method. The second information may comprise lower data rate data, for example low data rate application data. The first message may include first message address data that may be indicative of an identity of one of the one or more slave transceivers as an intended destination of the second information. Example communication methods may include transmitting a second message, which may be a high data rate message, of the plurality of data messages. The second message may comprise third information (e.g., first information of the second message/high data rate message), and the third information may be modulated according to the first modulation method. The third information may be indicative of an impending change in modulation to a second modulation method for transmission of fourth information (e.g., second information of the second message/high data rate message). The second message may comprise the fourth information, and the fourth information may be transmitted after transitioning from the first modulation method to the second modulation method. The fourth information may be modulated according to the second modulation method. The second modulation method may be of a different type than the first modulation method. The fourth information may comprise higher data rate data, for example Internet access application data. The fourth information may be intended for a

**Application No.:** 13/198,568

Office Action Dated: April 30, 2012

single slave transceiver of the one or more slave transceivers. The higher data rate data may be transmitted at a higher data rate than the low data rate application data. The second message may indicate an identity of the single slave transceiver as being an intended destination of the fourth information using second message address data included in the second message.

[0008] The present invention disclosed herein includes communication systems, devices, and methods. For example, a device may be capable of communicating according to a master/slave relationship in which a communication from a slave to a master occurs in response to a communication from the master to the slave. The device may include a transceiver in the role of the master for sending transmissions modulated using at least two types of modulation methods, for example a first modulation method and a second modulation method. The first modulation method may be of a different type than the second modulation method. The transmissions may be groups of transmission sequences. A group may be structured with a first portion and a payload portion. First information in the first portion may indicate which of the first modulation method or the second modulation method is used for modulating second information in the payload portion. The transmissions may be addressed for an intended destination of the payload portion. First information in a transmission that includes an address for an intended destination may include a first sequence in the first portion that is modulated according to the first modulation method and that indicates an impending change from the first modulation method to the second modulation method. Second information in a transmission that includes an address for an intended destination may include a second sequence in the payload portion that is modulated according to the second modulation method. The second sequence may be transmitted after the first sequence.

[0009] The present invention has many advantages, a few of which are delineated hereafter as merely examples.

[0010] One advantage of the present invention is that it provides to the use of a plurality of modem modulation methods on the same communication medium.

[0011] Another advantage of the present invention is that a master transceiver can communicate seamlessly with tributary transceivers or modems using incompatible modulation methods.

**Application No.:** 13/198,568

Office Action Dated: April 30, 2012

[0012] Other features and advantages of the present invention will become apparent to one with skill in the art upon examination of the following drawings and detailed description. It is intended that all such additional features and advantages be included herein within the scope of the present invention.

Please amend paragraph [0034] of the specification as follows:

[0034] To switch from type A modulation to type B modulation, master transceiver 64 transmits a training sequence 106 to type A tribs 66a in which these tribs are notified of an impending change to type B modulation. The switch to type B modulation could be limited according to a specific time interval or for the communication of a particular quantity of data. After notifying the type A tribs 66a of the change to type B modulation, master transceiver 64, using type B modulation, transmits data along with an address in sequence 108, which is destined for a particular type B trib 66b. In an example, embedded modulation permits a secondary modulation to replace the usual primary modulation for a user data segment located after a primary training sequence. For example, master transceiver 64 may change to modulation Type B and may convey user information to type B trib 66b. The type B trib 66b targeted by the master transceiver 64 will transition to state 112 as shown in FIG. 6 upon detecting its own address where it processes the data transmitted in sequence 108.

Please amend paragraphs [0039] of the specification as follows:

[0039] After completing transmission sequence 132, which may include a user data segment transmitted using the usual primary (e.g., type A) modulation, master transceiver 64 transmits a trailing sequence 134 using type A modulation signifying the end of the current communication session. If master transceiver 64 has not transmitted a poll request to the type A trib 66a in sequence 132, then the type A trib 66a that was in communication with the master transceiver 64 will return to state 122 after receiving trailing sequence 134.

Please amend the Abstract as shown below. A clean version of the amended Abstract has also been included on a separate sheet that is submitted herewith the present response.

**Application No.:** 13/198,568

Office Action Dated: April 30, 2012

A device may be capable of communicating using at least two type types of modulation methods. Methods and systems are provided for communication of data according to a communications method in which The device may include a transceiver capable of acting as a master transceiver communicates with one or more slave transceivers according to a master/slave relationship in which communication from a slave to a master occurs in response to communication from the master to the slave. A first data message may include first information and second information that are modulated according to a first modulation method. The second information may include lower data rate data. A second data message may include third information that may be The master transceiver may send transmissions structured with a first portion and a payload portion. Information in the first portion may be modulated according to a the first modulation method and that may indicate an impending change to a second modulation method., which is The second modulation method may be used for transmitting fourth information, and the fourth information may be included in the second message the payload portion. The discrete transmissions may be addressed for an intended destination of the payload portion. The fourth information may include higher data rate data, for example Internet access data.

**Application No.:** 13/198,568

Office Action Dated: April 30, 2012

This listing of claims will replace all prior versions, and listings, of claims in the application.

## **Listing of Claims:**

1-20. (Cancelled)

(New) A method for a master transceiver to communicate with one or more slave 21. transceivers according to a master/slave relationship, the method comprising:

transmitting at least a first message of a plurality of data messages, the plurality of data messages being transmitted over a communication medium from the master transceiver to the one or more slave transceivers, wherein transmitting at least the first message of the plurality of data messages comprises:

transmitting first information, the first information being transmitted as part of the first message and being modulated according to a first modulation method, and

transmitting second information, the second information being transmitted as part of the first message and being modulated according to the first modulation method, wherein the second information comprises lower data rate data, and said first message includes first message address data that is indicative of an identity of one of the one or more slave transceivers as an intended destination of the second information; and transmitting a second message of the plurality of data messages, wherein transmitting the second message of the plurality of data messages comprises:

transmitting third information, the third information being transmitted as part of the second message and being modulated according to the first modulation method, wherein the third information comprises at least information that is indicative of an impending change in modulation to a second modulation method for transmission of fourth information that is included in the second message, and

transmitting the fourth information, the fourth information being transmitted as part of the second message and being transmitted after transmission of the third information, the fourth information being modulated according to the second modulation method, the second modulation method being of a different type than the first modulation

**Application No.:** 13/198,568

Office Action Dated: April 30, 2012

method, wherein the fourth information comprises higher data rate data intended for a single slave transceiver of the one or more slave transceivers, the higher data rate data is transmitted at a higher data rate than the lower data rate data, and the second message indicates that the single slave transceiver is an intended destination of the fourth information that is included in the second message using second message address data included in the second message.

22. (New) The method as in claim 21, wherein the communication medium supports a multi-point communication network communication architecture.

23. (New) The method as in claim 21, wherein the first message of the plurality of data messages is transmitted before the second message of the plurality of data messages.

24. (New) The method as in claim 21, wherein the first message of the plurality of data messages is transmitted after the second message of the plurality of data messages.

25. (New) The method as in claim 21, further comprising transmitting additional data modulated according to the first modulation method after transmitting the fourth information.

26. (New) The method of claim 21, further comprising providing a high data rate application, wherein transmission of the fourth information comprises communicating for the high data rate application.

27. (New) The method as in claim 26, wherein the high data rate application is an Internet access application.

28. (New) The method of claim 21, further comprising providing a low data rate application, wherein transmission of the second information comprises communicating for the low data rate application.

**Application No.:** 13/198,568

Office Action Dated: April 30, 2012

29. (New) The method of claim 28, wherein the low data rate application is selected

from the group consisting of: power monitoring and control applications.

30. (New) The method as in claim 21, further comprising receiving by the master

transceiver, after the transmitting of the second message, data from the single slave transceiver of

the one or more slave transceivers modulated according to the second modulation method.

31. (New) The method as in claim 30, wherein the data from the single slave

transceiver is received in response to a request sent from the master transceiver to the single

slave transceiver, the request indicating that the master transceiver requests data from the single

slave transceiver.

32. (New) The method as in claim 21, wherein lower data rate data comprises user

data.

(New) The method as in claim 21, wherein higher data rate data comprises user 33.

data.

34. (New) The method as in claim 21, wherein the plurality of data messages are a

plurality of user data messages.

35. (New) The method as in claim 34, wherein each of the plurality of user data

messages comprises message-specific first information and message-specific second

information, and for each of the plurality of user data messages:

the message-specific first information is modulated according to the first modulation

method and the message-specific first information indicates whether the message-specific second

information will be modulated using a different type of modulation method than is used for the

message-specific first information; and

**Application No.:** 13/198,568

Office Action Dated: April 30, 2012

the user data message indicates that a message-specific slave transceiver from among the one or more slave transceivers is an intended destination of the message-specific second information.

36. (New) The method as in claim 35, wherein:

for the first message, the message-specific first information comprises the first information and the message-specific second information comprises the second information; and for the second message, the message-specific first information comprises the third

information and the message-specific second information comprises the fourth information.

- 37. (New) The method as in claim 35, wherein the message-specific first information is indicative of whether the message-specific second information will be modulated according to the first modulation method or the second modulation method.
- 38. (New) The method as in claim 21, further comprising transmitting a third message of the plurality of data messages, wherein transmitting the third message comprises:

transmitting fifth information, the fifth information being transmitted as part of the third message and being modulated according to the first modulation method, wherein the fifth information is indicative of an impending change in modulation to the second modulation method for transmission of sixth information that is included the third message; and

transmitting the sixth information, the sixth information being transmitted as part of the third message and being transmitted after transitioning from the first modulation method to the second modulation method, the sixth information being modulated according to the second modulation method, wherein the sixth information comprises additional higher data rate data intended for an individual slave transceiver of the one or more slave transceivers, the third message indicates an identity of the individual slave transceiver of the one or more slave transceivers as being an intended destination of the sixth information that is included in the third message using third message address data included in the third message.

**Application No.:** 13/198,568

Office Action Dated: April 30, 2012

39. (New) The method as in claim 38, where the transmitting of the third message

occurs after the transmitting of the first message and after the transmitting of the second

message.

40. (New) The method as in claim 38, wherein the single slave transceiver and the

individual slave transceiver are the same slave transceiver.

41. (New) The method as in claim 21, wherein the first information that is included

in the first message comprises the first message address data.

42. (New) A method for implementing an Internet access application by providing

communication of Internet access application data according to a communications method in

which a master transceiver communicates with one or more slave transceivers according to a

master/slave relationship, wherein communication from the one or more slave transceivers is in

response to a communication from the master to at least one of the one or more slave

transceivers, the communications method comprising:

transmitting at least a low data rate message of a plurality of data messages, the plurality

of data messages being transmitted over a communication medium from the master transceiver to

the one or more slave transceivers, each of the plurality of data messages comprising first data

and second data, wherein the low data rate message comprises:

first information of the low data rate message, the first information of the low data

rate message being modulated according to a first modulation method, wherein the first

information included in the low data rate message comprises addressing information for

an intended destination of second information that is included in the low data rate

message, and

the second information of the low data rate message, the second information of

the low data rate message being modulated according to the first modulation method,

wherein the second information of the low data rate message comprises low data rate

application data, and said low data rate message includes low data rate message address

**Application No.:** 13/198,568

Office Action Dated: April 30, 2012

data indicative of an identity of one of the one or more slave transceivers as an intended destination of the second information of the low data rate message; and

transmitting a high data rate message of the plurality of data messages, wherein the high data rate message of the plurality of data messages comprises:

first information of the high data rate message, the first information of the high data rate message being modulated according to the first modulation method, wherein the first information of the high data rate message is indicative of an impending change in modulation to a second modulation method for transmission of second information of the high data rate message, and

the second information of the high data rate message, the second information of the high data rate message being transmitted after transitioning from the first modulation method to the second modulation method, the second information of the high data rate message being modulated according to the second modulation method, the second modulation method being of a different type than the first modulation method, wherein the second information of the high data rate message comprises Internet access application data intended for a single slave transceiver of the one or more slave transceivers, the Internet access application data is transmitted at a higher data rate than the low data rate application data, and the high data rate message indicates an identity of the single slave transceiver as being an intended destination of the second information of the high data rate message using high data rate message address data included in the high data rate message.

- 43. (New) The method as in claim 42, wherein the communication medium supports a multi-point communication network communication architecture.
- 44. (New) The method as in claim 42, wherein the low data rate message is transmitted before the high data rate message.

**Application No.:** 13/198,568

Office Action Dated: April 30, 2012

45. (New) The method as in claim 42, wherein the low data rate message is

transmitted after the high data rate message.

46. (New) The method as in claim 42, further comprising transmitting data

modulated according to the first modulation method after transmitting the second information of

the high data rate message.

47. (New) The method as in claim 42, wherein transmission of the second

information of the high data rate message comprises communicating for the Internet access

application.

48. (New) The method of claim 42, further comprising providing a low data rate

application, wherein transmission of the second information of the low data rate message

comprises communicating for the low data rate application.

49. (New) The method of claim 42, wherein the low data rate application is selected

from the group consisting of: power monitoring and control applications.

50. (New) The method as in claim 42, further comprising receiving slave transceiver

data from the single slave transceiver of the one or more slave transceivers, wherein the slave

transceiver data is modulated according to the second modulation method and is received after

the transmitting of the high data rate message.

51. (New) The method as in claim 50, wherein the slave transceiver data is received

in response to a request sent from the master transceiver to the single slave transceiver, the

request indicating that the master transceiver requests data from the single slave transceiver.

52. (New) The method as in claim 42, wherein the low data rate application data

comprises user data.

**Application No.:** 13/198,568

Office Action Dated: April 30, 2012

53. (New) The method as in claim 42, wherein the Internet access application data

comprises user data.

54. (New) The method as in claim 42, wherein the plurality of data messages are a

plurality of user data messages.

55. (New) The method as in claim 54, wherein each of the plurality of user data

messages comprises message-specific first information and message-specific second

information, and for each of the plurality of user data messages:

the message-specific first information is modulated according to the first modulation

method and the message-specific first information indicates whether the message-specific second

information will be modulated using a different type of modulation method than is used for the

message-specific first information; and

the user data message indicates that a message-specific slave transceiver from among the

one or more slave transceivers is an intended destination of the message-specific second

information.

56. (New) The method as in claim 56, wherein:

for the low data rate message, the message-specific first information comprises the first

information of the low data rate message and the message-specific second information comprises

the second information of the low data rate message; and

for the high data rate message, the message-specific first information comprises the first

information of the high data rate message and the message-specific second information

comprises the second information of the high data rate message.

57. (New) The method as in claim 56, wherein the message-specific first information

is indicative of whether the message-specific second information will be modulated according to

the first modulation method or the second modulation method.

**Application No.:** 13/198,568

Office Action Dated: April 30, 2012

58. (New) The method as in claim 42, further comprising transmitting a second high data rate message of the plurality of data messages, wherein transmitting the second high data rate message comprises:

transmitting first information of the second high data rate message, the first information of the high data rate message being modulated according to the first modulation method, wherein the first information of the second high data rate message is indicative of an impending change in modulation to the second modulation method for transmission of second information of the second high data rate message; and

transmitting the second information of the second high data rate message, the second information of the high data rate message being transmitted after transitioning from the first modulation method to the second modulation method, the second information of the second high data rate message being modulated according to the second modulation method, wherein the second information of the high data rate message comprises additional Internet access application data intended for an individual slave transceiver of the one or more slave transceivers, the additional Internet access application data is transmitted at a higher data rate than the low data rate application data, and the high data rate message indicating an identity of the individual slave transceiver as being an intended destination of the second information of the second high data rate message using second high data rate message address data included in the second high data rate message.

- 59. (New) The method as in claim 58, wherein the single slave transceiver and the individual slave transceiver are the same slave transceiver.
- 60. (New) A system configured to communicate with one or more slave transceivers according to a master/slave relationship, the system including the master in the master/slave relationship wherein communication from the one or more slave transceivers is in response to a communication from the master to at least one of the one or more slave transceivers, the system comprising:

**Application No.:** 13/198,568

Office Action Dated: April 30, 2012

an Internet access application;

a transmitter configured to transmit at least a low data rate message of a plurality of data messages, the plurality of data messages being transmitted over a communication medium, the communication medium being between the system and the one or more slave transceivers, wherein the low data rate message comprises:

first information of the low data rate message, the first information of the low data rate message being modulated according to a first modulation method, wherein the first information included in the low data rate message comprises addressing information for an intended destination of second information that is included in the low data rate message, and

the second information of the low data rate message, the second information of the low data rate message being modulated according to the first modulation method, wherein the second information of the low data rate message comprises lower data rate data, and said low data rate message includes low data rate message address data indicative of an identity of one of the one or more slave transceivers as an intended destination of the second information of the low data rate message; and

the transmitter being further configured to transmit at least a high data rate message of the plurality of data messages, wherein at least the high data rate message of the plurality of data messages comprises:

first information of a high data rate message, the first information of the high data rate message being modulated according to the first modulation method, wherein the first information of the high data rate message is indicative of an impending change in modulation to a second modulation method for transmission of second information of the high data rate message, and

the second information of the high data rate message, the second information of the high data rate message being transmitted after transitioning from the first modulation method to the second modulation method, the second information of the high data rate message being modulated according to the second modulation method, the second modulation method being of a different type than the first modulation method, wherein

**Application No.:** 13/198,568

Office Action Dated: April 30, 2012

the second information of the high data rate message comprises higher data rate data intended for a single slave transceiver of the one or more slave transceivers, the higher data rate data is transmitted at a higher data rate than the lower data rate data, and the high data rate message indicates an identity of the single slave transceiver as being an intended destination of the second information of the high data rate message.

61. (New) The system of claim 56, wherein the second information of the high data rate message comprises data provided by the Internet access application.

**Application No.:** 13/198,568 Office Action Dated: April 30, 2012

# **REMARKS**

Upon entering the foregoing amendments, claims 21-61 will be pending in the present application, of which claims 21, 42, and 60 are independent. Claims 1-20 have been cancelled. Claims 21-61 are new. Support for the new claims can be found throughout the application, for example in at least paragraphs [0029] – [0040].

#### Amendments to the specification

Applicant has made certain amendments to paragraphs [0034] and [0039] of the specification. Applicant submits that the amendments contain no new matter. For example, support for the amendments to paragraphs [0034] and [0039] can be found throughout the asfiled application, for example in paragraphs [0023] or [0040]. Additionally, support for the amendments to the specification can be found throughout U.S. Provisional Application No. 60/067,562 ("the Provisional"), which is claimed as a priority document by the present application and is incorporated by reference therein.

For example, Applicant has amended paragraph [0034] to recite that "[i]n an example, embedded modulation permits a secondary modulation to replace the usual primary modulation for a user data segment located after a primary training sequence. For example, master transceiver 64 may change to modulation Type B and may convey user information to type B trib 66b." Similarly, Applicant has amended paragraph [0039] to recite "after completing transmission sequence 132, which may include a user data segment transmitted using the usual primary (e.g., type A) modulation ..." Support for these amendments can be found at least in page 4, lines 4-5 of the Provisional ("Embedded modulation permits a secondary modulation to replace the usual primary modulation user data segment normally located after the primary training sequence..."), page 4, lines 15-16 ("changes to modulation Type B and conveys user information (perhaps a stipulated amount) and likely a trib address), or page 4, line 29 ("receive the Type B user information which will usually contains [sic] addressing for a particular trib"). As such, Applicants respectfully request that the amendments to paragraphs [0034] and [0039] be entered by the examiner.

**Application No.:** 13/198,568

Office Action Dated: April 30, 2012

Applicant has included a replacement summary section and a replacement abstract. The MPEP suggests that the applicant modify the brief summary of the invention and restrict the descriptive subject matter "so as to be in harmony with the claims." *MPEP 1302.01*, General Review of Disclosure. Accordingly, the replacement summary section and the replacement abstract are meant to ensure the replacement sections are in harmony with the pending claims. Applicant respectfully submits that the replacement summary section and the replacement abstract are fully supported in the as-filed application, for example in at least paragraphs [0029] – [0040]. Therefore, Applicant respectfully requests that the replacement summary section and the replacement abstract be entered in the present application.

#### **Double Patenting**

Claims 1, 2, and 9-16 stand rejected on the ground of nonstatutory obviousness-type double patenting as allegedly being unpatentable over claims 1-5 and 7-10 of U.S. Patent No. 8,023,580. Claims 1, 2, 9-11, 13-15, and 19-20 stand rejected on the ground of nonstatutory obviousness-type double patenting as allegedly being unpatentable over claims 40-47 of U.S. Patent No. 8,023,580. Claims 3-8 stand rejected on the ground of nonstatutory obviousness-type double patenting as allegedly being unpatentable over claims 1 and 40 of U.S. Patent No. 8,023,580. Claim 17 stands rejected on the ground of nonstatutory obviousness-type double patenting as allegedly being unpatentable over claim 1 of U.S. Patent No. 8,023,580 in view of U.S. Patent No. 6,208,663 to Schramm (*et al.* "Schramm"). Claims 1 and 2 stand rejected on the ground of nonstatutory obviousness-type double patenting as allegedly being unpatentable over claim 1 of U.S. Patent No. 6,614,838. Claim 17 stands rejected on the ground of nonstatutory obviousness-type double patenting as allegedly being unpatentable over claim 1 of U.S. Patent No. 6,614,838 in view of Schramm.

Applicant respectfully submits that the cancellation of claims 1-20 render moot the double patenting rejection raised in the Office Action. However, in an effort to avoid further double patenting rejections for the new claims, Applicant is filing a Terminal Disclaimer with respect to U.S. Patent No. 8,023,580 and U.S. Patent No. 6,614,838 contemporaneously with the present response.

**Application No.:** 13/198,568 **Office Action Dated:** April 30, 2012

#### **New Claims**

Applicant has added new claims 21-61, of which claims 21, 42, and 60 are independent. Applicant respectfully submits that new claims 21-57, including independent claims 21, 42, and 60, are allowable for at least similar reasons as those applicable to original claims 1-20. For example, claim 21 recites a "method for a master transceiver to communicate with one or more slave transceivers according to a master/slave relationship, the method comprising: transmitting at least a first message of a plurality of data messages, the plurality of data messages being transmitted over a communication medium from the master transceiver to the one or more slave transceivers, wherein transmitting at least the first message of the plurality of data messages comprises: transmitting first information, the first information being transmitted as part of the first message and being modulated according to a first modulation method, and transmitting second information, the second information being transmitted as part of the first message and being modulated according to the first modulation method, wherein the second information comprises lower data rate data, and said first message includes first message address data that is indicative of an identity of one of the one or more slave transceivers as an intended destination of the second information; and transmitting a second message of the plurality of data messages, wherein transmitting the second message of the plurality of data messages comprises: transmitting third information, the third information being transmitted as part of the second message and being modulated according to the first modulation method, wherein the third information comprises at least information that is indicative of an impending change in modulation to a second modulation method for transmission of fourth information that is included in the second message, and transmitting the fourth information, the fourth information being transmitted as part of the second message and being transmitted after transmission of the third information, the fourth information being modulated according to the second modulation method, the second modulation method being of a different type than the first modulation method, wherein the fourth information comprises higher data rate data intended for a single slave transceiver of the one or more slave transceivers, the higher data rate data is transmitted at a higher data rate than the lower data rate data, and the second message indicates that the single

**Application No.:** 13/198,568

Office Action Dated: April 30, 2012

slave transceiver is an intended destination of the fourth information that is included in the second message using second message address data included in the second message." None of the art of record teaches or suggests such features. Applicants respectfully submit that claims 42 and 60 recite similar elements and thus are allowable for at least similar reasons.

#### **General Remarks**

Applicant again notes that it has filed a terminal disclaimer over the parent for this application, U.S. Patent No. 8,023,580, in an effort to avoid further double patenting rejections for the pending claims. For the avoidance of doubt, Applicant notes that in claiming the invention, both here and in the parent case, Applicant has used identifiers such as "first," "second," "third," "fourth," etc. in the claims. Such identifiers are not meant to imply an order of claim elements (e.g., an ordering of transmissions), nor are they intended to limit the claims to a given number of elements (e.g., limiting the number of transmissions to a given number). As noted in MPEP 2111.03, "reference to 'first,' 'second,' and 'third' blades in the claim was not used to show a serial or numerical limitation but instead was used to distinguish or identify the various members of the group." (See also Gillette Co. v. Energizer Holdings, Inc., 405 F.3d 1367, 1373 (Fed. Cir. 2005) ("use of the terms 'first' and 'second' is common patent-law convention to distinguish between repeated instances of an element' and should not necessarily be interpreted to impose a serial limitation on a claim" (quoting 3M Innovative Props. Co. v. Avery Dennison Corp., 350 F.3d 1365, 1371 (Fed. Cir. 2003))).

Where Applicant intended to limit the claim elements with a serial limitation, it has done so using, e.g., "before" and "after", for example as in claims 23 and 24. Additionally, since the term "comprising" is used in the claims, and that term is "is inclusive or open-ended and does not exclude additional, unrecited elements or method steps" (MPEP 2111.03), Applicant notes that when "before" or "after" is used in the claims to describe the relative order of two events or steps, intervening events or steps are not disclaimed.

**Application No.:** 13/198,568

Office Action Dated: April 30, 2012

#### Conclusion

In light of the above amendments and remarks, Applicant respectfully submits that the present application is in condition for allowance, and Applicant respectfully requests a Notice of Allowance for the pending claims 21-61. Should Examiner Ha identify any outstanding issues that would prevent such an allowance, he is urged to contact Applicant's undersigned representative using the contact information below.

Date: October 19, 2012 /Joseph R. Klinicki/

> Joseph R. Klinicki Registration No. 68,505

Condo Roccia LLP One Liberty Place 1650 Market Street, Suite 2200 Philadelphia, PA 19103

Telephone: (215) 558-5727 Facsimile: (215) 558-5676

**Application No.:** 13/198,568 **Office Action Dated:** April 30, 2012

#### **ABSTRACT**

A device may be capable of communicating using at least two type types of modulation methods. Methods and systems are provided for communication of data according to a communications method in which a master transceiver communicates with one or more slave transceivers according to a master/slave relationship. A first data message may include first information and second information that are modulated according to a first modulation method. The second information may include lower data rate data. A second data message may include third information that may be modulated according to the first modulation method and that may indicate an impending change to a second modulation method. The second modulation method may be used for transmitting fourth information, and the fourth information may be included in the second message. The fourth information may include higher data rate data, for example Internet access data.

PATENT APPLICATION FEE DETERMINATION RECORD  Substitute for Form PTO-875						Application or Docket Number 13/198,568		Filing Date 08/04/2011		To be Mailed		
	APPLICATION AS FILED – PART I (Column 1) (Column 2)						SMALL ENTITY				HER THAN	
	FOR	NU	JMBER FIL	.ED NUM	MBER EXTRA		RATE (\$)	FEE (\$)		RATE (\$)	FEE (\$)	
	BASIC FEE (37 CFR 1.16(a), (b),	or (c))	N/A		N/A		N/A			N/A		
	SEARCH FEE (37 CFR 1.16(k), (i), o	or (m))	N/A		N/A		N/A			N/A		
	EXAMINATION FE (37 CFR 1.16(o), (p),		N/A		N/A		N/A			N/A		
	AL CLAIMS CFR 1.16(i))		min	us 20 = *			X \$ =		OR	X \$ =		
IND	EPENDENT CLAIM CFR 1.16(h))	S	mi	nus 3 = *			X \$ =			X \$ =		
	APPLICATION SIZE (37 CFR 1.16(s))	sheet is \$25 additi	s of pape 50 (\$125 onal 50 s	ation and drawing er, the applicatio for small entity) sheets or fraction a)(1)(G) and 37	n size fee due for each n thereof. See							
	MULTIPLE DEPEN	IDENT CLAIM PRI	ESENT (3	7 CFR 1.16(j))								
* If t	he difference in colu	umn 1 is less than	zero, ente	r "0" in column 2.			TOTAL			TOTAL		
	APP	(Column 1)	AMEND	(Column 2)	(Column 3)		SMAL	L ENTITY	OR		ER THAN ALL ENTITY	
AMENDMENT	10/19/2012	CLAIMS REMAINING AFTER AMENDMENT		HIGHEST NUMBER PREVIOUSLY PAID FOR	PRESENT EXTRA		RATE (\$)	ADDITIONAL FEE (\$)		RATE (\$)	ADDITIONAL FEE (\$)	
)ME	Total (37 CFR 1.16(i))	* 41	Minus	** 20	= 21		X \$ =		OR	X \$62=	1302	
Z I	Independent (37 CFR 1.16(h))	* 3	Minus	***3	= 0		X \$ =		OR	X \$250=	0	
ΑMI	Application S	ize Fee (37 CFR 1	.16(s))									
,	FIRST PRESENTATION OF MULTIPLE DEPENDENT CLAIM (37 CFR 1.16(j))							OR				
							TOTAL ADD'L FEE		OR	TOTAL ADD'L FEE	1302	
		(Column 1)		(Column 2)	(Column 3)							
L		CLAIMS REMAINING AFTER AMENDMENT		HIGHEST NUMBER PREVIOUSLY PAID FOR	PRESENT EXTRA		RATE (\$)	ADDITIONAL FEE (\$)		RATE (\$)	ADDITIONAL FEE (\$)	
Z U	Total (37 CFR 1.16(i))	*	Minus	**	=		X \$ =		OR	X \$ =		
DM	Independent (37 CFR 1.16(h))	*	Minus	***	=		X \$ =		OR	X \$ =		
AMENDMENT	Application Size Fee (37 CFR 1.16(s))											
AM	FIRST PRESENTATION OF MULTIPLE DEPENDENT CLAIM (37 CFR 1.16(j))							OR				
* 16.4	uho ontre in column	1 is loss than the o	ntm.in.col	upon 2. uwito "O" in	a alumna 2	- '	TOTAL ADD'L FEE		OR	TOTAL ADD'L FEE		
** If ***	* If the entry in column 1 is less than the entry in column 2, write "0" in column 3.  ** If the "Highest Number Previously Paid For" IN THIS SPACE is less than 20, enter "20".  *** If the "Highest Number Previously Paid For" IN THIS SPACE is less than 3, enter "3".  The "Highest Number Previously Paid For" (Total or Independent) is the highest number found in the appropriate box in column 1.											

This collection of information is required by 37 CFR 1.16. The information is required to obtain or retain a benefit by the public which is to file (and by the USPTO to process) an application. Confidentiality is governed by 35 U.S.C. 122 and 37 CFR 1.14. This collection is estimated to take 12 minutes to complete, including gathering, preparing, and submitting the completed application form to the USPTO. Time will vary depending upon the individual case. Any comments on the amount of time you require to complete this form and/or suggestions for reducing this burden, should be sent to the Chief Information Officer, U.S. Patent and Trademark Office, U.S. Department of Commerce, P.O. Box 1450, Alexandria, VA 22313-1450. DO NOT SEND FEES OR COMPLETED FORMS TO THIS ADDRESS. SEND TO: Commissioner for Patents, P.O. Box 1450, Alexandria, VA 22313-1450.

Rembrandt Wireless Lyou need assistance in completing the form, call 1-800-PTO-9199 and select option 2.

Ex. 2012

Application Number	Application/Control No. 13/198,568		Applicant(s)/Patent under Reexamination BREMER, GORDON F.	
Document Code - DISQ	Internal D	ocument – DC	NOT MAIL	

TERMINAL DISCLAIMER		☐ DISAPPROVED
Date Filed : 10/19/12	This patent is subject to a Terminal Disclaimer	

Approved/Disapproved by:					
2 - Tds both approved.					
Angie Walker					

U.S. Patent and Trademark Office



### United States Patent and Trademark Office

UNITED STATES DEPARTMENT OF COMMERCE United States Patent and Trademark Office
Address: COMMISSIONER FOR PATENTS
PO. Box 1450
Alexandria, Virginia 22313-1450
www.uspto.gov

APPLICATION NUMBER 13/198,568

FILING OR 371(C) DATE 08/04/2011

FIRST NAMED APPLICANT Gordon F. Bremer

ATTY. DOCKET NO./TITLE REMB 0109 USCON2

**CONFIRMATION NO. 8059** 

POA ACCEPTANCE LETTER

15027 Condo Roccia LLP 1650 Market Street **Suite 2200** Philadelphia, PA 19103

Date Mailed: 10/29/2012

#### NOTICE OF ACCEPTANCE OF POWER OF ATTORNEY

This is in response to the Power of Attorney filed 10/19/2012.

The Power of Attorney in this application is accepted. Correspondence in this application will be mailed to the above address as provided by 37 CFR 1.33.

/qtran/			

Office of Data Management, Application Assistance Unit (571) 272-4000, or (571) 272-4200, or 1-888-786-0101

UNITED STATES DEPARTMENT OF COMMERCE United States Patent and Trademark Office Address: COMMISSIONER FOR PATENTS P.O. Box 1450 Alexandria, Virginia 22313-1450 www.uspto.gov

#### NOTICE OF ALLOWANCE AND FEE(S) DUE

Condo Roccia LLP 1650 Market Street Suite 2200 Philadelphia, PA 19103 11/05/2012

EXAMINER

HA, DAC V

ART UNIT PAPER NUMBER

2632

DATE MAILED: 11/05/2012

APPLICATION NO.	FILING DATE	FIRST NAMED INVENTOR	ATTORNEY DOCKET NO.	CONFIRMATION NO.
13/198.568	08/04/2011	Gordon F. Bremer	REMB 0109 USCON2	8059

TITLE OF INVENTION: System and Method of Communication Using at Least Two Modulation Methods

APPLN. TYPE	SMALL ENTITY	ISSUE FEE DUE	PUBLICATION FEE DUE	PREV. PAID ISSUE FEE	TOTAL FEE(S) DUE	DATE DUE
nonprovisional	NO	\$1770	\$300	\$0	\$2070	02/05/2013

THE APPLICATION IDENTIFIED ABOVE HAS BEEN EXAMINED AND IS ALLOWED FOR ISSUANCE AS A PATENT. PROSECUTION ON THE MERITS IS CLOSED. THIS NOTICE OF ALLOWANCE IS NOT A GRANT OF PATENT RIGHTS. THIS APPLICATION IS SUBJECT TO WITHDRAWAL FROM ISSUE AT THE INITIATIVE OF THE OFFICE OR UPON PETITION BY THE APPLICANT. SEE 37 CFR 1.313 AND MPEP 1308.

THE ISSUE FEE AND PUBLICATION FEE (IF REQUIRED) MUST BE PAID WITHIN THREE MONTHS FROM THE MAILING DATE OF THIS NOTICE OR THIS APPLICATION SHALL BE REGARDED AS ABANDONED. THIS STATUTORY PERIOD CANNOT BE EXTENDED. SEE 35 U.S.C. 151. THE ISSUE FEE DUE INDICATED ABOVE DOES NOT REFLECT A CREDIT FOR ANY PREVIOUSLY PAID ISSUE FEE IN THIS APPLICATION. IF AN ISSUE FEE HAS PREVIOUSLY BEEN PAID IN THIS APPLICATION (AS SHOWN ABOVE), THE RETURN OF PART B OF THIS FORM WILL BE CONSIDERED A REQUEST TO REAPPLY THE PREVIOUSLY PAID ISSUE FEE TOWARD THE ISSUE FEE NOW DUE.

#### HOW TO REPLY TO THIS NOTICE:

I. Review the SMALL ENTITY status shown above.

If the SMALL ENTITY is shown as YES, verify your current SMALL ENTITY status:

A. If the status is the same, pay the TOTAL FEE(S) DUE shown above

B. If the status above is to be removed, check box 5b on Part B - Fee(s) Transmittal and pay the PUBLICATION FEE (if required) and twice the amount of the ISSUE FEE shown above, or

If the SMALL ENTITY is shown as NO:

A. Pay TOTAL FEE(S) DUE shown above, or

B. If applicant claimed SMALL ENTITY status before, or is now claiming SMALL ENTITY status, check box 5a on Part B - Fee(s) Transmittal and pay the PUBLICATION FEE (if required) and 1/2 the ISSUE FEE shown above.

II. PART B - FEE(S) TRANSMITTAL, or its equivalent, must be completed and returned to the United States Patent and Trademark Office (USPTO) with your ISSUE FEE and PUBLICATION FEE (if required). If you are charging the fee(s) to your deposit account, section "4b" of Part B - Fee(s) Transmittal should be completed and an extra copy of the form should be submitted. If an equivalent of Part B is filed, a request to reapply a previously paid issue fee must be clearly made, and delays in processing may occur due to the difficulty in recognizing the paper as an equivalent of Part B.

III. All communications regarding this application must give the application number. Please direct all communications prior to issuance to Mail Stop ISSUE FEE unless advised to the contrary.

IMPORTANT REMINDER: Utility patents issuing on applications filed on or after Dec. 12, 1980 may require payment of maintenance fees the patenties payment of maintenance fees when due.

Ex. 2012
Apple Inc. v. Rembrandt Wireless Technologies, LP, IPR2020-00033 IPR2020-00036 Page 00326

PTOL-85 (Rev. Page 326

#### PART B - FEE(S) TRANSMITTAL

### Complete and send this form, together with applicable fee(s), to: Mail Mail Stop ISSUE FEE

Commissioner for Patents P.O. Box 1450 Alexandria, Virginia 22313-1450

or Fax (571)-273-2885

appropriate. All further of andicated unless correcte maintenance fee notificat	correspondence includir ed below or directed otl	ng the Patent, advance of herwise in Block 1, by (	orders and notification of n a) specifying a new corres	naintenance fees will pondence address; a	l be mailed to the current nd/or (b) indicating a sepa	correspondence address as arate "FEE ADDRESS" for
	ENCE ADDRESS (Note: Use BI 7590 11/05 LLP	lock 1 for any change of address)	Fee( pape have	s) Transmittal. This ors. Each additional partits own certificate of Certif	certificate cannot be used for the paper, such as an assignme of mailing or transmission.  The cate of Mailing or Transmission or transmission.	or domestic mailings of the or any other accompanying out or formal drawing, must mission g deposited with the United st class mail in an envelope above, or being facsimile
Suite 2200	10102		addr trans	essed to the Mail Samitted to the USPTC	Stop ISSUE FEE address (571) 273-2885, on the da	above, or being facsimile ate indicated below.
Philadelphia, PA	. 19103			miles to the est re	, (e/1) 2/3 2000, on the oc	(Depositor's name)
						(Signature)
						(Date)
APPLICATION NO.	FILING DATE	<u> </u>	FIRST NAMED INVENTOR	A	ATTORNEY DOCKET NO.	CONFIRMATION NO.
13/198,568	08/04/2011		Gordon F. Bremer		REMB 0109 USCON2	8059
		<u> </u>	t Least Two Modulation Me			
APPLN. TYPE	SMALL ENTITY	ISSUE FEE DUE	PUBLICATION FEE DUE	PREV. PAID ISSUE F		
nonprovisional	NO	\$1770	\$300	\$0	\$2070	02/05/2013
EXAM	INER	ART UNIT	CLASS-SUBCLASS			
HA, D.	AC V	2632	375-261000			
CFR 1.363).  Change of correspond Address form PTO/SB  "Fee Address" indi PTO/SB/47; Rev 03-0 Number is required.  ASSIGNEE NAME AT PLEASE NOTE: Unlo	ication (or "Fee Address 2 or more recent) attach ND RESIDENCE DATA ess an assignee is ident h in 37 CFR 3.11. Com	ange of Correspondence  "Indication form led. Use of a Customer  A TO BE PRINTED ON tified below, no assignee	2. For printing on the part of the names of up to or agents OR, alternativ (2) the name of a single registered attorney or a 2 registered patent attor listed, no name will be THE PATENT (print or type data will appear on the part of a substitute for filing and (B) RESIDENCE: (CITY)	3 registered patent a rely, e firm (having as a m gent) and the names meys or agents. If no printed.  e) ttent. If an assignee assignment.	nember a 2of up to name is 3is identified below, the definition of the d	ocument has been filed for
Please check the appropri	iate assignee category or	r categories (will not be p	rinted on the patent):	Individual	poration or other private gro	oup entity 🔲 Government
	are submitted:  To small entity discount processes of Copies	permitted)	b. Payment of Fee(s): ( <b>Plea</b> A check is enclosed.  Payment by credit care  The Director is hereby overpayment, to Depor	d. Form PTO-2038 is	attached.	
a. Applicant claims	<b>tus</b> (from status indicate s SMALL ENTITY stat	us. See 37 CFR 1.27.		, ,	ENTITY status. See 37 Cl	
NOTE: The Issue Fee and naterest as shown by the r	d Publication Fee (if req records of the United Sta	uired) will not be accepte ates Patent and Trademark	ed from anyone other than the k Office.	ne applicant; a registe	ered attorney or agent; or th	ne assignee or other party in
Authorized Signature				Date		
Typed or printed name	e			Registration No.		
This collection of information application. Confident submitting the completed his form and/or suggestion.	ation is required by 37 C tiality is governed by 35 I application form to the ons for reducing this by	CFR 1.311. The information U.S.C. 122 and 37 CFR EUSPTO. Time will vary	on is required to obtain or r 1.14. This collection is est y depending upon the indiv ne Chief Information Office	etain a benefit by the imated to take 12 mi idual case. Any com r. U.S. Patent and Tr	public which is to file (and nutes to complete, includin ments on the amount of tin ademark Office, U.S. Dena	d by the USPTO to process)  ng gathering, preparing, and me you require to complete artment of Commerce. P.O.

this form and/or suggestions for reducing this burden, should be sent to the Chief Information Officer, U.S. Patent and Trademark Office, U.S. Department of Commerce, P.O. Box 1450, Alexandria, Virginia 22313-1450. DO NOT SEND FEES OR COMPLETED FORMS TO THIS ADDRESS. SEND TO: Commissioner for Patents, P.O. Box 1450, Alexandria, Virginia 22313-1450. Wireless
Under the Paperwork Reduction Act of 1995, no persons are required to respond to a collection of information unless it displays a valid OMB control number.



## UNITED STATES PATENT AND TRADEMARK OFFICE

UNITED STATES DEPARTMENT OF COMMERCE United States Patent and Trademark Office Address: COMMISSIONER FOR PATENTS

P.O. Box 1450 Alexandria, Virginia 22313-1450 www.uspto.gov

DATE MAILED: 11/05/2012

APPLICATION NO.	FILING DATE	FIRST NAMED INVENTOR	ATTORNEY DOCKET NO.	CONFIRMATION NO.
13/198,568 08/04/2011		Gordon F. Bremer	REMB_0109_USCON2	8059
15027 75	90 11/05/2012		EXAM	INER
Condo Roccia LL 1650 Market Street			HA, D	AC V
Suite 2200			ART UNIT	PAPER NUMBER
Philadelphia, PA 19	9103		2632	

### Determination of Patent Term Adjustment under 35 U.S.C. 154 (b)

(application filed on or after May 29, 2000)

The Patent Term Adjustment to date is 0 day(s). If the issue fee is paid on the date that is three months after the mailing date of this notice and the patent issues on the Tuesday before the date that is 28 weeks (six and a half months) after the mailing date of this notice, the Patent Term Adjustment will be 0 day(s).

If a Continued Prosecution Application (CPA) was filed in the above-identified application, the filing date that determines Patent Term Adjustment is the filing date of the most recent CPA.

Applicant will be able to obtain more detailed information by accessing the Patent Application Information Retrieval (PAIR) WEB site (http://pair.uspto.gov).

Any questions regarding the Patent Term Extension or Adjustment determination should be directed to the Office of Patent Legal Administration at (571)-272-7702. Questions relating to issue and publication fee payments should be directed to the Customer Service Center of the Office of Patent Publication at 1-(888)-786-0101 or (571)-272-4200.

#### **Privacy Act Statement**

The Privacy Act of 1974 (P.L. 93-579) requires that you be given certain information in connection with your submission of the attached form related to a patent application or patent. Accordingly, pursuant to the requirements of the Act, please be advised that: (1) the general authority for the collection of this information is 35 U.S.C. 2(b)(2); (2) furnishing of the information solicited is voluntary; and (3) the principal purpose for which the information is used by the U.S. Patent and Trademark Office is to process and/or examine your submission related to a patent application or patent. If you do not furnish the requested information, the U.S. Patent and Trademark Office may not be able to process and/or examine your submission, which may result in termination of proceedings or abandonment of the application or expiration of the patent.

The information provided by you in this form will be subject to the following routine uses:

- 1. The information on this form will be treated confidentially to the extent allowed under the Freedom of Information Act (5 U.S.C. 552) and the Privacy Act (5 U.S.C 552a). Records from this system of records may be disclosed to the Department of Justice to determine whether disclosure of these records is required by the Freedom of Information Act.
- 2. A record from this system of records may be disclosed, as a routine use, in the course of presenting evidence to a court, magistrate, or administrative tribunal, including disclosures to opposing counsel in the course of settlement negotiations.
- 3. A record in this system of records may be disclosed, as a routine use, to a Member of Congress submitting a request involving an individual, to whom the record pertains, when the individual has requested assistance from the Member with respect to the subject matter of the record.
- 4. A record in this system of records may be disclosed, as a routine use, to a contractor of the Agency having need for the information in order to perform a contract. Recipients of information shall be required to comply with the requirements of the Privacy Act of 1974, as amended, pursuant to 5 U.S.C. 552a(m).
- 5. A record related to an International Application filed under the Patent Cooperation Treaty in this system of records may be disclosed, as a routine use, to the International Bureau of the World Intellectual Property Organization, pursuant to the Patent Cooperation Treaty.
- 6. A record in this system of records may be disclosed, as a routine use, to another federal agency for purposes of National Security review (35 U.S.C. 181) and for review pursuant to the Atomic Energy Act (42 U.S.C. 218(c)).
- 7. A record from this system of records may be disclosed, as a routine use, to the Administrator, General Services, or his/her designee, during an inspection of records conducted by GSA as part of that agency's responsibility to recommend improvements in records management practices and programs, under authority of 44 U.S.C. 2904 and 2906. Such disclosure shall be made in accordance with the GSA regulations governing inspection of records for this purpose, and any other relevant (i.e., GSA or Commerce) directive. Such disclosure shall not be used to make determinations about individuals.
- 8. A record from this system of records may be disclosed, as a routine use, to the public after either publication of the application pursuant to 35 U.S.C. 122(b) or issuance of a patent pursuant to 35 U.S.C. 151. Further, a record may be disclosed, subject to the limitations of 37 CFR 1.14, as a routine use, to the public if the record was filed in an application which became abandoned or in which the proceedings were terminated and which application is referenced by either a published application, an application open to public inspection or an issued patent.
- 9. A record from this system of records may be disclosed, as a routine use, to a Federal, State, or local law enforcement agency, if the USPTO becomes aware of a violation or potential violation of law or regulation.

Rembrandt Wireless

	Application No.	Applicant(s)	
	Application No.		
Notice of Allowability	13/198,568 <b>Examiner</b>	BREMER, GORDO  Art Unit	N F.
nonce of rinewasinity	Examine	Art offic	
	DAC HA	2632	
The MAILING DATE of this communication app All claims being allowable, PROSECUTION ON THE MERITS IS herewith (or previously mailed), a Notice of Allowance (PTOL-85 NOTICE OF ALLOWABILITY IS NOT A GRANT OF PATENT F of the Office or upon petition by the applicant. See 37 CFR 1.31	S (OR REMAINS) CLOSED ir 5) or other appropriate commu RIGHTS. This application is s	nthis application. If not including this application will be mailed in due	led course. <b>THIS</b>
1. ☑ This communication is responsive to 10/25/12.			
<ol> <li>An election was made by the applicant in response to a re- requirement and election have been incorporated into this</li> </ol>		during the interview on	_; the restriction
<ol> <li>The allowed claim(s) is/are <u>1-20</u>. As a result of the allowed Highway program at a participating intellectual property of <a href="http://www.uspto.gov/patents/init_events/pph/index.jsp">http://www.uspto.gov/patents/init_events/pph/index.jsp</a> or s</li> </ol>	fice for the corresponding app	olication. For more information	
4.  Acknowledgment is made of a claim for foreign priority unc	der 35 U.S.C. § 119(a)-(d) or	(f).	
a) All b) Some* c) None of the:			
1. Certified copies of the priority documents hav		N	
2. Certified copies of the priority documents hav	• •		ada a forma da a
3. Copies of the certified copies of the priority de	ocuments have been received	ın tnıs national stage applica	ation from the
International Bureau (PCT Rule 17.2(a)).  * Certified copies not received:			
Applicant has THREE MONTHS FROM THE "MAILING DATE noted below. Failure to timely comply will result in ABANDON! THIS THREE-MONTH PERIOD IS NOT EXTENDABLE.		a reply complying with the re	equirements
5. ☐ CORRECTED DRAWINGS ( as "replacement sheets") mu	st be submitted.		
including changes required by the attached Examiner Paper No./Mail Date	r's Amendment / Comment or	in the Office action of	
Identifying indicia such as the application number (see 37 CFR each sheet. Replacement sheet(s) should be labeled as such in			e back) of
<ol> <li>DEPOSIT OF and/or INFORMATION about the deposit of attached Examiner's comment regarding REQUIREMENT F</li> </ol>			
Attachment(s) 1. ☐ Notice of References Cited (PTO-892)	5. ∏ Examiner's	Amendment/Comment	
2. Information Disclosure Statements (PTO/SB/08),	6. 🔲 Examiner's	Statement of Reasons for All	owance
Paper No./Mail Date  3. ☐ Examiner's Comment Regarding Requirement for Deposit	7. 🔲 Other		
of Biological Material  4. ☐ Interview Summary (PTO-413), Paper No./Mail Date	7. 🗀 Guiei		
/Dac V. Ha/			
Primary Examiner, Art Unit 2632			

U.S. Patent and Trademark Office PTOL-37 (Rev. 09-12)

Notice of Allowability

Part of Paper No./Mail Date 20121101

	Application/Control No.	Applicant(s)/Patent Under Reexamination
Index of Claims	13198568	BREMER, GORDON F.
	Examiner	Art Unit
	DAC HA	2632

✓	Rejected	-	Cancelled	N	Non-Elected	Α	Appeal
=	Allowed	÷	Restricted	I	Interference	0	Objected

Claims	renumbered	in the same	order as pre	ented by applicant		] CPA	⊠ T.I	D. 🗆	R.1.47				
CLAIM		CLAIM			DATE								
Final	Original	04/16/2012	11/01/2012										
	1	✓	=										
	2	✓	=										
	3	✓	=										
	4	✓	=										
	5	✓	=										
	6	✓	=										
	7	✓	=										
	8	✓	=										
	9	✓	=										
	10	✓	=										
	11	✓	=										
	12	✓	=										
	13	✓	=										
	14	✓	=										
	15	✓	=										
	16	✓	=										
	17	✓	=										
	18	✓	=										
	19	✓	=										
	20	✓	=										

	1.1.10/DTO			Complete if Known		
Substitute for 1	1449/PTO			Application Number	13/198,568	
INFO	RMATION	I DISCLOS	SURE	Filing Date	August 04, 2011	
STA	TEMENT E	BY APPLIC	CANT	First Named Inventor	Bremer, Gordon	
				Art Unit	2611	
(use as many sheets as necessary)				Examiner Name	Dac V. Ha	
Sheet	1	of	12	Attorney Docket Number	REMB_0109_USCON2	

	U. S. PUBLICATION AND PATENT DOCUMENTS								
Examiner	Name of Detented or Applicant of Cited Decument								
Initials	Cite No.	Number – Kind Code (if known)	Grant Date MM-DD-YYYY	Name of Patentee or Applicant of Cited Document					
	1	3,736,528	05-29-1973	Acker et al.					
	2	3,761,840	09-25-1973	Bremer, Gordon F.					
	3	3,970,926	07-20-1976	Rigby et al.					
	4	4,091,422	05-23-1978	Amster Gerald					
	5	4,335,464	06-15-1982	Armstrong et al.					
	6	4,381,546	04-26-1983	Armstrong, Thomas R.					
	7	4,464,767	08-07-1984	Bremer, Gordon					
	8	4,503,545	03-05-1985	Bremer et al.					
	9	4,509,171	04-02-1985	Bremer et al.					
	10	4,516,216	05-07-1985	Armstrong, Thomas R.					
	11	4,525,846	06-25-1985	Bremer et al.					
	12	4,525,847	06-25-1985	Bremer, Gordon					
	13	4,532,640	07-30-1985	Bremer et al.					
	14	4,630,286	12-16-1986	Betts, William L.					
	15	4,645,871	02-24-1987	Bremer et al.					
	16	4,654,807	03-31-1987	Bremer, Gordon					
	17	4,663,766	05-05-1987	Bremer, Gordon					
	18	4,677,625	06-30-1987	Betts et al.					
	19	4,782,498	11-01-1988	Copeland, III, John A.					
	20	4,811,357	03-07-1989	Betts et al.					
	21	4,862,464	08-29-1989	Betts et al.					
	22	4,924,516	05-08-1990	Bremer et al.					
	23	4,926,448	05-15-1990	Kraul et al.					
	24	4,939,748	07-03-1990	Betts et al.					

Examiner	/Dac Ha/	Date	11/01/2012
1 Signature [1]	brandt Wireless	Considered	11/01/2012

0 1 111 1 1	4.4.4.0./DT.O			Complete if Known		
Substitute for	1449/PTO			Application Number	13/198,568	
INFC	RMATION	DISCLOS	URE	Filing Date	August 04, 2011	
STA	STATEMENT BY APPLICANT			First Named Inventor	Bremer, Gordon	
				Art Unit	2611	
	(use as many sheets as necessary)			Examiner Name	Dac V. Ha	
Sheet	2	of	12	Attorney Docket Number	REMB_0109_USCON2	

U. S. PUBLICATION AND PATENT DOCUMENTS						
Examiner	Cite No.	Document Number	Publication or	Name of Detented on Applicant of Cited Decument		
Initials	Cite No.	Number – Kind Code (if known)	Grant Date MM-DD-YYYY	Name of Patentee or Applicant of Cited Document		
	25	5,008,903	04-16-1991	Betts et al.		
	26	5,050,536	09-24-1991	Baker, Reginald D.		
	27	5,070,536	12-03-1991	Mahany et al.		
	28	5,081,647 A	01-14-1992	Bremer, Gordon		
	29	5,099,478 A	03-24-1992	Bremer et al.		
	30	5,168,535 A	12-01-1992	Laor, Herzel		
	31	5,206,854 A	04-27-1993	Betts et al.		
	32	5,230,010 A	07-20-1993	Betts et al.		
	33	5,239,306 A	08-24-1993	Siwiak et al.		
	34	5,239,607 A	08-24-1993	da Silva et al.		
	35	5,251,236 A	10-05-1993	Brehmer et al.		
	36	5,251,328 A	10-05-1993	Shaw, David G.		
	37	5,257,396 A	10-26-1993	Auld Jr. et al.		
	38	5,280,503 A	01-18-1994	Betts et al.		
	39	5,311,557 A	05-10-1994	Betts et al.		
	40	5,311,578 A	05-10-1994	Bremer et al.		
	41	5,345,332 A	09-06-1994	daSilva et al.		
	42	5,355,362 A	10-11-1994	Gorshe et al.		
	43	5,373,149 A	12-13-1994	Rasmussen, Kris A.		
	44	5,392,154 A	02-21-1995	Chang et al.		
	45	5,412,651 A	05-02-1995	Gorshe, Steven S.		
	46	5,414,540 A	05-09-1995	Patel et al.		
	47	5,436,930 A	07-25-1995	Bremer et al.		
	48	5,444,704 A	08-22-1995	Henderson et al.		

Examiner (Depths)	Date	11/01/2012
Signatu <b>R</b> embrandt Wireless	Considered	11/01/2012

	4.4.4.0./DT.O.			Complete if Known		
Substitute for	1449/PTO			Application Number	13/198,568	
INFO	RMATION	DISCLOS	URE	Filing Date	August 04, 2011	
STA	TEMENT E	BY APPLIC	ANT	First Named Inventor	Bremer, Gordon	
				Art Unit	2611	
	(use as many sheets as necessary)			Examiner Name	Dac V. Ha	
Sheet	3	of	12	Attorney Docket Number	REMB_0109_USCON2	

U. S. PUBLICATION AND PATENT DOCUMENTS						
Examiner	Cite No.	Document Number	Publication or	Name of Detentes on Applicant of Cited Decument		
Initials	Cite No.	Number – Kind Code (if known)	Grant Date MM-DD-YYYY	Name of Patentee or Applicant of Cited Document		
	49	5,448,555 A	09-05-1995	Bremer et al.		
	50	5,450,456 A	09-12-1995	Mueller, Andreas		
	51	5,473,675 A	12-05-1995	Chapman et al.		
	52	5,475,713 A	12-12-1995	Bremer et al.		
	53	5,506,866 A	04-09-1996	Bremer et al.		
	54	5,513,212 A	04-30-1996	Bremer, Gordon		
	55	5,513,213 A	04-30-1996	Patel et al.		
	56	5,521,942 A	05-28-1996	Betts et al.		
	57	5,530,718 A	06-25-1996	Gradeler et al.		
	58	5,537,398 A	07-16-1996	Siwiak, Kazimierz		
	59	5,537,411 A	07-16-1996	Plas, Patrick		
	60	5,537,436 A	07-16-1996	Bottoms et al.		
	61	5,540,456 A	07-30-1996	Meier-Burkamp et al.		
	62	5,548,222 A	08-20-1996	Jensen et al.		
	63	5,550,881 A	08-27-1996	Sridhar et al.		
	64	5,559,791 A	09-24-1996	Bremer et al.		
	65	5,559,792 A	09-24-1996	Bottoms et al.		
	66	5,559,810 A	09-24-1996	Gilbert et al.		
	67	5,563,883 A	10-08-1996	Cheng, Alexander L.		
	68	5,570,295 A	10-29-1996	Isenberg et al.		
	69	5,577,087 A	11-19-1996	Furuya, Yukitsuna		
	70	5,602,869 A	02-11-1997	Scott, Robert E.		
	71	5,629,992 A	05-13-1997	Amersfoort et al.		
	72	5,642,379 A	06-24-1997	Bremer, Gordon		

Examiner /Dag Ha/	Date	11/01/2012
SignatuRembrandt Wireless	Considered	11/01/2012

O hatit ta fan d	1.4.40/DTO			Complete if Known		
Substitute for 1	1449/PTO			Application Number	13/198,568	
INFO	RMATION	DISCLOS	SURE	Filing Date	August 04, 2011	
STA	TEMENT E	BY APPLIC	CANT	First Named Inventor	Bremer, Gordon	
				Art Unit	2611	
	(use as many sheets as necessary)			Examiner Name	Dac V. Ha	
Sheet	4	of	12	Attorney Docket Number	REMB_0109_USCON2	

	U. S. PUBLICATION AND PATENT DOCUMENTS							
Examiner Initials	Cite No.	Document Number  Number – Kind Code (if known)	Publication or Grant Date MM-DD-YYYY	Name of Patentee or Applicant of Cited Document				
	73	5,651,114 A	07-22-1997	Davidson, Jr., Peter Stewart				
	74	5,661,718 A	08-26-1997	Bremer et al.				
	75	5,671,250 A	09-23-1997	Bremer et al.				
	76	5,684,825 A	11-04-1997	Ko, Kenneth David				
	77	5,684,834 A	11-04-1997	Betts et al.				
	78	5,711,012 A	01-20-1998	Bottoms et al.				
	79	5,719,922 A	02-17-1998	Bremer et al.				
	80	5,719,923 A	02-17-1998	Bremer et al.				
	81	5,748,811 A	05-05-1998	Amersfoort et al.				
	82	5,764,699 A	06-09-1998	Needham et al.				
	83	5,793,800 A	08-11-1998	Jylha et al.				
	84	5,805,669 A	09-08-1998	Bingel et al.				
	85	5,805,755 A	09-08-1998	Amersfoort et al.				
	86	5,812,537 A	09-22-1998	Betts et al.				
	87	5,825,517 A	10-20-1998	Antoniades et al.				
	88	5,828,657 A	10-27-1998	Betts et al.				
	89	5,841,500 A	11-24-1998	Patel, Jayantilal				
	90	5,844,944 A	12-01-1998	Betts et al.				
	91	5,859,877 A	01-12-1999	Betts et al.				
	92	5,881,047 A	03-09-1999	Bremer et al.				
	93	5,881,142 A	03-09-1999	Frankel et al.				
	94	5,901,205 A	05-04-1999	Smith et al.				
	95	5,915,003 A	06-22-1999	Bremer et al.				
	96	5,936,949 A	08-10-1999	Pasternak et al.				

Examiner	/Dac Ha/	Date	44/04/0040
	brandt Wireless	Considered	11/01/2012

	1.1.10/DTO			Complete if Known		
Substitute for 1	1449/PTO			Application Number	13/198,568	
INFO	RMATION	I DISCLOS	SURE	Filing Date	August 04, 2011	
STA	TEMENT E	BY APPLIC	CANT	First Named Inventor	Bremer, Gordon	
				Art Unit	2611	
	(use as many sheets as necessary)			Examiner Name	Dac V. Ha	
Sheet	5	of	12	Attorney Docket Number	REMB_0109_USCON2	

U. S. PUBLICATION AND PATENT DOCUMENTS							
Examiner Initials	Cite No.	Document Number  Number – Kind Code (if known)	Publication or Grant Date MM-DD-YYYY	Name of Patentee or Applicant of Cited Document			
	97	5,940,438 A	08-17-1999	Poon et al.			
	98	5,960,400 A	09-28-1999	Bremer, Gordon			
	99	5,963,620 A	10-05-1999	Frankel et al.			
	100	5,999,563 A	12-07-1999	Polley et al.			
	101	6,011,814 A	01-04-2000	Martinez et al.			
	102	6,021,158 A	02-01-2000	Schurr et al.			
	103	6,031,897 A	02-29-2000	Bremer et al.			
	104	6,061,392 A	05-09-2000	Bremer et al.			
	105	6,067,297 A	05-23-2000	Beach, Robert			
	106	6,072,779 A	06-06-2000	Tzannes et al.			
	107	6,075,512 A	06-13-2000	Patel et al.			
	108	6,097,858 A	08-01-2000	Laor, Herzel			
	109	6,097,860 A	08-01-2000	Laor, Herzel			
	110	6,101,299 A	08-08-2000	Laor, Herzel			
	111	6,108,347 A	08-22-2000	Holmquist, Kurt E.			
	112	6,111,936 A	08-29-2000	Bremer, Gordon			
	113	6,125,148 A	09-26-2000	Frodigh et al.			
	114	6,134,245 A	10-17-2000	Scarmalis, John			
	115	6,154,524 A	11-28-2000	Bremer, Gordon			
	116	6,157,680 A	12-05-2000	Betts et al.			
	117	6,160,790 A	12-12-2000	Bremer, Gordon			
	118	6,175,436 B1	01-16-2001	Jackel, Janet L.			
	119	6,185,083 B1	02-06-2001	Mathieu et al.			
	120	6,212,227 B1	04-03-2001	Ko et al.			

Examiner /Dac Ha/	Date	11/01/2012
Signaturembrandt Wireless	Considered	11/01/2012

	4.4.4.0./DT-0			Complete if Known		
Substitute for 1449/PTO				Application Number	13/198,568	
INFO	ORMATION	DISCLOS	SURE	Filing Date	August 04, 2011	
STA	TEMENT E	BY APPLIC	CANT	First Named Inventor	Bremer, Gordon	
				Art Unit	2611	
(use as many sheets as necessary)				Examiner Name	Dac V. Ha	
Sheet	6	of	12	Attorney Docket Number	REMB_0109_USCON2	

U. S. PUBLICATION AND PATENT DOCUMENTS								
Examiner	Cite No.	Document Number	Publication or Grant Date	Name of Patentee or Applicant of Cited Document				
Initials	Oile 110.	Number – Kind Code (if known)	MM-DD-YYYY	Name of Fateritee of Applicant of Orleg Bocument				
	121	6,236,481 B1	05-22-2001	Laor, Herzel				
	122	6,236,717 B1	05-22-2001	Bremer et al.				
	123	6,243,391 B1	06-05-2001	Holmquist, Kurt E.				
	124	6,252,644 B1	06-26-2001	Patel, Jayantilal				
	125	6,272,108 B1	08-07-2001	Chapman, Joseph Quinn				
	126	6,272,154 B1	08-07-2001	Bala et al.				
	127	6,292,281 B1	09-18-2001	Bala et al.				
	128	6,307,653 B1	10-23-2001	Bala et al.				
	129	6,307,893 B1	10-23-2001	Bremer et al.				
	130	6,307,923 B1	10-23-2001	Bremer et al.				
	131	6,320,879 B1	11-20-2001	Bremer, Gordon				
	132	6,320,993 B1	11-20-2001	Laor, Herzel				
	133	6,330,275 B1	12-11-2001	Bremer, Gordon				
	134	6,335,992 B1	01-01-2002	Bala et al.				
	135	6,347,008 B1	02-12-2002	Vodhanel, Richard S.				
	136	6,348,986 B1	02-19-2002	Doucet et al.				
	137	6,408,056 B1	06-18-2002	Bremer et al.				
	138	6,445,733 B1	09-03-2002	Zuranski et al.				
	139	6,470,110 B1	10-22-2002	Lin, Lih Y.				
	140	6,480,645 B1	11-12-2002	Peale et al.				
	141	6,493,475 B1	12-10-2002	Lin, Lih Y.				
	142	6,529,652 B1	03-04-2003	Brener, Igal				
	143	6,535,589 B1	03-18-2003	Nauman et al.				
	144	6,546,090 B1	04-08-2003	Bremer et al.				

Examiner /Dag Hg/	Date	11/01/0010
Signatu <b>R</b> embrandt Wireless	Considered	11/01/2012

Substitute for 1449/PTO				Complete if Known		
Substitute for	1449/PTO			Application Number	13/198,568	
INFC	RMATION	DISCLOS	URE	Filing Date	August 04, 2011	
STA	STATEMENT BY APPLICANT			First Named Inventor	Bremer, Gordon	
				Art Unit	2611	
	(use as many sheets as necessary)			Examiner Name	Dac V. Ha	
Sheet	7	of	12	Attorney Docket Number	REMB_0109_USCON2	

U. S. PUBLICATION AND PATENT DOCUMENTS								
Examiner Initials	Cite No.	Document Number	Publication or Grant Date	Name of Patentee or Applicant of Cited Document				
IIIIIais		Number – Kind Code (if known)	MM-DD-YYYY					
	145	6,549,692 B1	04-15-2003	Harel et al.				
	146	6,556,540 B1	04-29-2003	Mawhinney et al.				
	147	6,580,709 B1	06-17-2003	Gorshe et al.				
	148	6,580,785 B2	06-17-2003	Bremer et al.				
	149	6,591,029 B1	07-08-2003	Lin et al.				
	150	6,597,827 B1	07-22-2003	Brener et al.				
	151	6,603,894 B1	08-05-2003	Pu, Chuan				
	152	6,614,838 B1	09-02-2003	Bremer, Gordon				
	153	6,628,857 B1	09-30-2003	Bonadeo et al.				
	154	6,631,119 B1	10-07-2003	Mawhinney et al.				
	155	6,633,693 B1	10-14-2003	Peale et al.				
	156	6,647,058 B1	11-11-2003	Bremer et al.				
	157	6,658,096 B2	12-02-2003	Bremer et al.				
	158	6,671,328 B1	12-30-2003	Poon et al.				
	159	6,690,644 B1	02-10-2004	Gorshe, Steven S.				
	160	6,690,849 B1	02-10-2004	Dadap, Jr. et al.				
	161	6,715,124 B1	03-30-2004	Betts, William L.				
	162	6,744,883 B1	06-01-2004	Bingel et al.				
	163	6,771,740 B1	08-03-2004	Bingel, Thomas J.				
	164	6,775,355 B1	08-10-2004	Bingel et al.				
	165	6,782,094 B1	08-24-2004	Venz et al.				
	166	6,782,096 B1	08-24-2004	Bremer et al.				
	167	6,885,730 B1	04-26-2005	Bremer, Gordon				
	168	6,922,415 B1	07-26-2005	Bremer et al.				

Examiner /Dea Ho/	Date	11/01/0010
SignatuRembrandt Wireless	Considered	11/01/2012

Substitute for 1449/PTO				Complete if Known		
				Application Number	13/198,568	
INFO	RMATION	DISCLOS	SURE	Filing Date	August 04, 2011	
STA	TEMENT E	BY APPLIC	CANT	First Named Inventor	Bremer, Gordon	
				Art Unit	2611	
	(use as many sheets as necessary)			Examiner Name	Dac V. Ha	
Sheet	8	of	12	Attorney Docket Number	REMB_0109_USCON2	

U. S. PUBLICATION AND PATENT DOCUMENTS								
Examiner	Cite No.	Document Number	Publication or	Name of Detented or Applicant of Cited Decument				
Initials	Cite No.	Number – Kind Code (if known)	Grant Date MM-DD-YYYY	Name of Patentee or Applicant of Cited Document				
	169	6,950,444 B1	09-27-2005	Holmquist et al.				
	170	6,970,501 B1	11-29-2005	Bremer et al.				
	171	7,006,445 B1	02-28-2006	Cole et al.				
	172	7,013,421 B2	03-14-2006	Betts, William L.				
	173	7,020,266 B2	03-28-2006	Bremer et al.				
	174	7,023,829 B1	04-04-2006	Holmquist et al.				
	175	7,035,380 B1	04-25-2006	Bingel et al.				
	176	7,046,798 B2	05-16-2006	Betts et al.				
	177	7,058,833 B1	06-06-2006	Bremer et al.				
	178	7,065,205 B1	06-20-2006	Bingel et al.				
	179	7,127,048 B2	10-24-2006	Bremer et al.				
	180	7,130,338 B2	10-31-2006	Bremer et al.				
	181	7,155,016 B1	12-26-2006	Betts et al.				
	182	7,170,867 B2	01-30-2007	O'Toole et al.				
	183	7,248,626 B2	07-24-2007	Bremer, Gordon				
	184	7,272,215 B2	09-18-2007	Bremer et al.				
	185	7,289,604 B2	10-30-2007	Bremer, Gordon				
	186	7,289,610 B2	10-30-2007	Bremer et al.				
	187	7,352,803 B2	04-01-2008	Bremer et al.				
	188	7,471,777 B2	12-30-2008	Bremer et al.				
	189	7,675,965 B2	03-09-2010	Bremer, Gordon				
	190	7,707,446 B2	04-27-2010	Bremer et al.				
	191	7,711,109 B2	05-04-2010	Betts et al.				
	192	7,747,000 B2	06-29-2010	Bremer et al.				

Examiner /Doo Ho/	Date	11/04/0010
SignatuRembrandt Wireless	Considered	11/01/2012

O halfi ta fan 4440/DTO				Complete if Known		
Substitute for 1	1449/PTO			Application Number	13/198,568	
INFO	RMATION	DISCLOS	SURE	Filing Date	August 04, 2011	
STA	TEMENT E	BY APPLIC	CANT	First Named Inventor	Bremer, Gordon	
				Art Unit	2611	
	(use as many sheets as necessary)			Examiner Name	Dac V. Ha	
Sheet	9	of	12	Attorney Docket Number	REMB_0109_USCON2	

U. S. PUBLICATION AND PATENT DOCUMENTS							
Examiner Initials	Cite No.	Document Number  Number – Kind Code (if known)	Publication or Grant Date MM-DD-YYYY	Name of Patentee or Applicant of Cited Document			
	193	2001/0022836 A1	09-20-2001	Bremer et al.			
	194	2002/0041662 A1	04-11-2002	Bremer et al.			
	195	2002/0167949 A1	11-14-2002	Bremer et al.			
	196	2003/0039348 A1	02-27-2003	Bremer et al.			
	197	2003/0210773 A1	11-13-2003	Bremer et al.			
	198	2003/0210779 A1	11-13-2003	Bremer et al.			
	199	2004/0013183 A1	01-22-2004	Bremer, Gordon			
	200	2004/0042510 A1	03-04-2004	Bremer et al.			
	201	2004/0052361 A1	03-18-2004	Betts et al.			
	202	2004/0066929 A1	04-08-2004	Bremer et al.			
	203	2004/0081233 A1	04-29-2004	Bremer et al.			
	204	2004/0179662 A1	09-16-2004	Bremer et al.			
	205	2004/0213170 A1	10-28-2004	Bremer, Gordon			
	206	2004/0258236 A1	12-23-2004	Bremer et al.			
	207	2005/0025153 A1	02-03-2005	Bremer et al.			
	208	2005/0074057 A1	04-07-2005	Bremer et al.			
	209	2005/0147158 A1	07-07-2005	Bremer et al.			
	210	2005/0152404 A1	07-14-2005	Holmquist et al.			
	211	2005/0163303 A1	07-28-2005	Bremer et al.			
	212	2005/0180545 A1	08-18-2005	Bremer, Gordon			
	213	2006/0188088 A1	08-24-2006	Bingel et al.			
	214	2006/0193465 A1	08-31-2006	Betts et al.			
	215	2006/0195712 A1	08-31-2006	Bremer et al.			
	216	2007/0047730 A1	03-01-2007	Bremer et al.			

Examiner /Dac Ha/	Date	11/01/0010
Signaturembrandt Wireless	Considered	11/01/2012

	1.1.10/DTO			Complete if Known		
Substitute for 1449/PTO				Application Number	13/198,568	
INFORMATION DISCLOSURE				Filing Date	August 04, 2011	
STATEMENT BY APPLICANT			ANT	First Named Inventor	Bremer, Gordon	
				Art Unit	2611	
(use as many sheets as necessary)				Examiner Name	Dac V. Ha	
Sheet	10	of	12	Attorney Docket Number	REMB_0109_USCON2	

	U. S. PUBLICATION AND PATENT DOCUMENTS					
Examiner	0" N	Document Number Public		N		
Initials	Cite No.	Number – Kind Code (if known)	Grant Date MM-DD-YYYY	Name of Patentee or Applicant of Cited Document		
	217	2007/0047733 A1	03-01-2007	Bremer et al.		
	218	2007/0286187 A1	12-13-2007	Bremer et al.		
	219	2008/0013608 A1	01-17-2008	Bremer, Gordon		
	220	2008/0019432 A1	01-24-2008	Bremer et al.		
	221	2009/0111422 A1	04-30-2009	Bremer et al.		
	222	2009/0262911 A1	10-22-2009	Bremer et al.		
	223	2009/0262912 A1	10-22-2009	Bremer et al.		
	224	2010/0183055 A1	07-22-2010	Bremer, Gordon F.		
	225	2010/0246598 A1	09-30-2010	Bremer et al.		

	NON PATENT LITERATURE DOCUMENTS				
Examiner Initials	Cite No.	Include name of the author, title of the article (when appropriate), title of the item (book, magazine, journal, serial, symposium, catalog, etc.), date, page(s), Volume-issue Number(s), publisher, city and/or country where published.	Т		
	226	"Conelrad Emergency Radio Notification System Born in 1951", www.modestoradiomuseum.org, Accessed on December 5, 2010, 2 pages			
227 Homeland Security Bureau, www.fcc.gov/pshs/services/eas, Accessed on De 2010, 2 pages  228 "Specialized Communications Techniques for the Radio Amateur", The Amer Relay League, Inc., 1975, 1st Edition, Chapter 4, 78-83  "Specialized Communications Techniques for the Radio Amateur", The Amer Proceedings of the Radio Amateur, The Amer Proceedings of the Radio Amate		Federal Communications Commission(FCC), "Emergency Alert System", Public Safety and Homeland Security Bureau, www.fcc.gov/pshs/services/eas, Accessed on December 5, 2010, 2 pages			
		"Specialized Communications Techniques for the Radio Amateur", The American Radio Relay League, Inc., 1975, 1st Edition, Chapter 4, 78-83			
		"Specialized Communications Techniques for the Radio Amateur", The American Radio Relay League, Inc., 1975, 1st Edition, Chapter 5, 99-113			
	230	Bates (Ed.), "Broadband Telecommunications Handbook", McGraw-Hill Publishing, NY, 2000, Chapter 9, 128, 129, 131, 132, 133 and 134			
Benson (Ed.), "Television Engineering Handbook", McGraw-Hill Publishers, N 4.14, 4.15, 4.24, 4.34 and 4.35		Benson (Ed.), "Television Engineering Handbook", McGraw-Hill Publishers, NY, 1992, 4.14, 4.15, 4.24, 4.34 and 4.35			
	232	Bluetooth®, "Specification of the Bluetooth System, Master Table of Contents & Compliance Requirements", Specification vol. 0, November 4, 2004, V2.0, 1-1230			
	233	Bluetooth®, "Specification of the Bluetooth System, Core", December 1, 1999, V1.0B, 1-1082			

Signature mbrandt Wireless Considere	Date   11/01/2012	
--------------------------------------	-------------------	--

	1.1.10/DTO			Complete if Known		
Substitute for 1449/PTO				Application Number	13/198,568	
INFORMATION DISCLOSURE				Filing Date	August 04, 2011	
STATEMENT BY APPLICANT			CANT	First Named Inventor	Bremer, Gordon	
				Art Unit	2611	
(use as many sheets as necessary)				Examiner Name	Dac V. Ha	
Sheet	11	of	12	Attorney Docket Number	REMB_0109_USCON2	

	NON PATENT LITERATURE DOCUMENTS
2	Bluetooth®, "Specification of the Bluetooth System, Profiles", Specification vol. 2, December 1, 1999, V1.0B, 1-440
2	Chorafas (Ed.), "Telephony: Today and Tomorrow", Prentice-Hall, Inc., NJ, 1984, Chapter 15, 191-197
2	Erickson (Ed.), "Options for Presentation of Multilingual Text: Use of the Unicode Standard", March 14, 1997, 20 pages
2	Freeman (Ed.), "Telecommunications Systems Engineering: Analog and Digital Network Design", John Wiley and Sons, Inc., NY, 1980, 180
2	Goodman (Ed.), "Radio Amateur's Handbook", The American Radio Relay League, Inc., CN, 1965, Chapter 10, 291-295
2	Green (Ed.), "RTTY Handbook", Tab Books, 1972, Chapter 4, 266-273
2	IEEE Information Technology, "Wireless LAN Medium Access Control (MAC) and Physical Layer (PHY) Specifications", 1997, 1-466
2	Jurgen (Ed.), "Digital Consumer Electronics Handbook", McGraw-Hill Publications, NY, 1997, 27.7-27.10
2	Kuecken (Ed.), "Talking Computers and Telecommunications", Van Nostrand Reinhold Company, Inc., NY, 1983, 32-36
2	Margulies (Ed.), "SCSA Book", Telecom Library, Inc., NJ, 1993, Chapter 8, 250
2	Martin (Ed.), "Telecommunications and The Computer", Prentice-Hall, Inc., NJ, 2nd Edition, 1976, Chapter 21, 410-423
2	Mazda, (Ed.), "Electronics Engineer's Reference Book", 5.sup.th Edition, Butterworth and Company Publishers, London, 1983, 54.5-54.8
2	Newton (Ed.), "Newton's Telecom Dictionary", Flatiron Publications, Inc., NY, April 1994, 7th Edition, 9, 363, 364, 426, 427, 428, 429 and 430
2	Pallott and Miller, "Implementing Message Priority Polices Over an 802.11 Based Mobile Ad Hoc Network", IEEE, Military Communications Conference, 2001, MILCOM 2001, Communications for Network-Centric Operations: Creating the Information Force, October 28-31, 2001, 2, 860-864
2	The National Association for Amateur Radio (ARRL), Radioteletype (RTTY), "Basic Principles and Machines", Chapter 2.1, Book or Journal Title Unknown, Date Unknown, pp. 13 and 14
2	The National Association for Amateur Radio (ARRL), Radioteletype (RTTY), "Autostart", Chapter 3.4, "references", Chapter 8, Book or Journal Title Unknown, Date Unknown, pp. 107-111, 183, 185, 186 and 187
2	Rzeszewski (Ed.), "Color Television", IEEE Press, John Wiley and Sons, Inc, NY, 1983, 3, 8 and 9
2	Shrader (Ed.), "Electronic Communication", McGraw-Hill Publishers, NY, 1959, 551-555

Examiner	/Dac Ha/	Date	11/01/2012
	brandt Wireless	Considered	11/01/2012

	1.1.10/DTO			Complete if Known		
Substitute for 1449/PTO			Application Number	13/198,568		
INFORMATION DISCLOSURE				Filing Date	August 04, 2011	
STATEMENT BY APPLICANT			ANT	First Named Inventor	Bremer, Gordon	
				Art Unit	2611	
(use as many sheets as necessary)				Examiner Name	Dac V. Ha	
Sheet	12	of	12	Attorney Docket Number	REMB_0109_USCON2	

	NON PATENT LITERATURE DOCUMENTS					
252	Shrader (Ed.), "Electronic Communication", McGraw-Hill Publishers, NY, 1959, 519					
253	Third Generation Partnership Project (3GPP)-Technologies Web Page, http://www.3gpp.org/-technologies-, Accessed on February 8, 2011, 2 pages					
254	Vilips (Ed.), "Data Modem: Selection and Evaluation Guide", Artech House, Inc, MA, 1972, Section 1, 3 pages					
255	Wilson et al (Ed.), "The ARRL Handbook for Radio Communications", 64th Edition, The American Radio Relay League, Inc., 1986, Chapter 19, 19-9-19-13					
256	Wilson et al. (Ed.), "The ARRL Handbook for Radio Communications", 85th Edition, The American Radio Relay League, 2008, Chapter 9, 9.32, 9.33 and 9.34					
257	Wilson et al. (Ed.), "The ARRL Handbook for Radio Communications", 64th Edition, The American Radio Relay League Inc., 1986, Chapter 14, 14-13 and 14-14					
258	International Telecommunications Union, Telecommunication Standardization Sector of ITU (ITU-T), Series T: Terminal Equipments and Protocols for Telematic Services, "Procedures for Document Facsimile Transmission in the General Switched Telephone Network", ITU-T Recommendation T.30, July 1996, 176 pages					
259	International Telecommunications Union, The International Telegraph and Telephone Consultative Committee (CCITT), Data Communication Over The Telephone Network, "A 2-Wire Modem for Facsimile Applications with Rates Up to 14 400 bit/s", Recommendation V.17, February 1991, 13 pages					
260	International Telecommunications Union, Telecommunication Standardization Sector of ITU (ITU-T), Series T: Terminal Equipments and Protocols for Telematic Services, "Standardization of Group 3 Facsimile Terminals for Document Transmission", ITU-T Recommendation T.4, July 1996, 60 pages					
261	International Telecommunications Union, Telecommunication Standardization Sector of ITU (ITU-T), Series T: Terminal for Telematic Services, "Standardization of Group 3 Facsimile Terminals for Document Transmission", ITU-T Recommendation T.4-Amendment 1, July 1997, 10 pages					
262	International Telecommunications Union, Telecommunication Standardization Sector of ITU (ITU-T), Series T: Terminals for Telematic Services, "Standardization of Group 3 Facsimile Terminals for Document Transmission", ITU-T Recommendation T.4-Amendment 2, October 1997, 14 pages					
263	International Telecommunications Union, Telecommunication Standardization Sector of ITU (ITU-T), Series T: Terminals for Telematic Services, "Procedures for Document Facsimile Transmission in the General Switched Telephone Network", ITU-T Recommendation T.30-Amendment 1, July 1997, 110 pages					
264	International Telecommunications Union, Telecommunication Standardization Sector of ITU (ITU-T), Series T: Terminals for Telematic Services, "Procedures for Document Facsimile Transmission in the General Switched Telephone Network", ITU-T Recommendation T.30-Amendment 2, October 1997, 18 pages					

Examiner /Dac Ha/	Date	11/01/0010
SignatuRembrandt Wireless	Considered	11/01/2012

## Search Notes



Application/Control No.	Applicant(s)/Patent Under Reexamination
13198568	BREMER, GORDON F.
Examiner	Art Unit
DAC HA	2611

	SEARCHED	
SS	Subclass	Da

Class	Subclass	Date	Examiner
375	261, 269, 285, 222, 298, 298, 302, 305, 308	4/16/2012	DH
455	102, 110	4/16/2012	DH
332	108, 119, 120, 151	4/16/2012	DH
	Update	11/1/2012	DH

SEARCH NOTES		
Search Notes	Date	Examiner
BRS and Inventor's search	4/16/2012	DH
Update	11/1/2012	DH

	INTERFERENCE SEARCH										
Class	Subclass	Date	Examiner								
	PGPUB text search	4/16/2012	DH								
	Update	11/1/2012	DH								

Rembrandt Wireless

### **EAST Search History**

### **EAST Search History (Prior Art)**

128	53	2012/11/01 11:12
"20040213170"   "20050180545"   PGPUB;	33	
"4381546"   "4464767"   "4677625"   "4924516"   "5008903"   "5168535"   "5251328"   "5280503"   "5311578"   "5355362"   "5537436"   "5550881"   "5355362"   "55764699"   "55449444"   "5881047"   "5940438"   "6212227"   "6320879"   "6330275"   "6348986"   "6445733"   "6580785"   "6658096"   "6690849"   "6715124"   "6782096"   "6885730"   "7046798"   "20010022836"   "20060193465"   "20080013608"   "4663766"   "5239607"   "5345332"   "5475713"   "5521942"   "5559792"   "5570295"   "5602869"   "5642379"   "5711012"   "5719923"   "5748811"   "5825517"   "5828657"   "5859877"   "5999563"   "6011814"   "6021158"   "6072779"   "6108347"   "6252644"   "6272154"   "6347008"   "6771740"   "6782094"   "7020266"   "7707446"   "20030039348"   "200301167949"   "20030039348"   "2003011779"   "20050025153"   "20050147158"   "20060195712"   "20090262912"   "20100183055"   "20100246598"   "4335464"   "4645871"   "55050536"   "5311557"   "5392154"   "5412651"   "5436930"   "5513212"   "5513213"   "5548222"   "56511114"   "58056669"   "5805755"   "6061392"   "6175436"   "6236481"   "6243391"   "6307653"		
"4381546"   "4464767"   "4677625"   "4924516"   "5008903"   "5168535"   "5251328"   "5280503"   "5311578"   "5355362"   "5537436"   "5550881"   "5684825"   "5764699"   "55844944"   "5881047"   "5940438"   "6212227"   "6320879"   "6330275"   "6348986"   "6445733"   "6580785"   "6658096"   "6690849"   "6715124"   "6782096"   "6885730"   "7046798"   "20010022836"   "20060193465"   "20080013608"   "4663766"   "5239607"   "5345332"   "5475713"   "5521942"   "5559792"   "5570295"   "5602869"   "5642379"   "5711012"   "5719923"   "5748811"   "5825517"   "5828657"   "5859877"   "5999563"   "6011814"   "6021158"   "6072779"   "6108347"   "62526444"   "6272154"   "6347008"   "6771740"   "6782094"   "7020266"   "7707446"   "20020041662"   "20020167949"   "20030039348"   "20030210779"   "20050025153"   "20050147158"   "20050025153"   "20090262912"   "20100183055"   "20100246598"   "4335464"   "4645871"   "55050536"   "5311557"   "5399478"   "5239300"   "531557"   "5392154"   "5412651"   "5436930"   "5513212"   "5513213"   "5548222"   "5651114"   "5805669"   "5805755"   "6061392"   "6175436"   "6236481"   "6243391"   "6307653"		
"5251328"   "5280503"   "5311578"   "5355362"   "5537436"   "5550881"   "5684825"   "5574699"   "5844944"   "5881047"   "5940438"   "6212227"   "6320879"   "6330275"   "6348986"   "6445733"   "6580785"   "6658096"   "6690849"   "6715124"   "6782096"   "6885730"   "7046798"   "20010022836"   "20060193465"   "20080013608"   "4663766"   "5239607"   "5345332"   "5475713"   "5521942"   "55559792"   "5570295"   "5602869"   "5642379"   "5711012"   "5719923"   "5748811"   "5825517"   "5828657"   "5859877"   "5999563"   "6011814"   "6021158"   "6072779"   "6108347"   "6252644"   "6272154"   "6347008"   "6771740"   "6782094"   "7020266"   "7707446"   "20030039348"   "20030210779"   "20030039348"   "20030210779"   "20050025153"   "20050147158"   "20050025155"   "20100246598"   "4335464"   "4645871"   "5505536"   "5070536"   "5099478"   "5339306"   "5311557"   "5392154"   "5412651"   "5436930"   "5513212"   "5513213"   "5548222"   "5651114"   "5805669"   "5805755"   "6061392"   "6175436"   "6236481"   "6243391"   "6307653"		
"5355362"   "5537436"   "5550881"   "5684825"   "5764699"   "5844944"   "5881047"   "5940438"   "6212227"   "6320879"   "6330275"   "6348986"   "6445733"   "6580785"   "6688096"   "6690849"   "6715124"   "6782096"   "6885730"   "7046798"   "20010022836"   "20060193465"   "20080013608"   "4663766"   "5239607"   "5345332"   "5475713"   "5521942"   "5559792"   "5570295"   "5602869"   "5642379"   "5711012"   "5719923"   "5748811"   "5825517"   "5828657"   "5859877"   "5999563"   "6011814"   "6021158"   "6072779"   "6108347"   "6252644"   "6272154"   "6347008"   "6771740"   "6782094"   "7020266"   "7707446"   "20020041662"   "20020167949"   "20030039348"   "20030210779"   "20030039348"   "20030210779"   "20050025153"   "20100246598"   "4335464"   "4645871"   "5505536"   "5070536"   "5099478"   "5339306"   "5311557"   "5392154"   "5412651"   "5436930"   "5513212"   "5513213"   "5548222"   "5651114"   "5805669"   "5805755"   "6061392"   "6175436"   "6236481"   "6243391"   "6307653"		
"5684825"   "5764699"   "5844944"   "5881047"   "5940438"   "6212227"   "6320879"   "6330275"   "6348986"   "6445733"   "6580785"   "6658096"   "6690849"   "6715124"   "6782096"   "6885730"   "7046798"   "20010022836"   "20060193465"   "20080013608"   "4663766"   "5239607"   "5345332"   "5475713"   "5521942"   "5559792"   "5570295"   "5602869"   "5642379"   "5711012"   "5719923"   "5748811"   "5825517"   "5828657"   "5859877"   "5999563"   "6011814"   "6021158"   "6072779"   "6108347"   "6252644"   "6272154"   "6347008"   "6771740"   "6782094"   "702266"   "7707446"   "20020041662"   "20020167949"   "20030039348"   "20030210779"   "20050025153"   "20050147158"   "20100183055"   "20100246598"   "4335464"   "4645871"   "505536"   "5311557"   "5392154"   "5513213"   "5436930"   "5513212"   "5513213"   "5548222"   "5651114"   "5805669"   "5805755"   "6061392"   "6175436"   "6236481"   "6243391"   "6307653"		
"5881047"   "5940438"   "6212227"   "6320879"   "6330275"   "6348986"   "6445733"   "6580785"   "6658096"   "6690849"   "6715124"   "6782096"   "6885730"   "7046798"   "20010022836"   "20060193465"   "20080013608"   "4663766"   "5239607"   "5345332"   "5475713"   "5521942"   "5559792"   "5570295"   "5602869"   "5642379"   "5711012"   "5719923"   "5748811"   "5825517"   "5828657"   "5859877"   "5999563"   "6011814"   "6021158"   "6072779"   "6108347"   "6252644"   "6272154"   "6347008"   "6771740"   "6782094"   "7020266"   "7707446"   "20020041662"   "20020167949"   "20030039348"   "20030210779"   "20050025153"   "20050147158"   "20060195712"   "20090262912"   "20100183055"   "20100246598"   "4335464"   "4645871"   "5050536"   "5070536"   "5099478"   "5239306"   "5311557"   "5392154"   "5513213"   "5436930"   "5513212"   "5513213"   "5548222"   "5651114"   "5805669"   "5805755"   "6061392"   "6175436"   "6236481"   "6243391"   "6307653"		
"6320879"   "6330275"   "6348986"   "6445733"   "6580785"   "6658096"   "6690849"   "6715124"   "6782096"   "6885730"   "7046798"   "20010022836"   "20060193465"   "20080013608"   "4663766"   "5239607"   "5345332"   "5475713"   "5521942"   "5559792"   "5570295"   "5602869"   "5642379"   "5711012"   "5719923"   "5748811"   "5825517"   "5828657"   "5859877"   "5999563"   "6011814"   "6021158"   "6072779"   "6108347"   "6252644"   "6272154"   "6347008"   "6771740"   "6782094"   "7020266"   "7707446"   "20020041662"   "20020167949"   "20030039348"   "20030210779"   "20050025153"   "20050147158"   "20060195712"   "20090262912"   "20100183055"   "20100246598"   "4335464"   "4645871"   "5050536"   "5570536"   "55099478"   "5239306"   "5311557"   "5392154"   "5412651"   "5436930"   "5513212"   "5513213"   "5548222"   "5651114"   "5805669"   "5805755"   "6061392"   "6175436"   "6236481"   "6243391"   "6307653"		
"6445733"   "6580785"   "6658096"   "6690849"   "6715124"   "6782096"   "6885730"   "7046798"   "20010022836"   "20060193465"   "20080013608"   "4663766"   "5239607"   "5345332"   "5475713"   "5521942"   "5559792"   "5570295"   "5602869"   "5642379"   "5711012"   "5719923"   "5748811"   "5825517"   "5828657"   "5859877"   "5999563"   "6011814"   "6021158"   "6072779"   "6108347"   "6252644"   "6272154"   "6347008"   "6771740"   "6782094"   "7020266"   "7707446"   "20020041662"   "20030210779"   "20030039348"   "20030210779"   "20050025153"   "20050147158"   "20100183055"   "20100246598"   "4335464"   "4645871"   "5050536"   "5311557"   "5392154"   "5412651"   "5436930"   "5513212"   "5513213"   "5548222"   "5651114"   "5805669"   "5805755"   "6061392"   "6175436"   "6236481"   "6243391"   "6307653"		
"6690849"   "6715124"   "6782096"   "6885730"   "7046798"   "20010022836"   "20060193465"   "20080013608"   "4663766"   "5239607"   "5345332"   "5475713"   "5521942"   "5559792"   "5570295"   "5602869"   "5642379"   "5711012"   "5719923"   "5748811"   "5825517"   "5828657"   "5859877"   "5999563"   "6011814"   "6021158"   "6072779"   "6108347"   "62526444"   "6272154"   "6347008"   "6771740"   "6782094"   "7020266"   "7707446"   "20020041662"   "20020167949"   "20030039348"   "20030210779"   "20030039348"   "20030210779"   "20050025153"   "20050147158"   "20100183055"   "20100246598"   "4335464"   "4645871"   "5050536"   "5070536"   "5099478"   "5239306"   "5311557"   "5392154"   "5412651"   "5436930"   "5513212"   "5513213"   "5548222"   "5651114"   "5805669"   "5805755"   "6061392"   "6175436"   "6236481"   "6243391"   "6307653"		
"6885730"   "7046798"   "20010022836"   "20060193465"   "20080013608"   "4663766"   "5239607"   "5345332"   "5475713"   "5521942"   "5559792"   "5570295"   "5602869"   "5642379"   "5711012"   "5719923"   "5748811"   "5825517"   "5828657"   "5859877"   "5999563"   "6011814"   "6021158"   "6072779"   "6108347"   "6252644"   "6272154"   "6347008"   "6771740"   "6782094"   "7020266"   "7707446"   "20020041662"   "20020167949"   "20030039348"   "20030210779"   "20050025153"   "20050147158"   "20060195712"   "20090262912"   "20100183055"   "20100246598"   "4335464"   "4645871"   "5050536"   "5070536"   "5099478"   "5239306"   "5311557"   "5392154"   "5412651"   "5436930"   "5513212"   "5513213"   "5548222"   "5651114"   "5805669"   "5805755"   "6061392"   "6175436"   "6236481"   "6243391"   "6307653"		
"20060193465"   "20080013608"   "4663766"   "5239607"   "5345332"   "5475713"   "5521942"   "5559792"   "5570295"   "5602869"   "5642379"   "5711012"   "5719923"   "5748811"   "5825517"   "5828657"   "5859877"   "5999563"   "6011814"   "6021158"   "6072779"   "6108347"   "6252644"   "6272154"   "6347008"   "6771740"   "6782094"   "7020266"   "7707446"   "20020041662"   "20020167949"   "20030039348"   "20030210779"   "20050025153"   "20050147158"   "20060195712"   "20090262912"   "20100183055"   "20100246598"   "4335464"   "4645871"   "5050536"   "5070536"   "5099478"   "5239306"   "5311557"   "5392154"   "5412651"   "5436930"   "5513212"   "5513213"   "5548222"   "5651114"   "5805669"   "5805755"   "6061392"   "6175436"   "6236481"   "6243391"   "6307653"		
"4663766"   "5239607"   "5345332"   "5475713"   "5521942"   "5559792"   "5570295"   "5602869"   "5642379"   "5711012"   "5719923"   "5748811"   "5825517"   "5828657"   "5859877"   "5999563"   "6011814"   "6021158"   "6072779"   "6108347"   "6252644"   "6272154"   "6347008"   "6771740"   "6782094"   "7020266"   "7707446"   "20020041662"   "20020167949"   "20030039348"   "20030210779"   "20050025153"   "20050147158"   "20060195712"   "20090262912"   "20100183055"   "20100246598"   "4335464"   "4645871"   "5050536"   "5311557"   "5392154"   "5412651"   "5436930"   "5513212"   "5513213"   "5548222"   "5651114"   "5805669"   "5805755"   "6061392"   "6175436"   "6236481"   "6243391"   "6307653"		
"5475713"   "5521942"   "5559792"   "5570295"   "5602869"   "5642379"   "5711012"   "5719923"   "5748811"   "5825517"   "5828657"   "5859877"   "5999563"   "6011814"   "6021158"   "6072779"   "6108347"   "6252644"   "6272154"   "6347008"   "6771740"   "6782094"   "7020266"   "7707446"   "20020041662"   "20020167949"   "20030039348"   "20030210779"   "20050025153"   "20050147158"   "20060195712"   "20090262912"   "20100183055"   "20100246598"   "4335464"   "4645871"   "5050536"   "5070536"   "5099478"   "5239306"   "5311557"   "5392154"   "5412651"   "5436930"   "5513212"   "5513213"   "5548222"   "5651114"   "5805669"   "5805755"   "6061392"   "6175436"   "6236481"   "6243391"   "6307653"		
"5570295"   "5602869"   "5642379"   "5711012"   "5719923"   "5748811"   "5825517"   "5828657"   "5859877"   "5999563"   "6011814"   "6021158"   "6072779"   "6108347"   "6252644"   "6272154"   "6347008"   "6771740"   "6782094"   "7020266"   "7707446"   "20020041662"   "20020167949"   "20030039348"   "20030210779"   "20050025153"   "20050147158"   "20060195712"   "20090262912"   "20100183055"   "20100246598"   "4335464"   "4645871"   "5050536"   "5370536"   "5509478"   "5239306"   "5311557"   "5392154"   "5412651"   "5436930"   "5513212"   "5513213"   "5548222"   "5651114"   "5805669"   "5805755"   "6061392"   "6175436"   "6236481"   "6243391"   "6307653"		
"5711012"   "5719923"   "5748811"   "5825517"   "5828657"   "5859877"   "5999563"   "6011814"   "6021158"   "6072779"   "6108347"   "6252644"   "6272154"   "6347008"   "6771740"   "6782094"   "7020266"   "7707446"   "20020041662"   "20020167949"   "20030039348"   "20030210779"   "20050025153"   "20050147158"   "20060195712"   "20090262912"   "20100183055"   "20100246598"   "4335464"   "4645871"   "5050536"   "5070536"   "5099478"   "5239306"   "5311557"   "5392154"   "5412651"   "5436930"   "5513212"   "5513213"   "5548222"   "5651114"   "5805669"   "5805755"   "6061392"   "6175436"   "6236481"   "6243391"   "6307653"		
"5825517"   "5828657"   "5859877"   "5999563"   "6011814"   "6021158"   "6072779"   "6108347"   "6252644"   "6272154"   "6347008"   "6771740"   "6782094"   "7020266"   "7707446"   "20020041662"   "20020167949"   "20030039348"   "20030210779"   "20050025153"   "20050147158"   "20060195712"   "20090262912"   "20100183055"   "20100246598"   "4335464"   "4645871"   "5050536"   "5070536"   "5099478"   "5239306"   "5311557"   "5392154"   "5412651"   "5436930"   "5513212"   "5513213"   "5548222"   "5651114"   "5805669"   "5805755"   "6061392"   "6175436"   "6236481"   "6243391"   "6307653"		
"5999563"   "6011814"   "6021158"   "6072779"   "6108347"   "6252644"   "6272154"   "6347008"   "6771740"   "6782094"   "7020266"   "7707446"   "20020041662"   "20020167949"   "20030039348"   "20030210779"   "20050025153"   "20050147158"   "20060195712"   "20090262912"   "20100183055"   "20100246598"   "4335464"   "4645871"   "5050536"   "5070536"   "5099478"   "5239306"   "5311557"   "5392154"   "5412651"   "5436930"   "5513212"   "5513213"   "5548222"   "5651114"   "5805669"   "5805755"   "6061392"   "6175436"   "6236481"   "6243391"   "6307653"		
"6072779"   "6108347"   "6252644"   "6272154"   "6347008"   "6771740"   "6782094"   "7020266"   "7707446"   "20020041662"   "20020167949"   "20030039348"   "20030210779"   "20050025153"   "20050147158"   "20060195712"   "20090262912"   "20100183055"   "20100246598"   "4335464"   "4645871"   "5050536"   "5070536"   "5099478"   "5239306"   "5311557"   "5392154"   "5412651"   "5436930"   "5513212"   "5513213"   "5548222"   "5651114"   "5805669"   "5805755"   "6061392"   "6175436"   "6236481"   "6243391"   "6307653"		
"6272154"   "6347008"   "6771740"   "6782094"   "7020266"   "7707446"   "20020041662"   "20020167949"   "20030039348"   "20030210779"   "20050025153"   "20050147158"   "20060195712"   "20090262912"   "20100183055"   "20100246598"   "4335464"   "4645871"   "5050536"   "5070536"   "5099478"   "5239306"   "5311557"   "5392154"   "5412651"   "5436930"   "5513212"   "5513213"   "5548222"   "5651114"   "5805669"   "5805755"   "6061392"   "6175436"   "6236481"   "6243391"   "6307653"	***************************************	
"6782094"   "7020266"   "7707446"    "20020041662"   "20020167949"    "20030039348"   "20030210779"    "20050025153"   "20050147158"    "20060195712"   "20090262912"    "20100183055"   "20100246598"    "4335464"   "4645871"   "5050536"    "5070536"   "5099478"   "5239306"    "5311557"   "5392154"   "5412651"    "5436930"   "5513212"   "5513213"    "5548222"   "5651114"   "5805669"    "5805755"   "6061392"   "6175436"    "6236481"   "6243391"   "6307653"	,,,,,,,,,,,,,,,,,,,,,,,,,,,,,,,,,,,,,,,	
"20020041662"   "20020167949"   "20030039348"   "20030210779"   "20050025153"   "20050147158"   "20060195712"   "20090262912"   "20100183055"   "20100246598"   "4335464"   "4645871"   "5050536"   "5070536"   "5099478"   "5239306"   "5311557"   "5392154"   "5412651"   "5436930"   "5513212"   "5513213"   "5548222"   "5651114"   "5805669"   "5805755"   "6061392"   "6175436"   "6236481"   "6243391"   "6307653"		
"20030039348"   "20030210779"   "20050025153"   "20050147158"   "20060195712"   "20090262912"   "20100183055"   "20100246598"   "4335464"   "4645871"   "5050536"   "5070536"   "5099478"   "5239306"   "5311557"   "5392154"   "5412651"   "5436930"   "5513212"   "5513213"   "5548222"   "5651114"   "5805669"   "5805755"   "6061392"   "6175436"   "6236481"   "6243391"   "6307653"		
"20050025153"   "20050147158"   "20060195712"   "20090262912"   "20100183055"   "20100246598"   "4335464"   "4645871"   "5050536"   "5070536"   "5099478"   "5239306"   "5311557"   "5392154"   "5412651"   "5436930"   "5513212"   "5513213"   "5548222"   "5651114"   "5805669"   "5805755"   "6061392"   "6175436"   "6236481"   "6243391"   "6307653"		
"20060195712"   "20090262912"   "20100183055"   "20100246598"   "4335464"   "4645871"   "5050536"   "5070536"   "5099478"   "5239306"   "5311557"   "5392154"   "5412651"   "5436930"   "5513212"   "5513213"   "5548222"   "5651114"   "5805669"   "5805755"   "6061392"   "6175436"   "6236481"   "6243391"   "6307653"		
"20100183055"   "20100246598"   "4335464"   "4645871"   "5050536"   "5070536"   "5099478"   "5239306"   "5311557"   "5392154"   "5412651"   "5436930"   "5513212"   "5513213"   "5548222"   "5651114"   "5805669"   "5805755"   "6061392"   "6175436"   "6236481"   "6243391"   "6307653"		
"4335464"   "4645871"   "5050536"   "5070536"   "5099478"   "5239306"   "5311557"   "5392154"   "5412651"   "5436930"   "5513212"   "5513213"   "5548222"   "5651114"   "5805669"   "5805755"   "6061392"   "6175436"   "6236481"   "6243391"   "6307653"		
"5070536"   "5099478"   "5239306"   "5311557"   "5392154"   "5412651"   "5436930"   "5513212"   "5513213"   "5548222"   "5651114"   "5805669"   "5805755"   "6061392"   "6175436"   "6236481"   "6243391"   "6307653"		
"5311557"   "5392154"   "5412651"   "5436930"   "5513212"   "5513213"   "5548222"   "5651114"   "5805669"   "5805755"   "6061392"   "6175436"   "6236481"   "6243391"   "6307653"	****	
"5436930"   "5513212"   "5513213"   "5548222"   "5651114"   "5805669"   "5805755"   "6061392"   "6175436"   "6236481"   "6243391"   "6307653"		
"5548222"   "5651114"   "5805669"   "5805755"   "6061392"   "6175436"   "6236481"   "6243391"   "6307653"		
"5805755"   "6061392"   "6175436"   "6236481"   "6243391"   "6307653"	****	
"6480645"   "6493475"   "6597827"	****	
	******	
"6690644"   "7289610"   "7711109"	******	
"6614838"   "20030210773"	*****	
"20040052361"   "20040081233"	******	
"20040258236"   "20050163303"	*****	
"20080019432"   "20090262911"		
"3761840"   "4630286"   "4862464"	*****	
"4939748"   "5414540"   "5473675"		
"5530718"   "5629992"   "5812537"	*****	
"5841500"   "5881142"   "5960400"	*****	
"6097858"   "6335992"   "6591029"		
"6628857"   "6744883"   "6775355"		
"7013421"   "7058833"   "7065205"		
"7248626"   "20040042510"		
"20060188088"   "20070047730"	*****	
"20090111422"   "4525846"   "5081647"	******	
embrandt Wij #5868854"   "5506866"   "5540456"	,,,,,,	
. 2012 "5661718"   "5671250"   "5719922"	33	0.00000
ole Inc. v. Rembrandt Wireless Technologies, LP, IPR2020-00033		u-00036 <b>,</b> P

 $\begin{array}{c} \textbf{Page 345} \\ \text{file:///Cl/Users/dha/Documents/e-Red\%20Folder/13198568/EASTSearchHistory.13198568_AccessibleVersion.htm[11/1/2012\ 11:22:50\ AM]} \end{array}$ 

	"5793800"   "5901205"   "5936949"   "6031897"   "6075512"   "6097860"   "6134245"   "6160790"   "6185083"   "6307893"   "6307923"   "6549692"   "6556540"   "6922415"   "6950444"   "7272215"   "7352803"   "7747000"   "8023580"   "20050074057"   "20070047733"   "4503545"   "4782498"   "5251236"   "5444704"   "5450456"   "5563883"   "5577087"   "5915003"   "6111936"   "6154524"   "6272108"   "6320993"   "6529652"   "6631119"   "6647058"   "7006445"   "7023829"   "7035380"   "7289604"   "7675965"   "20040066929"   "20040179662"   "4516216"   "5230010"   "5448555"   "5537411"   "5559810"   "5684834"   "5963620"   "6101299"   "6125148"   "6292281"   "6408056"   "6580709"   "6603894"   "6780501"   "7127048"   "7155016"   "6208663"   "20050152404"   "3736528"   "4509171"   "4525847"   "4532640"   "4654807"   "4811357"   "4926448"   "5257396"   "5373149"   "5559791"   "6067297"   "6157680"   "6236717"   "6470110"   "6535589"				
	"6546090"   "6633693"   "6671328"   "7130338"   "7170867"   "7471777").PN.				
L29 78	28 and (modulat\$5 map\$4).clm.	US- PGPUB; USPAT	OR	OFF	2012/11/01 11:12
L30 75	29 and (modulat\$5).clm.	US- PGPUB; USPAT	OR	OFF	2012/11/01 11:12
L31 160584	(plural\$5 multi\$5 among differen\$4) near1 (modulat\$4 cod\$4)	US- PGPUB; USPAT	OR	ON	2012/11/01 11:13
L32 102021	L31 and (modulat\$4 cod\$4).clm.	US- PGPUB; USPAT		ON	2012/11/01 11:13
L33 32379	(identif\$5 indicat\$5 notif\$6 inform\$4 ask\$3 let\$4) with ((modulat\$4 cod\$4) near1 (method scheme technique level type))	US- PGPUB; USPAT	OR	ON	2012/11/01 11:13
L34 9016	L32 and L33	US- PGPUB; USPAT	OR	ON	2012/11/01 11:13
L35 878	(plural\$5 multi\$5 among differen\$4) near1 (modulat\$4 cod\$4).ab. and L34	US- PGPUB; USPAT	OR	ON	2012/11/01 11:13
L36 5	30 and 35	US- PGPUB; USPAT	OR	ON	2012/11/01 11:15
L37 70	30 not 36	US- PGPUB; USPAT	OR	ON	2012/11/01 11:15
S11 1	"6445733".pn. and ((test\$3 adj signal) with (noise interference antenuat\$4 character\$5 condition fad\$3 distortion))	USPAT	OR	ON	2009/02/03 14:35
Ex. 2012	(RIESS adj signal) with (noise interference antenuat\$4 character\$5 condition fad\$3 Rembrandt Wireless Technologies, LF	PGPUB;		ON IPR202	2009/02/03 14:37 <b>0-00036 Page 00346</b>
	20Folder/13198568/EASTSearchHistory.13198568_A			,	101

: I		distortion))	USPAT		.]	
S13	19	S12 with ((error near1 ratio) ber)	US- PGPUB; USPAT	OR	ON	2009/02/03 14:38
S14	4	S13 not @ad>="19971205"	US- PGPUB; USPAT	OR	ON	2009/02/03 14:38
S15	4	S14 and (test\$3 near1 signal)	US- PGPUB; USPAT	OR	ON	2009/02/03 14:41
S17	33	S12 same ((error near1 ratio) ber)	US- PGPUB; USPAT	OR	ON	2009/02/03 14:45
S18	8	S17 not @ad>="19971205"	US- PGPUB; USPAT	OR	ON	2009/02/03 14:45
S20	113	(test\$3 adj signal) with ((error near1 ratio) ber)	US- PGPUB; USPAT	OR	ON	2009/02/03 14:48
S21	15	S20 not @ad>="19971205"	US- PGPUB; USPAT	OR	ON	2009/02/03 14:49
S22	11	S21 not (S14 S18)	US- PGPUB; USPAT	OR	ON	2009/02/03 14:49
S23	97	(test\$3 adj signal) with (data adj rate)	US- PGPUB; USPAT	OR ON	ON	2009/02/03 14:59
S24	130	(test\$3 adj signal) with ((transmi\$6 data) adj rate)	US- PGPUB; USPAT	OR	ON	2009/02/03 14:59
S25	201	(test\$3 adj signal) with ((transmi\$6 data frame symbol bit) adj rate)	US- PGPUB; USP <b>A</b> T	OR	ON	2009/02/03 15:00
S26	47	S25 not @ad>="19971205"	US- PGPUB; USPAT	OR	ON	2009/02/03 15:00
S29	6176	(channel adj (parameter character\$6 condition)) with ((rate ratio impedance power))	US- PGPUB; USPAT	OR	ON	2009/02/03 15:05
S32	1392	S29 with (data adj rate)	US- PGPUB; USPAT	OR	ON	2009/02/03 15:06
S33	50	S32 not @ad>="19971205"	US- PGPUB; USPAT	OR	ON	2009/02/03 15:06
S36	85	S29 with (impedance)	vith (impedance) US- OR ON PGPUB; USPAT	ON	2009/02/03 15:08	
S38	6	S29 with (impedance adj (match\$3 mismatch\$3))	US- PGPUB; USPAT	OR	ON	2009/02/03 15:09
S40	10	\$29 same (impedance adj (match\$3 mismatch\$3))  Charnel adj (parameter character\$6	US- PGPUB; USPAT	OR	ON	2009/02/03 15:10
			US-	OR	ON	2009/02/03

<u>                                     </u>			USPAT		<u> </u>	
S54	7803	(cross adj talk) with (noise interference)	US- PGPUB; USPAT	OR	ON	2009/02/03 15:52
S57	1785	(channel adj (parameter character\$6 condition estimat\$4)) with ((feed\$3 adj back) feedback)	US- PGPUB; USPAT	OR	ON	2009/02/03 15:59
S62	6251	((feed\$3 adj back) feedback) with ((central adj office) (base adj station) master)	US- PGPUB; USPAT	OR	ON	2009/02/03 16:12
S63	255	S57 same S62	US- PGPUB; USPAT	OR	ON	2009/02/03 16:13
S64	3	S63 not @ad>="19971205"	US- PGPUB; USPAT	OR	ON	2009/02/03 16:13
S70	56	(test\$3 adj signal) with (group\$3 near1 delay\$3)	US- PGPUB; USPAT; USOCR	OR	ON	2009/02/03 17:46
S90	125714	(plural\$5 multi\$5 among differen\$4) near1 (modulat\$4 cod\$4)	US- PGPUB; USPAT	OR	ON	2010/08/03 15:59
S91	81473	S90 and (modulat\$4 cod\$4).clm.	US- PGPUB; USPAT	OR	ON	2010/08/03 15:59
S92	24337	(identif\$5 indicat\$5 notif\$6 inform\$4 ask\$3 let\$4) with ((modulat\$4 cod\$4) near1 (method scheme technique level type))	US- PGPUB; USPAT	OR	ON	2010/08/03 16:02
S93	6900	S91 and S92	US- PGPUB; USPAT	OR	ON	2010/08/03 16:02
S94	651	(plural\$5 multi\$5 among differen\$4) near1 (modulat\$4 cod\$4).ab. and S93	US- PGPUB; USPAT	OR	ON	2010/08/03 16:02
S95	278	S94 and "375"/\$.ccls.	US- PGPUB; USPAT	OR	ON	2010/08/03 16:03
S96	25	\$95 and 375/295.ccls.	US- PGPUB; USPAT	OR	ON	2010/08/03 16:03
S97	1	\$96 not @ad>="19971205"	US- PGPUB; USPAT	OR	ON	2010/08/03 16:04
S100	22	("5537398").URPN.	USPAT	OR	OFF	2010/08/06 14:22
S104	125899	(plural\$5 multi\$5 among differen\$4) near1 (modulat\$4 cod\$4)	US- PGPUB; USPAT	OR	ON	2010/08/06 14:27
S106	125899	(plural\$5 multi\$5 among differen\$4) near1 (modulat\$4 cod\$4)	US- PGPUB; USPAT	OR	ON	2010/08/06 14:31
	3		US-	OR	ON	2010/08/06
	81583	S106 and (modulat\$4 cod\$4).clm.  Richard fif\$5 indicat\$5 notif\$6 inform\$4 ask\$3	PGPUB; USPAT	Ort		14:31

			(method scheme technique level type))	USPAT	- Linear - L		
	S142	120	(gordon near1 bremer).in.	US- PGPUB; USPAT	OR	ON	2012/04/12 15:43
	S143	42	S142 and modula\$5.clm.	US- PGPUB; USPAT	OR	ON	2012/04/12 15:45
E A P	x. 201 pple I age 3	andt W 2 nc. v. F	"20010022836"   "20020041662"     "20020167949"   "20030039348"     "20030210773"   "20030210779"     "20040013183"   "20040042510"     "20040052361"   "20040066929"     "200400213170"   "20040258236"     "20050025153"   "20050174057"     "20050147158"   "20050074057"     "20050163303"   "20050180545"     "20060183088"   "20060193465"     "20060195712"   "20070047730"     "20070047733"   "20070286187"     "20090111422"   "20090262911"     "20090262912"   "20100183055"     "20100246598"   "3736528"   "3761840"     "3970926"   "4091422"   "4335464"     "4381546"   "4464767"   "4503545"     "450347"   "4532640"   "4630286"     "4645871"   "4654807"   "4663766"     "4677625"   "4782498"   "4811357"     "4882464"   "4924516"   "4926448"     "4939748"   "5008903"   "5050536"     "5081647"   "5099478"   "5168535"     "5206854"   "5230010"   "5239306"     "5239607"   "5251236"   "5251328"     "5257396"   "5280503"   "5311557"     "5311578"   "5392154"   "5412651"     "5448555"   "5473675"   "5444704"     "5488222"   "5550881"   "55537398"     "55570295"   "5550881"   "55537398"     "5557995"   "5559810"   "5563883"     "5570295"   "5559810"   "5563883"     "5570295"   "557087"   "5602869"     "5888667"   "5843279"   "5651114"     "5661718"   "5671250"   "5684825"     "58999563"   "6011814"   "5764699"     "5999563"   "6017512"   "6097858"     "6072779"   "6075512"   "6097858"     "6072779"   "6075512"   "6097858"     "6072779"   "6075512"   "6097858"     "6072779"   "6075512"   "6097858"     "6072779"   "6075512"   "6087858"     "6071879"   "611814"   "6021158"     "6072779"   "6075512"   "6097858"     "6072779"   "6075512"   "6097858"     "6072779"   "6075512"   "6097858"     "6072779"   "6075512"   "6097858"     "6072779"   "6075512"   "6097858"     "6072779"   "6075512"   "6097858"     "6072779"   "6075512"   "6097858"     "6072779"   "6075512"   "6013847"     "611936"   "6115148"   61134245"     "64655524"   "6115083"   "6118147"     "6175436"   "61185083"   "6212227"     Rembrandt Wireless Technologies, L	US- PGPUB; USPAT; USOCR	020-0003		
			•				

S147	64	("5982819")	.URPN.			USPAT	OR	OFF	2012/04/16 12:59
S146	6		"5239306" "5671253"	"5497401" "5680102").		US- PGPUB; USPAT; USOCR	OR	OFF	2012/04/16 12:58
S145	21	("4425665" "5367563"   "5537398"   "5559810"   "5655003"   "5764699"   "5982819"	"4931250" "5491832"   "5550881"   "5577087"   "5671253"   "5872810"   "6037835"	"5349635" "5533004" "5557634" "5602868" "5717471" "5940438" "6208663")		US- PGPUB; USPAT; USOCR	OR	OFF	2012/04/16 12:54
		"6236481"   "6252644"   "6292281"   "6307923"   "6330275"   "6348986"   "6470110"   "6529652"   "6549692"   "6580785"   "6603894"   "6631119"   "6658096"   "6690849"   "6771740"   "6782096"   "6782096"   "7013421"   "7035380"   "7065205"   "7155016"   "7272215"   "7352803"   "7707446"	"6236717"   "6272108"   "6307653"   "6320879"   "6335992"   "6408056"   "6480645"   "6535589"   "6556540"   "6591029"   "6614838"   "6671328"   "6775355"   "6885730"   "6970501"   "7020266"   "7046798"   "7127048"   "7127048"   "7127048"   "71289604"   "7471777"   "7711109"	"6243391" "6272154" "6307893" "6320993" "6347008" "6445733" "6493475" "6546090" "6580709" "6597827" "6628857" "6647058" "6690644" "6744883" "6782094" "6922415" "7023829" "7058833" "7130338" "7248626" "7289610" "7675965" "7747000")	PN.				

11/1/2012 11:22:42 AM

C:\ Users\ dha\ Documents\ EAST\ Workspace2\ 13198568.wsp

# Issue Classification

Application/Control No.	Applicant(s)/Patent Under Reexamination
13198568	BREMER, GORDON F.
Examiner	Art Unit
DAC HA	2632

ORIGINAL						INTERNATIONAL CLASSIFICATION							ON		
CLASS SUBCLASS								С	LAIMED		NON-CLAIMED				
375			261			Н	0	4	L	5 / 12 (2006.01.01)					
	CROSS REFERENCE(S)														
CLASS	SU	IBCLASS (ON	E SUBCLAS	S PER BLO	CK)										
455	102														
332	108	119	151												

⊠	Claims renumbered in the same order as presented by applicant								СР	A 🗵	] T.D.		R.1.	47	
Final	Original	Final	Original	Final	Original	Final	Original	Final	Original	Final	Original	Final	Original	Final	Original
	1		17												
	2		18												
	3		19												
	4		20												
	5														
	6														
	7														
	8														
	9														
	10														
	11														
	12														
	13														
	14														
	15														
	16			_					_	_					

NONE		Total Clain	ns Allowed:
(Assistant Examiner)	(Date)	2	0
/DAC HA/ Primary Examiner.Art Unit 2632	11/01/2012	O.G. Print Claim(s)	O.G. Print Figure
(Primary Examiner) Rembrandt Wireless	(Date)	1	8

UNITED STATES DEPARTMENT OF COMMERCE United States Patent and Trademark Office Address: COMMISSIONER FOR PATENTS P.O. Box 1450 Alexandria, Virginia 22313-1450 www.uspto.gov

APPLICATION NO.	APPLICATION NO. FILING DATE FIRST NAMED INVENTOR		ATTORNEY DOCKET NO.	CONFIRMATION NO.
13/198,568	3/198,568 08/04/2011 Gordon F. Bremer		REMB_0109_USCON2	8059
15027 Condo Roccia I	7590 11/14/201 LLP	2	EXAM	IINER
1650 Market St Suite 2200			HA, D	OAC V
Philadelphia, P.	A 19103		ART UNIT	PAPER NUMBER
-			2632	
			MAIL DATE	DELIVERY MODE
			11/14/2012	PAPER

Please find below and/or attached an Office communication concerning this application or proceeding.

The time period for reply, if any, is set in the attached communication.

	Application No.	Applicant(s)		
Supplemental	13/198,568	BREMER, GORDON F.		
Notice of Allowability	Examiner	Art Unit		
	DAC HA	2632		
The MAILING DATE of this communicatio All claims being allowable, PROSECUTION ON THE MER nerewith (or previously mailed), a Notice of Allowance (PTO	ITS IS (OR REMAINS) CLOSED in DL-85) or other appropriate comm	n this application. If not inclu- unication will be mailed in du	ded e course. <b>THIS</b>	

DAC F	A	2032	
The MAILING DATE of this communication appears on All claims being allowable, PROSECUTION ON THE MERITS IS (OR RE herewith (or previously mailed), a Notice of Allowance (PTOL-85) or other NOTICE OF ALLOWABILITY IS NOT A GRANT OF PATENT RIGHTS. of the Office or upon petition by the applicant. See 37 CFR 1.313 and MF  1.  ☐ This communication is responsive to Telephone's request on 11/13/	MAINS) CLOSED in this ap appropriate communicatior This application is subject to PEP 1308.	plication. If not includ n will be mailed in due	ed course. <b>THIS</b>
<ol> <li>An election was made by the applicant in response to a restriction requirement and election have been incorporated into this action.</li> </ol>		he interview on	_; the restriction
3. The allowed claim(s) is/are <u>21-61</u> . As a result of the allowed claim(s <b>Highway</b> program at a participating intellectual property office for the <a href="http://www.uspto.gov/patents/init_events/pph/index.jsp">http://www.uspto.gov/patents/init_events/pph/index.jsp</a> or send an in	e corresponding application	. For more informatior	
<ul> <li>4. ☐ Acknowledgment is made of a claim for foreign priority under 35 U.S. a) ☐ All b) ☐ Some* c) ☐ None of the:  1. ☐ Certified copies of the priority documents have been received:  2. ☐ Certified copies of the priority documents have been received:  3. ☐ Copies of the certified copies of the priority documents International Bureau (PCT Rule 17.2(a)).  * Certified copies not received:</li> <li>Applicant has THREE MONTHS FROM THE "MAILING DATE" of this conted below. Failure to timely comply will result in ABANDONMENT of THIS THREE-MONTH PERIOD IS NOT EXTENDABLE.</li> <li>5. ☐ CORRECTED DRAWINGS (as "replacement sheets") must be sub ☐ including changes required by the attached Examiner's Amend Paper No./Mail Date  Identifying indicia such as the application number (see 37 CFR 1.84(c)) sheach sheet. Replacement sheet(s) should be labeled as such in the header.</li> <li>6. ☐ DEPOSIT OF and/or INFORMATION about the deposit of BIOLOGI attached Examiner's comment regarding REQUIREMENT FOR THE</li> </ul>	eceived.  Acceived in Application No have been received in this communication to file a reply this application.  Ament / Comment or in the Comment or in the Comment or in the Comment or according to 37 CFR 1.121( CAL MATERIAL must be su	national stage application of the discount of	quirements
Attachment(s)  1. Notice of References Cited (PTO-892)  2. Information Disclosure Statements (PTO/SB/08), Paper No./Mail Date  3. Examiner's Comment Regarding Requirement for Deposit of Biological Material  4. Interview Summary (PTO-413), Paper No./Mail Date	5. 🔀 Examiner's Amendr 6. 🗌 Examiner's Stateme 7. 🗍 Other		owance

U.S. Patent and Trademark Office PTOL-37 (Rev. 09-12)

**Notice of Allowability** 

Part of Paper No./Mail Date 20121113

Application/Control Number: 13/198,568 Page 2

Art Unit: 2632

#### **EXAMINER'S AMENDMENT**

1. An examiner's amendment to the record appears below. Should the changes and/or additions be unacceptable to applicant, an amendment may be filed as provided by 37 CFR 1.312. To ensure consideration of such an amendment, it MUST be submitted no later than the payment of the issue fee.

Authorization for this examiner's amendment was given in a telephone interview with Mr. Joseph R. Klinicki (Reg. No. 68,505) on 11/13/12.

The application has been amended as follows:

Claim 56, line 1, "claim 56" has been changed to --claim 55--

Cancelled claims 1-20 were inadvertently indicated as allowed claims in the Notice of Allowance dated 11/05/12. This communication also corrects the allowed claims being 21-61.

Any inquiry concerning this communication or earlier communications from the examiner should be directed to DAC HA whose telephone number is (571)272-3040. The examiner can normally be reached on 4/4.

If attempts to reach the examiner by telephone are unsuccessful, the examiner's supervisor, David Payne can be reached on 571-272-3024. The fax phone number for the organization where this application or proceeding is assigned is 571-273-8300.

Information regarding the status of an application may be obtained from the Patent Application Information Retrieval (PAIR) system. Status information for published applications may be obtained from either Private PAIR or Public PAIR. Status information for unpublished applications is available through Private PAIR only.

Rembrandt Wireless

Application/Control Number: 13/198,568 Page 3

Art Unit: 2632

For more information about the PAIR system, see http://pair-direct.uspto.gov. Should you have questions on access to the Private PAIR system, contact the Electronic Business Center (EBC) at 866-217-9197 (toll-free). If you would like assistance from a USPTO Customer Service Representative or access to the automated information

system, call 800-786-9199 (IN USA OR CANADA) or 571-272-1000.

/Dac V. Ha/ Primary Examiner, Art Unit 2632

# Issue Classification

Application/Control No.	Applicant(s)/Patent Under Reexamination
13198568	BREMER, GORDON F.
Examiner	Art Unit
DAC HA	2632

ORIGINAL										INTERNATIONAL	CLA	SSI	FIC	ATI	ON	
	CLASS	;		SUBCLASS	i		CLAIMED NON-						ON-	-CLAIMED		
375 261				Н	0	4	L	5 / 12 (2006.0)								
CROSS REFERENCE(S)																
CLASS	SU	JBCLASS (ON	E SUBCLAS	S PER BLC	CK)											
455	102															
332	108	119	151													
	1															
	-															
	1															

	☐ Claims renumbered in the same order as presented by applicant							СР	<b>A</b> [	] T.D.		R.1.	47		
Final	Original	Final	Original	Final	Original	Final	Original	Final	Original	Final	Original	Final	Original	Final	Original
1	21	17	36	33	52										
2	22	18	37	34	53										
3	23	19	38	35	54										
4	24	20	39	36	55										
5	25	21	40	37	56										
6	26	22	41	38	57										
7	27	23	42	40	58										
8	28	24	43	41	59										
9	9	25	44	42	60										
10	29	26	45	39	61										
11	30	27	46												
12	31	28	47												
13	32	29	48												
14	33	30	49												
15	34	31	50												
16	35	32	51												

NONE		Total Clain	ns Allowed:
(Assistant Examiner)	(Date)	4.	2
/DAC HA/ Primary Examiner.Art Unit 2632	11/13/2012	O.G. Print Claim(s)	O.G. Print Figure
(Primary Examiner)	(Date)	1	8

# Issue Classification

|--|--|

Application/Control No.	Applicant(s)/Patent Under Reexamination
13198568	BREMER, GORDON F.
Examiner	Art Unit
DAC HA	2632

ORIGINAL					INTERNATIONAL CLASSIFICATION										
CLASS SUBCLASS				i	CLAIMED						NON-CLAIMED				
375 261				Н	0	4	L	5 / 12 (2006.01.01)							
CROSS REFERENCE(S)															
CLASS	SUBCLASS (ONE SUBCLASS PER BLOCK)														
455	102														
332	108	119	151												
						$\vdash$									
		-													

	☐ Claims renumbered in the same order as presented by applicant						☐ CPA ☐ T.D. ☐ R.1.47								
Final	Original	Final	Original	Final	Original	Final	Original	Final	Original	Final	Original	Final	Original	Final	Original
1	21	17	37	33	53										
2	22	18	38	34	54										
3	23	19	39	35	55										
4	24	20	40	36	56										
5	25	21	41	37	57										
6	26	22	42	39	58										
7	27	23	43	40	59										
8	28	24	44	41	60										
9	29	25	45	38	61										
10	30	26	46												
11	31	27	47												
12	32	28	48												
13	33	29	49												
14	34	30	50												
15	35	31	51												
16	36	32	52												

NONE			ns Allowed:
(Assistant Examiner)	(Date)	4	1
/DAC HA/ Primary Examiner.Art Unit 2632	01/10/2013	O.G. Print Claim(s)	O.G. Print Figure
(Primary Examiner) Rembrandt Wireless	(Date)	1	8

UNITED STATES DEPARTMENT OF COMMERCE United States Patent and Trademark Office Address: COMMISSIONER FOR PATENTS P.O. Box 1450 Alexandria, Virginia 22313-1450 www.uspto.gov

APPLICATION NO. FILING DATE		FIRST NAMED INVENTOR	ATTORNEY DOCKET NO.	CONFIRMATION NO.	
13/198,568 08/04/2011		Gordon F. Bremer	REMB_0109_USCON2	8059	
15027 Condo Roccia I	7590 01/11/201 LLP	3	EXAM	IINER	
1650 Market St			HA, D	OAC V	
Suite 2200 Philadelphia, PA 19103			ART UNIT	PAPER NUMBER	
•			2632		
			MAIL DATE	DELIVERY MODE	
			01/11/2013	PAPER	

Please find below and/or attached an Office communication concerning this application or proceeding.

The time period for reply, if any, is set in the attached communication.

	Application No.	Applicant(s)
Supplemental	13/198,568	BREMER, GORDON F.
Notice of Allowability	Examiner	Art Unit
	DAC HA	2632

-- The MAILING DATE of this communication appears on the cover sheet with the correspondence address--All claims being allowable, PROSECUTION ON THE MERITS IS (OR REMAINS) CLOSED in this application. If not included herewith (or previously mailed), a Notice of Allowance (PTOL-85) or other appropriate communication will be mailed in due course. THIS NOTICE OF ALLOWABILITY IS NOT A GRANT OF PATENT RIGHTS. This application is subject to withdrawal from issue at the initiative of the Office or upon petition by the applicant. See 37 CFR 1.313 and MPEP 1308. 1. This communication is responsive to 01/09/13. 2. An election was made by the applicant in response to a restriction requirement set forth during the interview on ; the restriction requirement and election have been incorporated into this action. 3. The allowed claim(s) is/are 21-61. As a result of the allowed claim(s), you may be eligible to benefit from the **Patent Prosecution** Highway program at a participating intellectual property office for the corresponding application. For more information, please see http://www.uspto.gov/patents/init_events/pph/index.jsp or send an inquiry to PPHfeedback@uspto.gov. 4. Acknowledgment is made of a claim for foreign priority under 35 U.S.C. § 119(a)-(d) or (f). a) 🔲 All b) Some* c) None of the: 1. Certified copies of the priority documents have been received. 2. 

Certified copies of the priority documents have been received in Application No. ____ 3. Copies of the certified copies of the priority documents have been received in this national stage application from the International Bureau (PCT Rule 17.2(a)). * Certified copies not received: Applicant has THREE MONTHS FROM THE "MAILING DATE" of this communication to file a reply complying with the requirements noted below. Failure to timely comply will result in ABANDONMENT of this application. THIS THREE-MONTH PERIOD IS NOT EXTENDABLE. 5. CORRECTED DRAWINGS (as "replacement sheets") must be submitted. including changes required by the attached Examiner's Amendment / Comment or in the Office action of Paper No./Mail Date Identifying indicia such as the application number (see 37 CFR 1.84(c)) should be written on the drawings in the front (not the back) of each sheet. Replacement sheet(s) should be labeled as such in the header according to 37 CFR 1.121(d). 6. DEPOSIT OF and/or INFORMATION about the deposit of BIOLOGICAL MATERIAL must be submitted. Note the attached Examiner's comment regarding REQUIREMENT FOR THE DEPOSIT OF BIOLOGICAL MATERIAL. Attachment(s) 1. Notice of References Cited (PTO-892) 5. \(\propto\) Examiner's Amendment/Comment 2. Information Disclosure Statements (PTO/SB/08), 6. Examiner's Statement of Reasons for Allowance Paper No./Mail Date 3. Examiner's Comment Regarding Requirement for Deposit 7. Other *Issue Classification*. of Biological Material 4. Interview Summary (PTO-413), Paper No./Mail Date /Dac V. Ha/ Primary Examiner, Art Unit 2632

U.S. Patent and Trademark Office PTOL-37 (Rev. 09-12)

**Notice of Allowability** 

Part of Paper No./Mail Date 20130110

Rembrandt Wireless

Doc code: RCEX
Doc description: Request for Continued Examination (RCE)

PTO/SB/30EFS (07-09) Approved for use through 07/31/2012. OMB 0651-0031

U.S. Patent and Trademark Office; U.S. DEPARTMENT OF COMMERCE

Under the Paperwork Reduction Act of 1995, no persons are required to respond to a collection of information unless it contains a valid OMB control number. REQUEST FOR CONTINUED EXAMINATION(RCE)TRANSMITTAL (Submitted Only via EFS-Web) Application Filing **Docket Number** Art 13198568 2011-08-04 REMB_0109_USCON2 2632 Number Date (if applicable) Unit First Named Examiner Gordon F. Bremer Dac V. Ha Inventor Name This is a Request for Continued Examination (RCE) under 37 CFR 1.114 of the above-identified application. Request for Continued Examination (RCE) practice under 37 CFR 1.114 does not apply to any utility or plant application filed prior to June 8, 1995, or to any design application. The Instruction Sheet for this form is located at WWW.USPTO.GOV SUBMISSION REQUIRED UNDER 37 CFR 1.114 Note: If the RCE is proper, any previously filed unentered amendments and amendments enclosed with the RCE will be entered in the order in which they were filed unless applicant instructs otherwise. If applicant does not wish to have any previously filed unentered amendment(s) entered, applicant must request non-entry of such amendment(s). Previously submitted. If a final Office action is outstanding, any amendments filed after the final Office action may be considered as a submission even if this box is not checked. Consider the arguments in the Appeal Brief or Reply Brief previously filed on Other **X** Enclosed ★ Amendment/Reply Information Disclosure Statement (IDS) Affidavit(s)/ Declaration(s) Other **MISCELLANEOUS** Suspension of action on the above-identified application is requested under 37 CFR 1.103(c) for a period of months (Period of suspension shall not exceed 3 months; Fee under 37 CFR 1.17(i) required) Other **FEES** The RCE fee under 37 CFR 1.17(e) is required by 37 CFR 1.114 when the RCE is filed. The Director is hereby authorized to charge any underpayment of fees, or credit any overpayments, to × Deposit Account No SIGNATURE OF APPLICANT, ATTORNEY, OR AGENT REQUIRED Patent Practitioner Signature **Applicant Signature** 

Rembrandt Wireless

Doc code: RCEX
Doc description: Request for Continued Examination (RCE)

PTO/SB/30EFS (07-09)
Approved for use through 07/31/2012. OMB 0651-0031
U.S. Patent and Trademark Office; U.S. DEPARTMENT OF COMMERCE

Under the Paperwork Reduction Act of 1995, no persons are required to respond to a collection of information unless it contains a valid OMB control number.

	Signature of Registered U.S. Patent Practitioner					
Signature	/Joseph R. Klinicki/	Date (YYYY-MM-DD)	2013-02-05			
Name	Joseph R. Klinicki	Registration Number	68505			

This collection of information is required by 37 CFR 1.114. The information is required to obtain or retain a benefit by the public which is to file (and by the USPTO to process) an application. Confidentiality is governed by 35 U.S.C. 122 and 37 CFR 1.11 and 1.14. This collection is estimated to take 12 minutes to complete, including gathering, preparing, and submitting the completed application form to the USPTO. Time will vary depending upon the individual case. Any comments on the amount of time you require to complete this form and/or suggestions for reducing this burden, should be sent to the Chief Information Officer, U.S. Patent and Trademark Office, U.S. Department of Commerce, P.O. Box 1450, Alexandria, VA 22313-1450.

If you need assistance in completing the form, call 1-800-PTO-9199 and select option 2.

# **Privacy Act Statement**

The Privacy Act of 1974 (P.L. 93-579) requires that you be given certain information in connection with your submission of the attached form related to a patent application or patent. Accordingly, pursuant to the requirements of the Act, please be advised that: (1) the general authority for the collection of this information is 35 U.S.C. 2(b)(2); (2) furnishing of the information solicited is voluntary; and (3) the principal purpose for which the information is used by the U.S. Patent and Trademark Office is to process and/or examine your submission related to a patent application or patent. If you do not furnish the requested information, the U.S. Patent and Trademark Office may not be able to process and/or examine your submission, which may result in termination of proceedings or abandonment of the application or expiration of the patent.

The information provided by you in this form will be subject to the following routine uses:

- 1. The information on this form will be treated confidentially to the extent allowed under the Freedom of Information Act (5 U.S.C. 552) and the Privacy Act (5 U.S.C. 552a). Records from this system of records may be disclosed to the Department of Justice to determine whether the Freedom of Information Act requires disclosure of these records.
- A record from this system of records may be disclosed, as a routine use, in the course of presenting evidence to a
  court, magistrate, or administrative tribunal, including disclosures to opposing counsel in the course of settlement
  negotiations.
- 3. A record in this system of records may be disclosed, as a routine use, to a Member of Congress submitting a request involving an individual, to whom the record pertains, when the individual has requested assistance from the Member with respect to the subject matter of the record.
- 4. A record in this system of records may be disclosed, as a routine use, to a contractor of the Agency having need for the information in order to perform a contract. Recipients of information shall be required to comply with the requirements of the Privacy Act of 1974, as amended, pursuant to 5 U.S.C. 552a(m).
- A record related to an International Application filed under the Patent Cooperation Treaty in this system of records may be disclosed, as a routine use, to the International Bureau of the World Intellectual Property Organization, pursuant to the Patent Cooperation Treaty.
- 6. A record in this system of records may be disclosed, as a routine use, to another federal agency for purposes of National Security review (35 U.S.C. 181) and for review pursuant to the Atomic Energy Act (42 U.S.C. 218(c)).
- 7. A record from this system of records may be disclosed, as a routine use, to the Administrator, General Services, or his/her designee, during an inspection of records conducted by GSA as part of that agency's responsibility to recommend improvements in records management practices and programs, under authority of 44 U.S.C. 2904 and 2906. Such disclosure shall be made in accordance with the GSA regulations governing inspection of records for this purpose, and any other relevant (i.e., GSA or Commerce) directive. Such disclosure shall not be used to make determinations about individuals.
- 8. A record from this system of records may be disclosed, as a routine use, to the public after either publication of the application pursuant to 35 U.S.C. 122(b) or issuance of a patent pursuant to 35 U.S.C. 151. Further, a record may be disclosed, subject to the limitations of 37 CFR 1.14, as a routine use, to the public if the record was filed in an application which became abandoned or in which the proceedings were terminated and which application is referenced by either a published application, an application open to public inspections or an issued patent.
- 9. A record from this system of records may be disclosed, as a routine use, to a Federal, State, or local law enforcement agency, if the USPTO becomes aware of a violation or potential violation of law or regulation.

Rembrandt Wireless

**Application No.:** 13/198,568

### IN THE UNITED STATES PATENT AND TRADEMARK OFFICE

In re Application of:
Gordon F. Bremer

Confirmation No.: 8059

Application No.: 13/198,568 Group Art Unit: 2611
Filing Date: August 4, 2011 Examiner: Dac V. Ha

For: System and Method of Communication Using at Least Two Modulation

Methods

Mail Stop RCE Commissioner for Patents P.O. Box 1450 Alexandria, VA 22313-1450

Sir:

## REPLY PURSUANT TO 37 CFR § 1.114

In accordance with the Request for Continued Examination filed herewith, reconsideration is respectfully requested in view of the amendments and/or remarks as indicated below:

	Amendments to the Specification begin on page of this paper.
	<b>Amendments to the Claims</b> are reflected in the listing of the claims which begins on page 2 of this paper.
	Amendments to the Drawings begin on page of this paper and include an attached replacement sheet.
$\boxtimes$	Remarks begin on page 14 of this paper.
	The Commissioner is hereby authorized to charge any fee deficiency, charge any additional fees, or credit any overpayment of fees, associated with this application in connection with this filing, or any future filing, submitted to the U.S. Patent and Trademark Office during the pendency of this application, to Deposit Account No. 50-5519

**Application No.:** 13/198,568

This listing of claims will replace all prior versions, and listings, of claims in the application.

## **Listing of Claims:**

1-20. (Cancelled)

21. (Currently amended) A method for a master communication device configured to communicate transceiver to communicate with one or more slave transceivers according to a master/slave relationship in which a slave communication from a slave device to the master communication device occurs in response to a master communication from the master communication device to the slave device, the master communication device method comprising:

a master transceiver configured to transmit transmitting at least a first message of a plurality of data messages, the plurality of data messages being transmitted over a communication medium from the master transceiver to the one or more slave transceivers, wherein transmitting at least the first message of the plurality of data messages comprises:

transmitting first information, the first information being transmitted as part of the first message and being modulated according to a first modulation method, and transmitting second information, including a payload portion, the second information being transmitted as part of the first message and being modulated according to the first modulation method, wherein the second information comprises data intended for one of the one or more slave transceivers lower data rate data, and said first message includes and

first message address <u>information</u> data that is indicative of <u>an identity of the</u> one of the one or more slave transceivers <u>as being</u> an intended destination of the second information; and

said master transceiver configured to transmit transmitting a second message over the communication medium from the master transceiver to the one or more slave transceivers of the plurality of data messages, wherein transmitting the second message of the plurality of data messages comprises:

transmitting third information, the third information being transmitted as part of the second message and being modulated according to the first modulation method,

**Application No.:** 13/198,568

wherein the third information comprises at least information that is indicative of an impending change in modulation to a second modulation method for transmission of fourth information that is included in the second message, and

transmitting the fourth information, including a payload portion, the fourth information being transmitted as part of the second message and being transmitted after transmission of the third information, the fourth information being modulated according to the second modulation method, the second modulation method being of a different type than the first modulation method, wherein the fourth information comprises higher data rate data intended for a single slave transceiver of the one or more slave transceivers, the higher data rate data is transmitted at a higher data rate than the lower data rate data, and

second message address information that is indicative of the second message indicates that the single slave transceiver is being an intended destination of the fourth information that is included in the second message using second message address data included in the second message; and

wherein the second modulation method results in a higher data rate than the first modulation method.

- 22. (Currently amended) The master communication device method as in claim 21, wherein the master transceiver is configured to communicate over the communication medium <u>in accordance with supports</u> a multi-point communication network communication architecture.
- 23. (Currently amended) The master communication device method as in claim 21, wherein the master transceiver is configured to transmit the first message of the plurality of data messages is transmitted before the second message of the plurality of data messages.
- 24. (Currently amended) The method as in claim 21, wherein the master transceiver is configured to transmit the first message of the plurality of data messages is transmitted after the second message of the plurality of data messages.

**Application No.:** 13/198,568

(Currently amended) The master communication device method as in claim 21, 25.

wherein the master transceiver is configured to further comprising transmitting additional data

modulated according to the first modulation method after transmitting the fourth information.

26. (Currently amended) The master communication device method of claim 21,

further comprising providing a high data rate application, wherein transmission of the payload

portion included in the fourth information is provided comprises communicating for the a high

data rate application.

27. (Currently amended) The master communication device method as in claim 26,

wherein the high data rate application is configured to access the is an Internet access

application.

28. (Currently amended) The master communication device method of claim 21,

further comprising providing a low data rate application, wherein transmission of the payload

portion included in the second information is provided for a comprises communicating for the

low data rate application.

29. (Currently amended) The master communication device method of claim 28,

wherein the low data rate application is selected from the group consisting of: power monitoring

and or control applications.

30. (Currently amended) The master communication device method as in claim 21,

further comprising wherein the master transceiver is configured to receive receiving by the

master transceiver, after the transmitting of the second message, slave data from the single slave

transceiver of the one or more slave transceivers, and the slave data is received after transmission

of the second message and is modulated according to the second modulation method.

**Application No.:** 13/198,568

31. (Currently amended) The <u>master communication device</u> method as in claim 30,

wherein the slave data from the single slave transceiver is received in response to a request sent

from the master transceiver to the single slave transceiver, the request indicating that the master

transceiver requests data from the single slave transceiver.

32. (Currently amended) The master communication device method as in claim 21,

wherein lower data rate data the second information comprises user data.

33. (Currently amended) The master communication device method as in claim 21,

wherein higher data rate data the fourth information comprises user data.

34. (Currently amended) The master communication device method as in claim 21,

wherein the master transceiver is configured to transmit transmitting the a plurality of user data

messages, and the first and second messages correspond to messages in the are a plurality of user

data messages.

35. (Currently amended) The master communication device method as in claim 34,

wherein each of the plurality of user data messages comprises message-specific first information

and message-specific second information, and for each of the plurality of user data messages:

the message-specific first information is modulated according to the first modulation

method and the message-specific first information is indicative of indicates whether the message-

specific second information will be modulated using a different type of modulation method than

is used for the message-specific first information; and

the user data message indicates that is indicative of a message-specific slave transceiver

from among the one or more slave transceivers is being an intended destination of the message-

specific second information.

36. (Currently amended) The master communication device method as in claim 35,

wherein:

**Application No.:** 13/198,568

for the first message, the message-specific first information comprises the first information and the message-specific second information comprises the second information; and for the second message, the message-specific first information comprises the third information and the message-specific second information comprises the fourth information.

- 37. (Currently amended) The master communication device method as in claim 35, wherein the message-specific first information is indicative of whether the message-specific second information will be modulated according to the first modulation method or the second modulation method.
- 38. (Currently amended) The master communication device method as in claim 21, wherein the master transceiver is configured to transmit further comprising transmitting a third message of the plurality of data messages, wherein transmitting the third message comprises:

transmitting fifth information, the fifth information being transmitted as part of the third message and being modulated according to the first modulation method, wherein the fifth information is indicative of an impending change in modulation to the second modulation method for transmission of sixth information that is included the third message; and

transmitting the sixth information, including a payload portion, the sixth information being transmitted as part of the third message and being transmitted after the fifth information and transitioning from the first modulation method to the second modulation method, the sixth information being modulated according to the second modulation method, wherein the sixth information comprises additional higher data rate data intended for an individual slave transceiver of the one or more slave transceivers, and

third message address information that is indicative of the third message indicates an identity of the individual slave transceiver of the one or more slave transceivers as being an intended destination of the sixth information that is included in the third message using third message address data included in the third message.

**Application No.:** 13/198,568

39. (Currently amended) The <u>master communication device</u> method as in claim 38, wherein the master transceiver is configured to transmit where the transmitting of the third message occurs after the transmitting of the first message and after the transmitting of the second message.

- 40. (Currently amended) The master communication device method as in claim 38, wherein the single slave transceiver and the individual slave transceiver are the same slave transceiver.
- 41. (Currently amended) The master communication device method as in claim 21, wherein the first information that is included in the first message comprises the first message address data.
  - 42-61. (Cancelled).
- 62. (New) A communication device configured to communicate according to a master/slave relationship in which a slave communication from a slave to a master occurs in response to a master communication from the master to the slave, the device comprising:

a transceiver in the role of the master according to the master/slave relationship that is configured to send at least a plurality of communications, wherein each communication from among said plurality of communications comprises at least a respective first portion and a respective payload portion, wherein each communication from among said plurality of communications is addressed for an intended destination of the respective payload portion of that communication, and wherein for each communication from among said plurality of communications:

said respective first portion is modulated according to a first modulation method from among at least two types of modulation methods, wherein the at least two types of modulation methods comprise the first modulation method and a second modulation

**Application No.:** 13/198,568

method, wherein the second modulation method is of a different type than the first modulation method.

said respective first portion comprises an indication of which of the first modulation method and the second modulation method is used for modulating respective payload data in the respective payload portion, and

the payload data is modulated according to at least one of the first modulation method or the second modulation method in accordance with what is indicated by the respective first portion;

the transceiver further configured to send at least a first communication of the plurality of communications such that payload data included in a payload portion of the first communication is modulated according to the second modulation method based on a first portion of the first communication indicating that the second modulation method will be used for modulating the payload data in the payload portion of the first communication, wherein the payload data is included in the first communication after the first portion of the first communication;

the transceiver further configured to send at least a second communication of the plurality of communications such that payload data included in a payload portion of the second communication is modulated according to the first modulation method based on a first portion of the second communication indicating that the first modulation method will be used for modulating the payload data in the payload portion of the second communication.

- 63. (New) The communication device as in claim 62, wherein the transceiver is further configured to receive at least a first response from a slave transceiver based on sending the first communication, and the first response comprises at least first response data that modulated according to the second modulation method.
- 64 (New) The communication device as in claim 63, wherein the first response was explicitly requested in the first communication.

**Application No.:** 13/198,568

65. (New) The communication device as in claim 63, wherein the transceiver is further configured to receive at least a second response based on sending the second communication, and the second response comprises at least second response data that is modulated according to the first modulation method.

66. (New) A master communication device configured to communicate according to a master/slave relationship in which a slave communication from a slave device to the master communication device occurs in response to a master communication from the master communication device to the slave device, the master communication device comprising:

a transceiver configured to transmit signals over a communications medium to a slave device using at least two different types of modulation methods and to receive one or more responses over the communication medium that comprise at least respective response data that is modulated according to one of the at least two different types of modulation methods, the at least two different types of modulation methods comprising a first modulation method and a second modulation method, wherein the transmitted signals comprise first transmitted signals and second transmitted signals, the first transmitted signals comprise at least two transmission sequences, the at least two transmission sequences include a first transmission sequence and a second transmission sequence, the transceiver is configured to transmit the first transmission sequence using the first modulation method, and the transceiver is configured to transmit the second transmission sequence using the second modulation method wherein:

the first transmission sequence includes information that is indicative of an impending change in modulation method from the first modulation method to the second modulation method.

the second transmission sequence includes a payload portion that is transmitted after the first transmission sequence,

the first transmitted signals include first address information that is indicative of the slave device being an intended destination of the payload portion,

the second transmitted signals comprise at least a third transmission sequence and a fourth transmission sequence,

**Application No.:** 13/198,568

the transceiver is configured to transmit the third transmission sequence using the first modulation method.

the transceiver is configured to transmit the fourth transmission sequence using the first modulation method,

the third transmission sequence includes information indicative that the fourth transmission sequence will be transmitted using the first modulation method,

the fourth transmission sequence includes a second payload portion that is transmitted after the third transmission sequence, and

the second transmitted signals include second address information that is indicative of a specified slave device being an intended destination of the second payload portion.

67. (New) The master communication device as in claim 66, wherein the first transmission sequence also includes information that is indicative of the type of modulation method used for the second transmission sequence.

68. (New) The master communication device as in claim 66, wherein the master communication device is configured to implement a polled multipoint protocol.

69. (New) The master communication device as in claim 66, wherein the first transmission sequence includes a training signal.

70. (New) The master communication device as in claim 69, wherein the training signal confirms that a slave may communicate using a particular type of modulation method.

71. (New) The master communication device as in claim 69, wherein the training signal establishes signal level compensation.

**Application No.:** 13/198,568

72. (New) The master communication device as in claim 69, wherein the training

signal establishes a recovery time.

73. (New) The master communication device as in claim 69, wherein the training

signal permits channel equalization.

74. (New) The master communication device as in claim 69, wherein the training

signal permits echo cancellation.

75. (New) The master communication device as in claim 69, wherein the training

signal includes parameters for optimizing performance.

76. (New) The master communication device as in claim 69, wherein the training

signal includes parameters for the selection of optional features.

77. (New) The master communication device as in claim 66, wherein the transceiver

comprises a modulator configured to modulate information according to one or more of the first

modulation method or the second modulation method.

78. (New) The master communication device as in claim 77, wherein the transceiver

further comprises a demodulator, the demodulator is configured to demodulate information from

a signal transmitted by a slave, and the signal transmitted by the slave is modulated according to

the first modulation method or the second modulation method.

79. (New) The master communication device as in claim 78, wherein the transceiver

further comprises a central processing unit (CPU) operably coupled to the modulator, said CPU

configured to operate according to programmed instructions to select either said first modulation

method or said second modulation method.

**Application No.:** 13/198,568

80. (New) The master communication device as in claim 79, wherein the transceiver

further comprises a memory device operably coupled to said CPU, and wherein said memory

device is configured to store said programmed instructions.

81. (New) The master communication device as in claim 66, wherein the second

modulation method communicates at a data rate that is higher than that of the first modulation

method.

82. (New) The master communication device as in claim 81, wherein said second

modulation method is used for an application requiring Internet access.

83. (New) The master communication device as in claim 66, wherein at least one of

said first or second modulation methods implements phase modulation.

84. (New) The master communication device as in claim 83, wherein said at least one

of said first or second modulation methods also implements amplitude modulation.

85. (New) The master communication device as in claim 66, wherein at least one of

said first or second modulation methods implements quadrature amplitude modulation.

86. (New) The master communication device as in claim 66, wherein at least one of

said first or second modulation methods implements discrete multitone modulation.

87. (New) The master communication device as in claim 66, wherein said master

communication device is configured to communicate with a first slave using said first

modulation method and to communicate with a second slave using said second modulation

method.

**Application No.:** 13/198,568

88. (New) The master communication device as in claim 66, wherein said transceiver

is configured to receive transmission signals from a slave device according to one or more of

said first modulation method or said second modulation method.

89. (New) The master communication device as in claim 87, wherein said transceiver

is configured to transmit data in a third payload portion according to said first modulation

method, and wherein said transceiver is configured to receive a slave response from a slave

device with a received payload portion modulated using the first modulation method.

90. (New) The master communication device as in claim 66, wherein said master

communication device is configured to operate in a multipoint network with a plurality of slave

devices.

91. (New) The master communication device as in claim 66, wherein the master

communication device is configured to transmit a trailing signal to complete the master

communication transmission.

92. (New) The master communication device as in claim 66, wherein the master

transceiver is configured to transmit a plurality of user data messages, wherein each of the

plurality of user data messages comprises message-specific first information and message-

specific second information, and for each of the plurality of user data messages:

the message-specific first information is modulated according to the first modulation

method and the message-specific first information is indicative of whether the message-specific

second information will be modulated using a different type of modulation method than is used

for the message-specific first information; and

the user data message is indicative of a message-specific slave transceiver from among

one or more slave transceivers being an intended destination of the message-specific second

information.

**Application No.:** 13/198,568

#### REMARKS

Upon entering the foregoing amendments, claims 21-41 and 62-92 will be pending in the present application, of which claims 21, 62 and 66 are independent. Claims 21-41 have been amended, Claims 42-61 have been cancelled without prejudice. Claims 62-92 are new. Support for the amendments and new claims can be found throughout the application, for example in at least paragraphs [0029] – [0040].

#### **New and Amended Claims**

Applicant has amended claims 21-41 to clarify their respective embodiments. Additionally, Applicant has added new claims 62-92. Applicant respectfully submits that both amended claims 21-41 and new claims 62-92 are allowable for at least similar reasons as those applicable to the claims that were the subject of the Supplemental Notice of Allowability mailed November 14, 2012. As such, a subsequent Notice of Allowance is requested for pending claims 21-41 and 62-92.

#### Conclusion

In light of the above amendments and remarks, Applicant respectfully submits that the present application is in condition for allowance, and Applicant respectfully requests a Notice of Allowance for the pending claims 21-41 and 62-92. Should Examiner Ha identify any outstanding issues that would prevent such an allowance, he is urged to contact Applicant's undersigned representative using the contact information below.

Date: February 5, 2013 / Ioseph R. Klinicki/

Joseph R. Klinicki Registration No. 68,505

Condo Roccia LLP One Liberty Place 1650 Market Street, Suite 2200 Philadelphia, PA 19103 Telephone: (215) 558-5727

Facsimile: (215) 558-5676

Application Number:	131	98568					
Filing Date:	04-	Aug-2011					
Title of Invention:	System and Method of Communication Using at Least Two Modulation Methods						
First Named Inventor/Applicant Name:	Goi	Gordon F. Bremer					
Filer:	Jos	eph R. Klinicki/Cas	sandra Katz				
Attorney Docket Number:	attorney Docket Number: REMB_0109_USCON2						
Filed as Large Entity							
Utility under 35 USC 111(a) Filing Fees							
Description		Fee Code	Quantity	Amount	Sub-Total in USD(\$)		
Basic Filing:							
Pages:							
Claims:							
Claims in excess of 20		1202	11	62	682		
Miscellaneous-Filing:							
Petition:							
Patent-Appeals-and-Interference:							
Post-Allowance-and-Post-Issuance: Rembrandt Wireless							

Description	Fee Code	Quantity	Amount	Sub-Total in USD(\$)
Miscellaneous:				
Request for continued examination	1801	1	930	930
	1612			

Electronic Ack	Electronic Acknowledgement Receipt					
EFS ID:	14878209					
Application Number:	13198568					
International Application Number:						
Confirmation Number:	8059					
Title of Invention:	System and Method of Communication Using at Least Two Modulation Methods					
First Named Inventor/Applicant Name:	Gordon F. Bremer					
Customer Number:	15027					
Filer:	Joseph R. Klinicki/Cassandra Katz					
Filer Authorized By:	Joseph R. Klinicki					
Attorney Docket Number:	REMB_0109_USCON2					
Receipt Date:	05-FEB-2013					
Filing Date:	04-AUG-2011					
Time Stamp:	14:55:28					
Application Type:	Utility under 35 USC 111(a)					

# **Payment information:**

Submitted with Payment	yes
Payment Type	Deposit Account
Payment was successfully received in RAM	\$1612
RAM confirmation Number	1268
Deposit Account	505519
Authorized User	

The Director of the USPTO is hereby authorized to charge indicated fees and credit any overpayment as follows:

Exrge Gry Additional Fees required under 37 C.F.R. Section 1.16 (National application filing, search, and examination fees)

Apple Indditire intrande Wireless Teeniologies tepperande 20200000 1182020-00036 Page 00379

Charge any Additional Fees required under 37 C.F.R. Section 1.19 (Document supply fees)

Charge any Additional Fees required under 37 C.F.R. Section 1.20 (Post Issuance fees)

Charge any Additional Fees required under 37 C.F.R. Section 1.21 (Miscellaneous fees and charges)

# File Listing:

Document Number	Document Description	File Name	File Size(Bytes)/ Message Digest	Multi Part /.zip	Pages (if appl.)
1	Request for Continued Examination	REMB_0109_USCON2_RCETran	697792	no	3
'	(RCE)	smittal.pdf	3cfb5ced1a96acc7dbf1f452c490d537f4590 9e0	110	3
Warnings:					
Information:					
2		REMB_0109_USCON2_Amend ment_to_be_filed_with_RCE_a	123293	yes	14
_		fter_NOA_dtd_11_5_12.pdf	c967d9f4d1ca21dfb8244dfde5d01390bc9a 46e6	,	
	Multip	part Description/PDF files in .	zip description		
	Document De	Start	E	End	
	Amendment Submitted/Entere	1	1		
	Claims	2	13		
	Applicant Arguments/Remarks	14	1	14	
Warnings:					
Information:					
3	Fee Worksheet (SB06)	fee-info.pdf	32221	no	2
	. 22 22		de3ffeeb50ad7de370d2a819631a6342cb8 47d2a	.,0	-
Warnings:					
Information:					
		Total Files Size (in bytes)	. 85	53306	

This Acknowledgement Receipt evidences receipt on the noted date by the USPTO of the indicated documents, characterized by the applicant, and including page counts, where applicable. It serves as evidence of receipt similar to a Post Card, as described in MPEP 503.

#### New Applications Under 35 U.S.C. 111

If a new application is being filed and the application includes the necessary components for a filing date (see 37 CFR 1.53(b)-(d) and MPEP 506), a Filing Receipt (37 CFR 1.54) will be issued in due course and the date shown on this Acknowledgement Receipt will establish the filing date of the application.

#### National Stage of an International Application under 35 U.S.C. 371

If a timely submission to enter the national stage of an international application is compliant with the conditions of 35 U.S.C. 371 and other applicable requirements a Form PCT/DO/EO/903 indicating acceptance of the application as a national stage submission under 35 U.S.C. 371 will be issued in addition to the Filing Receipt, in due course.

#### New International Application Filed with the USPTO as a Receiving Office

If a new international application is being filed and the international application includes the necessary components for an international filing date (see PCT Article 11 and MPEP 1810), a Notification of the International Application Number and of the International Filing Date (Form PCT/RO/105) will be issued in due course, subject to prescriptions concerning national security, and the date shown on this Acknowledgement Receipt will establish the international filing date of the application.

P	PATENT APPLICATION FEE DETERMINATION RECORD  Substitute for Form PTO-875						pplication or l	Docket Number 8,568	Fil	ing Date 04/2011	To be Mailed
	AF	PPLICATION A	AS FILE		Column 2)		SMALL	ENTITY	OR		HER THAN
H	FOR		JMBER FIL		MBER EXTRA		RATE (\$)	FEE (\$)	J	RATE (\$)	FEE (\$)
BASIC FEE (37 CFR 1.16(a), (b), or (c))		or (c))	N/A	N/A			N/A		1	N/A	(.,
	SEARCH FEE (37 CFR 1.16(k), (i), o		N/A		N/A		N/A		1	N/A	
	EXAMINATION FE (37 CFR 1.16(o), (p), o	Ε	N/A		N/A		N/A			N/A	
	AL CLAIMS CFR 1.16(i))		min	us 20 = *			X \$ =		OR	X \$ =	
IND	EPENDENT CLAIM	S	mi	nus 3 = *			X \$ =			X \$ =	
(37 CFR 1.16(h))  APPLICATION SIZE FEE (37 CFR 1.16(s))  If the specification and drawings exceed 100 sheets of paper, the application size fee due is \$250 (\$125 for small entity) for each additional 50 sheets or fraction thereof. See 35 U.S.C. 41(a)(1)(G) and 37 CFR 1.16(s).											
Ш	MULTIPLE DEPEN			477							
* If t	he difference in colu		,				TOTAL			TOTAL	
	APPI	(Column 1)	AMEND	DED — PART II (Column 2)	(Column 3)	OTHER THAN SMALL ENTITY OR SMALL ENTI					
TN		CLAIMS REMAINING AFTER AMENDMENT		HIGHEST NUMBER PREVIOUSLY PAID FOR	PRESENT EXTRA		RATE (\$)	ADDITIONAL FEE (\$)		RATE (\$)	ADDITIONAL FEE (\$)
AMENDMENT	Total (37 CFR 1.16(i))	*	Minus	**	=		X \$ =		OR	X \$ =	
N.	Independent (37 CFR 1.16(h))	*	Minus	***	=		X \$ =		OR	X \$ =	
AM	Application Si	ze Fee (37 CFR 1	.16(s))								
	FIRST PRESEN	ITATION OF MULTIP	LE DEPEN	DENT CLAIM (37 CFF	R 1.16(j))				OR		
							TOTAL ADD'L FEE		OR	TOTAL ADD'L FEE	
		(Column 1)		(Column 2)	(Column 3)		•				
	02/05/2013	CLAIMS REMAINING AFTER AMENDMENT		HIGHEST NUMBER PREVIOUSLY PAID FOR	PRESENT EXTRA		RATE (\$)	ADDITIONAL FEE (\$)		RATE (\$)	ADDITIONAL FEE (\$)
	Total (37 CFR 1.16(i))	* 52	Minus	** 41	= 11		X \$ =		OR	X \$62 =	682
AMENDMENT	Independent (37 CFR 1.16(h))	* 3	Minus	*** 3	= 0		X \$ =		OR	X \$250 =	0
ΨĮ	Application Si	ze Fee (37 CFR 1	.16(s))								
₽	FIRST PRESEN	ITATION OF MULTIP	LE DEPEN	DENT CLAIM (37 CFF	R 1.16(j))				OR		
							TOTAL ADD'L FEE		OR	TOTAL ADD'L FEE	682
** If *** I	the entry in column the "Highest Numbe f the "Highest Numb "Highest Number P	er Previously Paid er Previously Paid	For" IN TH For" IN T	IIS SPACE is less HIS SPACE is less	than 20, enter "20' s than 3, enter "3".		/TĂERE	nstrument Ex ESA LINDSAY priate box in colu	<b>'</b> /	er:	

This collection of information is required by 37 CFR 1.16. The information is required to obtain or retain a benefit by the public which is to file (and by the USPTO to process) an application. Confidentiality is governed by 35 U.S.C. 122 and 37 CFR 1.14. This collection is estimated to take 12 minutes to complete, including gathering, preparing, and submitting the completed application form to the USPTO. Time will vary depending upon the individual case. Any comments on the amount of time you require to complete this form and/or suggestions for reducing this burden, should be sent to the Chief Information Officer, U.S. Patent and Trademark Office, U.S. Department of Commerce, P.O. Box 1450, Alexandria, VA 22313-1450. DO NOT SEND FEES OR COMPLETED FORMS TO THIS ADDRESS. SEND TO: Commissioner for Patents, P.O. Box 1450, Alexandria, VA 22313-1450.

Rembrandt Wireless Lyou need assistance in completing the form, call 1-800-PTO-9199 and select option 2.

UNITED STATES DEPARTMENT OF COMMERCE United States Patent and Trademark Office Address: COMMISSIONER FOR PATENTS P.O. Box 1450 Alexandria, Virginia 22313-1450

## NOTICE OF ALLOWANCE AND FEE(S) DUE

15027 7590 Condo Roccia LLP 1650 Market Street Suite 2200 Philadelphia, PA 19103 04/11/2013

EXAMINER

HA, DAC V

ART UNIT PAPER NUMBER

2633

DATE MAILED: 04/11/2013

APPLICATION NO.	FILING DATE	FIRST NAMED INVENTOR	ATTORNEY DOCKET NO.	CONFIRMATION NO.
13/108 568	08/04/2011	Gordon F. Bremer	REMR 0100 USCON2	8050

TITLE OF INVENTION: System and Method of Communication Using at Least Two Modulation Methods

APPLN. TYPE	ENTITY STATUS	ISSUE FEE DUE	PUBLICATION FEE DUE	PREV. PAID ISSUE FEE	TOTAL FEE(S) DUE	DATE DUE
nonprovisional	UNDISCOUNTED	\$1780	\$300	\$0	\$2080	07/11/2013

THE APPLICATION IDENTIFIED ABOVE HAS BEEN EXAMINED AND IS ALLOWED FOR ISSUANCE AS A PATENT. PROSECUTION ON THE MERITS IS CLOSED. THIS NOTICE OF ALLOWANCE IS NOT A GRANT OF PATENT RIGHTS. THIS APPLICATION IS SUBJECT TO WITHDRAWAL FROM ISSUE AT THE INITIATIVE OF THE OFFICE OR UPON PETITION BY THE APPLICANT. SEE 37 CFR 1.313 AND MPEP 1308.

THE ISSUE FEE AND PUBLICATION FEE (IF REQUIRED) MUST BE PAID WITHIN THREE MONTHS FROM THE MAILING DATE OF THIS NOTICE OR THIS APPLICATION SHALL BE REGARDED AS ABANDONED. THIS STATUTORY PERIOD CANNOT BE EXTENDED. SEE 35 U.S.C. 151. THE ISSUE FEE DUE INDICATED ABOVE DOES NOT REFLECT A CREDIT FOR ANY PREVIOUSLY PAID ISSUE FEE IN THIS APPLICATION. IF AN ISSUE FEE HAS PREVIOUSLY BEEN PAID IN THIS APPLICATION (AS SHOWN ABOVE), THE RETURN OF PART B OF THIS FORM WILL BE CONSIDERED A REQUEST TO REAPPLY THE PREVIOUSLY PAID ISSUE FEE TOWARD THE ISSUE FEE NOW DUE.

#### HOW TO REPLY TO THIS NOTICE:

I. Review the ENTITY STATUS shown above. If the ENTITY STATUS is shown as SMALL or MICRO, verify whether entitlement to that entity status still applies.

If the ENTITY STATUS is the same as shown above, pay the TOTAL FEE(S) DUE shown above.

If the ENTITY STATUS is changed from that shown above, on PART B - FEE(S) TRANSMITTAL, complete section number 5 titled "Change in Entity Status (from status indicated above)".

For purposes of this notice, small entity fees are 1/2 the amount of undiscounted fees, and micro entity fees are 1/2 the amount of small entity fees.

II. PART B - FEE(S) TRANSMITTAL, or its equivalent, must be completed and returned to the United States Patent and Trademark Office (USPTO) with your ISSUE FEE and PUBLICATION FEE (if required). If you are charging the fee(s) to your deposit account, section "4b" of Part B - Fee(s) Transmittal should be completed and an extra copy of the form should be submitted. If an equivalent of Part B is filed, a request to reapply a previously paid issue fee must be clearly made, and delays in processing may occur due to the difficulty in recognizing the paper as an equivalent of Part B.

III. All communications regarding this application must give the application number. Please direct all communications prior to issuance to Mail Stop ISSUE FEE unless advised to the contrary.

IMPORTANT REMINDER: Utility patents issuing on applications filed on or after Dec. 12, 1980 may require payment of maintenance fees. It is patentee's responsibility to ensure timely payment of maintenance fees when due. Remidiant Wifeless

#### PART B - FEE(S) TRANSMITTAL

## Complete and send this form, together with applicable fee(s), to: Mail Mail Stop ISSUE FEE

Mail Stop ISSUE FEE Commissioner for Patents

P.O. Box 1450 Alexandria, Virginia 22313-1450

or Fax (571)-273-2885

INSTRUCTIONS: This form should be used for transmitting the ISSUE FEE and PUBLICATION FEE (if required). Blocks 1 through 5 should be completed where appropriate. All further correspondence including the Patent, advance orders and notification of maintenance fees will be mailed to the current correspondence address as indicated unless corrected below or directed otherwise in Block 1, by (a) specifying a new correspondence address; and/or (b) indicating a separate "FEE ADDRESS" for maintenance fee notifications.

Note: A certificate of mailing can only be used for domestic mailings of the Fee(s) Transmittal. This certificate cannot be used for any other accompanying papers. Each additional paper, such as an assignment or formal drawing, must CURRENT CORRESPONDENCE ADDRESS (Note: Use Block 1 for any change of address) have its own certificate of mailing or transmission. Certificate of Mailing or Transmission I hereby certify that this Fee(s) Transmittal is being deposited with the United States Postal Service with sufficient postage for first class mail in an envelope addressed to the Mail Stop ISSUE FEE address above, or being facsimile transmitted to the USPTO (571) 273-2885, on the date indicated below. 15027 04/11/2013 Condo Roccia LLP 1650 Market Street **Suite 2200** (Depositor's name Philadelphia, PA 19103 (Signature (Date APPLICATION NO. FILING DATE FIRST NAMED INVENTOR ATTORNEY DOCKET NO. CONFIRMATION NO. 13/198.568 08/04/2011 Gordon F. Bremer REMB 0109 USCON2 8059 TITLE OF INVENTION: System and Method of Communication Using at Least Two Modulation Methods APPLN. TYPE ENTITY STATUS ISSUE FEE DUE PUBLICATION FEE DUE PREV. PAID ISSUE FEE TOTAL FEE(S) DUE DATE DUE nonprovisional UNDISCOUNTED \$1780 \$300 \$2080 07/11/2013 EXAMINER ART UNIT CLASS-SUBCLASS HA, DAC V 375-261000 2633 1. Change of correspondence address or indication of "Fee Address" (37 CFR 1.363). 2. For printing on the patent front page, list (1) the names of up to 3 registered patent attorneys ☐ Change of correspondence address (or Change of Correspondence Address form PTO/SB/122) attached. or agents OR, alternatively, (2) the name of a single firm (having as a member a registered attorney or agent) and the names of up to 2 registered patent attorneys or agents. If no name is ☐ "Fee Address" indication (or "Fee Address" Indication form PTO/SB/47; Rev 03-02 or more recent) attached. Use of a Customer Number is required. listed, no name will be printed. 3. ASSIGNEE NAME AND RESIDENCE DATA TO BE PRINTED ON THE PATENT (print or type) PLEASE NOTE: Unless an assignee is identified below, no assignee data will appear on the patent. If an assignee is identified below, the document has been filed for recordation as set forth in 37 CFR 3.11. Completion of this form is NOT a substitute for filing an assignment. (A) NAME OF ASSIGNEE (B) RESIDENCE: (CITY and STATE OR COUNTRY) Please check the appropriate assignee category or categories (will not be printed on the patent): 🔲 Individual 🔲 Corporation or other private group entity 🖵 Government 4b. Payment of Fee(s): (Please first reapply any previously paid issue fee shown above) 4a. The following fee(s) are submitted: A check is enclosed. ☐ Publication Fee (No small entity discount permitted) Payment by credit card. Form PTO-2038 is attached. The Director is hereby authorized to charge the required fee(s), any deficiency, or credit any Advance Order - # of Copies _ overpayment, to Deposit Account Number

Rembrandt Wireless

S. Change in Entity Status (from status indicated above)	
☐ Applicant certifying micro entity status. See 37 CFR 1.29	NOTE: Absent a valid certification of Micro Entity Status (see form PTO/SB/15A and 15B), issue fee payment in the micro entity amount will not be accepted at the risk of application abandonment.
☐ Applicant asserting small entity status. See 37 CFR 1.27	<u>NOTE:</u> If the application was previously under micro entity status, checking this box will be taken to be a notification of loss of entitlement to micro entity status.
Applicant changing to regular undiscounted fee status.	<u>NOTE:</u> Checking this box will be taken to be a notification of loss of entitlement to small or micro entity status, as applicable.
NOTE: The Issue Fee and Publication Fee (if required) will not be accep nterest as shown by the records of the United States Patent and Tradema	ted from anyone other than the applicant; a registered attorney or agent; or the assignee or other party in rk Office.
Authorized Signature	Date
Typed or printed name	Registration No
in application. Confidentiality is governed by 35 U.S.C. 122 and 37 CFI	tion is required to obtain or retain a benefit by the public which is to file (and by the USPTO to process) R 1.14. This collection is estimated to take 12 minutes to complete, including gathering, preparing, and ry depending upon the individual case. Any comments on the amount of time you require to complete the Chief Information Officer, U.S. Patent and Trademark Office, U.S. Department of Commerce, P.O. to COMPLETED FORMS TO THIS ADDRESS. SEND TO: Commissioner for Patents, P.O. Box 1450,
Box 1450, Alexandria, Virginia 22313-1450. DO NOT SEND FEES OR Mexandria, Virginia 22313-1450	COMPLETED FORMS TO THIS ADDRESS. SEND TO: Commissioner for Patents, P.O. Box 1450,

Under the Paperwork Reduction Act of 1995, no persons are required to respond to a collection of information unless it displays a valid OMB control number.



## UNITED STATES PATENT AND TRADEMARK OFFICE

UNITED STATES DEPARTMENT OF COMMERCE United States Patent and Trademark Office Address: COMMISSIONER FOR PATENTS

P.O. Box 1450 Alexandria, Virginia 22313-1450 www.uspto.gov

DATE MAILED: 04/11/2013

APPLICATION NO.	FILING DATE	FIRST NAMED INVENTOR	ATTORNEY DOCKET NO.	CONFIRMATION NO.
13/198,568	08/04/2011	Gordon F. Bremer	REMB_0109_USCON2	8059
15027 7:	590 04/11/2013		EXAM	INER
Condo Roccia Ll			HA, D	AC V
1650 Market Stree Suite 2200	t		ART UNIT	PAPER NUMBER
Philadelphia, PA 1	9103		2633	

# Determination of Patent Term Adjustment under 35 U.S.C. 154 (b)

(application filed on or after May 29, 2000)

The Patent Term Adjustment to date is 0 day(s). If the issue fee is paid on the date that is three months after the mailing date of this notice and the patent issues on the Tuesday before the date that is 28 weeks (six and a half months) after the mailing date of this notice, the Patent Term Adjustment will be 0 day(s).

If a Continued Prosecution Application (CPA) was filed in the above-identified application, the filing date that determines Patent Term Adjustment is the filing date of the most recent CPA.

Applicant will be able to obtain more detailed information by accessing the Patent Application Information Retrieval (PAIR) WEB site (http://pair.uspto.gov).

Any questions regarding the Patent Term Extension or Adjustment determination should be directed to the Office of Patent Legal Administration at (571)-272-7702. Questions relating to issue and publication fee payments should be directed to the Customer Service Center of the Office of Patent Publication at 1-(888)-786-0101 or (571)-272-4200.

## **Privacy Act Statement**

The Privacy Act of 1974 (P.L. 93-579) requires that you be given certain information in connection with your submission of the attached form related to a patent application or patent. Accordingly, pursuant to the requirements of the Act, please be advised that: (1) the general authority for the collection of this information is 35 U.S.C. 2(b)(2); (2) furnishing of the information solicited is voluntary; and (3) the principal purpose for which the information is used by the U.S. Patent and Trademark Office is to process and/or examine your submission related to a patent application or patent. If you do not furnish the requested information, the U.S. Patent and Trademark Office may not be able to process and/or examine your submission, which may result in termination of proceedings or abandonment of the application or expiration of the patent.

The information provided by you in this form will be subject to the following routine uses:

- 1. The information on this form will be treated confidentially to the extent allowed under the Freedom of Information Act (5 U.S.C. 552) and the Privacy Act (5 U.S.C 552a). Records from this system of records may be disclosed to the Department of Justice to determine whether disclosure of these records is required by the Freedom of Information Act.
- 2. A record from this system of records may be disclosed, as a routine use, in the course of presenting evidence to a court, magistrate, or administrative tribunal, including disclosures to opposing counsel in the course of settlement negotiations.
- 3. A record in this system of records may be disclosed, as a routine use, to a Member of Congress submitting a request involving an individual, to whom the record pertains, when the individual has requested assistance from the Member with respect to the subject matter of the record.
- 4. A record in this system of records may be disclosed, as a routine use, to a contractor of the Agency having need for the information in order to perform a contract. Recipients of information shall be required to comply with the requirements of the Privacy Act of 1974, as amended, pursuant to 5 U.S.C. 552a(m).
- 5. A record related to an International Application filed under the Patent Cooperation Treaty in this system of records may be disclosed, as a routine use, to the International Bureau of the World Intellectual Property Organization, pursuant to the Patent Cooperation Treaty.
- 6. A record in this system of records may be disclosed, as a routine use, to another federal agency for purposes of National Security review (35 U.S.C. 181) and for review pursuant to the Atomic Energy Act (42 U.S.C. 218(c)).
- 7. A record from this system of records may be disclosed, as a routine use, to the Administrator, General Services, or his/her designee, during an inspection of records conducted by GSA as part of that agency's responsibility to recommend improvements in records management practices and programs, under authority of 44 U.S.C. 2904 and 2906. Such disclosure shall be made in accordance with the GSA regulations governing inspection of records for this purpose, and any other relevant (i.e., GSA or Commerce) directive. Such disclosure shall not be used to make determinations about individuals.
- 8. A record from this system of records may be disclosed, as a routine use, to the public after either publication of the application pursuant to 35 U.S.C. 122(b) or issuance of a patent pursuant to 35 U.S.C. 151. Further, a record may be disclosed, subject to the limitations of 37 CFR 1.14, as a routine use, to the public if the record was filed in an application which became abandoned or in which the proceedings were terminated and which application is referenced by either a published application, an application open to public inspection or an issued patent.
- 9. A record from this system of records may be disclosed, as a routine use, to a Federal, State, or local law enforcement agency, if the USPTO becomes aware of a violation or potential violation of law or regulation.

	Application No.	Applicant(s)			
Notice of Allowability	13/198,568 <b>Examiner</b>	BREMER, GORDON F.  Art Unit AIA (First Inventor to			
Notice of Allowability	DAC HA	2633	File) Status		
			No		
The MAILING DATE of this communication appear All claims being allowable, PROSECUTION ON THE MERITS IS (herewith (or previously mailed), a Notice of Allowance (PTOL-85) of NOTICE OF ALLOWABILITY IS NOT A GRANT OF PATENT RICE of the Office or upon petition by the applicant. See 37 CFR 1.313	OR REMAINS) CLOSED in this apport of the appropriate communication GHTS. This application is subject to	lication. If not will be mailed i	included n due course. <b>THIS</b>		
<ol> <li>This communication is responsive to <u>02/05/13</u>.</li> <li>A declaration(s)/affidavit(s) under <b>37 CFR 1.130(b)</b> was/</li> </ol>	wara filad an				
<ol> <li>An election was made by the applicant in response to a restring requirement and election have been incorporated into this action.</li> </ol>		ne interview on	; the restriction		
3. The allowed claim(s) is/are <u>21-41</u> , 62-87, 89, 88, 90-92, renumary be eligible to benefit from the <b>Patent Prosecution High</b> corresponding application. For more information, please see to <u>PPHfeedback@uspto.gov</u> .	way program at a participating intel	lectual property	office for the		
4. 🔲 Acknowledgment is made of a claim for foreign priority under	35 U.S.C. § 119(a)-(d) or (f).				
Certified copies:					
a) ☐ All b) ☐ Some *c) ☐ None of the:					
1.   Certified copies of the priority documents have	been received.				
2.   Certified copies of the priority documents have	been received in Application No	·			
<ol><li>Copies of the certified copies of the priority doc</li></ol>	uments have been received in this r	iational stage a	pplication from the		
International Bureau (PCT Rule 17.2(a)).					
* Certified copies not received:					
Interim copies:					
, , , , ,	es of the priority documents have be				
Applicant has THREE MONTHS FROM THE "MAILING DATE" o noted below. Failure to timely comply will result in ABANDONME THIS THREE-MONTH PERIOD IS NOT EXTENDABLE.		complying with	the requirements		
5. CORRECTED DRAWINGS ( as "replacement sheets") must	be submitted.				
including changes required by the attached Examiner's Paper No./Mail Date	Amendment / Comment or in the O	ffice action of			
Identifying indicia such as the application number (see 37 CFR 1.8 each sheet. Replacement sheet(s) should be labeled as such in th			not the back) of		
<ol> <li>DEPOSIT OF and/or INFORMATION about the deposit of Blattached Examiner's comment regarding REQUIREMENT FOR</li> </ol>			ne		
Attachment(s)					
1. Notice of References Cited (PTO-892)	5. 🗌 Examiner's Amendr	nent/Comment			
2. Information Disclosure Statements (PTO/SB/08), Paper No./Mail Date	6. ☐ Examiner's Stateme	ent of Reasons	for Allowance		
<ul> <li>3. Examiner's Comment Regarding Requirement for Deposit of Biological Material</li> <li>4. Interview Summary (PTO-413), Paper No./Mail Date</li> </ul>	7. 🗌 Other				
/Dac V. Ha/					
Primary Examiner, Art Unit 2633					
Rembrandt Wireless					

## **EAST Search History**

# **EAST Search History (Prior Art)**

#	DBs	Default Operator	Plurals	Time Stamp
L1 123 (gordon near1 bremer).in.	US- PGPUB; USPAT	OR	ON	2013/04/07 21:45
L2 43 L1 and modula\$5.clm.	US- PGPUB; USPAT	OR	ON	2013/04/07 21:45
L3 227 ("5537398"   "20040013183"   "20040213170"   "20050180545"   "20070286187"   "3970926"   "4091422 "4381546"   "4464767"   "4677625"   "4924516"   "5008903"   "5168535"   "5251328"   "5280503"   "5311578"   "5584825"   "5580503"   "5311578"   "5881047"   "5940438"   "6212227"   "6320879"   "6330275"   "6348986"   "6445733"   "6580785"   "6658096"   "6445733"   "6580785"   "6658096"   "6690849"   "6715124"   "6782096"   "6885730"   "7046798"   "20010022836   "20060193465"   "20080013608"   "4663766"   "5239607"   "5345332"   "5475713"   "5521942"   "5559792"   "5771012"   "5719923"   "5748811"   "5825517"   "5828657"   "5859877"   "5999563"   "6011814"   "6021158"   "6072779"   "6108347"   "6252644"   "6272154"   "6347008"   "6771740"   "6782094"   "7020266"   "7707446"   "20020014662"   "20020167949"   "20030038348"   "20030210779"   "20050025153"   "20050147158"   "20060195712"   "20090262912"   "20100183055"   "20100246598"   "4335464"   "4645871"   "55050536"   "5311557"   "5392154"   "5412651"   "5436930"   "5513212"   "5513213"   "5436930"   "5513212"   "5513213"   "5436930"   "5513212"   "5513213"   "6690644"   "7289610"   "7711109"   "6614838"   "6030210773"   "20040052361"   "20040081233"   "20040052361"   "20040081233"   "20040052361"   "20040081233"   "20040052361"   "20040081233"   "20040052361"   "20040081233"   "20040052361"   "20040081233"   "20040052361"   "20040081233"   "20040052361"   "20040081233"   "20040052361"   "20040081233"   "20040052361"   "20040081233"   "3761840"   "4630286"   "4862464"   "4393748"   "5414540"   "5473675"   "5507718"   "550400"   "55311557"   "558050400"   "5531157"   "5599922"   "551237"   "3761840"   "4630286"   "4862464"   "4939748"   "5414540"   "5473675"   "5507718"   "5690400"   "56077588"   "6335992"   "6591029"    Rembrandt Wi	US- PGPUB; '   USPAT		OFF	2013/04/07 21:45
Page 389 file:///Cl/Users/dha/Documents/e-Red%20Folder/13198568/EASTSearchHistory.131985	68_Accessible	Version.htm[4/	7/2013 10:1	7:44 PM]

		"6628857"   "6744883"   "6775355"   "7013421"   "7058833"   "7065205"   "7248626"   "20040042510"   "20060188088"   "20070047730"   "20090111422"   "4525846"   "5081647"   "5206854"   "5506866"   "5540456"   "5661718"   "5671250"   "5719922"   "5793800"   "5901205"   "5936949"   "6031897"   "6075512"   "6097860"   "6134245"   "6160790"   "6185083"   "6307893"   "6307923"   "6549692"   "6556540"   "6922415"   "6950444"   "7272215"   "7352803"   "7747000"   "8023580"   "20050074057"   "20070047733"   "4503545"   "4782498"   "55563883"   "5577087"   "5915003"   "6111936"   "6154524"   "6272108"   "6320993"   "6529652"   "6631119"   "6647058"   "7006445"   "7023829"   "7035380"   "7289604"   "7675965"   "20040066929"   "20040179662"   "4516216"   "5230010"   "5448555"   "5537411"   "5559810"   "5684834"   "5963620"   "6101299"   "6125148"   "6292281"   "6408056"   "6580709"   "6603894"   "6780501"   "7127048"   "7155016"   "6208663"   "20050152404"   "3736528"   "4509171"   "4525847"   "4532640"   "4654807"   "4811357"   "4926448"   "5257396"   "5373149"   "5559791"   "6067297"   "6157680"   "65366717"   "6470110"   "6535589"   "6546090"   "6633693"   "6671328"   "7130338"   "7170867"   "7471777").PN.				
L4	78	L3 and (modulat\$5 map\$4).clm.	US- PGPUB; USPAT	OR	OFF	2013/04/07 21:45
L5	75	L4 and (modulat\$5).clm.	US- PGPUB; USPAT	OR	OFF	2013/04/07 21:45
L6	167872	(plural\$5 multi\$5 among differen\$4) near1 (modulat\$4 cod\$4)	US- PGPUB; USPAT	OR	ON	2013/04/07 21:45
L7	106198	L6 and (modulat\$4 cod\$4).clm.	US- PGPUB; USPAT	OR	ON	2013/04/07 21:45
L8	34193	(identif\$5 indicat\$5 notif\$6 inform\$4 ask\$3 let\$4) with ((modulat\$4 cod\$4) near1 (method scheme technique level type))	US- PGPUB; USPAT	OR	ON	2013/04/07 21:45
L9	9517	L7 and L8	US- PGPUB; USPAT	OR	ON	2013/04/07 21:45
L10	923	(plural\$5 multi\$5 among differen\$4) near1 (modulat\$4 cod\$4).ab. and L9	US- PGPUB; USPAT	OR	ON	2013/04/07 21:45
L11	5	L5 and L10	US- PGPUB; USPAT	OR	ON	2013/04/07 21:45
Rembr Ex. 20	12	ES 1101 L11	US- PGPUB;	OR	ON IPR202	2013/04/07 21:45 <b>0-00036_P</b> a

Apple Inc. v. Rembrandt Wireless Technologies, LP, IPR2020-00033 IPR2020-000390 Page 390 file:///Cl/Users/dha/Documents/e-Red%20Folder/13198568/EASTSearchHistory.13198568_AccessibleVersion.htm[4/7/2013 10:17:44 PM]

L28	5	("5563883"   "5936949"   "5999563"   "6021158"   "6067297").PN.	US- PGPUB; USPAT; USOCR	OR	OFF	2013/04/0 22:09
L29	31	("6671328").URPN.	USPAT	OR	OFF	2013/04/0 22:10
L37	75	("5982819").URPN.	USPAT	OR	OFF	2013/04/0 22:11
L39	73	("5533004").URPN.	USPAT	OR	OFF	2013/04/0 22:12
L40	653	(plural\$5 multi\$5 among differen\$4) near1 (modulat\$4 cod\$4).clm. and L10	US- PGPUB; USPAT	OR	ON	2013/04/0  22:13
L41	237	(identif\$5 indicat\$5 notif\$6 inform\$4 ask\$3 let\$4) with ((modulat\$4 cod\$4) near1 (method scheme technique level type)).clm. and 40	US- PGPUB; USPAT	OR	ON	2013/04/0 ⁻ 22:14
L42	114	41 and ("375"/\$.ccls. "455"/\$.ccls. "332"/\$.ccls.)	US- PGPUB; USPAT	OR	ON	2013/04/0  22:15
L43	31	42 and (transceiv\$4 modem)	US- PGPUB; USPAT	OR	ON	2013/04/0  22:16
L44	83	42 not 43	US- PGPUB; USPAT	OR	ON	2013/04/0  22:17
S11	1	"6445733".pn. and ((test\$3 adj signal) with (noise interference antenuat\$4 character\$5 condition fad\$3 distortion))	USPAT	OR	ON	2009/02/03 14:35
S12	5111	((test\$3 adj signal) with (noise interference antenuat\$4 character\$5 condition fad\$3 distortion))	US- PGPUB; USPAT	OR	ON	2009/02/03 14:37
S13	19	S12 with ((error near1 ratio) ber)	US- PGPUB; USPAT	OR	ON	2009/02/03 14:38
S14	4	S13 not @ad>="19971205"	US- PGPUB; USPAT	OR	ON	2009/02/03 14:38
S15	4	S14 and (test\$3 near1 signal)	US- PGPUB; USP <b>A</b> T	OR	ON	2009/02/03 14:41
S17	33	S12 same ((error near1 ratio) ber)	US- PGPUB; USPAT	OR	ON	2009/02/03 14:45
S18	8	S17 not @ad>="19971205"	US- PGPUB; USPAT	OR	ON	2009/02/03 14:45
S20	113	(test\$3 adj signal) with ((error near1 ratio) ber)	US- PGPUB; USPAT	OR	ON	2009/02/03 14:48
S21	15	\$20 not @ad>="19971205"	US- PGPUB; USPAT	OR	ON	2009/02/03 14:49
	11	왕1 not (S14 S18) eless	US- PGPUB;	OR	ON	2009/02/03 14:49

·	·	,	·			,
S23	97	(test\$3 adj signal) with (data adj rate)	US- PGPUB; USPAT	OR	ON	2009/02/03 14:59
S24	130	(test\$3 adj signal) with ((transmi\$6 data) adj rate)	US- PGPUB; USP <b>A</b> T	OR	ON	2009/02/03 14:59
S25	201	(test\$3 adj signal) with ((transmi\$6 data frame symbol bit) adj rate)	US- PGPUB; USPAT	OR	ON	2009/02/03 15:00
S26	47	\$25 not @ad>="19971205"	US- PGPUB; USPAT	OR	ON	2009/02/03 15:00
S29	6176	(channel adj (parameter character\$6 condition)) with ((rate ratio impedance power))	US- PGPUB; USPAT	OR	ON	2009/02/03 15:05
S32	1392	S29 with (data adj rate)	US- PGPUB; USPAT	OR	ON	2009/02/03 15:06
S33	50	S32 not @ad>="19971205"	US- PGPUB; USPAT	OR	ON	2009/02/03 15:06
S36	85	S29 with (impedance)	US- PGPUB; USPAT	OR	ON	2009/02/03 15:08
S38	6	S29 with (impedance adj (match\$3 mismatch\$3))	US- PGPUB; USPAT	OR	ON	2009/02/03 15:09
S40	10	S29 same (impedance adj (match\$3 mismatch\$3))	US- PGPUB; USPAT	OR	ON	2009/02/03 15:10
S49	716	(channel adj (parameter character\$6 condition)) with ((noise near1 ratio))	US- PGPUB; USPAT	OR	ON	2009/02/03 15:43
S54	7803	(cross adj talk) with (noise interference)	US- PGPUB; USPAT	OR	ON	2009/02/03 15:52
S57	1785	(channel adj (parameter character\$6 condition estimat\$4)) with ((feed\$3 adj back) feedback)	US- PGPUB; USPAT	OR	ON	2009/02/03 15:59
S62	6251	((feed\$3 adj back) feedback) with ((central adj office) (base adj station) master)	US- PGPUB; USPAT	OR	ON	2009/02/03 16:12
S63	255	S57 same S62	US- PGPUB; USPAT	OR	ON	2009/02/03 16:13
S64	3	S63 not @ad>="19971205"	US- PGPUB; USPAT	OR	ON	2009/02/03 16:13
S70	56	(test\$3 adj signal) with (group\$3 near1 delay\$3)	US- PGPUB; USPAT; USOCR	OR	ON	2009/02/03 17:46
S90	125714	(plural\$5 multi\$5 among differen\$4) near1 (modulat\$4 cod\$4)	US- PGPUB; USPAT	OR	ON	2010/08/03 15:59
essonbr x.201		ଓଡ଼ିକ୍ଷେପ (modulat\$4 cod\$4).clm.	US- PGPUB;	OR	ON IDD 202	2010/08/03 15:59 <b>0-00036_P</b>

Ex. 2012

Apple Inc. v. Rembrandt Wireless Technologies, LP, IPR2020-00033

Page 392

file:///Cl/Users/dha/Documents/e-Red%20Folder/13198568/EASTSearchHistory.13198568_AccessibleVersion.htm[4/7/2013 10:17:44 PM]

S92   24337   (identit\\$5 incleat\\$5 notif\\$6 inform\\$4 ask\\$3   Us\\$PAT   CN   2010/08/08   16:02   Us\\$PAT   CN   2010/08/08   16:02   Us\\$PAT   CN   2010/08/08   16:02   Us\\$PAT   CN   2010/08/08   16:02   Us\\$PAT   CN   2010/08/03   16:03   Us\\$PAT   Us\\$PAT   CN   2010/08/03   16:03   Us\\$PAT   Us\\$PAT				USPAT			
September   Sept	S92	24337	let\$4) with ((modulat\$4 cod\$4) near1	PGPUB;	OR	ON	
	S93	6900	S91 and S92	PGPUB;	OR	ON	
	S94	651		PGPUB;	OR	ON	
S97   1   S96 not @ad> = "19971205"   US-   OR   ON   2010/08/03   16:04   US-   OR   CPPUB;   OR   CP	S95	278	S94 and "375"/\$.ccls.	PGPUB;	OR	ON	
S100   22   ("5537398"),UFPN.   USPAT   OR   OFF   2010/08/06   14:22	S96	25	\$95 and 375/295.ccls.	PGPUB;	OR	ON	
S104   125899   (plural\$5 multi\$5 among differen\$4) near1   CS-   CPUB;   CSPAT   CSPAE;	S97	1	S96 not @ad>="19971205"	PGPUB;	OR	ON	
(modulat\$4 cod\$4)	S100	22	("5537398").URPN.	USPAT	OR	OFF	
Commodulat\$4 cod\$4)	S104	125899		PGPUB;	OR	ON	54 23
S108   24381   (identif\$5 indicat\$5 notif\$6 inform\$4 asx\$3   US-PAT   (method scheme technique level type))   S142   120   (gordon near1 bremer).in.   US-PGPUB; USPAT   USP	S106	125899		PGPUB;	OR	ON	54 22
let\$4) with ((modulat\$4 cod\$4) near1	S107	81583	S106 and (modulat\$4 cod\$4).clm.	PGPUB;	OR	ON	
S143   42   S142 and modula\$5.clm.	S108	24381	let\$4) with ((modulat\$4 cod\$4) near1	PGPUB;	OR	ON	
S144   223	S142	120	(gordon near1 bremer).in.	PGPUB;		ON	
"20020167949"   "20030039348"   PGPUB;	S143	42	S142 and modula\$5.dm.	PGPUB;		ON	53
	Rembr	andt Wi	"20020167949"   "20030039348"   "20030210773"   "20030210779"   "20040013183"   "20040042510"   "20040052361"   "20040066929"   "20040081233"   "20040179662"   "20040213170"   "20040258236"   "20050025153"   "20050074057"   "20050147158"   "20050152404"   "20050163303"   "20050180545"   "20060188088"   "20060193465"   "20060195712"   "20070047730"   "20070047733"   "20070286187"   "20080013608"   "20080019432"   "20090111422"   "20090262911"   "20090262912"   "20100183055"   "20100246598"   "3736528"   "3761840"   "3970926"   "4091422"   "4335464"   "488546"   "4464767"   "4535466"	PGPUB; USPAT; USOCR			12:54
		lnc. v. R	embrandt Wireless Technologies, LF				

***************************************	"5081647" "5206854"	"5099478"   "5230010"	"5168535"     "5239306"					
	"5239607"	"5251236"	"5251328"					
	"5257396"	"5280503"	"5311557"					
	"5311578" "5373149"	"5345332"   "5392154"	"5355362"     "5412651"					
	"5414540"	"5436930"	"5412031     "5444704"					
	"5448555"	"5473675"	"5475713"					
	"5506866"	"5513212"	"5513213"					
	"5521942"	"5530718"	"5537398"					
	"5537411" "5548222"	"5537436"   "5550881"	"5540456"     "5559791"					
	"5559792"	"5559810"	"5563883"					
	"5570295"	"5577087"	"5602869"					
	"5629992"	"5642379"	"5651114"					
	"5661718"	"5671250"	"5684825"					
	"5684834" "5719923"	"5711012"   "5748811"	"5719922"     "5764699"					
		.PN. OR ("58						
	"5805755"	"5812537"	"5825517"					
	"5828657"	"5841500"	"5844944"					
	"5859877"	"5881047"	"5881142"					
	"5901205" "5940438"	"5915003"   "5960400"	"5936949"     "5963620"					
	"5999563"	"6011814"	"6021158"					
	"6031897"	"6061392"	"6067297"					
	"6072779"	"6075512"	"6097858"					
	"6097860"	"6101299"	"6108347"     "6104045"					
	"6111936" "6154524"	"6125148"   "6157680"	"6134245"     "6160790"					
	"6175436"	"6185083"	"6212227"					
	"6236481"	"6236717"	"6243391"					
	"6252644"	"6272108"	"6272154"					
	"6292281"	"6307653"	"6307893"					
	"6307923" "6330275"	"6320879"   "6335992"	"6320993"     "6347008"					
	"6348986"	"6408056"	"6445733"					
	"6470110"	"6480645"	"6493475"					
	"6529652"	"6535589"	"6546090"					
	"6549692" "6590795"	"6556540"	"6580709"     "6507927"					
	"6580785" "6603894"	"6591029"   "6614838"	"6597827"     "6628857"					
	"6631119"	"6633693"	"6647058"					
	"6658096"	"6671328"	"6690644"					
	"6690849"	"6715124"	"6744883"					
	"6771740" "6782096"	"6775355"   "6885730"	"6782094"     "6922415"					
	"6950444"	"6970501"	6922415     "7006445"					
	"7013421"	"7020266"	"7023829"					
	"7035380"	7046798"	"7058833"					
	"7065205"	"7127048"	"7130338"					
	"7155016" "7272215"	"7170867"   "7289604"	"7248626"     "7289610"					
	"7352803"	7209604   "7471777"	7269610     "7675965"					
	"7707446"	77711109"	"7747000").	PN.				
6145 21	("4425665"	"4931250"	"5349635"		US-	OR	OFF	2012/04/16
)1 <del>4</del> 0 <u> </u>  21	"5367563"	"5491832"	"5533004"					12:54
mbrandt Wi		. "LLECOO1"	"KKK769/1"	3	IUSPAT:		3	8
)  <del>  </del>	"5367563"			'	PGPUB; USPAT;			

			"5655003"   "5671253"   "5717471"   "5764699"   "5872810"   "5940438"   "5982819"   "6037835"   "6208663").PN.				
	S146	6	("4731796"   "5239306"   "5497401"   "5537398"   "5671253"   "5680102").PN.	US- PGPUB; USPAT; USOCR		OFF	2012/04/16 12:58
	S147	64	("5982819").URPN.	USPAT	OR	OFF	2012/04/16 12:59
E A	x. 201 pple I	andt W 2 nc. v. F	"20040213170"   "20050180545"   "20040213170"   "20050180545"   "3970926"   "4091422"   "4381546"   "4464767"   "4677625"   "4924516"   "5008903"   "5168535"   "5251328"   "5280503"   "5311578"   "5355362"   "5537436"   "5550881"   "5684825"   "5764999"   "5844944"   "5881047"   "5940438"   "6212227"   "6320879"   "6330275"   "6348986"   "6690849"   "6715124"   "6782096"   "6690849"   "6715124"   "6782096"   "6690849"   "6715124"   "5559792"   "55473332"   "5570295"   "5521942"   "5559792"   "5570295"   "5602869"   "5642379"   "5570295"   "5602869"   "5642379"   "5711012"   "5719923"   "5748811"   "6072779"   "6108347"   "6252644"   "6272154"   "6340948"   "20020041662"   "20020167949"   "20030039348"   "20030210779"   "20050025153"   "20050147158"   "20060195712"   "20090262912"   "20100183055"   "20100246598"   "5543222"   "5543222"   "55597822"   "5570295"   "5099478"   "593306"   "3643321"   "6672779"   "6108347"   "6252644"   "6272154"   "6347008"   "67717440"   "6782094"   "7020266"   "7707446"   "20020041662"   "20020167949"   "20030039348"   "20030210779"   "20050025153"   "20050147158"   "20060195712"   "20090262912"   "20100183055"   "20100246598"   "4335464"   "4645871"   "5050536"   "5543222"   "5513213"   "5548222"   "5513212"   "5513213"   "5548222"   "5651114"   "5805669"   "5805755"   "6061992"   "6175436"   "6236481"   "6243391"   "6307653"   "6480645"   "6493475"   "6597827"   "6690644"   "7289610"   "7711109"   "6614838"   "200400226911"   "3761840"   "4630286"   "4862464"   "4939748"   "55412510"   "5530718"   "56629992"   "5812537"   "56628857"   "6744883"   "6775355"   "609000019432"   "5004005205"   "7248626"   "500400412510"   "7013421"   "7058833"   "7065205"   "7248626"   "500400412510"   "50090018088"   "5070040730"   "5901205"   "5936949"   "662885718"   "5567250"   "5719922"   "573800"   "5901205"   "5936949"   "6mbrandt Wireless Technologies, Li	PGPUB; USPAT	020-0003	OFF	2012/11/01 11:12 020-00036 Page 00395
file:///Cl/Users/dha/D	ocumen	ts/e-Red%	620Folder/13198568/EASTSearchHistory.13198568_4	Accessible	Version.htm[/	1/7/2013 10	):17:44 PM]

		"6031897"   "6075512"   "6097860"   "6134245"   "6160790"   "6185083"   "6307893"   "6307923"   "6549692"   "6556540"   "6922415"   "6950444"   "7272215"   "7352803"   "7747000"   "8023580"   "20050074057"   "20070047733"   "4503545"   "4782498"   "5251236"   "5444704"   "5450456"   "5563883"   "5577087"   "5915003"   "6111936"   "6154524"   "6272108"   "6320993"   "6529652"   "6631119"   "6647058"   "7006445"   "7023829"   "7035380"   "7289604"   "7675965"   "20040066929"   "20040179662"   "4516216"   "5230010"   "5448555"   "5537411"   "5559810"   "5684834"   "5963620"   "6101299"   "6125148"   "6292281"   "6408056"   "6580709"   "6603894"   "6780501"   "7127048"   "7155016"   "6208663"   "20050152404"   "3736528"   "4509171"   "4525847"   "4926448"   "5257396"   "5373149"   "5559791"   "6067297"   "6157680"   "6236717"   "6470110"   "6535589"   "6546090"   "6633693"   "6671328"   "7130338"   "7170867"   "7471777").PN.				
S149	78	S148 and (modulat\$5 map\$4).clm.	US- PGPUB; USPAT	OR	OFF	2012/11/01 11:12
S150	75	S149 and (modulat\$5).clm.	US- PGPUB; USPAT	OR	OFF	2012/11/01 11:12
S151	160584	(plural\$5 multi\$5 among differen\$4) near1 (modulat\$4 cod\$4)	US- PGPUB; USPAT	OR	ON	2012/11/01 11:13
S152	102021	S151 and (modulat\$4 cod\$4).clm.	US- PGPUB; USPAT	OR	ON	2012/11/01 11:13
S153	32379	(identif\$5 indicat\$5 notif\$6 inform\$4 ask\$3 let\$4) with ((modulat\$4 cod\$4) near1 (method scheme technique level type))	US- PGPUB; USPAT	OR	ON	2012/11/01 11:13
S154	9016	S152 and S153	US- PGPUB; USPAT	OR	ON	2012/11/01 11:13
S155	878	(plural\$5 multi\$5 among differen\$4) near1 (modulat\$4 cod\$4).ab. and S154	US- PGPUB; USPAT	OR	ON	2012/11/01 11:13
S156	5	S150 and S155	US- PGPUB; USPAT	OR	ON	2012/11/01 11:15
S157	70	S150 not S156	US- PGPUB; USPAT	OR	ON	2012/11/01 11:15

4/7/2013 10:17:32 PM

C:\ Users\ dha\ Documents\ EAST\ Workspace2\ 13198568.wsp

Rembrandt Wireless

Ex. 2012

Apple Inc. v. Rembrandt Wireless Technologies, LP, IPR2020-00033 IPR2020-00036 Page 00396  $\begin{tabular}{llllll} Page 396 \\ file:///Cl/Users/dha/Documents/e-Red\%20Folder/13198568/EASTSearchHistory.13198568_AccessibleVersion.htm[4/7/2013 10:17:44 PM] \\ \end{tabular}$ 

# Issue Classification



Application/Control No.	Applicant(s)/Patent Under Reexamination
13198568	BREMER, GORDON F.
Examiner	Art Unit
DAC HA	2633

CPC			
Symbol		Туре	Version
	<i>1</i>		
	<i>(</i>		

CPC Combination Sets					
Symbol		Туре	Set	Ranking	Version

	US ORIGINAL CLASSIFICATION  CLASS SUBCLASS						INTERNATIONAL CLASSIFICATION									
									С	LAIMED	NON-CLAIMED					
375	375 261					Н	0	4	L	5 / 12 (2006.0)						
	CD	OSS REFI	EDENCE/	G)												
	Ch	USS REFI	LNLINCL	3)												
CLASS	CLASS SUBCLASS (ONE SUBCLASS PER BLOCK)															
375	375 295															
455	455 102															

NONE		Total Clain	ns Allowed:
(Assistant Examiner)	(Date)	5.	2
/DAC HA/ Primary Examiner.Art Unit 2633	04/07/2013	O.G. Print Claim(s)	O.G. Print Figure
(Primary Examinar)	(Date)	1	8

# Issue Classification

Application/Control No.	Applicant(s)/Patent Under Reexamination
13198568	BREMER, GORDON F.
Examiner	Art Unit
DAC HA	2633

332	108	119	151						

NONE		Total Claims Allowed: 52 (Date)				
(Assistant Examiner)	(Date)	5	2			
/DAC HA/ Primary Examiner.Art Unit 2633	04/07/2013	O.G. Print Claim(s)	O.G. Print Figure			
(Primary Examiner)	(Date)	1	8			

U.S. Patent and Fader 2012 1020ce

# Issue Classification

Application/Control No.	Applicant(s)/Patent Under Reexamination
13198568	BREMER, GORDON F.
Examiner	Art Unit
DAC HA	2633

	Claims renumbered in the same order as presented by applicant															
Final	Original	Final	Original	Final	Original	Final	Original	Final	Original	Final	Original	Final	Original	Final	Original	
1	21	17	37	33	73	48	89									
2	22	18	38	34	74	50	90									
3	23	19	39	35	75	51	91									
4	24	20	40	36	76	52	92									
5	25	21	41	37	77											
6	26	22	62	38	78											
7	27	23	63	39	79											
8	28	24	64	40	80											
9	29	25	65	41	81											
10	30	26	66	42	82											
11	31	27	67	43	83											
12	32	28	68	44	84											
13	33	29	69	45	85											
14	34	30	70	46	86											
15	35	31	71	47	87											
16	36	32	72	49	88											

NONE	Total Clain	ns Allowed:	
(Assistant Examiner)	(Date)	5	2
/DAC HA/ Primary Examiner.Art Unit 2633	04/07/2013	O.G. Print Claim(s)	O.G. Print Figure
(Primary Examiner)	(Date)	1	8

U.S. Patent and Fader 2012 1020ce

# Index of Claims

Application/Control No.	Applicant(s)/Patent Under Reexamination
13198568	BREMER, GORDON F.
Examiner	Art Unit
DAC HA	2633

✓	Rejected	•	Cancelled
=	Allowed	÷	Restricted

N	Non-Elected
I	Interference

Α	Appeal
0	Objected

CLAIM					DAT	 E		
Final	Original	04/16/2012	11/01/2012	04/07/2013				
	1	<i>√</i>	-	-				
	2	<b>√</b>	_	_				-
	3	<b>√</b>	_	-				
	4	<b>√</b>	-	-				
	5	<b>√</b>	-	-				
	6	<b>1</b>	-	-				
	7	· ·	-	-				
	8	<b>1</b>	-	-				
	9	<b>√</b>	-	-				
	10	· ·	-	_				
	11	· ·	-	-				
	12	· ·	-	-				
	13	· ·	-	-				
	14	· ·	-	-				
	15	· ·	-	-				
	16	· ·	-	_				
	17	· ·	-	_		-		
	18	· ·	-	-			+	
	19	· ·	-	_				
	20	· ·	-	-				
		+ *	<u> </u>					
	21		=	=				
	22	+	=	=				
	23		=	=				
	24		=	=				
	25		=	=				
	26		=	=				
	27		=	=				
	28		=	=				
	29		=	=				
	30		=	=				
	31	ļ	=	=				
	32	<del>                                     </del>	=	=				
	33	ļ	=	=				
	34	<del>                                     </del>	=	=				
	35		=	=				

U.S. Petent and Trademark Office

Part of Paper No.: 20130407

# Index of Claims

Application/Control No.	Applicant(s)/Patent Under Reexamination			
13198568	BREMER, GORDON F.			
Examiner	Art Unit			
DAC HA	2633			

✓	Rejected	-	Cancelled
=	Allowed	÷	Restricted

N	Non-Elected
ı	Interference

Α	Appeal
0	Objected

CLAIM					DA	ΓΕ		
Final	Original	04/16/2012	11/01/2012	04/07/2013			<u> </u>	1
	37		=	=			+	
	38		=	=				-
	39		=	=				-
	40	+	=	=				
	41	+	=	=				
	42		=	-				
	43			-				
	44		<del>                                     </del>	-				
	45		<del>                                     </del>	-			+	
	46			-				
	47		=	-			+ +	
	48	+		-			+ +	
	49	+	=				+ +	
	50		=	-			+ +	
	51		=	-			+	
			=	-				
	52 53		=	-				
		1	=	-			+	
	54	1	=	-				
	55	-	=	-				
	56	-	=	-				
	57		=	-				
	58		=	-				
	59		=	-				
	60	1	=	-				
	61		=	-				
	62			=				
	63			=				
	64			=				
	65			=				
	66			=				
	67			=				
	68			=				
	69			=				
	70			=				
	71			=				

U.S. Petent and Trademark Office

Part of Paper No.: 20130407

	Application/Control No.	Applicant(s)/Patent Under Reexamination
Index of Claims	13198568	BREMER, GORDON F.
	Examiner	Art Unit
	DAC HA	2633

✓	Rejected	-	Cancelled	N	Non-Elected	4	Α	Appeal
=	Allowed	÷	Restricted	I	Interference	•	0	Objected

Claims renumbered in the same order as presented by applicant						⊠ CPA	□ Т.С	D. 🗆	R.1.47	
CL	AIM	DATE								
Final	Original	04/16/2012	11/01/2012	04/07/2013						
	73			=						
	74			=						
	75			=						
	76			=						
	77			=						
	78			=						
	79			=						
	80			=						
	81			=						
	82			=						
	83			=						
	84			=						
	85			=						
	86			=						
	87			=						
	88			=						
	89			=	·					
	90			=						
	91			=	_					
	92			=						

## Search Notes



Application/Control No.	Applicant(s)/Patent Under Reexamination
13198568	BREMER, GORDON F.
Examiner	Art Unit
DAC HA	2633

CPC- SEARCHED		
Symbol	Date	Examiner

CPC COMBINATION SETS - SEARC	CHED	
Symbol	Date	Examiner

	US CLASSIFICATION SEARCHED						
Class	Subclass	Date	Examiner				
375	261, 269, 285, 222, 298, 298, 302, 305, 308	4/16/2012	DH				
455	102, 110	4/16/2012	DH				
332	108, 119, 120, 151	4/16/2012	DH				
	Update	11/1/2012	DH				
	Update	4/7/2013	DH				

SEARCH NOTES		
Search Notes	Date	Examiner
BRS and Inventor's search	4/16/2012	DH
Update	11/1/2012	DH

	INTERFERENCE SEARCH					
US Class/ CPC Symbol	US Subclass / CPC Group	Date	Examiner			
	PGPUB text search	4/16/2012	DH			
	Update	11/1/2012	DH			
	Update	4/7/2013	DH			

Rembrandt Wireless Ex. 2012

#### PART B - FEE(S) TRANSMITTAL

#### Complete and send this form, together with applicable fee(s), to: Mail Mail Stop ISSUE FEE

Commissioner for Patents

P.O. Box 1450 Alexandria, Virginia 22313-1450

(571)-273-2885 or Fax

INSTRUCTIONS: This form should be used for transmitting the ISSUE FEE and PUBLICATION FEE (if required). Blocks 1 through 5 should be completed where appropriate. All further correspondence including the Patent, advance orders and notification of maintenance fees will be mailed to the current correspondence address as indicated unless corrected below or directed otherwise in Block 1, by (a) specifying a new correspondence address; and/or (b) indicating a separate "FEE ADDRESS" for maintenance fee notifications

Note: A certificate of mailing can only be used for domestic mailings of the Fee(s) Transmittal. This certificate cannot be used for any other accompanying papers. Each additional paper, such as an assignment or formal drawing, must CURRENT CORRESPONDENCE ADDRESS (Note: Use Block 1 for any change of address) have its own certificate of mailing or transmission. Certificate of Mailing or Transmission I hereby certify that this Fee(s) Transmittal is being deposited with the United States Postal Service with sufficient postage for first class mail in an envelope addressed to the Mail Stop ISSUE FEE address above, or being facsimile transmitted to the USPTO (571) 273-2885, on the date indicated below. 15027 04/11/2013 Condo Roccia LLP 1650 Market Street **Suite 2200** (Depositor's name Philadelphia, PA 19103 (Signature Date APPLICATION NO. FILING DATE FIRST NAMED INVENTOR ATTORNEY DOCKET NO. CONFIRMATION NO. 13/198,568 08/04/2011 Gordon F. Bremer REMB 0109 USCON2 8059 TITLE OF INVENTION: System and Method of Communication Using at Least Two Modulation Methods APPLN, TYPE ENTITY STATUS ISSUE FEE DUE PUBLICATION FEE DUE PREV. PAID ISSUE FEE TOTAL FEE(S) DUE DATE DUE nonprovisional UNDISCOUNTED \$1780 \$300 \$2080 07/11/2013 EXAMINER ART UNIT CLASS-SUBCLASS 375-261000 HA, DAC V 1. Change of correspondence address or indication of "Fee Address" (37 CFR 1.363). 2. For printing on the patent front page, list Condo Roccia LLP (1) the names of up to 3 registered patent attorneys Change of correspondence address (or Change of Correspondence Address form PTO/SB/122) attached. or agents OR, alternatively, (2) the name of a single firm (having as a member a "Fee Address" indication (or "Fee Address" Indication form PTO/SB/47; Rev 03-02 or more recent) attached. Use of a Customer registered attorney or agent) and the names of up to 2 registered patent attorneys or agents. If no name is listed, no name will be printed. Number is required. 3. ASSIGNEE NAME AND RESIDENCE DATA TO BE PRINTED ON THE PATENT (print or type) PLEASE NOTE: Unless an assignee is identified below, no assignee data will appear on the patent. If an assignee is identified below, the document has been filed for recordation as set forth in 37 CFR 3.11. Completion of this form is NOT a substitute for filing an assignment. (A) NAME OF ASSIGNEE (B) RESIDENCE: (CITY and STATE OR COUNTRY) Individual Corporation or other private group entity Government Please check the appropriate assignee category or categories (will not be printed on the patent): 4a. The following fee(s) are submitted: 4b. Payment of Fee(s): (Please first reapply any previously paid issue fee shown above) ssue Fee A check is enclosed. Publication Fee (No small entity discount permitted) Payment by credit card. Form PTO-2038 is attached. Kithe Director is hereby authorized to charge the required fee(s), any deficiency, or credit any overpayment, to Deposit Account Number _50-5519(enclose an extra copy of this form). Advance Order - # of Copies ___

Rembrandt Wireless

Ex. 2012

5. Change in Entity Status (from status indicated above)	
Applicant certifying micro entity status. See 37 CFR 1.29	NOTE: Absent a valid certification of Micro Entity Status (see form PTO/SB/15A and 15B), issue fee payment in the micro entity amount will not be accepted at the risk of application abandonment.
Applicant asserting small entity status. See 37 CFR 1.27	NOTE: If the application was previously under micro entity status, checking this box will be taken to be a notification of loss of entitlement to micro entity status.
Applicant changing to regular undiscounted fee status.	NOTE: Checking this box will be taken to be a notification of loss of entitlement to small or micro entity status, as applicable.
NOTE: The Issue Fee and Publication Fee (if required) will not be acceptaterest as shown by the records of the United States Patent and Tradem	pted from anyone other than the applicant; a registered attorney or agent; or the assignee or other party in ark Office.
Authorized Signature /Joseph R. Klinicki/	Date May 6, 2013
Typed or printed name Joseph R. Klinicki	Registration No. 68,505
This collection of information is required by 37 CFR 1.311. The informan application. Confidentiality is governed by 35 U.S.C. 122 and 37 CFR 1.311.	ation is required to obtain or retain a benefit by the public which is to file (and by the USPTO to process FR 1.14. This collection is estimated to take 12 minutes to complete, including gathering, preparing, and

This collection of information is required by 37 CFR 1.311. The information is required to obtain or retain a benefit by the public which is to file (and by the USPTO to process) an application. Confidentiality is governed by 35 U.S.C. 122 and 37 CFR 1.14. This collection is estimated to take 12 minutes to complete, including gathering, preparing, and submitting the completed application form to the USPTO. Time will vary depending upon the individual case. Any comments on the amount of time you require to complete this form and/or suggestions for reducing this burden, should be sent to the Chief Information Officer, U.S. Patent and Trademark Office, U.S. Department of Commerce, P.O. Box 1450, Alexandria, Virginia 22313-1450. DO NOT SEND FEES OR COMPLETED FORMS TO THIS ADDRESS. SEND TO: Commissioner for Patents, P.O. Box 1450, Alexandria, Virginia 22313-1450.

Under the Paperwork Reduction Act of 1995, no persons are required to respond to a collection of information unless it displays a valid OMB control number.

Electronic Patent Application Fee Transmittal						
Application Number:	131	198568				
Filing Date:	04-Aug-2011					
Title of Invention:	System and Method of Communication Using at Least Two Modulation Methods					
First Named Inventor/Applicant Name:	Go	rdon F. Bremer				
Filer:	Joseph R. Klinicki/Darleen Yacovone					
Attorney Docket Number:	REI	MB_0109_USCON2				
Filed as Large Entity						
Utility under 35 USC 111(a) Filing Fees						
Description		Fee Code	Quantity	Amount	Sub-Total in USD(\$)	
Basic Filing:						
Pages:						
Claims:						
Miscellaneous-Filing:						
Petition:						
Patent-Appeals-and-Interference:						
Post-Allowance-and-Post-Issuance:						
Rembrandt Wireless		1501	1	1780	1780	
Ex. 2012 Apple Inc. v. Rembrandt Wireless Technologies, LP, IPR2020-00033 Page 406						

Description	Fee Code	Quantity	Amount	Sub-Total in USD(\$)
Extension-of-Time:				
Miscellaneous:				
	Tot	al in USD	(\$)	2080

Electronic Ack	knowledgement Receipt
EFS ID:	15704292
Application Number:	13198568
International Application Number:	
Confirmation Number:	8059
Title of Invention:	System and Method of Communication Using at Least Two Modulation Methods
First Named Inventor/Applicant Name:	Gordon F. Bremer
Customer Number:	15027
Filer:	Joseph R. Klinicki/Darleen Yacovone
Filer Authorized By:	Joseph R. Klinicki
Attorney Docket Number:	REMB_0109_USCON2
Receipt Date:	06-MAY-2013
Filing Date:	04-AUG-2011
Time Stamp:	17:56:25
Application Type:	Utility under 35 USC 111(a)

# **Payment information:**

Submitted with Payment	yes
Payment Type	Deposit Account
Payment was successfully received in RAM	\$2080
RAM confirmation Number	5754
Deposit Account	505519
Authorized User	

The Director of the USPTO is hereby authorized to charge indicated fees and credit any overpayment as follows:

Exigo any Additional Fees required under 37 C.F.R. Section 1.16 (National application filing, search, and examination fees)

Apple Indditire intrande Wireless. Teethiologies, tep, pp R2020400003 In B2020-00036 Page 00408

Charge any Additional Fees required under 37 C.F.R. Section 1.19 (Document supply fees)

Charge any Additional Fees required under 37 C.F.R. Section 1.20 (Post Issuance fees)

Charge any Additional Fees required under 37 C.F.R. Section 1.21 (Miscellaneous fees and charges)

#### File Listing:

Document Number	Document Description	File Name	File Size(Bytes)/ Message Digest	Multi Part /.zip	Pages (if appl.)
1	Issue Fee Payment (PTO-85B)  REMB_0109_USCON2_Issue_Fe			no	2
·	15542 · CC · Cyc. · ( · · · · · · css)	e_Transmittal_filed_5_6_13.pdf	4bc8dd5c24c4e590c41061cb8f7374f59425 3fd9	0	_
Warnings:					
Information:					
2	Fee Worksheet (SB06)	fee-info.pdf	32500	no	2
	ree wonsneer (5500)		86ed4fc68552b205d6303eb7ebca2d46b38 eada3		
Warnings:					
Information:					
		Total Files Size (in bytes)	20	32207	

This Acknowledgement Receipt evidences receipt on the noted date by the USPTO of the indicated documents, characterized by the applicant, and including page counts, where applicable. It serves as evidence of receipt similar to a Post Card, as described in MPEP 503.

#### New Applications Under 35 U.S.C. 111

If a new application is being filed and the application includes the necessary components for a filing date (see 37 CFR 1.53(b)-(d) and MPEP 506), a Filing Receipt (37 CFR 1.54) will be issued in due course and the date shown on this Acknowledgement Receipt will establish the filing date of the application.

#### National Stage of an International Application under 35 U.S.C. 371

If a timely submission to enter the national stage of an international application is compliant with the conditions of 35 U.S.C. 371 and other applicable requirements a Form PCT/DO/EO/903 indicating acceptance of the application as a national stage submission under 35 U.S.C. 371 will be issued in addition to the Filing Receipt, in due course.

#### New International Application Filed with the USPTO as a Receiving Office

If a new international application is being filed and the international application includes the necessary components for an international filing date (see PCT Article 11 and MPEP 1810), a Notification of the International Application Number and of the International Filing Date (Form PCT/RO/105) will be issued in due course, subject to prescriptions concerning national security, and the date shown on this Acknowledgement Receipt will establish the international filing date of the application.



#### United States Patent and Trademark Office

UNITED STATES DEPARTMENT OF COMMERCE United States Patent and Trademark Office Address: COMMISSIONER FOR PATENTS

P.O. Box 1450 Alexandria, Virginia 22313-1450 www.uspto.gov

APPLICATION NO.	ISSUE DATE	PATENT NO.	ATTORNEY DOCKET NO.	CONFIRMATION NO.
13/198,568	06/04/2013	8457228	REMB 0109 USCON2	8059

REMB_0109_USCON2

05/15/2013

Condo Roccia LLP 1650 Market Street **Suite 2200** Philadelphia, PA 19103

#### ISSUE NOTIFICATION

The projected patent number and issue date are specified above.

#### **Determination of Patent Term Adjustment under 35 U.S.C. 154 (b)**

(application filed on or after May 29, 2000)

The Patent Term Adjustment is 0 day(s). Any patent to issue from the above-identified application will include an indication of the adjustment on the front page.

If a Continued Prosecution Application (CPA) was filed in the above-identified application, the filing date that determines Patent Term Adjustment is the filing date of the most recent CPA.

Applicant will be able to obtain more detailed information by accessing the Patent Application Information Retrieval (PAIR) WEB site (http://pair.uspto.gov).

Any questions regarding the Patent Term Extension or Adjustment determination should be directed to the Office of Patent Legal Administration at (571)-272-7702. Questions relating to issue and publication fee payments should be directed to the Application Assistance Unit (AAU) of the Office of Data Management (ODM) at (571)-272-4200.

APPLICANT(s) (Please see PAIR WEB site http://pair.uspto.gov for additional applicants):

Gordon F. Bremer, Clearwater, FL;

The United States represents the largest, most dynamic marketplace in the world and is an unparalleled location for business investment, innovation, and commercialization of new technologies. The USA offers tremendous resources and advantages for those who invest and manufacture goods here. Through SelectUSA, our nation works the performage undefacilitate business investment. To learn more about why the USA is the best country in the world to develop technology, manufacture products, and grow your business, visit SelectUSA.gov

TO:

# Mail Stop 8 Director of the U.S. Patent and Trademark Office P.O. Box 1450 Alexandria, VA 22313-1450

# REPORT ON THE FILING OR DETERMINATION OF AN ACTION REGARDING A PATENT OR TRADEMARK

In Compliance filed in the U.S. Dist		5 U.S.C. § 1116 you are hereby advised that a cour Eastern District of Texas	t action has been on the following
☐ Trademarks or	Patents. (  the patent acti	on involves 35 U.S.C. § 292.):	
DOCKET NO. 2:13-cv-00213	DATE FILED 3/15/2013	U.S. DISTRICT COURT  Eastern District of	Гехаѕ
PLAINTIFF		DEFENDANT	
Rembrandt Wireless Te	chnologies, LP	Samsung Electronics Co., Ltd.,	et al
PATENT OR TRADEMARK NO.	DATE OF PATENT OR TRADEMARK	HOLDER OF PATENT OR T	RADEMARK
1			······
2			
3			
4			
5			
DATE INCLUDED	In the above—entitled case, the INCLUDED BY	following patent(s)/ trademark(s) have been include	ed:
PATENT OR TRADEMARK NO.	DATE OF PATENT OR TRADEMARK	HOLDER OF PATENT OR T	
1 8,457,228	6/4/2013	Rembrandt Wireless Technologies, LP	
2			
3		_	
4			
5			
In the abov	re—entitled case, the following of	decision has been rendered or judgement issued:	
DECISION/JUDGEMENT			
CLERK	(BY)	DEPUTY CLERK	DATE

Copy Relighting mail this copy to Director Copy 3—Upon termination of action, mail this copy to Director Copy 2—Upon filing document adding patent(s), mail this copy to Director Copy 4—Case file copy Ex. 2012

Paper 8 Date Entered: December 10, 2014

#### UNITED STATES PATENT AND TRADEMARK OFFICE

BEFORE THE PATENT TRIAL AND APPEAL BOARD

SAMSUNG ELECTRONICS CO. LTD., SAMSUNG ELECTRONICS AMERICA, INC., SAMSUNG TELECOMMUNICATIONS AMERICA, LLC, and SAMSUNG AUSTIN SEMICONDUCTOR, LLC, Petitioner,

V.

REMBRANDT WIRELESS TECHNOLOGIES, LP, Patent Owner.

Case IPR2014-00889 Patent 8,457,228 B2

Before JAMESON LEE, HOWARD B. BLANKENSHIP, and JUSTIN BUSCH, Administrative Patent Judges.

BLANKENSHIP, Administrative Patent Judge.

DECISION
Denying Institution of *Inter Partes* Review
37 C.F.R. § 42.108

#### I. BACKGROUND

Samsung Electronics Co. Ltd., Samsung Electronics America, Inc., Samsung Telecommunications America, LLC, and Samsung Austin

Rembrandt Wireless

Ex. 2012

Apple Inc. v. Rembrandt Wireless Technologies, LP, IPR2020-00033 IPR2020-00036 Page 00412 Page 412

Semiconductor, LLC (collectively, "Petitioner") request *inter partes* review of claims 1–3, 5, 10 and 11–21 of U.S. Patent No. 8,457,228 B2 ("the '228 patent") (Ex. 1001) under 35 U.S.C. §§ 311–319. Paper 2 (Petition, or "Pet."). Rembrandt Wireless Technologies, LP (Patent Owner) filed a preliminary response (Paper 6, "Prelim. Resp.") provided by 37 C.F.R. § 42.107. We have jurisdiction under 35 U.S.C. § 314.

For the reasons that follow, we do not institute an *inter partes* review as to any of the challenged claims of the '228 patent.

## Related Proceeding

According to Petitioner, the '228 patent is involved in the following lawsuit: *Rembrandt Wireless Technologies, LP v. Samsung Electronics*Company, No. 2:13-cv-00213 (E.D. Tex. 2013). Pet. 1. The '228 patent has also been challenged in the following cases: IPR2014–00890; IPR2014–00891; IPR2014–00892; IPR2014–00893; and IPR2014–00895.

#### The '228 Patent

The '228 patent issued from an application filed August 4, 2011, which claimed priority, through a chain of intervening applications, under 35 U.S.C. § 120 to an application filed December 4, 1998, and which claimed priority under 35 U.S.C. § 119 to a provisional application filed December 5, 1997.

The technical field of the patent relates to data communications and modulators/demodulators (modems), and in particular to a data communications system in which a plurality of modems use different types

of modulation in a network. Ex. 1001, col. 1, ll. 21–25; col. 1, l. 58–col. 2, l. 23.

#### Illustrative Claim

Claim 1 is illustrative.

1. A master communication device configured to communicate with one or more slave transceivers according to a master/slave relationship in which a slave communication from a slave device to the master communication device occurs in response to a master communication from the master communication device to the slave device, the master communication device comprising:

a master transceiver configured to transmit a first message over a communication medium from the master transceiver to the one or more slave transceivers, wherein the first message comprises:

first information modulated according to a first modulation method,

second information, including a payload portion, modulated according to the first modulation method, wherein the second information comprises data intended for one of the one or more slave transceivers and

first message address information that is indicative of the one of the one or more slave transceivers being an intended destination of the second information; and

said master transceiver configured to transmit a second message over the communication medium from the master transceiver to the one or more slave transceivers wherein the second message comprises:

third information modulated according to the first modulation method, wherein the third information comprises information that is indicative of an impending change in modulation to a second modulation method, and

fourth information, including a payload portion, transmitted after transmission of the third information, the fourth information being modulated according to the second

modulation method, the second modulation method being of a different type than the first modulation method, wherein the fourth information comprises data intended for a single slave transceiver of the one or more slave transceivers, and

second message address information that is indicative of the single slave transceiver being an intended destination of the fourth information; and

wherein the second modulation method results in a higher data rate than the first modulation method.

#### Prior Art and Other Evidence Included with Petition

Boer et al.

US 5,706,428

Jan. 6, 1998 (Ex. 1006)

("Boer")

Siwiak

US 5,537,398

July 16, 1996 (Ex. 1007)

IEEE P802.11, Draft Standard for Wireless LAN, Medium Access Control (MAC) and Physical Layer (PHY) Specification, P802.11D4.0, May 20, 1996 (Ex. 1004) ("Draft Standard")

Declaration of Robert O'Hara, Mar. 11, 2014 (Ex. 1023).

# Asserted Grounds of Unpatentability

Petitioner asserts the following grounds of unpatentability (Pet. 2–3):

Evidence	Basis (35 U.S.C.)	Claims
Draft Standard	§ 102(b)/103(a)	1–3, 5, 10, and 11–20
Draft Standard and Boer	§ 103(a)	1–3, 5, 10, and 11–20

Evidence	Basis (35 U.S.C.)	Claims
Draft Standard and		
APA ¹ or Siwiak	§ 103(a)	21
Draft Standard and		
APA, Siwiak, or Boer	§ 103(a)	21

#### II. ANALYSIS

A. Asserted Anticipation and Obviousness Grounds Based on Draft Standard

The dispositive issue in this proceeding is whether Draft Standard, on which both of Petitioner's asserted grounds of unpatentability rely, is a printed publication.

#### B. Overview of Draft Standard (Ex. 1004)

Draft Standard is an unapproved draft of a proposed IEEE (Institute of Electrical and Electronics Engineers) Standard. Ex. 1004, i.² The purpose of the proposed standard was "[t]o provide wireless connectivity to automatic machinery, equipment [, or] stations that require rapid deployment, which may be portable, or hand-held or which may be mounted on moving vehicles within a local area" and "[t]o offer a standard for use by regulatory bodies to standardize access to one or more frequency bands for the purpose of local area communication." *Id.* at 1.

¹ Admitted prior art.

² In this Decision, we refer to the original pagination of Draft Standard rather than the Exhibit page number.

#### C. Declaration of Robert O'Hara (Ex. 1023)

Mr. Robert O'Hara was an editor of the IEEE 802.11-1997 standard. Ex. 1023 ¶ 1; Ex. 1004, iii. Mr. O'Hara states that drafts of the 802.11-1997 standard, including Draft Standard, were available to members of the 802.11 Working Group for download from the 802.11 Working Group's server. Ex. 1023 ¶ 9. According to Mr. O'Hara, announcements were sent to the Working Group's e-mail list when drafts became available, and a person could be added to the Working Group's e-mail list by providing an e-mail address to the chair of the Working Group. *Id.* ¶¶ 9–10. Mr. O'Hara states that there "were no restrictions on who could attend the 802.11 Working Group's meetings [or] on who could provide an e-mail address" and that, according to his "recollection," anyone who made a request to be added to the e-mail list would be added. *Id.* ¶10.

Mr. O'Hara states that the copies of the drafts of the Standard available on the Working Group's servers were password-protected files, and that the members of the e-mail list were provided with passwords to access the documents, either as part of an announcement of a new draft or via "another way." *Id.* ¶11. According to Mr. O'Hara, the passwords were intended to limit distribution to "interested individuals, as opposed to the entire [I]nternet." *Id.* Mr. O'Hara also states that attending an 802.11 Working Group meeting or asking for access prior to a meeting demonstrated sufficient interest such that that person would receive the password necessary to access the drafts on the Working Group's server. *Id.* 

Further, according to Mr. O'Hara, each of the 802.11 standard drafts, including Draft Standard, would have been discussed at the Working Group meetings and made available to all attendees. *Id.* ¶ 12. Mr. O'Hara also

states that the meetings were not limited to IEEE members but were open to the general public. *Id.* 

D. Analysis of Whether Draft Standard Is a Printed Publication

We look to the underlying facts to make a legal determination as to whether a document is a printed publication. Suffolk Techs., LLC v. AOL

Inc., 752 F.3d 1358, 1364 (Fed. Cir. 2014). The determination of whether a document is a "printed publication" under 35 U.S.C. § 102(b) involves a case-by-case inquiry into the facts and circumstances surrounding its disclosure to members of the public. In re Klopfenstein, 380 F.3d 1345, 1350 (Fed. Cir. 2004). Public accessibility is a key question in determining whether a document is a printed publication and is determined on a case-by-case basis. Suffolk Techs., 752 F.3d at 1364. To qualify as a printed publication, a document "must have been sufficiently accessible to the public interested in the art." In re Lister, 583 F.3d 1307, 1311 (Fed. Cir. 2009).

The O'Hara Declaration is the only extrinsic evidence that Petitioner submits in support of its position that Draft Standard is a printed publication. *See* Pet. 14–15. Petitioner asserts that Draft Standard "was completed on May 20, 1996, and was available to *anyone who wanted to view it* on May 23, 1996." Pet. 14–15 (citing Ex. 1023 ¶¶ 4, 5, 10, and 12) (emphasis added). Petitioner indicates, initially, that this availability resulted in a publication date of May 23, 1996. Pet. 14. Petitioner also argues that Draft Standard "was available to any interested parties" no later than July 8, 1996, because it "was available to all members of the 802.11 Working Group's email list" and discussed and distributed at an 802.11 Working Group

meeting held July 8–12, 1996. *Id.* at 15. Thus, Petitioner concludes that this alleged distribution and availability to any interested parties by July 8, 1996 renders Draft Standard a "printed publication" under 35 U.S.C. § 102(b). *Id.* at 15–16.

Notably absent, however, from the Petition and Mr. O'Hara's declaration are any assertions or evidence in support of the availability of Draft Standard to the public interested in the art. We do not find sufficient argument or evidence to indicate that the July 8–12 meeting of the 802.11 Working Group (or any other 802.11 Working Group meeting) was advertised or otherwise announced to the public. Nor do we find sufficient argument or evidence that any individual who was interested in the art would have known about Draft Standard such that he or she would have known to request a copy or ask to be added to an email list for access to the document.

"A given reference is 'publicly accessible' upon a satisfactory showing that such document has been disseminated or otherwise made available to the extent that persons interested and ordinarily skilled in the subject matter or art exercising reasonable diligence, can locate it." *SRI Int'l, Inc. v. Internet Sec. Sys., Inc.*, 511 F.3d 1186, 1194 (Fed. Cir. 2008) (quoting *Bruckelmyer v. Ground Heaters, Inc.*, 445 F.3d 1374, 1378 (Fed. Cir. 2006)). Although Mr. O'Hara declares that "[t]here were no restrictions on who could attend the 802.11 Working Group's meetings" (Ex. 1023 ¶ 10) and that the meetings "were open to the general public" (*id.* ¶ 12), Petitioner has not presented persuasive argument or evidence regarding how members of the potentially interested public would have been made aware of these meetings. Similarly, although Mr. O'Hara declares that an individual could

provide the chair with an e-mail address to be added to the Working Group's e-mail list (id. ¶ 10), the Petition has not established how an individual would have known to attend a meeting or contact the chair in order to be added to the e-mail list.

Based on the evidence before us, we find that the purpose of the 802.11 Working Group's storage of drafts of the standard on a server is similar to the placement of a file on an "FTP server solely to facilitate peer review in preparation for later publication," which the U.S. Court of Appeals for the Federal Circuit found weighed against public accessibility of the file. SRI Int'l, 511 F.3d at 1197. In SRI, even though the "paper was 'posted' on an open FTP server and might have been available to anyone with FTP know-how and knowledge of the" subdirectory in which it resided, the Federal Circuit found the fact that the paper was not publicized suggested an absence of public availability. Id. In this case, the submitted evidence does not show that the 802.11 Working Group's server was an open server and, to the extent that it was, the evidence shows that the documents were password protected. Ex. 1023 ¶ 11.

Moreover, notwithstanding Mr. O'Hara's statement that passwords were distributed to the 802.11 Working Group e-mail list (*id.*), the fact that an interested individual needed to contact IEEE in order to obtain a password or other means of accessing Draft Standard (and needed to know who to contact in the first place) weighs against public accessibility. *Cf. Kyocera Wireless Corp. v. Int'l Trade Comm'n*, 545 F.3d 1340, 1351 (Fed. Cir. 2008) (finding facts weighed towards public accessibility because "[t]he specifications themselves were visible to any member of the interested public without requesting them from an ETSI member"). Mr. O'Hara states

that the drafts of the 802.11 standards, including Draft Standard, were (and still are) protected by passwords in order to limit distribution to "interested individuals, as opposed to the entire [I]nternet." Ex. 1023 ¶ 11. However, as previously discussed, the record does not contain persuasive evidence showing how an individual outside the 802.11 Working Group would have known of the existence of the Draft Standard, the 802.11 Working Group meetings, or the 802.11 Working Group itself. Therefore, we are not persuaded that such an individual, exercising reasonable diligence, would be able to change his status from an anonymous member of "the entire [I]nternet" to an "interested individual." Moreover, the Working Group created Draft Standard. See Ex. 1023 ¶ 2. Provision of a document to coauthors of the document does not constitute dissemination, or availability, of the document to the public.

Therefore, based on the evidence Petitioner provided, we conclude Petitioner has not made a sufficient showing that Draft Standard was a printed publication as of July 1996 or earlier, as alleged, i.e., that Draft Standard was available as of July 1996 or earlier to an ordinarily skilled individual, exercising reasonable diligence, who might have been interested in the subject matter of Draft Standard.

# E. Asserted Grounds of Unpatentability

Because Petitioner has not met its burden in establishing that Draft Standard is a "printed publication" and, thus, prior art, Petitioner has not shown a reasonable likelihood of prevailing on the grounds asserted.

#### III. CONCLUSION

The Petition fails to demonstrate a reasonable likelihood of prevailing on the grounds that the challenged claims are anticipated by, or obvious over, Draft Standard or obvious over Draft Standard and prior art references.

#### IV. ORDER

In consideration of the foregoing, it is

ORDERED that the petition is denied as to all challenged claims and no trial is instituted.

IPR2014-00889 Patent 8,457,228 B2

For Petitioner:

Jeffrey Miller millerj@dicksteinshapiro.com

Daniel Cardy cardyd@dicksteinshapiro.com

For Patent Owner:

Thomas Engellenner engellennert@pepperlaw.com

Reza Mollaaghababa mollaaghababar@pepperlaw.com

Lana Gladstein gladstein@pepperlaw.com

Paper 8

Date Entered: December 10, 2014

#### UNITED STATES PATENT AND TRADEMARK OFFICE

#### BEFORE THE PATENT TRIAL AND APPEAL BOARD

SAMSUNG ELECTRONICS CO. LTD., SAMSUNG ELECTRONICS AMERICA, INC., SAMSUNG TELECOMMUNICATIONS AMERICA, LLC, and SAMSUNG AUSTIN SEMICONDUCTOR, LLC, Petitioner,

v.

REMBRANDT WIRELESS TECHNOLOGIES, LP, Patent Owner.

Case IPR2014-00890 Patent 8,457,228 B2

Before JAMESON LEE, HOWARD B. BLANKENSHIP, and JUSTIN BUSCH, Administrative Patent Judges.

BLANKENSHIP, Administrative Patent Judge.

DECISION
Denying Institution of *Inter Partes* Review
37 C.F.R. § 42.108

#### I. BACKGROUND

Samsung Electronics Co. Ltd., Samsung Electronics America, Inc., Samsung Telecommunications America, LLC, and Samsung Austin

Rembrandt Wireless

Ex. 2012

Apple Inc. v. Rembrandt Wireless Technologies, LP, IPR2020-00033 IPR2020-00036 Page 00424 Page 424

Semiconductor, LLC (collectively, "Petitioner") request *inter partes* review of claims 22, 23, and 25 of U.S. Patent No. 8,457,228 B2 ("the '228 patent") (Ex. 1101) under 35 U.S.C. §§ 311–319. Paper 2 (Petition, or "Pet."). Rembrandt Wireless Technologies, LP (Patent Owner) filed a preliminary response (Paper 6, "Prelim. Resp.") provided by 37 C.F.R. § 42.107. We have jurisdiction under 35 U.S.C. § 314.

For the reasons that follow, we do not institute an *inter partes* review as to any of the challenged claims of the '228 patent.

## Related Proceeding

According to Petitioner, the '228 patent is involved in the following lawsuit: *Rembrandt Wireless Technologies, LP v. Samsung Electronics*Company, No. 2:13-cv-00213 (E.D. Tex. 2013). Pet. 1. The '228 patent has also been challenged in the following cases: IPR2014–00889; IPR2014–00891; IPR2014–00892; IPR2014–00893; and IPR2014–00895.

#### The '228 Patent

The '228 patent issued from an application filed August 4, 2011, which claimed priority, through a chain of intervening applications, under 35 U.S.C. § 120 to an application filed December 4, 1998, and which claimed priority under 35 U.S.C. § 119 to a provisional application filed December 5, 1997.

The technical field of the patent relates to data communications and modulators/demodulators (modems), and in particular to a data communications system in which a plurality of modems use different types

of modulation in a network. Ex. 1101, col. 1, ll. 21–25; col. 1, l. 58–col. 2, l. 23.

#### Illustrative Claim

Claim 22 is illustrative.

22. A communication device configured to communicate according to a master/slave relationship in which a slave communication from a slave to a master occurs in response to a master communication from the master to the slave, the device comprising:

a transceiver in the role of the master according to the master/slave relationship that is configured to send at least a plurality of communications, wherein each communication from among said plurality of communications comprises at least a respective first portion and a respective payload portion, wherein each communication from among said plurality of communications is addressed for an intended destination of the respective payload portion of that communication, and wherein for each communication from among said plurality of communications:

said respective first portion is modulated according to a first modulation method from among at least two types of modulation methods, wherein the at least two types of modulation methods comprise the first modulation method and a second modulation method, wherein the second modulation method, is of a different type than the first modulation method,

said respective first portion comprises an indication of which of the first modulation method and the second modulation method is used for modulating respective payload data in the respective payload portion, and

the payload data is modulated according to at least one of the first modulation method or the second modulation method in accordance with what is indicated by the respective first portion;

the transceiver further configured to send at least a first communication of the plurality of communications such that payload data included in a payload portion of the first communication is modulated according to the second modulation method based on a first portion of the first communication indicating that the second modulation method will be used for modulating the payload data in the payload portion of the first communication, wherein the payload data is included in the first communication after the first portion of the first communication;

the transceiver further configured to send at least a second communication of the plurality of communications such that payload data included in a payload portion of the second communication is modulated according to the first modulation method based on a first portion of the second communication indicating that the first modulation method will be used for modulating the payload data in the payload portion of the second communication.

Prior Art and Other Evidence Included with Petition

Boer et al. ("Boer")

US 5,706,428

Jan. 6, 1998 (Ex. 1106)

IEEE P802.11, Draft Standard for Wireless LAN, Medium Access Control (MAC) and Physical Layer (PHY) Specification, P802.11D4.0, May 20, 1996 (Ex. 1104) ("Draft Standard")

Declaration of Robert O'Hara, Mar. 11, 2014 (Ex. 1122).

Asserted Grounds of Unpatentability

Petitioner asserts the following grounds of unpatentability (Pet. 2–3):

Evidence	Basis (35 U.S.C.)	Claims
Draft Standard	§ 102(b)/103(a)	22, 23, and 25
Draft Standard and Boer	§ 103(a)	22, 23, and 25

#### II. ANALYSIS

A. Asserted Anticipation and Obviousness Grounds Based on Draft Standard

The dispositive issue in this proceeding is whether Draft Standard, on which both of Petitioner's asserted grounds of unpatentability rely, is a printed publication.

## B. Overview of Draft Standard (Ex. 1104)

Draft Standard is an unapproved draft of a proposed IEEE (Institute of Electrical and Electronics Engineers) Standard. Ex. 1104, i. The purpose of the proposed standard was "[t]o provide wireless connectivity to automatic machinery, equipment [, or] stations that require rapid deployment, which may be portable, or hand-held or which may be mounted on moving vehicles within a local area" and "[t]o offer a standard for use by regulatory bodies to standardize access to one or more frequency bands for the purpose of local area communication." *Id.* at 1.

# C. Declaration of Robert O'Hara (Ex. 1122)

Mr. Robert O'Hara was an editor of the IEEE 802.11-1997 standard. Ex. 1122 ¶ 1; Ex. 1104, iii. Mr. O'Hara states that drafts of the 802.11-1997 standard, including Draft Standard, were available to members of the 802.11 Working Group for download from the 802.11 Working Group's server. Ex. 1122 ¶ 9. According to Mr. O'Hara, announcements were sent to the Working Group's e-mail list when drafts became available, and a person

¹ In this Decision, we refer to the original pagination of Draft Standard rather than the Exhibit page number.

could be added to the Working Group's e-mail list by providing an e-mail address to the chair of the Working Group. *Id.* ¶¶ 9–10. Mr. O'Hara states that there "were no restrictions on who could attend the 802.11 Working Group's meetings [or] on who could provide an e-mail address" and that, according to his "recollection," anyone who made a request to be added to the e-mail list would be added. *Id.* ¶10.

Mr. O'Hara states that the copies of the drafts of the Standard available on the Working Group's servers were password-protected files, and that the members of the e-mail list were provided with passwords to access the documents, either as part of an announcement of a new draft or via "another way." *Id.* ¶11. According to Mr. O'Hara, the passwords were intended to limit distribution to "interested individuals, as opposed to the entire [I]nternet." *Id.* Mr. O'Hara also states that attending an 802.11 Working Group meeting or asking for access prior to a meeting demonstrated sufficient interest such that that person would receive the password necessary to access the drafts on the Working Group's server. *Id.* 

Further, according to Mr. O'Hara, each of the 802.11 standard drafts, including Draft Standard, would have been discussed at the Working Group meetings and made available to all attendees. *Id.* ¶12. Mr. O'Hara also states that the meetings were not limited to IEEE members but were open to the general public. *Id.* 

D. Analysis of Whether Draft Standard Is a Printed Publication

We look to the underlying facts to make a legal determination as to

whether a document is a printed publication. Suffolk Techs., LLC v. AOL

Inc., 752 F.3d 1358, 1364 (Fed. Cir. 2014). The determination of whether a

document is a "printed publication" under 35 U.S.C. § 102(b) involves a case-by-case inquiry into the facts and circumstances surrounding its disclosure to members of the public. *In re Klopfenstein*, 380 F.3d 1345, 1350 (Fed. Cir. 2004). Public accessibility is a key question in determining whether a document is a printed publication and is determined on a case-by-case basis. *Suffolk Techs.*, 752 F.3d at 1364. To qualify as a printed publication, a document "must have been sufficiently accessible to the public interested in the art." *In re Lister*, 583 F.3d 1307, 1311 (Fed. Cir. 2009).

The O'Hara Declaration is the only extrinsic evidence that Petitioner submits in support of its position that Draft Standard is a printed publication. *See* Pet. 14–15. Petitioner asserts that Draft Standard "was completed on May 20, 1996, and was available to *anyone who wanted to view it* on May 23, 1996." Pet. 13–14 (citing Ex. 1122 ¶¶ 4, 5, 10, and 12) (emphasis added). Petitioner indicates, initially, that this availability resulted in a publication date of May 23, 1996. Pet. 14. Petitioner also argues that Draft Standard "was available to any interested parties" no later than July 8, 1996, because it "was available to all members of the 802.11 Working Group's email list" and discussed and distributed at an 802.11 Working Group meeting held July 8–12, 1996. *Id.* at 14–15. Thus, Petitioner concludes that this alleged distribution and availability to any interested parties by July 8, 1996 renders Draft Standard a "printed publication" under 35 U.S.C. § 102(b). *Id.* at 15.

Notably absent, however, from the Petition and Mr. O'Hara's declaration are any assertions or evidence in support of the availability of Draft Standard to the public interested in the art. We do not find sufficient

argument or evidence to indicate that the July 8–12 meeting of the 802.11 Working Group (or any other 802.11 Working Group meeting) was advertised or otherwise announced to the public. Nor do we find sufficient argument or evidence that any individual who was interested in the art would have known about Draft Standard such that he or she would have known to request a copy or ask to be added to an email list for access to the document.

"A given reference is 'publicly accessible' upon a satisfactory showing that such document has been disseminated or otherwise made available to the extent that persons interested and ordinarily skilled in the subject matter or art exercising reasonable diligence, can locate it." SRI Int'l, Inc. v. Internet Sec. Sys., Inc., 511 F.3d 1186, 1194 (Fed. Cir. 2008) (quoting Bruckelmyer v. Ground Heaters, Inc., 445 F.3d 1374, 1378 (Fed. Cir. 2006)). Although Mr. O'Hara declares that "[t]here were no restrictions on who could attend the 802.11 Working Group's meetings" (Ex. 1122 ¶ 10) and that the meetings "were open to the general public" (id. ¶ 12), Petitioner has not presented persuasive argument or evidence regarding how members of the potentially interested public would have been made aware of these meetings. Similarly, although Mr. O'Hara declares that an individual could provide the chair with an e-mail address to be added to the Working Group's e-mail list (id.  $\P 10$ ), the Petition has not established how an individual would have known to attend a meeting or contact the chair in order to be added to the e-mail list.

Based on the evidence before us, we find that the purpose of the 802.11 Working Group's storage of drafts of the standard on a server is similar to the placement of a file on an "FTP server solely to facilitate peer

review in preparation for later publication," which the U.S. Court of Appeals for the Federal Circuit found weighed against public accessibility of the file. *SRI Int'l*, 511 F.3d at 1197. In *SRI*, even though the "paper was 'posted' on an open FTP server and might have been available to anyone with FTP know-how and knowledge of the" subdirectory in which it resided, the Federal Circuit found the fact that the paper was not publicized suggested an absence of public availability. *Id.* In this case, the submitted evidence does not show that the 802.11 Working Group's server was an open server and, to the extent that it was, the evidence shows that the documents were password protected. Ex. 1122¶11.

Moreover, notwithstanding Mr. O'Hara's statement that passwords were distributed to the 802.11 Working Group e-mail list (id.), the fact that an interested individual needed to contact IEEE in order to obtain a password or other means of accessing Draft Standard (and needed to know who to contact in the first place) weighs against public accessibility. Cf. Kyocera Wireless Corp. v. Int'l Trade Comm'n, 545 F.3d 1340, 1351 (Fed. Cir. 2008) (finding facts weighed towards public accessibility because "[t]he specifications themselves were visible to any member of the interested public without requesting them from an ETSI member"). Mr. O'Hara states that the drafts of the 802.11 standards, including Draft Standard, were (and still are) protected by passwords in order to limit distribution to "interested individuals, as opposed to the entire [I]nternet." Ex. 1122 ¶ 11. However, as previously discussed, the record does not contain persuasive evidence showing how an individual outside the 802.11 Working Group would have known of the existence of the Draft Standard, the 802.11 Working Group meetings, or the 802.11 Working Group itself. Therefore, we are not

persuaded that such an individual, exercising reasonable diligence, would be able to change his status from an anonymous member of "the entire [I]nternet" to an "interested individual." Moreover, the Working Group created Draft Standard. See Ex. 1023 ¶ 2. Provision of a document to coauthors of the document does not constitute dissemination, or availability, of the document to the public.

Therefore, based on the evidence Petitioner provided, we conclude Petitioner has not made a sufficient showing that Draft Standard was a printed publication as of July 1996 or earlier, as alleged, i.e., that Draft Standard was available as of July 1996 or earlier to an ordinarily skilled individual, exercising reasonable diligence, who might have been interested in the subject matter of Draft Standard.

## E. Asserted Grounds of Unpatentability

Because Petitioner has not met its burden in establishing that Draft Standard is a "printed publication" and, thus, prior art, Petitioner has not shown a reasonable likelihood of prevailing on the grounds asserted.

#### III. CONCLUSION

The Petition fails to demonstrate a reasonable likelihood of prevailing on the grounds that the challenged claims are anticipated by, or obvious over, Draft Standard or obvious over Draft Standard and Boer.

## IV. ORDER

In consideration of the foregoing, it is

ORDERED that the petition is denied as to all challenged claims and no trial is instituted.

For Petitioner:

Jeffrey Miller

millerj@dicksteinshapiro.com

**Daniel Cardy** 

cardyd@dicksteinshapiro.com

For Patent Owner:

Thomas Engellenner engellennert@pepperlaw.com

Reza Mollaaghababa mollaaghababar@pepperlaw.com

Lana Gladstein gladstein@pepperlaw.com

Paper 8 Date Entered: December 10, 2014

### UNITED STATES PATENT AND TRADEMARK OFFICE

BEFORE THE PATENT TRIAL AND APPEAL BOARD

SAMSUNG ELECTRONICS CO. LTD., SAMSUNG ELECTRONICS AMERICA, INC., SAMSUNG TELECOMMUNICATIONS AMERICA, LLC, and SAMSUNG AUSTIN SEMICONDUCTOR, LLC, Petitioner,

 $\mathbf{v}$ 

REMBRANDT WIRELESS TECHNOLOGIES, LP, Patent Owner.

Case IPR2014-00892 Patent 8,457,228 B2

Before JAMESON LEE, HOWARD B. BLANKENSHIP, and JUSTIN BUSCH, Administrative Patent Judges.

BLANKENSHIP, Administrative Patent Judge.

DECISION
Institution of *Inter Partes* Review
37 C.F.R. § 42.108

### I. BACKGROUND

Samsung Electronics Co. Ltd., Samsung Electronics America, Inc., Samsung Telecommunications America, LLC, and Samsung Austin

Rembrandt Wireless

Ex. 2012

Apple Inc. v. Rembrandt Wireless Technologies, LP, IPR2020-00033 IPR2020-00036 Page 00436 Page 436

Semiconductor, LLC (collectively, "Petitioner") request *inter partes* review of claims 1–3, 5, and 10–21 of U.S. Patent No. 8,457,228 B2 ("the '228 patent," Ex. 1301) under 35 U.S.C. §§ 311–319. Paper 2 (Petition or "Pet."). Rembrandt Wireless Technologies, LP (Patent Owner) filed a Preliminary Response (Paper 6, "Prelim. Resp.") as permitted by 37 C.F.R. § 42.107. We have jurisdiction under 35 U.S.C. § 314. Section 314 provides that an *inter partes* review may not be instituted "unless... the information presented in the petition ... shows that there is a reasonable likelihood that the petitioner would prevail with respect to at least 1 of the claims challenged in the petition."

For the reasons that follow, we institute an *inter partes* review of claims 1–3, 5, and 10–20 of the '228 patent. We do not institute review as to challenged claim 21.

# Related Proceedings

According to Petitioner, the '228 patent is involved in the following lawsuit: Rembrandt Wireless Technologies, LP v. Samsung Electronics Co, No. 2:13-cv-00213 (E.D. Tex. 2013). Pet. 1–2. The '228 patent also has been challenged in the following cases: Samsung Electronics Co. v. Rembrandt Wireless Technologies, LP, IPR2014-00889; Samsung Electronics Co. v. Rembrandt Wireless Technologies, LP, IPR2014-00890; Samsung Electronics Co. v. Rembrandt Wireless Technologies, LP, IPR2014-00891; Samsung Electronics Co. v. Rembrandt Wireless Technologies, LP, IPR2014-00893; and Samsung Electronics Co. v. Rembrandt Wireless Technologies, LP, IPR2014-00895.

The '228 Patent

The '228 Patent issued from an application filed August 4, 2011, which claimed priority under 35 U.S.C. § 120 through a chain of intervening applications to an application filed December 4, 1998, and which further claimed priority under 35 U.S.C. § 119 to a provisional application filed December 5, 1997.

The technical field of the patent relates to data communications and modulators/demodulators (modems), and in particular to a data communications system in which a plurality of modems use different types of modulation in a network. Ex. 1301, col. 1, ll. 21–25; col. 1, l. 58 – col. 2, l. 23.

### Illustrative Claim

Of the challenged claims, only claim 1 is independent.

1. A master communication device configured to communicate with one or more slave transceivers according to a master/slave relationship in which a slave communication from a slave device to the master communication device occurs in response to a master communication from the master communication device to the slave device, the master communication device comprising:

a master transceiver configured to transmit a first message over a communication medium from the master transceiver to the one or more slave transceivers, wherein the first message comprises:

first information modulated according to a first modulation method,

second information, including a payload portion, modulated according to the first modulation method, wherein the second information comprises data intended for one of the one or more slave transceivers and first message address information that is indicative of the one of the one or more slave transceivers being an intended destination of the second information; and

said master transceiver configured to transmit a second message over the communication medium from the master transceiver to the one or more slave transceivers wherein the second message comprises:

third information modulated according to the first modulation method, wherein the third information comprises information that is indicative of an impending change in modulation to a second modulation method, and

fourth information, including a payload portion, transmitted after transmission of the third information, the fourth information being modulated according to the second modulation method, the second modulation method being of a different type than the first modulation method, wherein the fourth information comprises data intended for a single slave transceiver of the one or more slave transceivers, and

second message address information that is indicative of the single slave transceiver being an intended destination of the fourth information; and

wherein the second modulation method results in a higher data rate than the first modulation method.

Prior Art

Boer US 5,706,428 Jan. 6, 1998 (Ex. 1304)

Asserted Ground of Unpatentability

Petitioner asserts the following ground of unpatentability as to claims 1–3, 5, and 10–21 (Pet. 2): obviousness under 35 U.S.C. § 103(a) over Admitted Prior Art ("APA")¹ and Boer.

#### II. ANALYSIS

### Claim Interpretation

In an *inter partes* review, the Board construes claim terms in an unexpired patent using their broadest reasonable construction in light of the specification of the patent in which they appear. 37 C.F.R. § 42.100(b); Office Patent Trial Practice Guide, 77 Fed. Reg. 48,756, 48,766 (Aug. 14, 2012). The claim language should be read in light of the specification as it would be interpreted by one of ordinary skill in the art. *In re Am. Acad. of Sci. Tech. Ctr.*, 367 F.3d 1359, 1364 (Fed. Cir. 2004). The Office must apply the broadest reasonable meaning to the claim language, taking into account any definitions presented in the specification. *Id.* (citing *In re Bass*, 314 F.3d 575, 577 (Fed. Cir. 2002)). There is a "heavy presumption" that a claim term carries its ordinary and customary meaning. *CCS Fitness, Inc. v. Brunswick Corp.*, 288 F.3d 1359, 1366 (Fed. Cir. 2002). The "ordinary and customary meaning" is that which the term would have to a person of ordinary skill in the art in question. *In re Translogic Tech., Inc.*, 504 F.3d 1249, 1257 (Fed. Cir. 2007).

¹ We discuss the asserted APA infra.

## Types of Modulation Methods

Claim 1 recites a master transceiver configured to transmit messages modulated according to a first and a second modulation method, "the second modulation method being of a different type than the first modulation method . . . ."

Petitioner submits that the ordinary meaning of "modulation" is "[t]he process by which some characteristic of a carrier [wave] is varied in accordance with a modulating wave." Pet. 13 (citing Declaration of David Goodman (Ex. 1323) ¶ 88; Ex. 1320, 3 (technical dictionary)). Petitioner contends that a "first modulation method" should be interpreted as "a process of varying characteristic(s) of a carrier wave that is different from a second modulation method," and a "second modulation method" should be interpreted as "a process of varying characteristic(s) of a carrier wave that is different from a first modulation method." Pet. 13. Petitioner submits that different "types" of modulation methods extend to methods that are merely incompatible with one another. Id. at 9–10.

Patent Owner submits that "the second modulation method being of a different type than the first modulation method" should be construed as "the second modulation method being of a different family of modulation techniques than the first modulation method." Prelim. Resp. 11. Further, "a different type of modulation method" should be construed as "a different family of modulation techniques." *Id.* Patent Owner argues that the broadest reasonable interpretation of "types" of modulation methods does not extend to modulation methods that are known merely to be incompatible with each other, but is limited to different "families" of modulation techniques, e.g., the FSK (frequency shift keying) "family" of modulation

methods and the QAM (quadrature amplitude modulation) "family" of modulation methods. *Id.* at 6–11. Patent Owner's position is thus contrary to Petitioner's position, in that Petitioner contends that different "types" of modulation methods require no more than that the first and second modulation methods be incompatible with one another. Pet. 9–10.

For purposes of this decision, we need not, and do not, determine the scope of the above-noted terms in controversy. We are persuaded that elements in the prior art are within the scope of the relevant terms under any reasonable construction. See § II.D, infra.

## Proposed Ground of Unpatentability

### A. "Prior Art"

Section 103 of Title 35 U.S.C., which makes nonobviousness of the invention a prerequisite to patentability, requires a determination of the differences between the subject matter sought to be patented and "[t]he prior art." *In re Bergy*, 596 F.2d 952, 965 n.7 (CCPA 1979), *aff'd sub nom. Diamond v. Chakrabarty*, 447 U.S. 303 (1980) (citations omitted). However, Title 35 nowhere defines the term "prior art." *Id.* 

Its exact meaning is a somewhat complex question of law which has been the subject of legal papers and whole chapters of books. . . . Basically, the concept of prior art is that which is publicly known, or at least known to someone who has taken steps which do make it known to the public, . . . or known to the inventor against whose application it is being applied.

# Id. (citations omitted).

"The term 'prior art' as used in section 103 refers at least to the statutory material named in 35 U.S.C. § 102. ... However,

section 102 is not the only source of section 103 prior art. Valid prior art may be created by the admissions of the parties."

Riverwood Int'l Corp. v. R.A. Jones & Co., Inc., 324 F.3d 1346, 1354 (Fed. Cir. 2003) (citations omitted). Although a reference can become prior art by admission, that doctrine is inapplicable when the subject matter at issue is the inventor's own work. *Id.* 

#### B. Admitted Prior Art

Petitioner contends that the '228 patent contains material that may be used as prior art against the patent under 35 U.S.C. § 103(a). Figure 1 of the patent is labeled as "Prior Art." Pet. 5; Ex. 1301, Fig. 1. Further, the '228 patent's specification refers to "prior art" multipoint communication system 22 comprising master modem or transceiver 24, which communicates with a plurality of tributary modems ("tribs") or transceivers 26. Pet. 6; Ex. 1301, col. 3, l. 64 – col. 4, l. 1. Further, the '228 patent describes Figure 2 as illustrating the operation of the multipoint communication system of (prior art) Figure 1. Pet. 6; Ex. 1301, col. 3, ll. 33–34.

Patent Owner argues that Petitioner has not shown that the "alleged admitted prior art" is the work of another — i.e., not the inventor's own work. Prelim. Resp. 17–21. Petitioner has met its initial burden, however, in demonstrating that the subject matter of the '228 patent's Figure 1, and accompanying description, constitutes "prior art" by pointing out that the patent expressly describes the subject matter as such. See In re Nomiya, 509 F.2d 566, 570–71 (CCPA 1975) ("We see no reason why appellants' representations in their application should not be accepted at face value as

admissions that Figs. 1 and 2 may be considered 'prior art' for any purpose, including use as evidence of obviousness under [§] 103.").

Patent Owner's argument that Figures 1 and 2 of the '228 patent represent the inventor's identification of a "source of a problem" (Prelim. Resp. 21–23) is, similarly, inapposite. Petitioner does not rely on the face-value admissions in the patent as a problem to be solved or as identifying a problem in the prior art. *See*, *e.g.*, Pet. 20.

For the foregoing reasons, we are persuaded that, on this record, the subject matter of Figures 1 and 2 of the '228 patent, and the text of the patent that further describes those Figures, may be applied as prior art in this proceeding.

C. Boer

Boer describes a wireless LAN that includes first stations that operate at 1 or 2 Mbps (Megabits per second) data rate and second stations that operate at 1, 2, 5, or 8 Mbps data rate. Ex. 1304, Abstract.

Figure 1 of Boer is reproduced below.

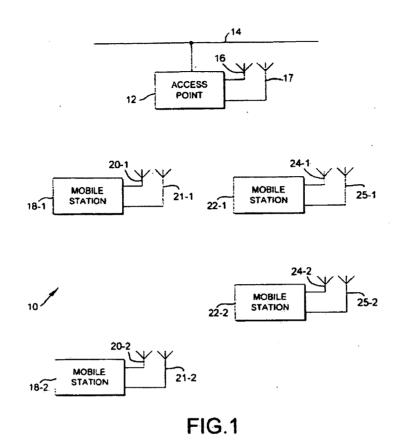


Figure 1 is said to be a block diagram of a wireless LAN embodying Boer's invention. Ex. 1304, col. 1, ll. 53–54. LAN 10 includes access point 12, serving as a base station. The network includes mobile stations 18-1 and 18-2 that are capable of transmitting and receiving messages at a data rate of 1 or 2 Mbps using DSSS (direct sequence spread spectrum) coding. When operating at 1 Mbps, a station uses DBPSK (differential binary phase shift keying) modulation. When operating at 2 Mbps, a station uses DQPSK (differential quadrature phase shift keying) modulation. *Id.* at col. 2, ll. 6–27. Mobile stations 22-1 and 22-2 are capable of operating at the 1 and 2 Mbps data rates using the same modulation and coding as stations 18-1 and 18-2. In addition, stations 22-1 and 22-2 can operate at 5 and 8 Mbps data rates using PPM/DQPSK (pulse position modulation—differential quadrature

phase shift keying) in combination with the DSSS coding. *Id.* at col. 2, ll. 34–44.

### D. Claims 1-3, 5, and 10-20

Petitioner applies the teachings of APA and Boer to demonstrate obviousness of the subject matter of claim 1, relying on APA for teaching of master/slave communication systems. Pet. 20–29, 40–48 (claim chart). Petitioner submits that a person having ordinary skill in the art would have been motivated to combine Boer with APA because the combination would increase the flexibility and efficiency of prior art master/slave communication systems, thus allowing the APA master/slave network to adapt to the needs of applications. *Id.* at 19 (referring to the Goodman Declaration, Ex. 1323 ¶¶ 121–122).

Patent Owner responds that Petitioner fails to explain how Boer's statement that "it may be advantageous to provide systems operating at higher data rates, which are not in accordance with the [draft 802.11] standard" would motivate one of ordinary skill to implement the teachings of Boer with APA. Ex. 1304, col. 1, ll. 16–25; Prelim. Resp. 31–32. We agree with Patent Owner. Petitioner, however, submits an alternative reason for the combination that is founded on simplicity and determinacy. Pet. 19–20; Ex. 1323 ¶ 124–125. In particular, Mr. Goodman testifies that polled multiport master/slave communications systems were well known to those of ordinary skill in the art for simplicity and determinacy, referring to Exhibit 1322. Ex. 1323 ¶ 124. Petitioner submits Exhibit 1322 is a November 1994 publication that compares various strengths and weaknesses for communication protocols for embedded systems. Ex. 1322, 7. The

document states that polling is one of the more popular protocols for embedded systems "because of its simplicity and determinacy." *Id.* In that protocol, a centrally assigned master periodically sends a polling message to the slave nodes, giving them explicit permission to transmit on the network. *Id.* The protocol "is ideal for a centralized data-acquisition system where peer-to-peer communication and global prioritization are not required." *Id.* On this record, we are persuaded that Petitioner has identified sufficient motivation from the prior art for the combination proposed.

Turning to the requirements of claim 1, the claim recites two types of modulation methods, "the second modulation method being of a different type than the first modulation method." Petitioner contends that Boer's DBPSK modulation corresponds to the claimed "first" modulation method. *E.g.*, Pet. 26. Petitioner submits that either of Boer's DQPSK modulation and PPM/DQPSK modulation corresponds to the claimed "second" modulation method. *Id*.

Patent Owner argues that neither of DQPSK and PPM/DQPSK can be considered a modulation method of a type different from DBPSK. Prelim. Resp. 37–38. For purposes of this decision, we need not determine the breadth of a different "type" of modulation method as claimed, and need not determine whether one of ordinary skill in the art would regard DQPSK to be a "type" of modulation method different from DBPSK. Boer's description of PPM/DQPSK modulation falls within the meaning of a "different type" of modulation method under any reasonable construction of the terms. *Cf.* Ex. 1323 ¶ 159 ("Five Mbps PPM/DQPSK and eight Mbps PPM/DQPSK are different 'types' of modulation than DBPSK under any possible claim construction."). According to Mr. Goodman, phase is not

used in PPM, unlike in DBPSK and DQPSK modulation. Id. ¶ 160. In PPM, the start and stop time of a transmission is varied in response to the information to be transmitted, with the time shift being indicative of data bits. Id.

Patent Owner submits that "varying the start and stop time of a transmission of a carrier wave does not result in varying any characteristic of the carrier wave." Prelim. Resp. 36. Patent Owner does not explain, however, how the "start and stop time" of a transmission of a carrier wave cannot be considered one or more "characteristic[s]" of the carrier wave. We acknowledge there is *some* support in Boer for Patent Owner's position, in Boer's reference to PPM as "PPM type coding." *Id.*; Ex. 1304, col. 4, ll. 45–48. The fact remains, however, that the term "modulation" is part of the descriptive name for PPM — pulse position *modulation*. Patent Owner has not explained sufficiently, given the other evidence of record, why pulse position *modulation* cannot be considered a type of modulation method, even if the method might be applied for "coding" in Boer. *Id*.

We have reviewed the information presented in the Petition and Patent Owner's Preliminary Response. We are persuaded there is a reasonable likelihood that Petitioner would prevail in its challenge of claims 1–3, 5, and 10–20 for obviousness over APA and Boer and APA.

#### E. Claim 21

Claim 21, which depends directly from claim 1, recites that the first information that is included in the first message "comprises the first message address data." Petitioner maps the claimed "first information" as corresponding to header 218 of message 200 depicted in Figure 4 of Boer.

Pet. 39, 41; Ex. 1304, col. 3, ll. 42–55. Petitioner admits that Boer does not teach placing its address information in header 218 (Ex. 1304, Fig. 4). Pet. 39. Boer teaches that DATA field 214 (Fig. 4), which is deemed to correspond to the "second information," contains a destination address. Pet. 38–39; Ex. 1304, col. 6, ll. 28–31.

Petitioner submits that the '228 patent "admits" that placing address information in the training sequence of a message is prior art. Pet. 39. Petitioner does not indicate how such an admission might be relevant to claim 21. The '228 patent teaches that in a multipoint system the address of the trib with which the master is establishing communication is also transmitted during the training interval. Ex. 1301, col. 4, ll. 19–22. The "training signals" that are exchanged during the training interval, however, are "sequences of signals of particular subsets of all signals that can be communicated via the agreed upon common modulation method." *Id.* at col. 4, ll. 5–10. Petitioner does not identify any teaching of placing address data in the message header.

Petitioner concludes that "[a] person having ordinary skill in the art would have been motivated to combine the APA with Boer due to the similarities between the packet structures and because where the address fields are placed is a matter of design choice." Pet. 39, citing Ex. 1323 ¶212. Petitioner has not identified a teaching in the applied prior art of placing address data in the header of a message. Nor has Petitioner provided evidence sufficient to demonstrate that the ordinary artisan would have considered placing the address data as claimed to be a mere matter of "design choice." Petitioner's conclusory allegation of "design choice" does not provide the required "articulated reasoning with some rational

underpinning to support the legal conclusion of obviousness." KSR Int'l Co. v. Teleflex, Inc., 550 U.S. 398, 418 (2007).

For the foregoing reasons we are not persuaded that Petitioner has established a reasonable likelihood that it would prevail in its challenge of claim 21.

#### III. CONCLUSION

The Petition demonstrates a reasonable likelihood of prevailing on the obviousness grounds of unpatentability as to claims 1–3, 5, and 10–20 based on APA and Boer. The Petition does not demonstrate a reasonable likelihood of prevailing on the obviousness ground of unpatentability as to claim 21 based on APA and Boer.

The Board has not made a final determination on the patentability of any challenged claim.

#### IV. ORDER

In consideration of the foregoing, it is

ORDERED that an *inter partes* review is instituted as to claims 1–3, 5, and 10–20 of the '228 patent on the obviousness ground based on APA and Boer;

FURTHER ORDERED that the Petition is denied as to all other grounds set forth in the Petition;

FURTHER ORDERED that pursuant to 35 U.S.C. § 314(a), *inter* partes review of the '228 patent is instituted with trial commencing on the entry date of this Order, and pursuant to 35 U.S.C. § 314(c) and 37 C.F.R. § 42.4, notice is given of the institution of the trial; and

FURTHER ORDERED that the trial is limited to the grounds identified immediately above and no other ground is authorized for the '580 patent claims.

For Petitioner:

Jeffrey Miller millerj@dicksteinshapiro.com

Daniel Cardy cardyd@dicksteinshapiro.com

For Patent Owner:

Thomas Engellenner <a href="mailto:engellennert@pepperlaw.com">engellennert@pepperlaw.com</a>

Reza Mollaaghababa mollaaghababar@pepperlaw.com

Lana Gladstein gladstein@pepperlaw.com

Paper 8 Date Entered: December 10, 2014

#### UNITED STATES PATENT AND TRADEMARK OFFICE

#### BEFORE THE PATENT TRIAL AND APPEAL BOARD

SAMSUNG ELECTRONICS CO. LTD., SAMSUNG ELECTRONICS AMERICA, INC., SAMSUNG TELECOMMUNICATIONS AMERICA, LLC, and SAMSUNG AUSTIN SEMICONDUCTOR, LLC, Petitioner,

v.

REMBRANDT WIRELESS TECHNOLOGIES, LP, Patent Owner.

Case IPR2014-00893 Patent 8,457,228 B2

Before JAMESON LEE, HOWARD B. BLANKENSHIP, and JUSTIN BUSCH, Administrative Patent Judges.

BLANKENSHIP, Administrative Patent Judge.

DECISION
Institution of *Inter Partes* Review
37 C.F.R. § 42.108

#### I. BACKGROUND

Samsung Electronics Co. Ltd., Samsung Electronics America, Inc., Samsung Telecommunications America, LLC, and Samsung Austin

Rembrandt Wireless

Ex. 2012

Apple Inc. v. Rembrandt Wireless Technologies, LP, IPR2020-00033 IPR2020-00036 Page 00453 Page 453

Semiconductor, LLC (collectively, "Petitioner") request *inter partes* review of claims 22, 23, and 25 of U.S. Patent No. 8,457,228 B2 ("the '228 patent," Ex. 1401) under 35 U.S.C. §§ 311–319. Paper 2 (Petition or "Pet."). Rembrandt Wireless Technologies, LP (Patent Owner) filed a preliminary response (Paper 6, "Prelim. Resp.") as permitted by 37 C.F.R. § 42.107. We have jurisdiction under 35 U.S.C. § 314. Section 314 provides that an *inter partes* review may not be instituted "unless . . . the information presented in the petition . . . shows that there is a reasonable likelihood that the petitioner would prevail with respect to at least 1 of the claims challenged in the petition."

For the reasons that follow, we institute an *inter partes* review of claims 22, 23, and 25 of the '228 patent.

## Related Proceedings

According to Petitioner, the '228 patent is involved in the following lawsuit: Rembrandt Wireless Technologies, LP v. Samsung Electronics Co, No. 2:13-cv-00213 (E.D. Tex. 2013). Pet. 1–2. The '228 patent also has been challenged in the following cases: Samsung Electronics Co. v. Rembrandt Wireless Technologies, LP, IPR2014-00889; Samsung Electronics Co. v. Rembrandt Wireless Technologies, LP, IPR2014-00890; Samsung Electronics Co. v. Rembrandt Wireless Technologies, LP, IPR2014-00891; Samsung Electronics Co. v. Rembrandt Wireless Technologies, LP, IPR2014-00891; Samsung Electronics Co. v. Rembrandt Wireless Technologies, LP, IPR2014-00895.

The '228 Patent

The '228 Patent issued from an application filed August 4, 2011, which claimed priority under 35 U.S.C. § 120 through a chain of intervening applications to an application filed December 4, 1998, and which further claimed priority under 35 U.S.C. § 119 to a provisional application filed December 5, 1997.

The technical field of the patent relates to data communications and modulators/demodulators (modems), and in particular to a data communications system in which a plurality of modems use different types of modulation in a network. Ex. 1401, col. 1, ll. 21–25; col. 1, l. 58 – col. 2, l. 23.

#### Illustrative Claim

Of the challenged claims, only claim 22 is independent.

22. A communication device configured to communicate according to a master/slave relationship in which a slave communication from a slave to a master occurs in response to a master communication from the master to the slave, the device comprising:

a transceiver in the role of the master according to the master/slave relationship that is configured to send at least a plurality of communications, wherein each communication from among said plurality of communications comprises at least a respective first portion and a respective payload portion, wherein each communication from among said plurality of communications is addressed for an intended destination of the respective payload portion of that communication, and wherein for each communication from among said plurality of communications:

said respective first portion is modulated according to a first modulation method from among at least two types of modulation methods, wherein the at least two types of modulation methods comprise the first modulation method and a second modulation method, wherein the second modulation method is of a different type than the first modulation method,

said respective first portion comprises an indication of which of the first modulation method and the second modulation method is used for modulating respective payload data in the respective payload portion, and

the payload data is modulated according to at least one of the first modulation method or the second modulation method in accordance with what is indicated by the respective first portion;

the transceiver further configured to send at least a first communication of the plurality of communications such that payload data included in a payload portion of the first communication is modulated according to the second modulation method based on a first portion of the first communication indicating that the second modulation method will be used for modulating the payload data in the payload portion of the first communication, wherein the payload data is included in the first communication after the first portion of the first communication;

the transceiver further configured to send at least a second communication of the plurality of communications such that payload data included in a payload portion of the second communication is modulated according to the first modulation method based on a first portion of the second communication indicating that the first modulation method will be used for modulating the payload data in the payload portion of the second communication.

Prior Art

Boer US 5,706,428 Jan. 6, 1998 (Ex. 1404)

Asserted Ground of Unpatentability

Petitioner asserts the following ground of unpatentability as to claims 22, 23, and 25 (Pet. 2): obviousness under 35 U.S.C. § 103(a) over Admitted Prior Art ("APA")¹ and Boer.

## II. ANALYSIS

### Claim Interpretation

In an *inter partes* review, the Board construes claim terms in an unexpired patent using their broadest reasonable construction in light of the specification of the patent in which they appear. 37 C.F.R. § 42.100(b); Office Patent Trial Practice Guide, 77 Fed. Reg. 48,756, 48,766 (Aug. 14, 2012). The claim language should be read in light of the specification as it would be interpreted by one of ordinary skill in the art. *Inre Am. Acad. of Sci. Tech. Ctr.*, 367 F.3d 1359, 1364 (Fed. Cir. 2004). The Office must apply the broadest reasonable meaning to the claim language, taking into account any definitions presented in the specification. *Id.* (citing *Inre Bass*, 314 F.3d 575, 577 (Fed. Cir. 2002)). There is a "heavy presumption" that a claim term carries its ordinary and customary meaning. *CCS Fitness, Inc. v. Brunswick Corp.*, 288 F.3d 1359, 1366 (Fed. Cir. 2002). The "ordinary and customary meaning" is that which the term would have to a person of ordinary skill in the art in question. *Inre Translogic Tech., Inc.*, 504 F.3d 1249, 1257 (Fed. Cir. 2007).

¹ We discuss the asserted APA infra.

Types of Modulation Methods

Claim 22 recites that at least two types of modulation methods comprise a first modulation method and a second modulation method, wherein the second modulation method is of a different type than the first modulation method.

Petitioner submits that the ordinary meaning of "modulation" is ""[t]he process by which some characteristic of a carrier [wave] is varied in accordance with a modulating wave." Pet. 14 (citing Declaration of David Goodman (Ex. 1423) ¶ 91; Ex. 1420, 3 (technical dictionary)). Petitioner contends that a "first modulation method" should be interpreted as "a process of varying characteristic(s) of a carrier wave that is different from a second modulation method," and a "second modulation method" should be interpreted as "a process of varying characteristic(s) of a carrier wave that is different from a first modulation method." Pet. 13. Petitioner submits that different "types" of modulation methods extend to methods that merely are incompatible with one another. *Id.* at 9–10.

Patent Owner submits that the broadest reasonable construction of the phrase "at least two types of modulation methods" is "at least two families of modulation techniques." Prelim. Resp. 10. Patent Owner argues that the broadest reasonable interpretation of "types" of modulation methods does not extend to modulation methods that are known merely to be incompatible with each other, but is limited to different "families" of modulation techniques, e.g., the FSK (frequency shift keying) "family" of modulation methods and the QAM (quadrature amplitude modulation) "family" of modulation methods. *Id.* at 6–11. Patent Owner's position is thus contrary to Petitioner's position, in that Petitioner contends that different "types" of

modulation methods require no more than that the first and second modulation methods be incompatible with one another. Pet. 9–10.

For purposes of this decision, we need not, and do not, determine the scope of the above-noted terms in controversy. We are persuaded that elements in the prior art are within the scope of the relevant terms under any reasonable construction. See § II.D, infra.

## Proposed Ground of Unpatentability

## A. "Prior Art"

Section 103 of Title 35 U.S.C., which makes nonobviousness of the invention a prerequisite to patentability, requires a determination of the differences between the subject matter sought to be patented and "[t]he prior art." *In re Bergy*, 596 F.2d 952, 965 n.7 (CCPA 1979), *aff'd sub nom*. *Diamond v. Chakrabarty*, 447 U.S. 303 (1980) (citations omitted). However, Title 35 nowhere defines the term "prior art." *Id*.

Its exact meaning is a somewhat complex question of law which has been the subject of legal papers and whole chapters of books... Basically, the concept of prior art is that which is publicly known, or at least known to someone who has taken steps which do make it known to the public, ... or known to the inventor against whose application it is being applied.

# Id. (citations omitted).

"The term 'prior art' as used in section 103 refers at least to the statutory material named in 35 U.S.C. § 102.... However, section 102 is not the only source of section 103 prior art.

Valid prior art may be created by the admissions of the parties."

Riverwood Int'l Corp. v. R.A. Jones & Co., Inc., 324 F.3d 1346, 1354 (Fed. Cir. 2003) (citations omitted). Although a reference can become prior art by

admission, that doctrine is inapplicable when the subject matter at issue is the inventor's own work. *Id.* 

#### B. Admitted Prior Art

Petitioner contends that the '228 patent contains material that may be used as prior art against the patent under 35 U.S.C. § 103(a). Figure 1 of the patent is labeled as "Prior Art." Pet. 5; Ex. 1401, Fig. 1. Further, the '228 patent's specification refers to "prior art" multipoint communication system 22 comprising master modem or transceiver 24, which communicates with a plurality of tributary modems ("tribs") or transceivers 26. Pet. 6; Ex. 1401, col. 3, l. 64 – col. 4, l. 1. Further, the '228 patent describes Figure 2 as illustrating the operation of the multipoint communication system of (prior art) Figure 1. Pet. 6; Ex. 1401, col. 3, ll. 33–34.

Patent Owner argues that Petitioner has not shown that the "alleged admitted prior art" is the work of another — i.e., not the inventor's own work. Prelim. Resp. 17–20. Petitioner has met its initial burden, however, in demonstrating that the subject matter of the '228 patent's Figure 1, and accompanying description, constitutes "prior art" by pointing out that the patent expressly describes the subject matter as such. See In re Nomiya, 509 F.2d 566, 570–71 (CCPA 1975) ("We see no reason why appellants' representations in their application should not be accepted at face value as admissions that Figs. 1 and 2 may be considered 'prior art' for any purpose, including use as evidence of obviousness under [§] 103.").

Patent Owner's argument that Figures 1 and 2 of the '228 patent represent the inventor's identification of a "source of a problem" (Prelim. Resp. 21–23) is, similarly, inapposite. Petitioner does not rely on the face-

value admissions in the patent as a problem to be solved or as identifying a problem in the prior art. See, e.g., Pet. 20.

For the foregoing reasons, we are persuaded that, on this record, the subject matter of Figures 1 and 2 of the '228 patent, and the text of the patent that further describes those Figures, may be applied as prior art in this proceeding.

C. Boer

Boer describes a wireless LAN that includes first stations that operate at 1 or 2 Mbps (Megabits per second) data rate and second stations that operate at 1, 2, 5, or 8 Mbps data rate. Ex. 1404, Abstract.

Figure 1 of Boer is reproduced below.

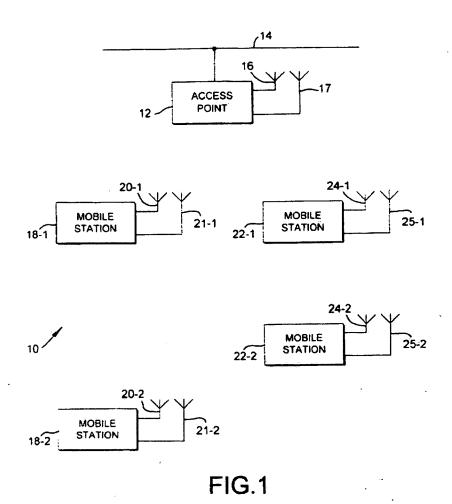


Figure 1 is said to be a block diagram of a wireless LAN embodying Boer's invention. Ex. 1404, col. 1, ll. 53–54. LAN 10 includes access point 12, serving as a base station. The network includes mobile stations 18-1 and 18-2 that are capable of transmitting and receiving messages at a data rate of 1 or 2 Mbps using DSSS (direct sequence spread spectrum) coding. When operating at 1 Mbps, a station uses DBPSK (differential binary phase shift keying) modulation. When operating at 2 Mbps, a station uses DQPSK (differential quadrature phase shift keying) modulation. *Id.* at col. 2, ll. 6–27. Mobile stations 22-1 and 22-2 are capable of operating at the 1 and 2 Mbps data rates using the same modulation and coding as stations 18-1 and

18-2. In addition, stations 22-1 and 22-2 can operate at 5 and 8 Mbps data rates using PPM/DQPSK (pulse position modulation—differential quadrature phase shift keying) in combination with the DSSS coding. *Id.* at col. 2, ll. 34–44.

## D. Claims 22, 23, and 25

Petitioner applies the teachings of APA and Boer to demonstrate obviousness of the subject matter of claim 22, relying on APA for teaching of master/slave communication systems. Pet. 20–30, 33–43 (claim chart). Petitioner submits that a person having ordinary skill in the art would have been motivated to combine Boer with APA because the combination would increase the flexibility and efficiency of prior art master/slave communication systems, thus allowing the APA master/slave network to adapt to the needs of applications. *Id.* at 20 (referring to the Goodman Declaration, Ex. 1423 ¶ 124–125).

Patent Owner responds that Petitioner fails to explain how Boer's statement that "it may be advantageous to provide systems operating at higher data rates, which are not in accordance with the [draft 802.11] standard" would motivate one of ordinary skill to implement the teachings of Boer with APA. Ex. 1404, col. 1, ll. 16–25; Prelim. Resp. 31–32. We agree with Patent Owner. Petitioner, however, submits an alternative reason for the combination that is founded on simplicity and determinacy. Pet. 20; Ex. 1423 ¶ 127–128. In particular, Mr. Goodman testifies that polled multiport master/slave communications systems were well known to those of ordinary skill in the art for simplicity and determinacy, referring to Exhibit 1422. Ex. 1423 ¶ 127. Petitioner submits Exhibit 1422 is a November 1994

publication that compares various strengths and weaknesses for communication protocols for embedded systems. Ex. 1422, 7. The document states that polling is one of the more popular protocols for embedded systems "because of its simplicity and determinacy." *Id.* In that protocol, a centrally assigned master periodically sends a polling message to the slave nodes, giving them explicit permission to transmit on the network. *Id.* The protocol "is ideal for a centralized data-acquisition system where peer-to-peer communication and global prioritization are not required." *Id.* On this record, we are persuaded that Petitioner has identified sufficient motivation from the prior art for the combination proposed.

Turning to the requirements of claim 22, the claim recites two types of modulation methods, with the second modulation method being of a different type than the first modulation method. Petitioner contends that Boer's DBPSK modulation corresponds to the claimed "first" modulation method. *E.g.*, Pet. 25. Petitioner submits that either of Boer's DQPSK modulation and PPM/DQPSK modulation corresponds to the claimed "second" modulation method. *Id*.

Patent Owner argues that neither of DQPSK and PPM/DQPSK can be considered a modulation method of a type different from DBPSK. Prelim. Resp. 36–37. For purposes of this decision, we need not determine the breadth of a different "type" of modulation method as claimed, and need not determine whether one of ordinary skill in the art would regard DQPSK to be a "type" of modulation method different from DBPSK. Boer's description of PPM/DQPSK modulation falls within the meaning of a "different type" of modulation method under any reasonable construction of the terms. *Cf.* Ex. 1423 ¶ 157 ("5 Mbps or 8 Mbps PPM/DQPSK is a

different 'type' of modulation under any possible claim construction."). According to Mr. Goodman, phase is not used in PPM, unlike in DBPSK and DQPSK modulation. *Id.* ¶158. In PPM, the start and stop time of a transmission is varied in response to the information to be transmitted, with the time shift being indicative of data bits. *Id.* 

Patent Owner submits that "varying the start and stop time of a transmission of a carrier wave does not result in varying any characteristic of the carrier wave." Prelim. Resp. 35. Patent Owner does not explain, however, how the "start and stop time" of a transmission of a carrier wave cannot be considered one or more "characteristic[s]" of the carrier wave. We acknowledge there is *some* support in Boer for Patent Owner's position, in Boer's reference to PPM as "PPM type coding." *Id.* at 35–36; Ex. 1404, col. 4, ll. 45–48. The fact remains, however, that the term "modulation" is part of the descriptive name for PPM—pulse position *modulation*. Patent Owner has not explained sufficiently, given the other evidence of record, why pulse position *modulation* cannot be considered a type of modulation method, even if the method might be applied for "coding" in Boer. *Id*.

We have reviewed the information presented in the Petition and Patent Owner's Preliminary Response. We are persuaded there is a reasonable likelihood that Petitioner would prevail in its challenge of claims 22, 23, and 25 for obviousness over APA and Boer and APA.

#### III. CONCLUSION

The Petition demonstrates a reasonable likelihood of prevailing on the obviousness grounds of unpatentability as to claims 22, 23, and 25 based on APA and Boer.

The Board has not made a final determination on the patentability of any challenged claim.

### IV. ORDER

In consideration of the foregoing, it is

ORDERED that an *inter partes* review is instituted as to claims 22, 23, and 25 of the '228 patent on the obviousness ground based on APA and Boer;

FURTHER ORDERED that pursuant to 35 U.S.C. § 314(a), *inter* partes review of the '228 patent is instituted with trial commencing on the entry date of this Order, and pursuant to 35 U.S.C. § 314(c) and 37 C.F.R. § 42.4, notice is given of the institution of the trial; and

FURTHER ORDERED that the trial is limited to the grounds identified immediately above and no other ground is authorized for the '580 patent claims.

For Petitioner:

Jeffrey Miller milleri@dicksteinshapiro.com

Daniel Cardy cardyd@dicksteinshapiro.com

For Patent Owner:

Thomas Engellenner engellennert@pepperlaw.com

Reza Mollaaghababa mollaaghababar@pepperlaw.com

Lana Gladstein gladsteinl@pepperlaw.com <u>Trials@uspto.gov</u> Tel: 571-272-7822 Paper 8 Entered: December 10, 2014

### UNITED STATES PATENT AND TRADEMARK OFFICE

BEFORE THE PATENT TRIAL AND APPEAL BOARD

SAMSUNG ELECTRONICS CO. LTD.,
SAMSUNG ELECTRONICS AMERICA, INC.,
SAMSUNG TELECOMMUNICATIONS AMERICA, LLC, and
SAMSUNG AUSTIN SEMICONDUCTOR, LLC,
Petitioner,

v.

REMBRANDT WIRELESS TECHNOLOGIES, LP, Patent Owner.

IPR2014-00891 Patent 8,457,228 B2

Before JAMESON LEE, HOWARD B. BLANKENSHIP, and JUSTIN BUSCH, Administrative Patent Judges.

BUSCH, Administrative Patent Judge.

DECISION
Denying Institution of *Inter Partes* Review
37 C.F.R. § 42.108

#### I. INTRODUCTION

## A. Background

Samsung Electronics Co., Ltd., Samsung Electronics America, Inc., Samsung Telecommunications America, LLC, and Samsung Austin Semiconductor, LLC (collectively, "Petitioner") filed a Petition requesting an *inter partes* review of claims 26–29, 31, 36–41, 43, and 47–52 (the "challenged claims") of U.S. Patent No. 8,457,228 B2 (Ex. 1201, "the '228 patent") on June 4, 2014. Paper 2 ("Pet."). Rembrandt Wireless Technologies, LP ("Patent Owner") filed a Patent Owner Preliminary Response on September 18, 2014. Paper 6 ("Prelim. Resp."). We have jurisdiction under 35 U.S.C. § 314.

An *inter partes* review may be instituted only if "the information presented in the petition . . . and any[preliminary] response . . . shows that there is a reasonable likelihood that the petitioner would prevail with respect to at least 1 of the claims challenged in the petition." 35 U.S.C. § 314(a); see 37 C.F.R. § 42.108(c). Upon consideration of the Petition and the Patent Owner Preliminary Response, we conclude Petitioner has not established a reasonable likelihood that it would prevail with respect to the challenged claims of the '228 patent and, accordingly, we do not institute an *inter partes* review.

# B. Related Proceedings

Petitioner indicates that the '228 patent was asserted against Petitioner in Rembrandt Wireless Technologies, LP v. Samsung Electronics

Co., No. 2:13-cv-00213 (E.D. Tex. 2013). Pet. 1. The same parties and patent are involved in Samsung Electronics Co. v. Rembrandt Wireless Technologies, LP, Case IPR2014-00889 (filed June 4, 2014); Samsung Electronics Co. v. Rembrandt Wireless Technologies, LP, Case IPR2014-00890 (filed June 4, 2014); Samsung Electronics Co. v. Rembrandt Wireless Technologies, LP, Case IPR2014-00892 (filed June 4, 2014); Samsung Electronics Co. v. Rembrandt Wireless Technologies, LP, Case IPR2014-00893 (filed June 4, 2014); and Samsung Electronics Co. v. Rembrandt Wireless Technologies, LP, Case IPR2014-00895 (filed June 4, 2014).

## C. The '228 Patent (Ex. 1201)

The specification of the '228 patent describes "a data communications system in which a plurality of modulation methods are used to facilitate communication among a plurality of modem types." Ex. 1201, 1:23–25. The '228 patent explains that the invention addresses a problem that conventional modem pairs can communicate successfully only when the modems use compatible modulation methods. *Id.* at 1:29–32, 1:47–49.

Of the challenged claims, claim 26 is the only independent claim. Illustrative claim 26 is reproduced below:

26. A master communication device configured to communicate according to a master/slave relationship in which a slave communication from a slave device to the master communication device occurs in response to a master communication from the master communication device to the slave device, the master communication device comprising:

a transceiver configured to transmit signals over a communications medium to a slave device using at least two

different types of modulation methods and to receive one or more responses over the communication medium that comprise at least respective response data that is modulated according to one of the at least two different types of modulation methods, the at least two different types of modulation methods comprising a first modulation method and a second modulation method, wherein the transmitted signals comprise first transmitted signals and second transmitted signals, the first transmitted signals comprise at least two transmission sequences, the at least two transmission sequences include a first transmission sequence and a second transmission sequence, the transceiver is configured to transmit the first transmission sequence using the first modulation method, and the transceiver is configured to transmit the second transmission sequence using the second modulation method wherein:

the first transmission sequence includes information that is indicative of an impending change in modulation method from the first modulation method to the second modulation method,

the second transmission sequence includes a payload portion that is transmitted after the first transmission sequence,

the first transmitted signals include first address information that is indicative of the slave device being an intended destination of the payload portion,

the second transmitted signals comprise at least a third transmission sequence and a fourth transmission sequence,

the transceiver is configured to transmit the third transmission sequence using the first modulation method, the transceiver is configured to transmit the fourth transmission sequence using the first modulation method, the third transmission sequence includes information indicative that the fourth transmission

sequence will be transmitted using the first modulation method,

the fourth transmission sequence includes a second payload portion that is transmitted after the third transmission sequence, and

the second transmitted signals include second address information that is indicative of a specified slave device being an intended destination of the second payload portion.

# D. Asserted Grounds of Unpatentability Petitioner asserts the following grounds of unpatentability:

Evidence	Basis	Challenged Claims
Draft Standard ¹	§ 102(b)	26–29, 37–41, 43, and 47–52
Draft Standard	§ 103(a)	26-29, 37-41, 43, and 47-52
Draft Standard and Boer ²	§ 103(a)	26–29, 36–41, 43, and 47–52
Draft Standard and APA ³	§ 103(a)	29, 31, 36, and 51
Draft Standard, Boer, and APA	§ 103(a)	29, 31, 36, and 51

¹ IEEE, Draft Standard for Wireless LAN, Medium Access Control (MAC) and Physical Layer (PHY) Specification, P802.11D4.0 (1996) (Ex. 1204) ("Draft Standard").

² U.S. Patent No. 5,706,428 (filed Mar. 14, 1996, issued Jan. 6, 1998) (Ex. 1206) ("Boer").

³ Petitioner alleges that the '228 patent's descriptions of training signals are admitted prior art. Pet. 56–57 (citing Ex. 1201, 4:5–27) ("APA").

#### II. ANALYSIS

## A. Claim Construction

Petitioner and Patent Owner each propose a construction of "first modulation method" and "second modulation method." We, however, do not construe any term because no term needs to be construed for purposes of this Decision.

# B. Asserted Anticipation and Obviousness Grounds Based on Draft Standard

The dispositive issue in this proceeding is whether Draft Standard, on which all of Petitioner's asserted grounds of unpatentability rely, is a printed publication.

# 1. Overview of Draft Standard (Ex. 1204)

Draft Standard is an unapproved draft of a standard proposed by the Institute of Electrical and Electronics Engineers ("IEEE"). Ex. 1204, i.⁴ The purpose of the proposed standard was "[t]o provide wireless connectivity to automatic machinery, equipment[,] or[] stations that require rapid deployment, which may be portable, or hand-held or which may be mounted on moving vehicles within a local area" and "[t]o offer a standard for use by regulatory bodies to standardize access to one or more frequency bands for the purpose of local area communication." *Id.* at 1.

⁴ In this Decision, we refer to the original pagination of Draft Standard rather than the Exhibit page numbers.

## 2. Declaration of Robert O'Hara (Ex. 1225)

Mr. Robert O'Hara was an editor of the IEEE 802.11-1997 standard. Ex. 1225 ¶ 1; Ex. 1204, iii. Mr. O'Hara states that drafts of the 802.11-1997 standard, including Draft Standard, were available to members of the 802.11 Working Group for download from the 802.11 Working Group's server. Ex. 1225 ¶ 9. According to Mr. O'Hara, announcements were sent to the Working Group's e-mail list when drafts became available, and a person could be added to the Working Group's e-mail list by providing an e-mail address to the chair of the Working Group. *Id.* ¶¶ 9–10. Mr. O'Hara states that there "were no restrictions on who could attend the 802.11 Working Group's meetings [or] on who could provide an e-mail address" and that, according to his recollection, anyone who made a request to be added to the e-mail list would be added. *Id.* ¶ 10.

Mr. O'Hara states the copies of the drafts of the 802.11 standard available on the Working Group's servers were password-protected files, and that the members of the e-mail list were provided with passwords to access the documents, either as part of an announcement of a new draft or via "another way." *Id.* ¶11. According to Mr. O'Hara, the passwords were intended to limit distribution to "interested individuals, as opposed to the entire [I]nternet." *Id.* Mr. O'Hara also states that attending an 802.11 Working Group meeting or asking for access prior to a meeting demonstrated sufficient interest such that that person would receive the password necessary to access the drafts on the Working Group's server. *Id.* 

Further, according to Mr. O'Hara, each of the 802.11 standard drafts, including Draft Standard, would have been discussed at the Working Group meetings and made available to all attendees. *Id.* ¶ 12. Mr. O'Hara also states the meetings were not limited to IEEE members but were open to the general public. *Id.* 

3. Analysis of Whether Draft Standard Is a Printed Publication
We look to the underlying facts and circumstances surrounding the
disclosure of a document to members of the public in order to make a legal
determination as to whether a document is a printed publication. Suffolk
Techs., LLC v. AOL Inc., 752 F.3d 1358, 1364 (Fed. Cir. 2014); SRI Int'l,
Inc. v. Internet Sec. Sys., Inc., 511 F.3d 1186, 1192 (Fed. Cir. 2008); In re
Klopfenstein, 380 F.3d 1345, 1350 (Fed. Cir. 2004). Public accessibility is a
key question in determining whether a document is a printed publication and
is determined on a case-by-case basis. Suffolk Techs., 752 F.3d at 1364. To
qualify as a printed publication, a document "must have been sufficiently
accessible to the public interested in the art." In re Lister, 583 F.3d 1307,
1311 (Fed. Cir. 2009).

The O'Hara Declaration is the only extrinsic evidence that Petitioner submits in support of its position that Draft Standard is a printed publication. See Pet. 16–17. Petitioner asserts that Draft Standard "was completed on May 20, 1996, and was available to anyone who wanted to view it on May 23, 1996." Pet. 16 (citing Ex. 1225 ¶¶ 4, 5, 10, 12) (emphasis added). Petitioner argues that this availability resulted in a publication date of May

23, 1996. *Id.* Petitioner also argues Draft Standard "was available to any interested parties" no later than July 8, 1996, because it "was available to all members of the 802.11 Working Group's email list" and discussed and distributed at an 802.11 Working Group meeting held July 8–12, 1996. *Id.* at 17. Thus, Petitioner concludes that this alleged distribution and availability to any interested parties by July 8, 1996, renders Draft Standard a "printed publication" under 35 U.S.C. § 102(b). *Id.* 

Notably absent, however, from the Petition and the O'Hara Declaration are any assertions or evidence in support of the availability of Draft Standard to the public interested in the art. We do not find sufficient argument or evidence to indicate that the July 8–12 meeting of the 802.11 Working Group (or any other 802.11 Working Group meeting) was advertised or otherwise announced to the public. Nor do we find sufficient argument or evidence that any individual who was interested in the art would have known about Draft Standard such that he or she would have known to request a copy or ask to be added to an email list for access to Draft Standard.

"A given reference is 'publicly accessible' upon a satisfactory showing that such document has been disseminated or otherwise made available to the extent that persons interested and ordinarily skilled in the subject matter or art exercising reasonable diligence, can locate it." *SRI Int'l*, 511 F.3d at 1194 (quoting *Bruckelmyer v. Ground Heaters, Inc.*, 445 F.3d 1374, 1378 (Fed. Cir. 2006)). Although Mr. O'Hara declares that

"[t]here were no restrictions on who could attend the 802.11 Working Group's meetings" (Ex.  $1225 \, \P \, 10$ ) and that the meetings "were open to the general public" (id.  $\P \, 12$ ), Petitioner has not presented persuasive argument or evidence regarding how members of the potentially interested public would have been made aware of these meetings. Similarly, although Mr. O'Hara declares that an individual could provide the chair with an email address to be added to the Working Group's e-mail list (id.  $\P \, 10$ ), the Petition has not established how an individual would have known to attend a meeting or contact the chair in order to be added to the e-mail list.

Based on the evidence before us, we find that the purpose of the 802.11 Working Group's storage of drafts of the standard on a server is similar to the placement of a file on an "FTP server solely to facilitate peer review in preparation for later publication," which the U.S. Court of Appeals for the Federal Circuit found weighed against public accessibility of the file. *SRI Int'l*, 511 F.3d at 1197. In *SRI*, even though the "paper was 'posted' on an open FTP server and might have been available to anyone with FTP know-how and knowledge of the" subdirectory in which it resided, the Federal Circuit found the fact that the paper was not publicized suggested an absence of public availability. *Id.* In this case, the submitted evidence does not show that the 802.11 Working Group's server was an open server and, to the extent that it was, the evidence shows that the documents were password protected. Ex. 1225 ¶ 11.

Moreover, notwithstanding Mr. O'Hara's statement that passwords were distributed to the 802.11 Working Group e-mail list (id.), the fact that an interested individual needed to contact IEEE in order to obtain a password or other means of accessing Draft Standard (and needed to know who to contact in the first place) weighs against public accessibility. Cf. Kyocera Wireless Corp. v. Int'l Trade Comm'n, 545 F.3d 1340, 1351 (Fed. Cir. 2008) (finding facts weighed towards public accessibility because "[t]he specifications themselves were visible to any member of the interested public without requesting them from an ETSI member"). Mr. O'Hara states that the drafts of the 802.11 standards, including Draft Standard, were (and still are) protected by passwords in order to limit distribution to "interested individuals, as opposed to the entire [I]nternet." Ex. 1225 ¶ 11. However, as previously discussed, the record does not contain persuasive evidence showing how an individual outside the 802.11 Working Group would have known of the existence of Draft Standard, the 802.11 Working Group meetings, or the 802.11 Working Group itself. Therefore, we are not persuaded that such an individual, exercising reasonable diligence, would be able to change one's status from an anonymous member of "the entire [I]nternet" to an "interested individual." Moreover, the Working Group created Draft Standard. See Ex. 1023 ¶ 2. Provision of a document to coauthors of the document does not constitute dissemination, or availability, of the document to the public.

Therefore, based on the evidence Petitioner provided, we conclude Petitioner has not made a sufficient showing that Draft Standard was a printed publication as of July 1996 or earlier, as alleged, i.e., that Draft Standard was available as of July 1996 or earlier to an ordinarily skilled individual, exercising reasonable diligence, who might have been interested in the subject matter of Draft Standard.

4. Analysis of Asserted Anticipation and Obviousness Grounds Based on Draft Standard

We do not determine whether Draft Standard anticipates or renders obvious any of the challenged claims in this case because, as discussed above, Petitioner has not made a sufficient showing that Draft Standard may be relied upon as prior art to demonstrate a reasonable likelihood that Petitioner would prevail in demonstrating the unpatentability of the challenged claims.

#### III. CONCLUSION

For the foregoing reasons, we determine that Petitioner has not shown a reasonable likelihood that it would prevail in demonstrating that:

(1) claims 26–29, 37–41, 43, and 47–52 of the '228 patent are unpatentable as anticipated or obvious in view of Draft Standard; (2) claims 26–29, 36–41, 43, and 47–52 of the '228 patent are unpatentable as obvious in view of Draft Standard and Boer; (3) claims 29, 31, 36, and 51 of the '228 patent are unpatentable as obvious in view of Draft Standard and APA; or (4) claims

29, 31, 36, and 51 of the '228 patent are unpatentable as obvious in view of Draft Standard, Boer, and APA.

#### IV. ORDER

For the reasons given, it is ORDERED that the Petition is denied as to all challenged claims and no trial is instituted.

#### PETITIONER:

Jeffrey A. Miller
Daniel G. Cardy
Dickstein Shapiro LLP
millerj@dicksteinshapiro.com
cardyd@dicksteinshapiro.com

#### PATENT OWNER:

Thomas Engellenner
Reza Mollaaghababa
Lana Gladstein
Pepper Hamilton LLP
engellennert@pepperlaw.com
mollaaghababar@pepperlaw.com
gladsteinl@pepperlaw.com

Trials@uspto.gov Tel: 571-272-7822 Paper 8 Entered: December 10, 2014

#### UNITED STATES PATENT AND TRADEMARK OFFICE

BEFORE THE PATENT TRIAL AND APPEAL BOARD

SAMSUNG ELECTRONICS CO. LTD., SAMSUNG ELECTRONICS AMERICA, INC., SAMSUNG TELECOMMUNICATIONS AMERICA, LLC, and SAMSUNG AUSTIN SEMICONDUCTOR, LLC, Petitioner,

v.

REMBRANDT WIRELESS TECHNOLOGIES, LP, Patent Owner.

IPR2014-00895 Patent 8,457,228 B2

Before JAMESON LEE, HOWARD B. BLANKENSHIP, and JUSTIN BUSCH, Administrative Patent Judges.

BUSCH, Administrative Patent Judge.

DECISION
Institution of *Inter Partes* Review
37 C.F.R. § 42.108

#### I. INTRODUCTION

## A. Background

Samsung Electronics Co., Ltd., Samsung Electronics America, Inc., Samsung Telecommunications America, LLC, and Samsung Austin Semiconductor, LLC (collectively, "Petitioner") filed a Petition requesting an *inter partes* review of claims 26–29, 31, 36–41, 43, and 47–52 (the "challenged claims") of U.S. Patent No. 8,457,228 B2 (Ex. 1501, "the '228 patent") on June 4, 2014. Paper 2 ("Pet."). Rembrandt Wireless Technologies, LP ("Patent Owner") filed a Patent Owner Preliminary Response on September 18, 2014. Paper 6 ("Prelim. Resp."). We have jurisdiction under 35 U.S.C. §§ 6(b) and 314.

An *inter partes* review may be instituted only if "the information presented in the petition . . . and any[preliminary] response . . . shows that there is a reasonable likelihood that the petitioner would prevail with respect to at least 1 of the claims challenged in the petition." 35 U.S.C. § 314(a); see 37 C.F.R. § 42.108(c). Upon consideration of the Petition and the Patent Owner Preliminary Response, we conclude Petitioner has established a reasonable likelihood that it would prevail with respect to the challenged claims of the '228 patent and, accordingly, we institute an *inter partes* review.

# B. Related Proceedings

Petitioner indicates that the '228 patent was asserted against
Petitioner in Rembrandt Wireless Technologies, LP v. Samsung Electronics

Co., No. 2:13-cv-00213 (E.D. Tex. 2013). Pet. 1. The same parties and patent are involved in Samsung Electronics Co. v. Rembrandt Wireless Technologies, LP, Case IPR2014-00889 (filed June 4, 2014); Samsung Electronics Co. v. Rembrandt Wireless Technologies, LP, Case IPR2014-00890 (filed June 4, 2014); Samsung Electronics Co. v. Rembrandt Wireless Technologies, LP, Case IPR2014-00891 (filed June 4, 2014); Samsung Electronics Co. v. Rembrandt Wireless Technologies, LP, Case IPR2014-00892 (filed June 4, 2014); and Samsung Electronics Co. v. Rembrandt Wireless Technologies, LP, Case IPR2014-00893 (filed June 4, 2014).

# C. The '228 Patent (Ex. 1501)

The Specification of the '228 patent describes "a data communications system in which a plurality of modulation methods are used to facilitate communication among a plurality of modem types." Ex. 1501, 1:23–25. The '228 patent explains that the invention addresses a problem that conventional modem pairs can communicate successfully only when the modems use compatible modulation methods. *Id.* at 1:29–32, 1:47–49. The '228 Patent describes a multipoint architecture, in which a master "modem communicates with two or more tributary or 'trib' modems using a single modulation method," and that trib modems that are not compatible with the master's modulation method will not be able to receive communications from the master. *Id.* at 1:58–63.

Of the challenged claims, claim 26 is the only independent claim. Illustrative claim 26 is reproduced below:

26. A master communication device configured to communicate according to a master/slave relationship in which a slave communication from a slave device to the master communication device occurs in response to a master communication from the master communication device to the slave device, the master communication device comprising:

a transceiver configured to transmit signals over a communications medium to a slave device using at least two different types of modulation methods and to receive one or more responses over the communication medium that comprise at least respective response data that is modulated according to one of the at least two different types of modulation methods, the at least two different types of modulation methods comprising a first modulation method and a second modulation method, wherein the transmitted signals comprise first transmitted signals and second transmitted signals, the first transmitted signals comprise at least two transmission sequences, the at least two transmission sequences include a first transmission sequence and a second transmission sequence, the transceiver is configured to transmit the first transmission sequence using the first modulation method, and the transceiver is configured to transmit the second transmission sequence using the second modulation method wherein:

the first transmission sequence includes information that is indicative of an impending change in modulation method from the first modulation method to the second modulation method,

the second transmission sequence includes a payload portion that is transmitted after the first transmission sequence,

the first transmitted signals include first address

information that is indicative of the slave device being an intended destination of the payload portion,

the second transmitted signals comprise at least a third transmission sequence and a fourth transmission sequence,

the transceiver is configured to transmit the third transmission sequence using the first modulation method,

the transceiver is configured to transmit the fourth transmission sequence using the first modulation method,

the third transmission sequence includes information indicative that the fourth transmission sequence will be transmitted using the first modulation method,

the fourth transmission sequence includes a second payload portion that is transmitted after the third transmission sequence, and

the second transmitted signals include second address information that is indicative of a specified slave device being an intended destination of the second payload portion.

# D. Asserted Grounds of Unpatentability

Petitioner asserts the following grounds of unpatentability:

Evidence	Basis	Challenged Claims
APA ¹ and Boer ²	§ 103(a)	26-29, 36-41, 43, and 47-52

¹ Petitioner alleges that Figures 1 and 2 of the '228 patent and the accompanying description of those Figures, as well as the '228 patent's descriptions of training signals are admitted prior art. Pet. 5–7 ("APA"). ² U.S. Patent No. 5,706,428 (filed Mar. 14, 1996, issued Jan. 6, 1998) (Ex. 1504) ("Boer").

## II. ANALYSIS

#### A. Claim Construction

In an *inter partes* review, the Board construes claim terms in an unexpired patent using their broadest reasonable construction in light of the specification of the patent in which they appear. 37 C.F.R. § 42.100(b); Office Patent Trial Practice Guide, 77 Fed. Reg. 48,756, 48,766 (Aug. 14, 2012). The claim language should be read in light of the specification as it would be interpreted by one of ordinary skill in the art. *Inre Am. Acad. of Sci. Tech. Ctr.*, 367 F.3d 1359, 1364 (Fed. Cir. 2004). The Office must apply the broadest reasonable meaning to the claim language, taking into account any definitions presented in the specification. *Id.* (citing *Inre Bass*, 314 F.3d 575, 577 (Fed. Cir. 2002)). There is a "heavy presumption" that a claim term carries its ordinary and customary meaning. *CCS Fitness, Inc. v. Brunswick Corp.*, 288 F.3d 1359, 1366 (Fed. Cir. 2002). The "ordinary and customary meaning" is that which the term would have to a person of ordinary skill in the art in question. *Inre Translogic Tech., Inc.*, 504 F.3d 1249, 1257 (Fed. Cir. 2007).

Claim 26 recites a transceiver configured to transmit signals "using at least two different types of modulation methods" ("the at least two different types of modulation methods comprising a first modulation method and a second modulation method"). Petitioner submits that the ordinary meaning of "modulation" is "'[t]he process by which some characteristic of a carrier [wave] is varied in accordance with a modulating wave." Pet. 14 (citing

Ex. 1526³ ¶¶82–88, Ex. 1520, 3 (technical dictionary)). Petitioner contends that a "first modulation method" should be interpreted as "a process of varying characteristic(s) of a carrier wave that is different from a second modulation method," and a "second modulation method" should be interpreted as "a process of varying characteristic(s) of a carrier wave that is different from a first modulation method." Pet. 14. Petitioner submits that different "types" of modulation methods extend to methods that merely are incompatible with one another. *Id.* at 9–10.

Patent Owner submits that "different 'types' of modulation methods" should be construed as "different families of modulation techniques." Prelim. Resp. 9. Patent Owner argues that the broadest reasonable interpretation of "types" of modulation methods does not extend to modulation methods that are known merely to be incompatible with each other, but is limited to different "families" of modulation techniques, e.g., the FSK (frequency shift keying) "family" of modulation methods and the QAM (quadrature amplitude modulation) "family" of modulation methods. *Id.* at 6–11. Patent Owner's position is thus contrary to Petitioner's position, in that Petitioner contends that different "types" of modulation methods require no more than that the first and second modulation methods be incompatible with one another. Pet. 9–10.

³ Petitioners erroneously refer to the Declaration of Dr. David Goodman as Exhibit 1523 throughout the Petition, when Dr. Goodman's declaration was actually submitted as Exhibit 1526.

For purposes of this decision, we need not, and do not, determine the scope of the above-noted terms in controversy. On this record, we are persuaded that elements in the prior art are within the scope of the relevant terms under any reasonable construction. *See* § II.B.3, *infra*.

#### B. Asserted Obviousness Grounds Based on APA and Boer

# 1. Overview of APA

Petitioner argues that Figures 1 and 2, as well as the accompanying descriptions, are admitted prior art because the '228 patent labeled Figure 1 as prior art and provided a description of Figure 2 as "a ladder diagram illustrating the operation of the multipoint communication system of" Figure 1. Pet. 5–7 (citing Ex. 1501, 3:30–34, 3:64–4:1). The system described in Figure 2 "'uses polled multipoint communication protocol." Pet. 35 (quoting Ex. 1501, 4:28–30 (emphasis omitted)). Petitioner also argues that, during prosecution of one of the parent applications of the '228 patent, the applicant was required to designate Figure 2 as prior art. *Id.* at 6–7 (citing Ex. 1507).

As discussed above, the '228 Patent discloses a multipoint network architecture using a master and at least two tribs. Ex. 1501, 1:58–63. Petitioner asserts the specification of the '228 Patent uses tribs and slaves interchangeably. Pet. 5 (citing Ex. 1501, 4:28–31; Ex. 1526¶ 57). Petitioner further argues the '228 Patent "admits that the use of 'training signals' is in the prior art, noting that even in systems that only used a single modulation method, training signals were used for many purposes." *Id.* at 6

(quoting Ex. 1501, 4:5–19). Therefore, Petitioner asserts that a multipoint communication system using a master and multiple slaves is admitted prior art. *Id.* at 5–7, 16. Petitioner further argues that the use of training signals, data fields, and trailing signals in such a multipoint communication system also is admitted prior art. *Id.* at 5–7, 16–17.

Patent Owner argues Petitioner's allegations of admitted prior art cannot serve as a basis for instituting trial because admitted prior art is not applicable to an inventor's own work and the inventor's identification of a problem that needs to be solved cannot be separated from the invention as a whole (and, thus, cannot be admitted prior art). Prelim. Resp. 17–23. In sum, Patent Owner appears to argue that the identification of a problem leading to the '228 patent cannot be prior art.

Although the inventor of the '228 patent identified a problem for which a system with stations communicating using multiple modulation methods provided a solution, Petitioner does not rely on identification of the problem as admitted prior art. Rather, based on the record, Petitioner merely relies on the '228 patent's disclosure of a multipoint communication system using a master and multiple slaves being well-known at the time of the invention. On the record currently before us, we are not persuaded that anything in the specification of the '228 patent indicates that invention of a multipoint communications system using a master and multiple slaves is the work of the inventor of the '228 patent.

## 2. Overview of Boer (Ex. 1504)

Boer discloses "a method of operating a wireless local area network station adapted to transmit and receive messages at a plurality of data rates." Ex. 1504, 1:34–36. Boer's local area network stations "may be data" processing devices (such as PCs) having a wireless communication capability." *Id.* at 1:13–15. Boer's mobile stations may modulate the carrier signals using differential binary phase shift keying ("DBPSK") modulation when communicating at 1 Megabit per second ("Mbps") and differential quadrature phase shift keying ("DQPSK") modulation when communicating at 2 Mbps. *Id.* at 2:16–27. Boer further discloses that other mobile stations in the system also may be capable of operating at 5 or 8 Mbps by modulating the carrier signals using pulse position modulation—DQPSK ("PPM/DQPSK"). Id. at 2:34–43. Boer discloses that a typical message includes various fields, including "signal," "service," "length," and "CRC" fields (collectively referred to as a header) and a "data" field. *Id.* at 3:42–54. Boer further explains that the "header [is] always transmitted at the 1 Mbps rate using DBPSK modulation [and t]he subsequent DATA field . . . may be transmitted at a selected one of the four possible rates 1, 2, 5 or 8 Mbps, using the modulation and coding discussed hereinabove." *Id.* at 3:57–62.

# 3. Analysis Obviousness Ground Based on APA and Boer

Petitioner asserts that an ordinarily skilled artisan would have combined Boer's teachings with APA (the multipoint (master/slave) communication system) because they would have understood that the access points disclosed by Boer "often operate as a master" and integrating multi-

modulation methods would have increased the flexibility and efficiency of a multipoint communication system. Pet. 19–20 (citing Ex. 1526 ¶¶ 121–122).

Patent Owner responds that Petitioner fails to explain how Boer's statement that "it may be advantageous to provide systems operating at higher data rates, which are not in accordance with the [draft IEEE 802.11] standard" would motivate one of ordinary skill to implement the teachings of Boer with APA. Prelim. Resp. 31–32. We agree with Patent Owner. Petitioner, however, submits an alternative reason for the combination that is founded on simplicity and determinacy. Pet. 21; Ex. 1526 ¶¶ 124, 127. In particular, Mr. Goodman testifies that polled multiport master/slave communications systems were well known to those of ordinary skill in the art for simplicity and determinacy, referring to Exhibit A of Exhibit 1522. Ex. 1526 ¶ 124. Petitioner submits Exhibit A of Exhibit 1522 is a November 1994 publication and Exhibit A of Exhibit 1522 analyzes tradeoffs in choosing from different embedded networking protocols. Ex. 1522, 1, 4. The document states that polling is one of the more popular protocols for embedded systems "because of its simplicity and determinacy." Id. at 7. In that "protocol, a centrally assigned master periodically sends a polling message to the slave nodes, giving them explicit permission to transmit on the network." Id. The protocol "is ideal for a centralized data-acquisition system where peer-to-peer communication and global prioritization are not

required." *Id.* On this record, we are persuaded that Petitioner has identified sufficient motivation from the prior art for the combination proposed.

Turning to the requirements of independent claim 26, the claim recites "at least two different types of modulation methods comprising a first modulation method and a second modulation method." Petitioner contends that Boer's DBPSK modulation corresponds to the claimed "first modulation method" either of Boer's DQPSK modulation and PPM/DQPSK modulation corresponds to the claimed "second modulation method." Pet. 23.

Patent Owner argues that neither of DQPSK and PPM/DQPSK can be considered a modulation method of a type different from DBPSK. Prelim. Resp. 37–38. For purposes of this decision, we need not determine the breadth of a different "type" of modulation method as claimed, and need not determine whether one of ordinary skill in the art would regard DQPSK to be a "type" of modulation method different from DBPSK. Boer's description of PPM/DQPSK modulation falls within the meaning of a "different type" of modulation method under any reasonable construction of the terms. *Cf.* Ex. 1526 ¶ 149 ("Regardless of which construction the panel adopts for type of modulation method both 5 Mbps and 8 Mbps PPM/DQPSK meet the 'second modulation method' claim limitation."). According to Mr. Goodman, phase is not used in PPM, unlike in DBPSK and DQPSK modulation. *Id.* ¶ 151. In PPM, the start and stop time of a transmission is varied in response to the information to be transmitted, with the time shift being indicative of data bits. *Id.* 

Patent Owner submits that "varying the start and stop time of a transmission of a carrier wave does not result in varying any characteristic of the carrier wave." Prelim. Resp. 36. Patent Owner does not explain, however, how the "start and stop time" of a transmission of a carrier wave cannot be considered one or more "characteristic[s]" of the carrier wave. We acknowledge there is *some* support in Boer for Patent Owner's position, in Boer's reference to PPM as "PPM type coding." *Id*.; Ex. 1504, 4:45–48. The fact remains, however, that the term "modulation" is part of the descriptive name for PPM — pulse position *modulation*. Patent Owner has not explained sufficiently, given the other evidence of record, why pulse position *modulation* cannot be considered a type of modulation method, even if the method might be applied for "coding" in Boer.

Dependent claim 51 depends from claim 26 and further recites "wherein said master communication device is configured to transmit a trailing signal to complete the master communication transmission," which Petitioner asserts is taught by Boer's disclosure of a cyclic redundancy check (CRC) that is transmitted at the end of each DATA field. Pet. 55. Petitioner argues that "[a] person having ordinary skill in the art would know that a CRC field would be at the end of a transmission, since it is used to check for errors in the transmission." *Id.* Petitioner asserts that "CRCs are commonly considered to be 'trailer portions' in the prior art." *Id.* (citing Ex. 1524⁴, 20:37–54, Fig. 11; Ex. 1525, 3:55–61, 4:1–4, Fig. 2). Petitioner also argues

⁴ Petitioner also separately cites to Ex. 1525, 20:49–51 when intending to cite to Ex. 1524, 20:49–51).

APA teaches trailing signals that were known to ensure to reliably end transmission sessions, avoiding delays and disruption. *Id.* at 56; Ex. 1501, 3:64–4:25. Therefore, Petitioner asserts that it would have been obvious to combine APA and Boer, "to the extent [a] trailing signals are not present already by virtue of the CRC field," resulting in the matter recited in claim 51. Pet. 56.

Patent Owner argues that CRC bits "do not necessarily signify the end of message transmission," as indicated by the fact that CRC bits are included at the end of the HEADER filed in the messages described in Boer, which is not the end of a message transmission because the DATA field is transmitted after those CRC bits. Prelim. Resp. 39. Patent Owner also contests Petitioner's assertions that CRCs were known in the prior art to be trailer portions. *Id.* In particular, Patent Owner points out that the references identified by Petitioner merely indicate that CRCs may be a part of trailer portions, and CRCs neither are co-extensive with trailer portions nor indicate the completion of a message. *Id.* at 39–40. Finally, Patent Owner asserts that Boer's use of a LENGTH field, indicating he number of bits present in the DATA field, obviates the need for a trailer signal because Boer can determine when transmission of the message is complete using data it already has. *Id.* at 41.

We agree with Patent Owner that Petitioner has not shown sufficiently that Boer's CRC bits teach transmitting a trailing signal, as recited in claim 51, or that it would have been obvious to incorporate the trailing signals of

APA into Boer because Boer uses the LENGTH field to determine the end of a transmission. However, Petitioner's proposed combination involves modifying APA with certain elements taken from Boer. For example, Petitioner suggests incorporating Boer's multiple modulation methods into APA (Pet. 23–25) and, as part of the modification, suggests that messages may need to "include at least the SIGNAL, SERVICE, and DATA fields of Boer, thereby allowing the response to include data modulated using any of the data rates of Boer." Pet. 26. Therefore, Petitioner's proposed combination already includes the trailing signals described in APA.

We have reviewed the information presented in the Petition and Patent Owner's Preliminary Response. On the evidence submitted, we are persuaded both that a multipoint communications system is admitted prior art in the '228 patent and that a person of ordinary skill in the art would have combined Boer and such a multipoint communications system. Moreover, Petitioner has made a sufficient threshold showing that each of the limitations recited in independent claim 26 and dependent claims 27–29, 36–41, 43, and 47–52 are taught by a combination of APA and Boer. Therefore, on this record, Petitioner has demonstrated a reasonable likelihood that claims 26–29, 36–41, 43, and 47–52 would have been obvious in view of the combination of APA and Boer.

#### III. CONCLUSION

For the foregoing reasons, we determine that Petitioner has shown a reasonable likelihood that it would prevail in demonstrating that claims 26—

29, 31, 36–41, 43, and 47–52 of the '228 patent are unpatentable as obvious in view of APA and Boer.

The Board has not made a final determination on the patentability of any challenged claim.

#### IV. ORDER

In consideration of the foregoing, it is

ORDERED that an *inter partes* review is instituted as to claims 26–29, 31, 36–41, 43, and 47–52 of the '228 patent on the obviousness ground based on APA and Boer;

FURTHER ORDERED that pursuant to 35 U.S.C. § 314(a), inter partes review of the '228 patent is instituted with trial commencing on the entry date of this Order, and pursuant to 35 U.S.C. § 314(c) and 37 C.F.R. § 42.4, notice is given of the institution of the trial; and

FURTHER ORDERED that the trial is limited to the grounds identified immediately above and no other ground is authorized for the '580 patent claims.

# PETITIONER:

Jeffrey Miller millerj@dicksteinshapiro.com

Daniel Cardy cardyd@dicksteinshapiro.com

#### PATENT OWNER:

Thomas Engellenner <a href="mailto:engellennert@pepperlaw.com">engellennert@pepperlaw.com</a>

Reza Mollaaghababa mollaaghababar@pepperlaw.com

Lana Gladstein gladstein@pepperlaw.com

Paper 20

Date Entered: June 19, 2015

#### UNITED STATES PATENT AND TRADEMARK OFFICE

BEFORE THE PATENT TRIAL AND APPEAL BOARD

SAMSUNG ELECTRONICS CO. LTD., SAMSUNG ELECTRONICS AMERICA, INC., SAMSUNG TELECOMMUNICATIONS AMERICA, LLC, and SAMSUNG AUSTIN SEMICONDUCTOR, LLC,

Petitioner,

٧.

REMBRANDT WIRELESS TECHNOLOGIES, LP, Patent Owner.

Case IPR2015-00555 Patent 8,457,228 B2

Before JAMESON LEE, HOWARD B. BLANKENSHIP, and JUSTIN BUSCH, *Administrative Patent Judges*.

BLANKENSHIP, Administrative Patent Judge.

DECISION

Denial of Institution of Inter Partes Review

37 C.F.R. § 42.108

Denial of Motion for Joinder

37 C.F.R. § 42.122

#### I. BACKGROUND

Samsung Electronics Co. Ltd., Samsung Electronics America, Inc., Samsung Telecommunications America, LLC, and Samsung Austin Semiconductor, LLC (collectively, "Petitioner") filed a petition requesting *inter partes* review of claim 21 of U.S. Patent No. 8,457,228 B2 ("the '228 patent") (Ex. 1301) under 35 U.S.C. §§ 311–319. *See* Paper 1 (Petition, or "Pet."). With the Petition, Petitioner filed a motion for joinder (Paper 3, "Mot. Join."), seeking to join with *Samsung Electronics Co.* v. *Rembrandt Wireless Technologies, LP*, Case IPR2014-00892 ("IPR '892"). Patent Owner Rembrandt Wireless Technologies, LP filed an opposition to the motion for joinder (Paper 9, "Opp.") and a preliminary response (*see* Paper 19, "Prelim. Resp."). Petitioner filed a reply to Patent Owner's opposition to the motion for joinder. Paper 10 ("Reply"). We have jurisdiction under 35 U.S.C. § 314.

For the reasons that follow, we deny the motion for joinder and do not institute an *inter partes* review as to the challenged claim of the '228 patent.

# A. Related Proceedings

According to Petitioner, the '228 patent is involved in the lawsuit Rembrandt Wireless Technologies, LP v. Samsung Electronics Co, No. 2:13-cv-00213 (E.D. Tex. 2013). Pet. 1. The '228 patent also has been challenged in the following cases: Samsung Electronics Co. v. Rembrandt Wireless Technologies, LP, IPR2014-00889; Samsung Electronics Co. v. Rembrandt Wireless Technologies, LP, IPR2014-00890; Samsung Electronics Co. v. Rembrandt Wireless Technologies, LP, IPR2014-00891; Samsung Electronics Co. v. Rembrandt Wireless Technologies, LP,

IPR2014-00892; Samsung Electronics Co. v. Rembrandt Wireless Technologies, LP, IPR2014-00893; and Samsung Electronics Co. v. Rembrandt Wireless Technologies, LP, IPR2014-00895.

#### B. The '228 Patent

The '228 Patent issued from an application filed August 4, 2011, which claimed priority under 35 U.S.C. § 120 through a chain of intervening applications to an application filed December 4, 1998, and which further claimed priority under 35 U.S.C. § 119 to a provisional application filed December 5, 1997.

The technical field of the patent relates to data communications and modulators/demodulators (modems), and in particular to a data communications system in which a plurality of modems use different types of modulation in a network. Ex. 1301, col. 1, ll. 21–25; col. 1, l. 58 – col. 2, l. 23.

# C. Challenged Claim

Claim 21, the sole claim that is challenged, is reproduced below along with base claim 1.

1. A master communication device configured to communicate with one or more slave transceivers according to a master/slave relationship in which a slave communication from a slave device to the master communication device occurs in response to a master communication from the master communication device to the slave device, the master communication device comprising:

a master transceiver configured to transmit a first message over a communication medium from the master transceiver to the one or more slave transceivers, wherein the first message comprises:

first information modulated according to a first modulation method,

second information, including a payload portion, modulated according to the first modulation method, wherein the second information comprises data intended for one of the one or more slave transceivers and

first message address information that is indicative of the one of the one or more slave transceivers being an intended destination of the second information; and

said master transceiver configured to transmit a second message over the communication medium from the master transceiver to the one or more slave transceivers wherein the second message comprises:

third information modulated according to the first modulation method, wherein the third information comprises information that is indicative of an impending change in modulation to a second modulation method, and

fourth information, including a payload portion, transmitted after transmission of the third information, the fourth information being modulated according to the second modulation method, the second modulation method being of a different type than the first modulation method, wherein the fourth information comprises data intended for a single slave transceiver of the one or more slave transceivers, and

second message address information that is indicative of the single slave transceiver being an intended destination of the fourth information; and

wherein the second modulation method results in a higher data rate than the first modulation method.

21. The master communication device as in claim 1, wherein the first information that is included in the first message comprises the first message address data.

#### D. Prior Art

Boer US 5,706,428 Jan. 6, 1998 (Ex. 1304)

Siwiak US 5,537,398 July 16, 1996 (Ex. 1324)

## E. Asserted Ground of Unpatentability

Petitioner asserts the following ground of unpatentability as to claim 21 (Pet. 3): obviousness under 35 U.S.C. § 103(a) over Admitted Prior Art ("APA")¹, Boer, and Siwiak.

#### II. ANALYSIS

# A. Background

In IPR '892, Petitioner asserted that claims 1–3, 5, and 10–21 of the '228 patent were unpatentable over APA and Boer. IPR '892, Paper 2 at 20–70. We did not institute an *inter partes* review of claim 21 based on that ground in IPR '892. We explained as follows:

Claim 21, which depends directly from claim 1, recites that the first information that is included in the first message "comprises the first message address data." Petitioner maps the claimed "first information" as corresponding to header 218 of message 200 depicted in Figure 4 of Boer. Petitioner admits that Boer does not teach placing its address information in header 218 (Ex. 1304, Fig. 4). Boer teaches that DATA field

¹ Petitioner asserts that Patent Owner made admissions in the '228 patent disclosure and in the prosecution history of a parent application regarding prior art. Pet. 12–14.

214 (Fig. 4), which is deemed to correspond to the "second information," contains a destination address.

Petitioner submits that the '228 patent "admits" that placing address information in the training sequence of a message is prior art. Petitioner does not indicate how such an admission might be relevant to claim 21. The '228 patent teaches that in a multipoint system the address of the trib with which the master is establishing communication is also transmitted during the training interval. The "training signals" that are exchanged during the training interval, however, are "sequences of signals of particular subsets of all signals that can be communicated via the agreed upon common modulation method." Petitioner does not identify any teaching of placing address data in the message header.

Petitioner concludes that "[a] person having ordinary skill in the art would have been motivated to combine the APA with Boer due to the similarities between the packet structures and because where the address fields are placed is a matter of design choice." Petitioner has not identified a teaching in the applied prior art of placing address data in the header of a message. Nor has Petitioner provided evidence sufficient to demonstrate that the ordinary artisan would have considered placing the address data as claimed to be a mere matter of "design choice." Petitioner's conclusory allegation of "design choice" does not provide the required "articulated reasoning with some rational underpinning to support the legal conclusion of obviousness." KSR Int'l Co. v. Teleflex, Inc., 550 U.S. 398, 418 (2007).

IPR '892, slip op. at 13–15 (PTAB Dec. 10, 2014) (Paper 8) (citations to record omitted).

We do not reach the merits of Petitioner's additional reasoning in the instant Petition as to why Petitioner asserts that the subject matter of claim 21 would have been obvious over the combination of APA, Boer, and Siwiak. Instead, for the reasons discussed below, we exercise our discretion

under 35 U.S.C. § 325(d) to deny institution of *inter partes* review in this proceeding.

# B. Principles of Law

A petitioner is not entitled to multiple challenges against a patent:

In determining whether to institute or order a proceeding under ... chapter 31, the Director may take into account whether, and reject the petition or request because, the same or substantially the same prior art or arguments previously were presented to the Office.

35 U.S.C. § 325(d) (titled: "MULTIPLE PROCEEDINGS"). Further, in construing our authority to institute *inter partes* review under 37 C.F.R. § 42.108, we are mindful of the guidance provided in § 42.1(b): "[37 C.F.R. § 42] shall be construed to secure the just, speedy, and inexpensive resolution of every proceeding."

#### C. Discussion

The difference between what Petitioner presents in this proceeding and what Petitioner presented in IPR '892 with respect to claim 21 of the '228 patent is that Petitioner now offers Siwiak as support for the asserted obviousness of placing address data in a message header as taught by Boer. Pet. 24–57; Mot. Join. 5–6. Petitioner, however, presents no argument or evidence that Siwiak was not known or available to it at the time of filing IPR '892. In fact, Petitioner applied Siwiak in proposed grounds of rejection against claim 21 of the '228 patent in another petition filed the same day as that in the IPR '892 proceeding. *See* IPR2014-00889, Paper 2 at 58–60. On this record, we exercise our discretion and "reject the petition" because "the