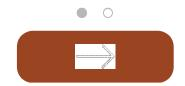


# History of Microsoft Excel 1978 - 2013 [Infographic]

# Easy Excel Graphs

Create Stunning Charts & Graphs. Explore Your Excel Data. Try Free!



How long have you been using Microsoft Exc

Have you ever thought how Excel or the other electronic spreadsheet softwares came to existence?

In today's post, we will go back in time to trathe origin of Excel. So, here we go:

While the origin of electronic spreadsheets of be traced back to 1978, but it wasn't until 198 when Microsoft jumped into the arena of

Electronic spreadsheets with a product known as MultiPlan.

Muliplan was Microsoft's first electronic spreadsheet program. It was introduced in 1982 as competitor for VisiCalc (the first ever electronic spreadsheet program). The key difference between Multiplan and its competitors was Microsoft's decision to use R1C1 addressing instead of the A1 addressing which was introduced by VisiCalc.

Muliplan was very popular on CP/M systems, but on MS-DOS systems it lost fame to Lotus 1-2-3. This thing motivated Microsoft to develop another spreadsheet product Excel. The fi version of Excel was released in 1985 for Mac. Later in November 1987, the first Windows version was released.



### It all started with VisiCalc:

<u>In 1978. Harvard Business School student Dan Bricklin developed a program called VisiCalc</u>

was a relatively small program with few basic capabilities. It could only calculate data withi matrix of 5 columns by 20 rows.

To make VisiCalc more powerful Bricklin hired Bob Frankston, who is also known as the co creator of VisiCalc. Frankston made the program fast and with better arithmetic. VisiCalc v an instant success and the duo were able to sell around 1 million copies of the program.

Note: You can still download an original copy of Visicalc from Dan Bricklin's website: http://www.bricklin.com/history/vcexecutable.htm [size: 27 K]


### What followed VisiCalc?

After the phenomenal success of VisiCalc, a team headed by Mitch Kapor in 1983, develope new spreadsheet program called Lotus 1-2-3. Mitch and his team power packed Lotus 1-2-with charting, graphing and rudimentary database capabilities along with the basic arithmetic. This made Lotus 1-2-3 a new favourite in the industry.

Although, before this in 1982 Microsoft had already launched Muliplan but it was outshined Lotus 1-2-3. And this thing provoked Microsoft to come up with Microsoft Excel and rest is history.

# The Infographic on History of Microsoft Excel:

This infographic takes a closer look at the history of Excel, circa 1978-2013.





In 1978, Harvard Business School student Dan Bricklin (the father of Modern Day

Spreadsheets) had to do some analysis task for his case study. To do this he had two alternatives: 1) do it by hand or 2) use a clumsy mainframe program. Bricklin thought there must be a better way.

He envisioned "an electronic blackboard and electronic chalk in a classroom". By the fall of 1978, Bricklin had programmed the first working



VisiCalc - The First Ever Electronic SpreadSheet

prototype of his concept which he named VisiCalc. The first version of VisiCalc could manipulate a matrix of five columns and 20 rows. Though it wasn't even close to the modern day spreadsheets but still VisiCalc was an instant success.



# A Brief History of Microsoft Excel



It was the first ever electronic spreadsheet program, originally released for the Apple II. Capabilities include: Basic arithmetic operations, Instant automatic recalculation and Scrolling.



Multiplan was an early spreadsheet program developed by Microsoft. A fundamental difference between



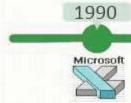
SuperCalc was a spreadsheet application published by Sorcim, it was originally bundled along with WordStar. SuperCalc was notable for being one of the first spreadsheet programs capable of iteratively solving circular references.



Multiplan and its competitors was Microsoft's decision to use R1C1 addressing instead of the A1 addressing introduced by VisiCalc.



Excel 1.0 was one of the first spreadsheet programs to use a graphical interface with pull down menus and a point and click capability using a mouse pointing device. The first version was only released for Macintosh.



Excel 3.0 included toolbars, drawing capabilities, outlining, add-in support, 3D charts, and many more new features.



Excel 5.0 was a major upgrade which included multi-sheet workbooks and support for VBA. This was a major break through as now users could record macros to automate repetitive tasks.



Lotus 1-2-3 improvised on all the basics embodied in SuperCalc.
Along with being a spreadsheet, it also offered integral charting, graphing and rudimentary database operations.



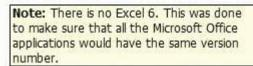
Excel 2.0 was the first Windows version of Excel and was labelled "2" to correspond to the Mac version. This also included a run-time version of Windows.



Excel 4.0 was the first popular version of Excel. It had better mouse implementation, more shortcuts, customizable toolbars and introduction of fill handle.



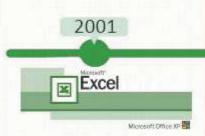




1997



Excel 8.0 is also called Excel 97.
It introduced the paper clip office assistant, validations and a new interface for VBA developers.



Excel 10.0 was a part of Office XP.

It had some useful features like
Background formula-auditing
which identifies potential errors in
the formulas and capability to recover
spreadsheets whenever excel crashes.



Excel 2007 introduced the .xlsx format and .xlsm format for workbooks with macros. The major change was the introduction of Ribbon menu system.

**Note:** There is no Version 13 of Microsoft Excel. May be this has some connection with Numerology. :-)



Excel 7.0 is also known as Excel 95. It was the first major 32-bit version of Excel. Almost no external changes, but it was faster and more stable.





Excel 9.0 is popularly known as Excel 2000. Improved the Clipboard to hold multiple objects at a time. It also introduced the feature of Excel Self-repair.





Excel 11.0 or Excel 2003 and was a part Office 2003. It included the features like: improved support for XML, a new "list range" feature and the Smart Tag enhancements.

2010



Excel 14.0 also known as Excel 2010 was a major upgrade. New features include



# DOCKET

# Explore Litigation Insights



Docket Alarm provides insights to develop a more informed litigation strategy and the peace of mind of knowing you're on top of things.

#### **Real-Time Litigation Alerts**



Keep your litigation team up-to-date with **real-time** alerts and advanced team management tools built for the enterprise, all while greatly reducing PACER spend.

Our comprehensive service means we can handle Federal, State, and Administrative courts across the country.

#### **Advanced Docket Research**



With over 230 million records, Docket Alarm's cloud-native docket research platform finds what other services can't. Coverage includes Federal, State, plus PTAB, TTAB, ITC and NLRB decisions, all in one place.

Identify arguments that have been successful in the past with full text, pinpoint searching. Link to case law cited within any court document via Fastcase.

#### **Analytics At Your Fingertips**



Learn what happened the last time a particular judge, opposing counsel or company faced cases similar to yours.

Advanced out-of-the-box PTAB and TTAB analytics are always at your fingertips.

#### API

Docket Alarm offers a powerful API (application programming interface) to developers that want to integrate case filings into their apps.

#### **LAW FIRMS**

Build custom dashboards for your attorneys and clients with live data direct from the court.

Automate many repetitive legal tasks like conflict checks, document management, and marketing.

#### **FINANCIAL INSTITUTIONS**

Litigation and bankruptcy checks for companies and debtors.

#### **E-DISCOVERY AND LEGAL VENDORS**

Sync your system to PACER to automate legal marketing.

