Ex. PGS 1035

DOCKET ALARM Find authenticated court documents without watermarks at <u>docketalarm.com</u>.

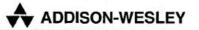
Modern Control Systems

RICHARD C. DORF

University of California, Davis

ROBERT H. BISHOP

The University of Texas at Austin



An imprint of Addison Wesley Longman, Inc.

Menlo Park, California • Reading, Massachusetts • Harlow, England Berkeley, California • Don Mills, Ontario • Sydney • Bonn • Amsterdam • Tokyo • Mexico City

Find authenticated court documents without watermarks at docketalarm.com.

Additional Addison Wesley Longman Control Engineering titles:

Feedback Control of Dynamic Systems, Third Edition, 0-201-52747-2 Gene F. Franklin and J. David Powell Digital Control of Dynamic Systems, Third Edition, 0-201-82054-4	Fuzzy Control, 0-201-18074-X Kevin M. Passino and Stephen Yurkovich
	Adaptive Control,
	Second Edition, 0-201-55866-1 Karl J. Åstrom and Bjorn Wittenmark
Gene F. Franklin, J. David Powell, and Michael L. Workman	Control Systems Engineering, Second Edition, 0-8053-5424-7
The Art of Control Engineering,	Norman S. Nise
0-201-17545-2 Ken Dutton, Steve Thompson, and Bill Barraclough	Computer Control of Machines and Processes, 0-201-10645-0 John G. Bollinger and Neil A. Duffie
Introduction to Robotics, Second Edition, 0-201-09529-9 John J. Craig	Multivariable Feedback Design 0-201-18243-2 Jan Maciejowski
Assistant Editor, Laura Cheu	Manufacturing Supervisor, Janet Weaver

Editorial Assistant, Royden Tonomura Senior Production Editor, Teri Hyde Art and Design Supervisor, Kevin Berry Composition and Film Buyer, Vivian McDougal Manufacturing Supervisor, Janet Weaver Copyeditor, Nick Murray Proofreader, Anna Reynolds-Trabucco Illustrations, Scientific Illustrators & Karl Miyajima Cover Design, Yvo Riezebos

Copyright © 1998 Addison Wesley Longman, Inc.

All rights reserved. No part of this publication may be reproduced, or stored in a database or retrieval system, or transmitted, in any form or by any means, electronic, mechanical, photocopying, recording, or otherwise, without the prior written permission of the publisher. Printed in the United States of America. Printed simultaneously in Canada.

Many of the designations used by manufacturers and sellers to distinguish their products are claimed as trademarks. Where those designations appear in this book, and Addison-Wesley was aware of a trademark claim, the designations have been printed in initial caps or in all caps.

MATLAB is a registered trademark of The MathWorks, Inc. 24 Prime Park Way, Natick, MA 01760-1520. Phone: (508) 653-1415, Fax: (508) 653-2997 Email: info@mathworks.com

Library of Congress Cataloging-in-Publication Data Dorf, Richard C.

 Modern control systems / Richard C. Dorf, Robert H. Bishop. — 8th ed.

 p. cm.

 Includes bibliographical references and index.

 ISBN 0-201-30864-9

 1. Feedback control systems.

 2. Control theory.

 I. Bishop, Robert H., 1957

 II. Title.

 TJ216.D67

 1998

 629.8'3—dc21

 97-6632

 CIP

Instructional Material Disclaimer:

The programs presented in this book have been included for their instructional value. They have been tested with care but are not guaranteed for any particular purpose. Neither the publisher or the authors offer any warranties or representations, nor do they accept any liabilities with respect to the programs.

ISBN 0-201-30864-9

DOCKE

1 2 3 4 5 6 7 8 9 10-CRW-01 00 99 98 97

Addison Wesley Longman, Inc. 2725 Sand Hill Road Menlo Park, CA 94025

Chapter 1 Introduction to Control Systems

Finally, we introduce the Sequential Design Example: Disk Drive Read System. This example will be considered sequentially in each chapter of this book. It represents a very important and practical control system design problem while simultaneously serving as a useful learning tool.

1.1 INTRODUCTION

FIGURE 1.1

controlled.

Process to be

Engineering is concerned with understanding and controlling the materials and forces of nature for the benefit of humankind. Control system engineers are concerned with understanding and controlling segments of their environment, often called systems, to provide useful economic products for society. The twin goals of understanding and control are complementary because effective systems control requires that the systems be understood and modeled. Furthermore, control engineering must often consider the control of poorly understood systems such as chemical process systems. The present challenge to control engineers is the modeling and control of modern, complex, interrelated systems such as traffic control systems, chemical processes, and robotic systems. Simultaneously, the fortunate engineer has the opportunity to control many very useful and interesting industrial automation systems. Perhaps the most characteristic quality of control engineering is the opportunity to control machines and industrial and economic processes for the benefit of society.

Control engineering is based on the foundations of feedback theory and linear system analysis, and it integrates the concepts of network theory and communication theory. Therefore control engineering is not limited to any engineering discipline but is equally applicable to aeronautical, chemical, mechanical, environmental, civil, and electrical engineering. For example, quite often a control system includes electrical, mechanical, and chemical components. Furthermore, as the understanding of the dynamics of business, social, and political systems increases, the ability to control these systems will increase also.

A control system is an interconnection of components forming a system configuration that will provide a desired system response. The basis for analysis of a system is the foundation provided by linear system theory, which assumes a cause–effect relationship for the components of a system. Therefore a component or **process** to be controlled can be represented by a block, as shown in Fig. 1.1. The input–output relationship represents the causeand-effect relationship of the process, which in turn represents a processing of the input signal to provide an output signal variable, often with a power amplification. An **open-loop control system** utilizes a controller or control actuator to obtain the desired response, as shown in Fig. 1.2. An open-loop system is a system without feedback.

An open-loop control system utilizes an actuating device to control the process directly without using feedback.

Find authenticated court documents without watermarks at docketalarm.com.

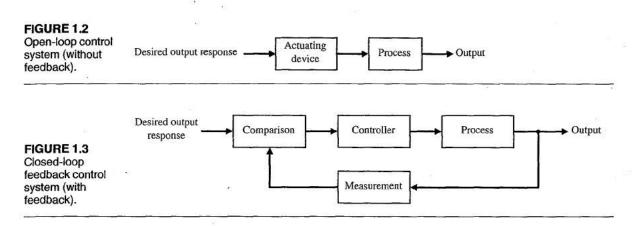
Output

Process

Input

2

Section 1.1 Introduction



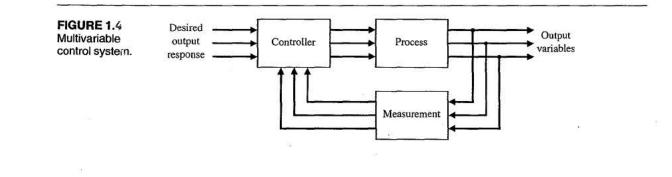
In contrast to an open-loop control system, a closed-loop control system utilizes an additional measure of the actual output to compare the actual output with the desired output response. The measure of the output is called the **feedback signal**. A simple **closed-loop feedback control system** is shown in Fig. 1.3. A feedback control system is a control system that tends to maintain a prescribed relationship of one system variable to another by comparing functions of these variables and using the difference as a means of control.

3

A feedback control system often uses a function of a prescribed relationship between the output and reference input to control the process. Often the difference between the output of the process under control and the reference input is amplified and used to control the process so that the difference is continually reduced. The feedback concept has been the foundation for control system analysis and design.

A closed-loop control system uses a measurement of the output and feedback of this signal to compare it with the desired input (reference or command).

Due to the increasing complexity of the system under control and the interest in achieving optimum performance, the importance of control system engineering has grown in the past decade. Furthermore, as the systems become more complex, the interrelationship of many controlled variables must be considered in the control scheme. A block diagram depicting a **multivariable control system** is shown in Fig. 1.4.



DOCKET A L A R M



Explore Litigation Insights

Docket Alarm provides insights to develop a more informed litigation strategy and the peace of mind of knowing you're on top of things.

Real-Time Litigation Alerts



Keep your litigation team up-to-date with **real-time alerts** and advanced team management tools built for the enterprise, all while greatly reducing PACER spend.

Our comprehensive service means we can handle Federal, State, and Administrative courts across the country.

Advanced Docket Research



With over 230 million records, Docket Alarm's cloud-native docket research platform finds what other services can't. Coverage includes Federal, State, plus PTAB, TTAB, ITC and NLRB decisions, all in one place.

Identify arguments that have been successful in the past with full text, pinpoint searching. Link to case law cited within any court document via Fastcase.

Analytics At Your Fingertips



Learn what happened the last time a particular judge, opposing counsel or company faced cases similar to yours.

Advanced out-of-the-box PTAB and TTAB analytics are always at your fingertips.

API

Docket Alarm offers a powerful API (application programming interface) to developers that want to integrate case filings into their apps.

LAW FIRMS

Build custom dashboards for your attorneys and clients with live data direct from the court.

Automate many repetitive legal tasks like conflict checks, document management, and marketing.

FINANCIAL INSTITUTIONS

Litigation and bankruptcy checks for companies and debtors.

E-DISCOVERY AND LEGAL VENDORS

Sync your system to PACER to automate legal marketing.