

US00RE43707E

(19) United States

(12) Reissued Patent

Kimpe et al.

(10) Patent Number: US RE43,707 E

(45) **Date of Reissued Patent:** Oct. 2, 2012

(54) METHODS, APPARATUS, AND DEVICES FOR NOISE REDUCTION

(75) Inventors: Tom Kimpe, Ghent (BE); Paul

Matthijs, Eke (BE)

(73) Assignee: **Barco N.V.**, Kortrijk (BE)

(21) Appl. No.: 13/338,880

(22) Filed: Dec. 28, 2011

Related U.S. Patent Documents

Reissue of:

(64) Patent No.: 7,639,849
Issued: Dec. 29, 2009
Appl. No.: 11/134,522
Filed: May 23, 2005

U.S. Applications:

(60) Provisional application No. 60/681,429, filed on May 17, 2005.

(51) **Int. Cl.**

G06K 9/00 (2006.01) G09G 5/10 (2006.01)

See application file for complete search history.

(56) References Cited

U.S. PATENT DOCUMENTS

5,208,689 A	5/1993	Hartmann
5,225,919 A	7/1993	Nakao
5,359,342 A	10/1994	Nakai
5,621,821 A	4/1997	Pearman

5,706,816 A	1/1998	Mochizuki				
5,708,451 A	1/1998	Baldi				
5,774,599 A	6/1998	Muka				
5,793,344 A	8/1998	Koyama				
5,838,396 A *	11/1998	Shiota et al				
6,084,981 A	7/2000	Horiba				
6,089,739 A	7/2000	Yamamoto et al.				
6,115,092 A	9/2000	Greene				
6,154,561 A	11/2000	Pratt				
6,473,065 B1	10/2002	Fan				
6,704,008 B2	3/2004	Naito				
6,738,035 B1*	5/2004	Fan				
6,782,137 B1	8/2004	Avinash				
6,844,883 B2	1/2005	Bakhmutsky				
6,897,842 B2*	5/2005	Gu 345/90				
6,963,321 B2	11/2005	Everitt				
(Continued)						

FOREIGN PATENT DOCUMENTS

EP 03078717.0 11/2003 (Continued)

OTHER PUBLICATIONS

European Patent Office. Search report for European application No. 02447233.4, dated Apr. 29, 2003 (3 pp.).

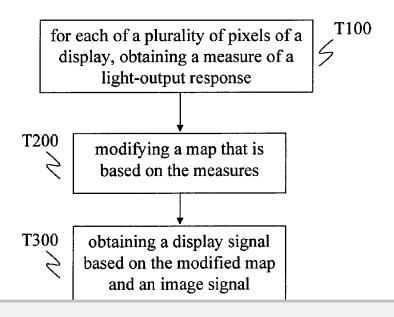
(Continued)

Primary Examiner — Abolfazl Tabatabai (74) Attorney, Agent, or Firm — Hartman Patents PLLC

(57) ABSTRACT

Embodiments include applying a compensation to an image signal based on nonuniformity of a display device. The compensation is based on information about variations in light-output response among elements of the display device. The compensation is also modified based on a characteristic of a desired use of the display.

115 Claims, 16 Drawing Sheets





U.S. PATENT DOCUMENTS

7,068,333	B2	6/2006	Ohashi
7,088,318	B2	8/2006	Malmberg
7,129,920	B2	10/2006	Chow
7,211,452	B2	5/2007	Cok
7,227,519	В1	6/2007	Kawase
7,301,618	B2 *	11/2007	Cok et al 356/218
7,502,038	B2	3/2009	Yasuda
7,576,750	B2	8/2009	Eckhardt
7,952,555	B2	5/2011	Sakai
2001/0024178	A1	9/2001	Takeuchi
2001/0041489	A1	11/2001	Takeuchi
2002/0047568	A1	4/2002	Koyama
2002/0154076	A1	10/2002	Greene
2004/0174320	A1	9/2004	Matthijs
2006/0071886	$\mathbf{A}1$	4/2006	Johnson
2010/0033497	A1	2/2010	Ueno

FOREIGN PATENT DOCUMENTS

EP	1424672 A1	6/2004
EP	1536399 A1	6/2005
JP	S60-171573 A	9/1985
JР	H9-198019 A	7/1997
JР	H11-295699 A	10/1999
JP	2000-305532 A	11/2000
JР	2002-116728 A	4/2002
WO	03100756 A2	12/2003
WO	WO 03/100756 A2	12/2003

OTHER PUBLICATIONS

European Patent Office. Examination report for European application No. 02447233.4, dated Apr. 11, 2005 (7 pp.).

European Patent Office. Examination report for European application No. 02447233.4, dated Nov. 14, 2005 (6 pp.).

Digital Imaging and Communications in Medicine (DICOM) Part 14: Grayscale Standard Display Function. 1988, 16 pp. (cover, i-iii, 1-12), Nat'l Elec. Mfgrs. Assoc., Rosslyn, VA.

- T. Kimpe et al. Human vision-based algorithm to hide defective pixels in LCDs. SPIE Electronic Imaging 2006, Jan. 15-19, 2006, San Jose, CA (9 pp.).
- T. Kimpe. Defective Pixels in Medical LCD Displays: Problem Analysis and Fundamental Solution. Journal of Digital Imaging, Springer New York, Jan. 2006, vol. 19, No. 1, pp. 76-84 (preprint).
- T. Kimpe et al. Defective pixels in medical LCD displays: problem analysis and fundamental solution. Soc. Computer Appl. Radiology (SCAR) 2005, Jun. 2-5, 2005, Orlando, USA (poster, 1 p.).

- T. Kimpe et al. Solution for Nonuniformities and Spatial Noise in Medical LCD Displays by Using Pixel-Based Correction. Journal of Digital Imaging, Springer New York, Jul. 2005, vol. 18, No. 3, pp. 209-218 (proof).
- T. Kimpe et al. Solution for non-uniformities and spatial noise in medical LCD displays by using pixel-based correction. Proc. Soc. Computer Appl. Radiology (SCAR) 2004, Hot topics session, May 20-23, 2004, Vancouver, Canada (3 pp.).
- T. Kimpe et al. Spatial Noise and Non-Uniformities in Medical LCD Displays: Solution and Performance Results. Proc. Soc. Info. Display/ Americas Display Eng. Appl. Conf. (SID/ADEAC) 2004, Oct. 25-27, 2004, Ft. Worth, TX (4 pp.).
- T. Kimpe et al. Increasing Image Quality of Medical LCD Displays by Removing Spatial Noise and Luminance Non-uniformities. Rad. Soc. N. America (RSNA) 2004, Dec. 3, 2004, Chicago, IL. Last accessed Oct. 8, 2005 at http://rsna2004.rsna.org/rsna2004/V2004/conference/event_display.cfm?em_id=4410632 (2 pp.).
- T. Kimpe et al. 7.3: Solving the problem of pixel defects in matrix displays based on characteristics of the human visual system. EuroDisplay 05, Edinburgh, UK, Sep. 2005. (3 pp.).
- T. Kimpe. Making defective LCD display pixels invisible. Last accessed Dec. 25, 2007 at http://spie.org/documents/Newsroom/Imported/195/2006040195.pdf (2 pp.).
- L.J. Kerofsky et al. 15.2: Optimal rendering for Colour Matrix Displays. ADEAC 05, Oct. 2005, Portland, OR, pp. 123-126.
- D.S. Messing et al. 15.3: An Application of Optimal Rendering to Visually Mask Defective Subpixels. ADEAC 05, Oct. 2005, Portland, OR, pp. 127-129.
- H. Seetzen et al. P. 54.2: A High Dynamic Range Display Using Low and High Resolution Monitors. SID 03 Digest. Last accessed Dec. 25, 2007 at http://www.anyhere.com/gward/papers/sid03.pdf (4 pp.).
- Clerk of US District Court for the Northern District of Georgia. Report on the Filing or Determination of an Action Regarding a Patent or Trademark for case 1:11-cv-02964-RLV regarding US Pat. No. 7,639,849. Sep. 6, 2011 (1 p.).

Complaint of plaintiffs Barco NV and Barco, Inc. in case 1:11-cv-02964-RLV. Sep. 2, 2011 (15 pp.).

Answer of defendants Eizo Nanao Corp. and Eizo Nanao Technologies Inc. in case 1:11-cv-02964-RLV. Dec. 6, 2011 (23 pp.).

European Patent Office. Examination report for European application No. 024447233.4, dated Apr. 11, 2005 (7 pp.).

Digital Imaging and Communication in Medicine (DICOM) Part 14: Grayscale Standard Display Function. 1998, 16 pp. (cover, i-iii, 1-12), Nat'l Elec. Mfgrs. Assoc. Rosslyn, VA.

* cited by examiner






Fig. 1




Fig. 2



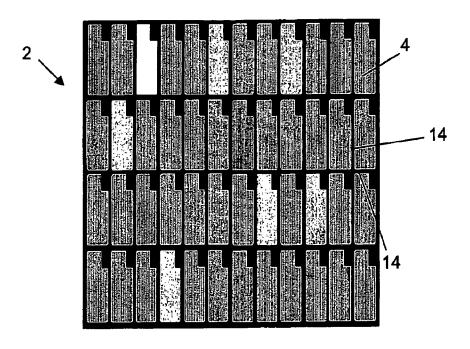


Fig. 3

Drive signals (row and column signals, power)

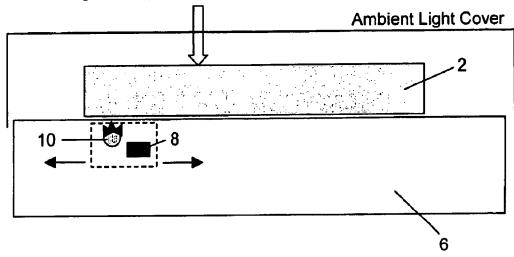


Fig. 4



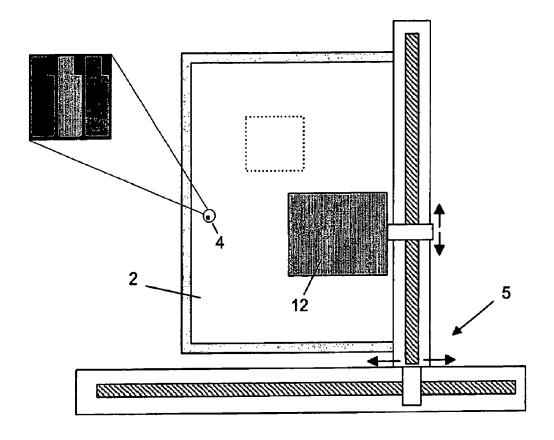


Fig. 5

| Fig. 5 | Fig. 5 | Fig. 5 | Fig. 5 | Fig. 5 | Fig. 5 | Fig. 5 | Fig. 5 | Fig. 5 | Fig. 5 | Fig. 5 | Fig. 5 | Fig. 5 | Fig. 5 | Fig. 5 | Fig. 5 | Fig. 5 | Fig. 5 | Fig. 5 | Fig. 5 | Fig. 5 | Fig. 5 | Fig. 5 | Fig. 5 | Fig. 5 | Fig. 5 | Fig. 5 | Fig. 5 | Fig. 5 | Fig. 5 | Fig. 5 | Fig. 5 | Fig. 5 | Fig. 5 | Fig. 5 | Fig. 5 | Fig. 5 | Fig. 5 | Fig. 5 | Fig. 5 | Fig. 5 | Fig. 5 | Fig. 5 | Fig. 5 | Fig. 5 | Fig. 5 | Fig. 5 | Fig. 5 | Fig. 5 | Fig. 5 | Fig. 5 | Fig. 5 | Fig. 5 | Fig. 5 | Fig. 5 | Fig. 5 | Fig. 5 | Fig. 5 | Fig. 5 | Fig. 5 | Fig. 5 | Fig. 5 | Fig. 5 | Fig. 5 | Fig. 5 | Fig. 5 | Fig. 5 | Fig. 5 | Fig. 5 | Fig. 5 | Fig. 5 | Fig. 5 | Fig. 5 | Fig. 5 | Fig. 5 | Fig. 5 | Fig. 5 | Fig. 5 | Fig. 5 | Fig. 5 | Fig. 5 | Fig. 5 | Fig. 5 | Fig. 5 | Fig. 5 | Fig. 5 | Fig. 5 | Fig. 5 | Fig. 5 | Fig. 5 | Fig. 5 | Fig. 5 | Fig. 5 | Fig. 5 | Fig. 5 | Fig. 5 | Fig. 5 | Fig. 5 | Fig. 5 | Fig. 5 | Fig. 5 | Fig. 5 | Fig. 5 | Fig. 5 | Fig. 5 | Fig. 5 | Fig. 5 | Fig. 5 | Fig. 5 | Fig. 5 | Fig. 5 | Fig. 5 | Fig. 5 | Fig. 5 | Fig. 5 | Fig. 5 | Fig. 5 | Fig. 5 | Fig. 5 | Fig. 5 | Fig. 5 | Fig. 5 | Fig. 5 | Fig. 5 | Fig. 5 | Fig. 5 | Fig. 5 | Fig. 5 | Fig. 5 | Fig. 5 | Fig. 5 | Fig. 5 | Fig. 5 | Fig. 5 | Fig. 5 | Fig. 5 | Fig. 5 | Fig. 5 | Fig. 5 | Fig. 5 | Fig. 5 | Fig. 5 | Fig. 5 | Fig. 5 | Fig. 5 | Fig. 5 | Fig. 5 | Fig. 5 | Fig. 5 | Fig. 5 | Fig. 5 | Fig. 5 | Fig. 5 | Fig. 5 | Fig. 5 | Fig. 5 | Fig. 5 | Fig. 5 | Fig. 5 | Fig. 5 | Fig. 5 | Fig. 5 | Fig. 5 | Fig. 5 | Fig. 5 | Fig. 5 | Fig. 5 | Fig. 5 | Fig. 5 | Fig. 5 | Fig. 5 | Fig. 5 | Fig. 5 | Fig. 5 | Fig. 5 | Fig. 5 | Fig. 5 | Fig. 5 | Fig. 5 | Fig. 5 | Fig. 5 | Fig. 5 | Fig. 5 | Fig. 5 | Fig. 5 | Fig. 5 | Fig. 5 | Fig. 5 | Fig. 5 | Fig. 5 | Fig. 5 | Fig. 5 | Fig. 5 | Fig. 5 | Fig. 5 | Fig. 5 | Fig. 5 | Fig. 5 | Fig. 5 | Fig. 5 | Fig. 5 | Fig. 5 | Fig. 5 | Fig. 5 | Fig. 5 | Fig. 5 | Fig. 5 | Fig. 5 | Fig. 5 | Fig. 5 | Fig. 5 | Fig. 5 | Fig. 5 | Fig. 5 | Fig. 5 | Fig. 5 | Fig. 5 | Fig. 5 | Fig. 5 | Fig. 5 | Fig. 5 | Fig. 5 | Fig. 5 | Fig. 5 | Fig. 5 | Fig. 5 | Fi

Fig. 8

DOCKET

Explore Litigation Insights



Docket Alarm provides insights to develop a more informed litigation strategy and the peace of mind of knowing you're on top of things.

Real-Time Litigation Alerts



Keep your litigation team up-to-date with **real-time** alerts and advanced team management tools built for the enterprise, all while greatly reducing PACER spend.

Our comprehensive service means we can handle Federal, State, and Administrative courts across the country.

Advanced Docket Research



With over 230 million records, Docket Alarm's cloud-native docket research platform finds what other services can't. Coverage includes Federal, State, plus PTAB, TTAB, ITC and NLRB decisions, all in one place.

Identify arguments that have been successful in the past with full text, pinpoint searching. Link to case law cited within any court document via Fastcase.

Analytics At Your Fingertips



Learn what happened the last time a particular judge, opposing counsel or company faced cases similar to yours.

Advanced out-of-the-box PTAB and TTAB analytics are always at your fingertips.

API

Docket Alarm offers a powerful API (application programming interface) to developers that want to integrate case filings into their apps.

LAW FIRMS

Build custom dashboards for your attorneys and clients with live data direct from the court.

Automate many repetitive legal tasks like conflict checks, document management, and marketing.

FINANCIAL INSTITUTIONS

Litigation and bankruptcy checks for companies and debtors.

E-DISCOVERY AND LEGAL VENDORS

Sync your system to PACER to automate legal marketing.

