

US005347452A

United States Patent [19

Bay, Jr.

[11] Patent Number:

5,347,452

[45] Date of Patent:

Sep. 13, 1994

[54] METHOD FOR PROVIDING A VISUAL DISPLAY OF CURRENT TRADING VOLUME AND CUMULATIVE AVERAGE TRADING VOLUME FOR PRESELECTED TIME INTERVALS

[76] Inventor: William P. Bay, Jr., 46 S. Saint

Andrews Dr., Ormond Beach, Fla.

32174

[21] Appl. No.: 729,041

[22] Filed: Jul. 12, 1991

[56] References Cited

PUBLICATIONS

Lewis, Brian K. "Investor's Advantage 1.02", Computer Shopper vol. 9, No. 2 p. 153/2, Feb. 1989, Abstract from Microsearch file of Orbit AN:89-053115. Diascro, Stephen C. "Stock Trading System—Comp. Adv. for Serious Investor" PCM, vol. 6, No. 2, p. 140/1, Aug. 1988, Microsearch file of Orbit AN:88-050477.

Colby, Robert W. "Trendline II", PC Magazine, vol. 5,

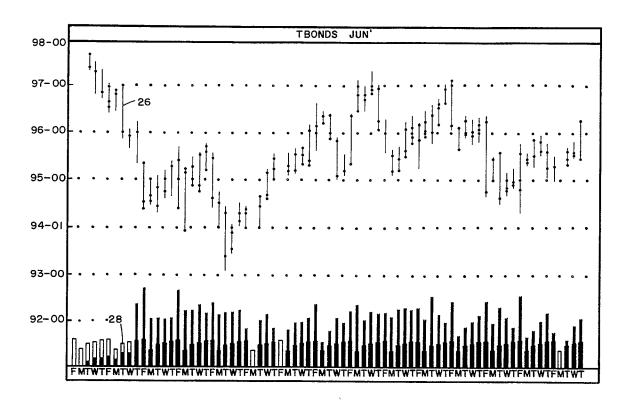
No. 7, p. 154/2 Apr. 15, 1986, Abs. from Microsearch file of Orbit AN:86-033803.

Primary Examiner—Gail O. Hayes Attorney, Agent, or Firm—James H. Beusse

[57] ABSTRACT

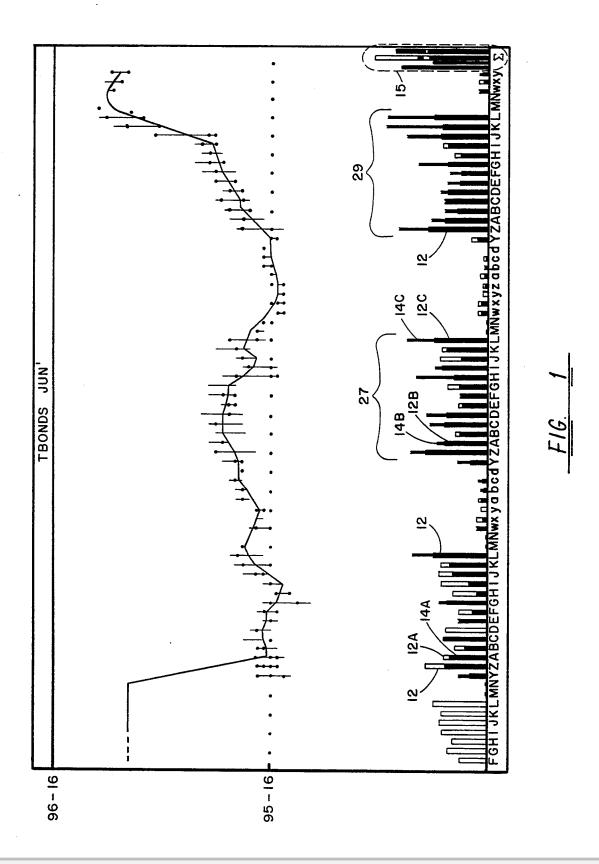
A method for displaying market trading volume in selected commodities for developing a priori knowledge of price trends from abnormal trading volume comprises a graph including a first set of sequential markers. Each first marker corresponds to a preselected time interval and has an amplitude representing average volume of trades of a predetermined item during a preselected time interval taken over a predetermined number of the preselected time intervals. The method further comprises generating a set of second markers substantially concurrently in time with the corresponding first markers and which are positioned on the graph in proximity to the corresponding first markers. Each second marker has an amplitude representing the volume of trades in the preselected item during the most recent preselected time intervals with the difference in amplitude indicative of trade volume deviation from average trade volume.

6 Claims, 4 Drawing Sheets



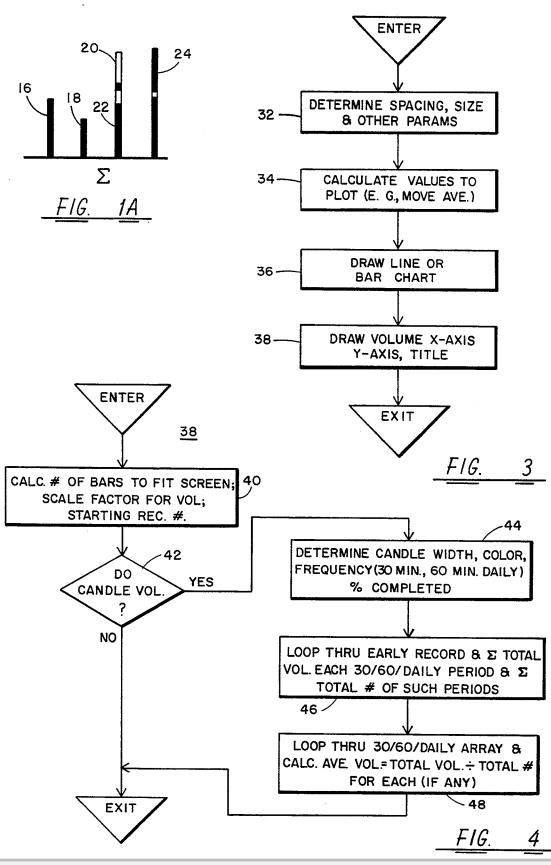


Sep. 13, 1994



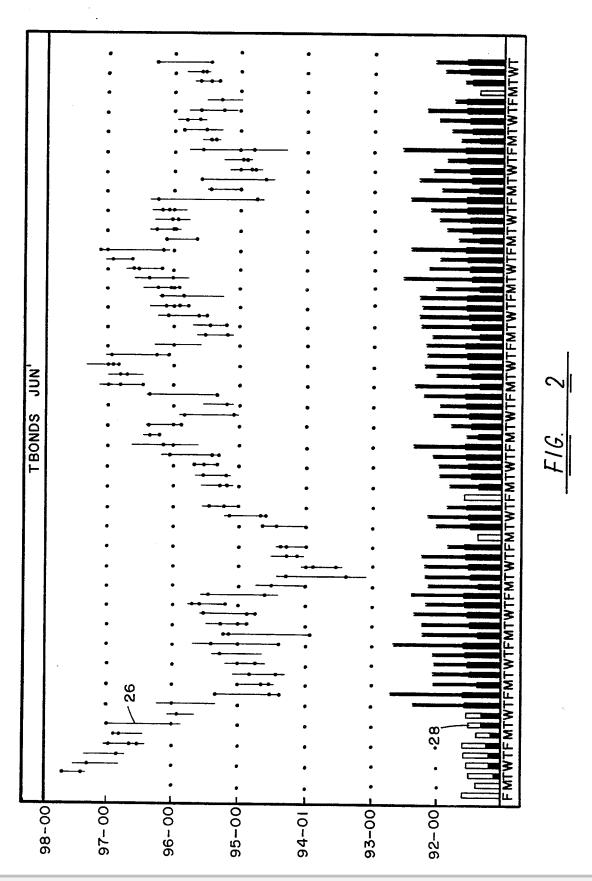


Sep. 13, 1994

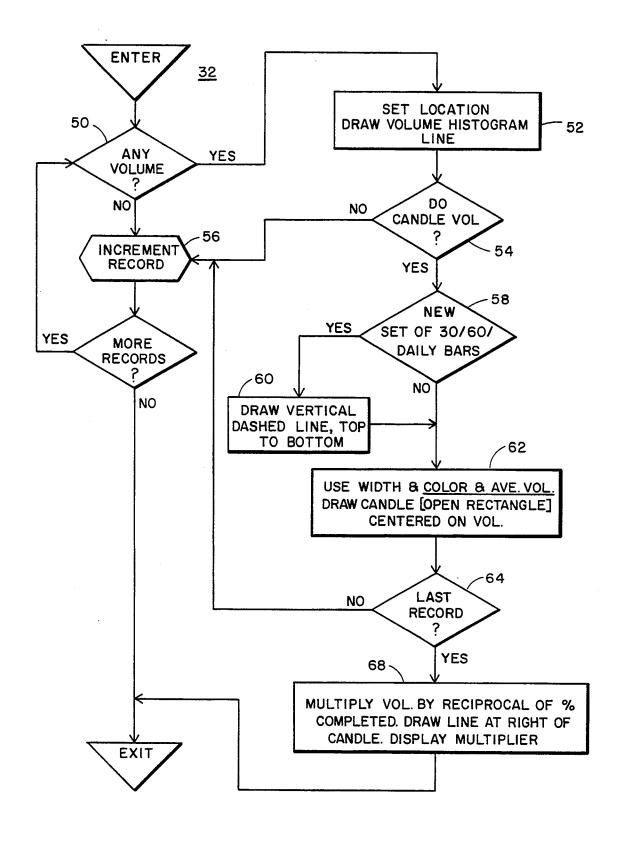


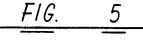


Sep. 13, 1994











DOCKET A L A R M

Explore Litigation Insights



Docket Alarm provides insights to develop a more informed litigation strategy and the peace of mind of knowing you're on top of things.

Real-Time Litigation Alerts



Keep your litigation team up-to-date with **real-time** alerts and advanced team management tools built for the enterprise, all while greatly reducing PACER spend.

Our comprehensive service means we can handle Federal, State, and Administrative courts across the country.

Advanced Docket Research



With over 230 million records, Docket Alarm's cloud-native docket research platform finds what other services can't. Coverage includes Federal, State, plus PTAB, TTAB, ITC and NLRB decisions, all in one place.

Identify arguments that have been successful in the past with full text, pinpoint searching. Link to case law cited within any court document via Fastcase.

Analytics At Your Fingertips



Learn what happened the last time a particular judge, opposing counsel or company faced cases similar to yours.

Advanced out-of-the-box PTAB and TTAB analytics are always at your fingertips.

API

Docket Alarm offers a powerful API (application programming interface) to developers that want to integrate case filings into their apps.

LAW FIRMS

Build custom dashboards for your attorneys and clients with live data direct from the court.

Automate many repetitive legal tasks like conflict checks, document management, and marketing.

FINANCIAL INSTITUTIONS

Litigation and bankruptcy checks for companies and debtors.

E-DISCOVERY AND LEGAL VENDORS

Sync your system to PACER to automate legal marketing.

