		1		
UTILITY	Attorney Docket No.	080379-000130US		
PATENT APPLICATION	First Inventor	RACZ, Patrick		
TRANSMITTAL	Title	DATA STORAGE AND ACCESS SYSTEMS		
(Only for new nonprovisional applications under 37 CFR 1.53(b))	Express Mail Label No.	VIA EFS		
APPLICATION ELEMENTS See MPEP chapter 600 concerning utility patent application contents.	Commissioner for Patents ADDRESS TO: P.O. Box 1450 Alexandria, VA 22313-1450			
1. Tee Transmittal Form (e.g., PTO/SB/17)	ACCOMPA	NYING APPLICATION PARTS		
2. Applicant claims small entity status. See 37 CFR 1.27.	9. 🗌 Assignment Pap	pers (cover sheet & document(s))		
3. Specification [Total Pages 42_] Both the claims and abstract must start on a new page (For information on the preferred arrangement, see MPEP 608.01(a)) 4. Drawing(s) (35 U.S.C.113)	Name of Assig	jnee		
5. Oath or Declaration [Total Sheets] a. Newly executed (original or copy)	10. 37 CFR 3.73(b) (when there)) Statement Power of is an assignee) Attorney		
b. A copy from a prior application (37 CFR 1.63 (d)) (for a continuation/divisional with Box 18 completed)	11. 🗌 English Trans	lation Document (if applicable)		
i. DELETION OF INVENTOR(S) Signed statement attached deleting inventor(s) named in the prior application, see 37 CFR 1.63(d)(2) and 1.33(b).	12. Information Disclosure Statement (PTO/SB/08 or PTO-1449)			
6. Application Data Sheet. See 37 CFR 1.76	13. Preliminary Amendment			
7. CD-ROM or CD-R in duplicate, large table or Computer Program (<i>Appendix</i>) Landscape Table on CD	14. Return Receipt Postcard (MPEP 503) (Should be specifically itemized)			
 8. Nucleotide and/or Amino Acid Sequence Submission (if applicable, items a c. are required) a. Computer Readable Form (CRF) b. Specification Sequence Listing on: 	 15. Certified Copy of Priority Document(s) (if foreign priority is claimed) 16. Nonpublication Request under 35 U.S.C. 122 (b)(2)(B)(i). Applicant must attach form PTO/SB/35 or equivalent. 			
i. CD-ROM or CD-R (2 copies); or ii. Paper	17. Other: Communication			
c. Statements verifying identity of above copies 18. If a CONTINUING APPLICATION, check appropriate box, and sup	nly the requisite information	n below and in the first sentence of the		
specification following the title, or in an Application Data Sheet under 37	CFR 1.76:			
		oplication No: <u>12/014,558</u>		
Prior application information: Examiner_THEIN MIN LE	DENCE ADDRESS	2887		
The address associated with Customer Number: 2	0350	OR Correspondence address below		
Name				
Address				
City State		o Code		
Country Telephone				
Signature	Date	11/10/2010		
Name (Print/Type) Jason D. Lohr		Registration No. (Attorney/Agent) 48,163		
62989773 v1				

Application Data Sheet

Application Information

Application number::	Not Yet Assigned
Filing Date::	11/10/2010
Application Type::	Regular
Subject Matter::	Utility
Title::	DATA STORAGE AND ACCESS SYSTEMS
Attorney Docket Number::	080379-000130US
Request for Early Publication::	No
Request for Non-Publication::	No
Suggested Drawing Figure::	
Total Drawing Sheets::	17
Small Entity?::	Yes
Petition included?::	No
Secrecy Order in Parent Appl .::	No

Applicant Information

Applicant Authority Type::	Inventor
Primary Citizenship Country::	United Kingdom
Status::	Full Capacity
Given Name::	Patrick
Middle Name::	
Family Name::	RACZ
Name Suffix::	
City of Residence::	Saint Heller
State or Province of Residence::	
Country of Residence::	Jersey
Street of Mailing Address::	19 Royal Street
City of Mailing Address::	Saint Heller

State or Province of mailing address::Country of mailing address::JerseyPostal or Zip Code of mailing address::JE1 4WA

Applicant Authority T		Invente	-		
		Invento			
•	Country::	Nether	lands		
Status::			pacity		
Given Name::		Herme	n-ard		
Middle Name::					
Family Name::		Hulst			
Middle Name:: Family Name:: Name Suffix:: City of Residence:: State or Province of Residence:: Country of Residence:: Street of Mailing Address:: City of Mailing Address:: State or Province of mailing address Country of mailing address:: Postal or Zip Code of mailing address Correspondence Information Correspondence Customer Number:: Representative Information Representative Customer Number:: Domestic Priority Information Application:: Continuity Typ This Application 12/014,558 City of Residence:: City of Mailing Address:: Continuation of Continuation of C					
City of Residence::		Amster	dam		
State or Province of F	Residence::				
Country of Residence	Nether	lands			
Street of Mailing Add	Van Tu	Van Tuyll van Serooskerweg 75hs			
City of Mailing Addre	Amsterdam				
State or Province of r	nailing address::				
Country of mailing ac	ldress::	Netherlands			
Postal or Zip Code of	f mailing address::	1076 JG			
Correspondence In	formation				
Correspondence Cus	stomer Number::	20350			
Representative Info	rmation				
Representative Custo	omer Number::	20350			
Domestic Priority In	formation				
Application::	Continuity Type::		Parent Application::	Parent Filing Date::	
This Application	Continuation of Continuation of		12/014,558 11/336,758	01/15/08 01/19/06	
11/336,758	Continuation of		10/111,716	09/17/02	

Initial 11/10/10

Page 00003

Foreign Priority Information

Country::	Application number::	Filing Date::
PCT United Kingdom	GB00104110 9925227.2	10/25/00 10/25/99
Assignee Information		

Assignee Name::	Smartflash Technologies Limited
Street of mailing address::	1070908 Palm Grove House, P.O. Box 438
City of mailing address::	Wickhams' Cay, Road Town
State or Province of mailing address::	Tortola
Country of mailing address::	British Virgin Islands
Postal or Zip Code of mailing address::	

Submitted by:			, ,
Signature	1000000	Date	1/10/12
Printed Name	Jason D. Lohr	Registration Number	48,163
_			

Page 00004

I hereby certify that this correspondence is being filed via EFS-Web with the United States Patent and Trademark Office on Norember 10, 2010

PATENT Docket No.: 080379-000130US Client Ref. No.: PN759544USD

TOWNSEND and TOWNSEND and CREW LLP By:

IN THE UNITED STATES PATENT AND TRADEMARK OFFICE

In re application of:

Patrick RACZ, et al.

Application No.: Not Yet Assigned

Filed: Concurrently Herewith

For: DATA STORAGE AND ACCESS SYSTEMS

Customer No.: 20350

Confirmation No.: Not Yet AssignedExaminer:Not Yet AssignedArt Unit:Not Yet AssignedCOMMUNICATION

Commissioner for Patents P.O. Box 1450 Alexandria, VA 22313-1450

Commissioner:

In accordance with the accompanying continuation application, please enter the following remarks:

Remarks/Arguments begin on page 2 of this paper.

Patrick RACZ, et al. Application No.: Not Yet Assigned Page 2

REMARKS/ARGUMENTS

This continuation application presents claims that are substantially similar in scope to claims originally presented in parent case 11/336,758, and in some cases presented again in parent case 12/014,558. While in many cases these claims were canceled or not elected in these parent cases, Applicants respectfully submit that the Examiner should be aware that claims presented herein may be similar to at least some of the claims prosecuted in the parent cases, and the Examiner might want to consider art cited in the parent for relevance. The art cited in these parent cases will be cited in an Information Disclosure Statement, but in order to comply with the duty of disclosure Applicants submit that the Examiner might also want to look to the Office Actions in the parent cases.

CONCLUSION

If the Examiner believes a telephone conference would expedite prosecution of this application, please telephone the undersigned at 925-472-5000.

spectfully submitted,

TOWNSEND and TOWNSEND and CREW LLP Two Embarcadero Center, Eighth Floor San Francisco, California 94111-3834 Tel: (415) 576-0200 Fax: (415) 576-0300 JDL:sep

62989780 v1

I hereby certify that this correspondence is being filed via EFS-Web with the United States Patent and Trademark Office on November 10, 2010

TOWNSEND and TOWNSEND and CREW LLP

Attorney Docket No.: 080379-000130US Client Reference No.: PN759544USD

IN THE UNITED STATES PATENT AND TRADEMARK OFFICE

In re application of:

Patrick RACZ, et al.

Application No.: Not Yet Assigned

Filed: November 10, 2010

For: DATA STORAGE AND ACCESS SYSTEMS

Customer No.: 20350

Mail Stop Amendment Commissioner for Patents P.O. Box 1450 Alexandria, VA 22313-1450 Confirmation No.: Not Yet Assigned Examiner: Not Yet Assigned Art Unit: Not Yet Assigned INFORMATION DISCLOSURE STATEMENT UNDER 37 CFR §1.97 and §1.98

Commissioner:

The references cited on attached form PTO/SB/08A and PTO/SB/08B are being called to the attention of the Examiner. In accordance with 37 CFR §1.98(d), copies of the references can be found in Application No. 12/014,558, filed January 15, 2008 (Attorney Docket No. 080379-000110US) and Application No. 11/336,758, filed January 19, 2006 (Attorney Docket No. 080379-000100US). It is respectfully requested that the cited references be expressly considered during the prosecution of this application, and the references be made of record therein and appear among the "references cited" on any patent to issue therefrom.

Some of the references cited in this IDS were cited in an Office Action mailed on September 1, 2010 in related U.S. Patent Application No. 12/014,558. Copies of the Office Actions in 12/014,558 are available on PAIR and are believed to be readily accessible to the Examiner. Patrick RACZ, et al. Application No.: Not Yet Assigned Page 2 PATENT

Some of the references cited in this IDS were cited in an Office Action mailed on November 6, 2006, in related U.S. Patent Application No. 11/336,758. Copies of the Office Actions in U.S. Patent Application No. 11/336,758 are available on PAIR and are believed to be readily accessible to the Examiner.

Some of the references cited in this IDS were cited in Office Actions mailed on July 19, 2005 and February 28, 2004, in related U.S. Patent Application No. 10/111,716. Copies of the Office Actions in U.S. Patent Application No. 10/111,716 are available on PAIR and are believed to be readily accessible to the Examiner.

Applicant believes that <u>no fee is required</u> for submission of this statement. However, if a fee is required, the Commissioner is authorized to deduct such fee from the undersigned's Deposit Account No. 20-1430. Please deduct any additional fees from, or credit any overpayment to, the above-noted Deposit Account.

> Respectfully submitted, Jason ID. Lohr Reg. No. 48,163

TOWNSEND and TOWNSEND and CREW LLP Two Embarcadero Center, Eighth Floor San Francisco, California 94111-3834 Tel: 925-472-5000 Fax: 925-472-8895 JDL:sep 62992256 v1

Subs	stitute for form 1449/PTO			Coi	mplete if Known
				Application Number	
				Filing Date	
INFORMATION DISCLOSURE		First Named Inventor	RACZ, Patrick		
5	STATEMENT BY APPLICANT		CANI	Art Unit	
	(Use as many sheets as ne	cessar	<i>y</i>)	Examiner Name	
Sheet	1	of	3	Attorney Docket Number	080379-000130US

Examiner Initials*	Cite No.1	Document Number	Publication Date MM-DD-YYYY	Name of Patentee or Applicant of Cited Document	Pages, Columns, Lines, Where Relevant Passages or Relevant
		Number Kind Code ^{2 (if known)}			Figures Appear
	AA	US 4,341,951	07-1982	Benton	· · · · · · · · · · · · · · · · · · ·
	AB	US 5,226,145	07-06-1993	Moronaga et al.	
	AC	US 5,367,150	11-22-1994	Kitta et al.	
	AD	US 5,406,619	04-11-1995	Akhteruzzaman et al.	
	AE	US 5,457,746	10-10-1995	Dolphin	
	AF	US 5,532,466	07-02-1996	Konno et al.	
	AG	US 5,588,146	12-24-1996	Leroux	
	AH	US 5,677,953	10-14-1997	Dolphin	
	AI	US 5,703,951	12-30-1997	Dolphin	
	AJ	US 5,740,369	04-14-1998	Yokozawa et al.	
	AK	US 5,744,787	04-28-1998	Teicher	
	AL	US 5,754,654	05-19-1998	Hiroya et al.	
	AM	US 5,794,202	08-11-1998	Kim	
	AN	US 5,809,241	09-15-1998	Hanel et al.	
	AO	US 5,845,281 A	12-01-1998	Benson et al.	
	AP	US 5,847,372	12-08-1998	Kreft	
	AQ	US 5,889,860	03-30-1999	Eller et al.	
	AR	US 5,901,330	05-04-1999	Sun et al.	
	AS	US 5,918,213	06-29-1999	Bernard et al.	
	AT	US 5,923,884	07-13-1999	Peyret et al.	
	AU	US 5,933,498 A	08-03-1999	Schneck et al.	
	AV	US 5,936,220	08-10-1999	Hoshino et al.	
	AW	US 6,012,634	01-11-2000	Brogan et al.	
	AX	US 6,018,720 A	01-25-2000	Fujimoto	Corresponds to JP 11-53184
	AY	US 6,078,917	06-20-2000	Paulsen et al.	
	AZ	US 6,119,945	09-19-2000	Muller et al.	
	BA	US 6,142,369	11-2000	Jonstromer	
	BB	US 6,202,056	03-13-2001	Nuttail	
	BC	US 6,385,731	05-07-2002	Ananda	
	BD	US 6,424,975	07-23-2002	Walter et al.	
	BE	US 6,442,570	08-27-2002	Wu	
	BF	US 6,473,829	10-29-2002	Dahman et al.	
	BG	US 6,510,236	01-21-2003	Crane et al.	
	BH	US 6,553,413	04-22-2003	Leighton et al.	
	BI	US 6,554,192	04-29-2003	Tingl	
Examiner	· · · · ·		• • • • • • • • • • • • • • • • • • • •	Date	

EXAMINER: Initial if reference considered, whether or not citation is in conformance with MPEP 609. Draw line through citation if not in conformance and not considered. Include copy of this form with next communication to applicant. ¹ Applicant's unique citation designation number (optional). ² See Kind Codes of U.S. Patent Documents at <u>www.uspto.gov</u> or MPEP 901.04. ³ Enter Office that issued the document, by the two-letter code (WIPO Standard ST.3). ⁴ For Japanese patent documents, the indication of the year of the reign of the Emperor must precede the serial number of the patent document. ⁵ Kind of document by the appropriate symbols as indicated on the document under WIPO Standard ST. 16 if possible. ⁶ Applicant is to place a check mark here if English language Translation is attached.

Subs	stitute for form 1449/PTO			Complete if Known		
				Application Number		
				Filing Date		
INFORMATION DISCLOSURE		First Named Inventor	RACZ, Patrick			
5	TATEMENT BY AP	'PLI	CANI	Art Unit		
	(Use as many sheets as ne	cessar	y)	Examiner Name		
Sheet	2	of	3	Attorney Docket Number	080379-000130US	

		U.S. PATENT DO	DCUMENTS	
Cite No.1	Document Number	Publication Date MM-DD-YYYY	Name of Patentee or Applicant of Cited Document	Pages, Columns, Lines, Where Relevant Passages or Relevant
	Number Kind Code ^{2 (# known)}			Figures Appear
BJ	US 6,574,643	06-03-2003	Walter et al.	
 BK	US 6,993,507	01-31-2006	Meyer et al.	
BL	US 6,999,936	02-14-2006	Sehr	
 BM	US 7,044,362	05-16-2006	Yu	
 BN	US 7,083,081	08-01-2006	McGee et al.	
 во	US 7,334,720	02-26-2008	Hulst et al.	
 BP	US 7,677,446	03-16-2010	Wise	
 BQ	US-2006/0249570	11-09-2006	Seifert et al.	
 BR	US-2008/0041938	02-21-2008	Wise	
BS	US 4,341,951	07-1982	Benton	
 ВΤ	US 5,226,145	07-06-1993	Moronaga et al.	

				FOREIGN I	PATENT DOCL	JMENTS		
Examiner Initials*	Cite No. ¹			Publication Date MM-DD-YYYY	Name of Patentee or Applicant of Cited Document	Pages, Columns, Lines, Where Relevant Passages or Relevant Figures Appear	T ⁶	
		Country Code ³	Number ⁴	Kind Code ⁵ (if known)				
	BU	EP	0 195 098		10-03-1990	FPDC, Inc.		
	BV	EP	0 542 298		04-22-1998	Hitachi, Ltd.		
	BW	EP	0 713 198	A2	05-22-1996	Nederland PTT		
	вх	EP	0 823 694	A1	02-11-1998	Citibank NA		
	BY	EP	0 843 449	A2	05-07-1998	Sunhawk Corp. Inc.		
	BZ	EP	0 914 001	A1	05-06-1999	Canal Plus SA		
	СА	JP	10-269291	А	10-09-1998	Sony Corp.		
	СВ	JP	11-212785	А	08-06-1999	Casio Comput. Co. Ltd.		
	сс	JP	11-213010	A	08-06-1999	Planet Computer:KK		
	CD	JP	11-272762	A	10-08-1999	Hitachi Ltd.		
	CE	JP	11-53184	A	02-26-1999	Seta:KK	Corresponds to US 6,018,720	
	CF	wo	98/19237	A1	05-07-1998	Schulumberger Technologies, Inc.		
	CG	wo	98/33343		07-30-1998	Sonera OY et al.		
	СН	wo	98/37526		08-27-1998	Mondex Int. Ltd.		

	Examiner Signature		Date Considered	
--	-----------------------	--	--------------------	--

¹EXAMINER: Initial if reference considered, whether or not citation is in conformance with MPEP 609. Draw line through citation if not in conformance and not considered. Include copy of this form with next communication to applicant. ¹ Applicant's unique citation designation number (optional). ² See Kind Codes of U.S. Patent Documents at <u>www.uspto.gov</u> or MPEP 901.04. ³ Enter Office that issued the document, by the two-letter code (WIPO Standard ST.3). ⁴ For Japanese patent documents, the indication of the year of the reign of the Emperor must precede the serial number of the patent document. ⁵ Kind of document by the appropriate symbols as indicated on the document under WIPO Standard ST. 16 if possible. ⁶ Applicant is to place a check mark here if English language Translation is attached.

Substitute	for form 1449/PTO			0	Complete if Known		
				Application Number			
INFO	RMATION DI	SCLOS	URE	Filing Date			
STA	FEMENT BY	APPLIC	ANT	First Named Inventor	RACZ, Patrick		
				Art Unit			
	(Use as many sheets as necessary)			Examiner Name			
Sheet	3	of	3	Attorney Docket Number	080379-000120US		

		NON PATENT LITERATURE DOCUMENTS	
Examiner Initials *	Cite No. ¹	Include name of the author (in CAPITAL LETTERS), title of the article (when appropriate), title of the item (book, magazine, journal, serial, symposium, catalog, etc.), date, page(s), volume-issue number(s), publisher, city and/or country where published.	T ²
	СІ		

Signature Considered	Examiner	Date	
		Considered	

*EXAMINER: Initial if reference considered, whether or not citation is in conformance with MPEP 609. Draw line through citation if not in conformance and not considered. Include copy of this form with next communication to applicant. ¹ Applicant's unique citation designation number (optional).² Applicant is to place a check mark here if English language Translation is attached.

.

			1		1	
		R UTILITY OR	Attorney Docket N	lumber	080379-000	000US
PATENT		LICATION	First Named Inven	itor	HULST, H	ermen-ard
(37 (CFR	1.63)		COMPL	ETE IF KNOWN	I
-		-	Application Number	er 10/	111,716	
Declaration Submitted	\bowtie	Declaration Submitted after Initial	Filing Date	Oct	ober 25, 2	000
With Initial OR		Filing (surcharge	Art Unit			
Filing		(37 CFR 1.16(e)) required)	Examiner Name			· · · · · · · · · · · · · · · · · · ·
As the below named	Invent	or. I beraby declare f	hat:			
My residence, mailing a	ddress,	and citizenship are as a	stated below next to my nai	me.		
I believe I am the origina	al and fi	rst inventor of the subje	ct matter which is claimed i	and for which a	patent is sought on	the Invention entitled
DATA STORAGE	E AND	ACCESS SYSTE	EMS			[
•						
		(Title of (he Invention)			
the specification of which		(Title of t	he Invention)			
the specification of which		(Title of t	he Invention)			
Is attached hereto		(Title of t	he Invention)			
_		(Title of t	he Invention)			
OR		10/25/00	he Invention)			
Is attached hereto		10/25/00	as United States App	kication Numbo,	or PCT International	
OR OR Was filed on (MM/D	מיזינים	n 10/25/00	as United States App		or PCT International	(if applicable).
Is attached hereto OR Was filed on (MM/D Indication Number	omm 0/11	n 10/25/00	as United States App	, ,,,,,,,,,,,,,,,,,,,,,,,,,,,,,,,,,,,,] (if applicable).
is attached hereto OR Was flied on (MMO plication Number return	0/11) 10/25/00 1,716 and v	as United States App	, ,,,,,,,,,,,,,,,,,,,,,,,,,,,,,,,,,,,,		
is attached hereto OR Image: Second Content of Content	DAYYY 0/11 reviewe	$\frac{10/25/00}{1,716}$ and v ad and understand the efferred to above.	as United States App was amended on (MM/DE contents of the above Ide	entified specific	cation, including th	d claims, as amond
I is attached hereto OR Was filed on (MM/D plication Number 1 ereby state that i have any amendment specificknowledge the duty to	DAYYY 0/11 reviewe ically re	10/25/00 1,716 and v ad and understand the afamed to above.	as United States App vas amended on (MM/DE contents of the above ide	entified specific	ation, including th 7 CFR 1.56. includ	e claims, as amend
I is attached hereto OR Was filed on (MM/D plication Number 1 ereby state that i have any amendment specificknowledge the duty to	0/11 reviewe ically re disclos	10/25/00 1,716 and v and understand the afferred to above. the information which is ation which became a	as United States App vas amended on (MM/DE contents of the above Ide material to patentability a vallable between the filing	entified specific	ation, including th 7 CFR 1.56. includ	e claims, as amend
is attached hereto OR was filed on (MMO plication Number any amendment specific knowledge the duty to rt applications, material emational filing date of	0/11 reviewe ically re disclos inform the con	10/25/00 1,716 and v and understand the aferred to above. we information which is ation which became a attinuation-in-part applie	as United States App was amended on (MM/DE contents of the above kd material to patentability a vallable between the filing cation.	D/YYYY) [entified specific as defined in 3 g date of the pri	cation, including th 7 CFR 1.56, includ for application and	e claims, as amend ling for continuation the national or PC
is attached hereto OR OR was filed on (MM/D plication Number 1 ereby state that i have any amendment specifi cknowledge the duty to rt applications, material emational filing date of ereby claim foreign priv- int breeder's rights cent	D/YYYY 0/11 reviewe ically re disclose informathe con	10/25/00 1,716 and v ad and understand the aformed to above. the information which is ation which became a attinuation-in-part applik mefits under 35 U.S.C a) or 365(a) of any P	as United States App vas amended on (MM/DE contents of the above ide material to patentability a valiable between the filing cation.	D/YYYY) entified specific as defined in 3 g date of the pri date of the pri 5(b) of any fore on which desk	cation, including th 7 CFR 1.56, includ for application and log application (s) mated at least on	e claims, as amend ing for continuation the national or PC for patent, inventor a country other that
is attached hereto OR OR was filed on (MM/D plication Number 1 ereby state that i have any amendment specifi cknowledge the duty to rt applications, material emational filing date of ereby claim foreign priv int breeder's rights cent ited States of America	0/11 reviewe ically re disclos inform the con ority be ifficate(i	10/25/00 1,716 and v ad and understand the afferred to above. the Information which is ation which became a tinuation-in-part applik inefits under 35 U.S.C s), or 365(a) of any P performed to above and have also is	as United States App was amended on (MM/DE contents of the above kd material to patentability a valiable between the filing cation. CT international applicati dentified below, by check	ovyyyy) entified specific as defined in 3 g date of the pri 5(b) of any fore ion which desig dag the box, ar	cation, including th 7 CFR 1.56, includ for application and eign application(s) insted at least one by foreign applicat	e claims, as amend ing for continuation the national or PC for patent, inventor e country other that on for patent, invertor
is attached hereto OR OR was filed on (MM/D plication Number 1 ereby state that i have any amendment specifi cknowledge the duty to rt applications, material emational filing date of ereby claim foreign priv- int breeder's rights cent ited States of America, plant breeder's rights cent	0/11 reviewe ically re disclos inform the con ority be ifficate(i	10/25/00 1,716 and v ad and understand the afferred to above. the Information which is ation which became a tinuation-in-part applik inefits under 35 U.S.C s), or 365(a) of any P performed to above and have also is	as United States App vas amended on (MM/DE contents of the above ide material to patentability a valiable between the filing cation.	ovyyyy) entified specific as defined in 3 g date of the pri 5(b) of any fore ion which desig dag the box, ar	cation, including th 7 CFR 1.56, includ for application and elgn application(s) insted at least one by foreign applicat	e claims, as amend ing for continuation the national or PC for patent, inventor e country other that on for patent, invertor
is attached hereto OR OR was filed on (MMO plication Number 1 ereby state that i have any amendment specific cknowledge the duty to rt applications, material emational filing date of ereby claim foreign priv- int breeder's rights cent ked States of America, plant breeder's rights con ty is claimed.	0/11 reviewe ically re disclos inform the con ority be ifficate(i	10/25/00 1,716 and v ad and understand the afferred to above. the Information which is ation which became a tinuation-in-part applik inefits under 35 U.S.C s), or 365(a) of any P performed to above and have also is	as United States App vas amended on (MM/DE contents of the above kd material to patentability a vallable between the filing cation. : 119(a)-(d) or (f), or 366 CT international application has dentified below, by check iternational application has	D/YYYY) entified specific as defined in 3 g date of the pri- 5(b) of any fore ion which desig ding the box, ar aving a filing da	cation, including th 7 CFR 1.56, includ for application and eign application (s) mated at least on by foreign application ate before that of t	e claims, as amend ing for continuation the national or PC for patent, inventor a country other that ion for patent, inver the application on v
is attached hereto OR OR was filed on (MM/D plication Number 1 ereby state that i have any amendment specific cknowledge the duty to rt applications, material emational filing date of ereby daim foreign pri- int breeder's rights cert ked States of America, plant breeder's rights co ority is daimed.	0/11 reviewe ically re disclos inform the con ority be ifficate(i	10/25/00 1,716 and v and and understand the aforred to above. the information which is ation which became a attinuation-in-part applik mefits under 35 U.S.C attinuation and have also is below and have also is te(s), or of any PCT in	as United States App was amended on (MM/DE contents of the above kd material to patentability a valiable between the filing cation. CT international applicati dentified below, by check	ovyyyy) entified specific as defined in 3 g date of the pri 5(b) of any fore ion which desig dag the box, ar	cation, including the 7 CFR 1.56, includ for application and eign application (s) mated at least on by foreign application to before that of the Certified	e claims, as amend ing for continuation the national or PC for patent, inventor a country other that ion for patent, inver the application on w Copy Attached?
is attached hereto OR OR was filed on (MM/D plication Number 1 ereby state that i have any amendment specific cknowledge the duty to rt applications, material emational filing date of ereby claim foreign priv- int breeder's rights cent ited States of America, plant breeder's rights co ority is claimed.	0/11 reviewe ically re disclos inform the con ority be ifficate(i) 10/25/00 1,716 and v ad and understand the aformed to above. the information which is ation which became a ation which becam	as United States App was amended on (MM/DE contents of the above kd material to patentability a valiable between the filing cation. CT international application dentified below, by check iternational application has Foreign Filing Date (MM/DD/YYY)	DYYYYY) entified specific as defined in 3 g date of the pri 5(b) of any fore ion which desig dag the box, ar aving a filing da Priority Not Claimed	cation, including the 7 CFR 1.56, includior for application and eign application (s) onated at least one by foreign application to before that of the Certified YES	e claims, as amend ing for continuation the national or PC for patent, inventor a country other that ion for patent, inver the application on w Copy Attached? NO
is attached hereto OR OR was filed on (MM/D plication Number 1 ereby state that i have any amendment specific cknowledge the duty to rt applications, material emational filing date of ereby daim foreign pri- int breeder's rights cert ked States of America, plant breeder's rights co ority is daimed.	0/11 reviewe ically re disclos inform the con ority be ifficate(i	10/25/00 1,716 and v and and understand the aforred to above. the information which is ation which became a attinuation-in-part applik mefits under 35 U.S.C attinuation and have also is below and have also is te(s), or of any PCT in	as United States App vas amended on (MM/DE contents of the above ide material to patentability a vallable between the filing cation. . 119(a)-(d) or (f), or 36t CT international application dentified below, by check iternational application ha	D/YYYY) entified specific as defined in 3 g date of the prior 5(b) of any fore ion which desig ding the box, ar aving a filing da	cation, including the 7 CFR 1.56, includ for application and eign application (s) mated at least on by foreign application to before that of the Certified	e claims, as amend ing for continuation the national or PC for patent, inventor e country other that ion for patent, inver the application on w Copy Attached? NO
is attached hereto OR OR was filed on (MM/D plication Number 1 ereby state that i have any amendment specific cknowledge the duty to rt applications, material emational filing date of ereby claim foreign priv- int breeder's rights cent ited States of America, plant breeder's rights co ority is claimed.	0/11 reviewe ically re disclos inform the con ority be ifficate(i) 10/25/00 1,716 and v ad and understand the aformed to above. the information which is ation which became a ation which becam	as United States App was amended on (MM/DE contents of the above kd material to patentability a valiable between the filing cation. CT international application dentified below, by check iternational application has Foreign Filing Date (MM/DD/YYY)	DYYYYY) entified specific as defined in 3 g date of the pri 5(b) of any fore ion which desig dag the box, ar aving a filing da Priority Not Claimed	cation, including the 7 CFR 1.56, includior for application and eign application (s) onated at least one by foreign application to before that of the Certified YES	e claims, as amend ing for continuation the national or PC for patent, inventor a country other that ion for patent, inver the application on w Copy Attached? NO
is attached hereto OR OR was filed on (MM/D plication Number 1 ereby state that i have any amendment specific cknowledge the duty to rt applications, material emational filing date of ereby claim foreign priv- int breeder's rights cent ited States of America, plant breeder's rights co ority is claimed.	0/11 reviewe ically re disclos inform the con ority be ifficate(i) 10/25/00 1,716 and v ad and understand the aformed to above. the information which is ation which became a ation which becam	as United States App was amended on (MM/DE contents of the above kd material to patentability a valiable between the filing cation. CT international application dentified below, by check iternational application has Foreign Filing Date (MM/DD/YYY)	D/YYYY) entified specific as defined in 3 g date of the pri 5(b) of any fore ion which desig ding the box, ar aving a filing da Priority Not Claimed	cation, including the 7 CFR 1.56, includior for application and eign application (s) onated at least one by foreign application to before that of the Certified YES	e claims, as amend ing for continuation the national or PC for patent, inventor e country other that ion for patent, inver the application on w Copy Attached? NO

[Page 1 of 2] Burden Hour Statement: This form is estimated to take 21 minutes to complete. Time will vary depending upon the needs of the individual case. Any comments on the amount of time you are required to complete this form should be sent to the Chief Information Officer, U.S. Patent and Trademark Office, Washington, DC 20231. DO NOT SEND FEES OR COMPLETED FORMS TO THIS ADDRESS. SEND TO: Assistant Commissioner for Patents, Washington, DC 20231.

ſ

PTO/358/01 (10-01) Approved for use through 10/31/2002, OMB 0651-0032 U.S. Patent and Trademark Office; U.S. DEPARTMENT OF COMMERCE Under the Paperwork Reduction Act of 1995, no parsons are required to respond to a collection of information unless it contains a velid OMB control number.

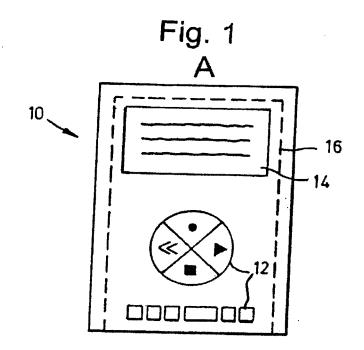
 $\left(\right)$

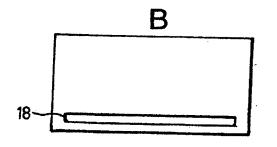
۰.

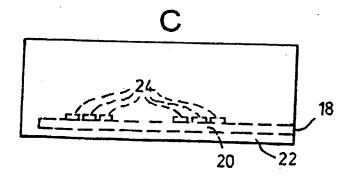
DECLARATIO	N — Utility	y or Desig	n Patent App	lication	
	er Number	20350	OR Correspon	ndence address below	
Name				ł. – – – – – – – – – – – – – – – – – – –	
Address				T	
City		Sta	te	ZIP	
Country	Telephone			Fax	
I hereby declare that all statements made belief are believed to be true; and further to like so made are punishable by fine of in	Country Telephone Fax I hereby declare that all statements made herein of my own knowledge are true and that all statements made on information and belief are believed to be true; and further that these statements were made with the knowledge that willful faise statements and the like so made are punishable by fine or imprisonment, or both, under 18 U.S.C. 1001 and that such willful faise statements may jeopardize the validity of the application or any patent issued thereon.				
NAME OF SOLE OR FIRST INVENTOR:		tion has been file	d for this unsigned inv	entor	
Hermen—ard Given Name (first and middle [if any])		HULST Family Name or Sumame	9	· · ·	
Inventor's Signature	w,			Date June 12th 2002	
Ansterdam Residence: City s	itate		Netherlands	Dutch Citizenship	
Van Tuyll van Serooskerkerweg Mailing Address	;75n ^s	÷			
Ansterdam	itate		1076 JG ZIP	Netherlands Country	
City S NAME OF SECOND INVENTOR:		tion has been file	d for this unsigned inv	entor	
Patrick Sandor Given Name (first and middle [if any])	/	RACZ Family Name	9		
Inventor's Signature				Dajs 12/5/02	
St. Heller, Jersey	state		Great Britain Country	GB Citizenship	
19 Royal Square Mailing Address				· · · · · · · · · · · · · · · · · · ·	
St. Heiler, Jersey	state		JE1 4WA ZIP	Great Britain Country	
Additional inventors are being named or		ental Additional Inve Page 2 of 2]	ntor(s) sheet(s) PTO/SB/02/	A attached hereto.	

SF 1340208 v1

Atty. Docket No.: 080379-000130US Applicant: Patrick RACZ et al. Title: DATA STORAGE AND ACCESS SYSTEMS Sheet 1 of 17







Atty. Docket No.: 080379-000130US Applicant: Patrick RACZ et al. Title: DATA STORAGE AND ACCESS SYSTEMS Sheet 2 of 17



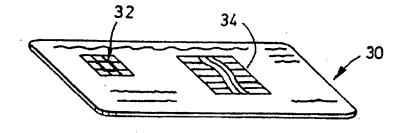
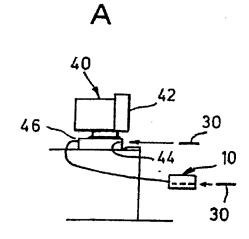
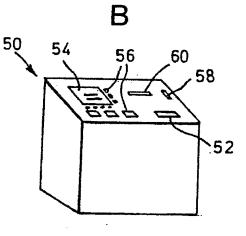


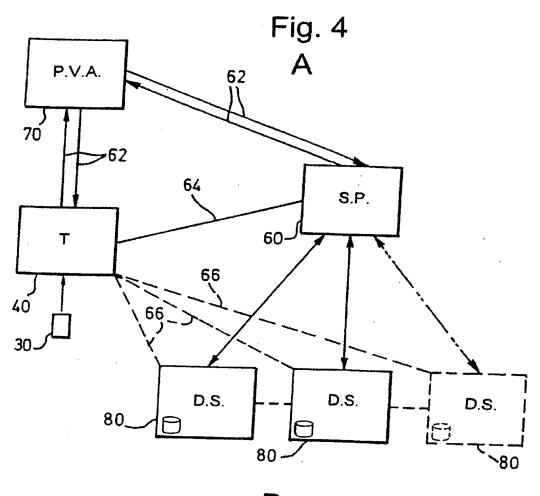
Fig. 3

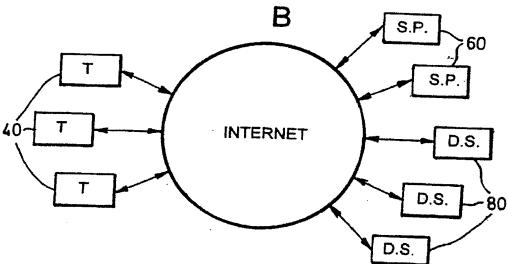




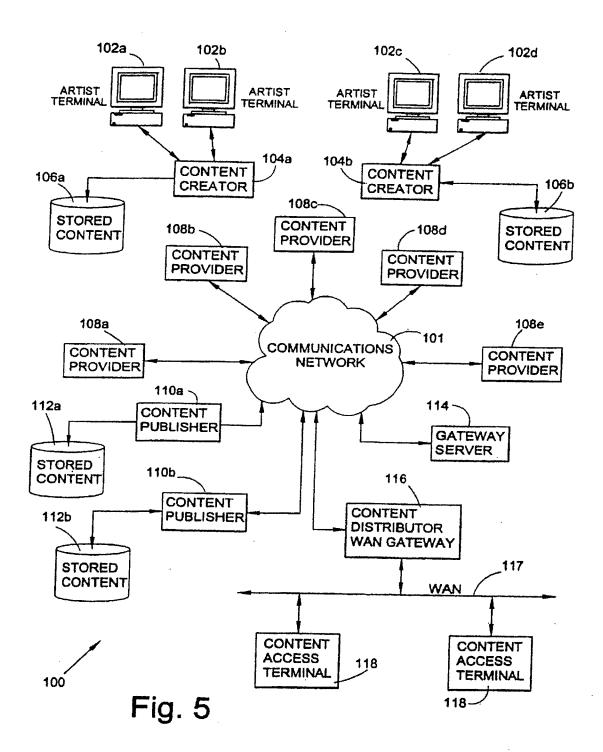
Page 00015

Atty. Docket No.: 080379-000130US Applicant: Patrick RACZ et al. Title: DATA STORAGE AND ACCESS SYSTEMS Sheet 3 of 17

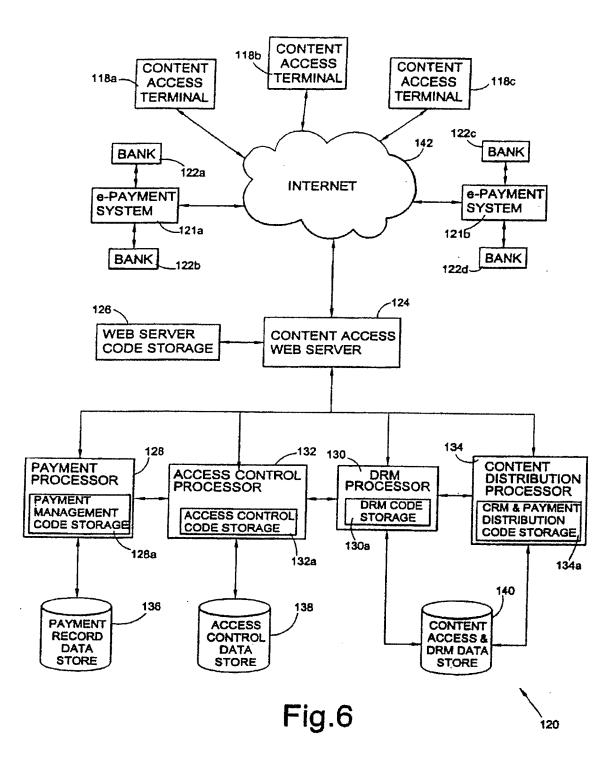




Atty. Docket No.: 080379-000130US Applicant: Patrick RACZ et al. Title: DATA STORAGE AND ACCESS SYSTEMS Sheet 4 of 17



Atty. Docket No.: 080379-000130US Applicant: Patrick RACZ et al. Title: DATA STORAGE AND ACCESS SYSTEMS Sheet 5 of 17



Atty. Docket No.: 080379-000130US Applicant: Patrick RACZ et al. Title: DATA STORAGE AND ACCESS SYSTEMS Sheet 6 of 17

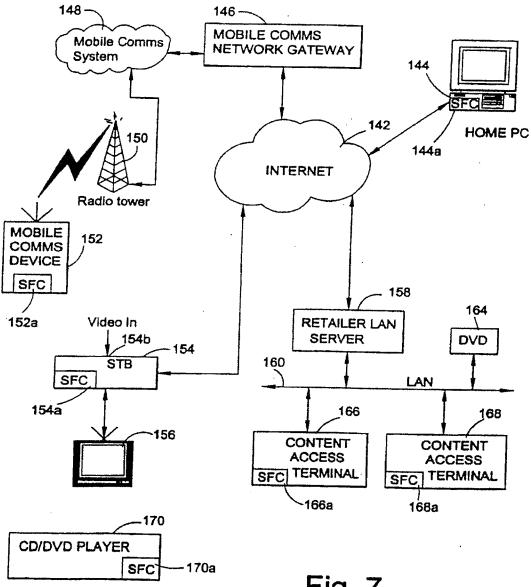
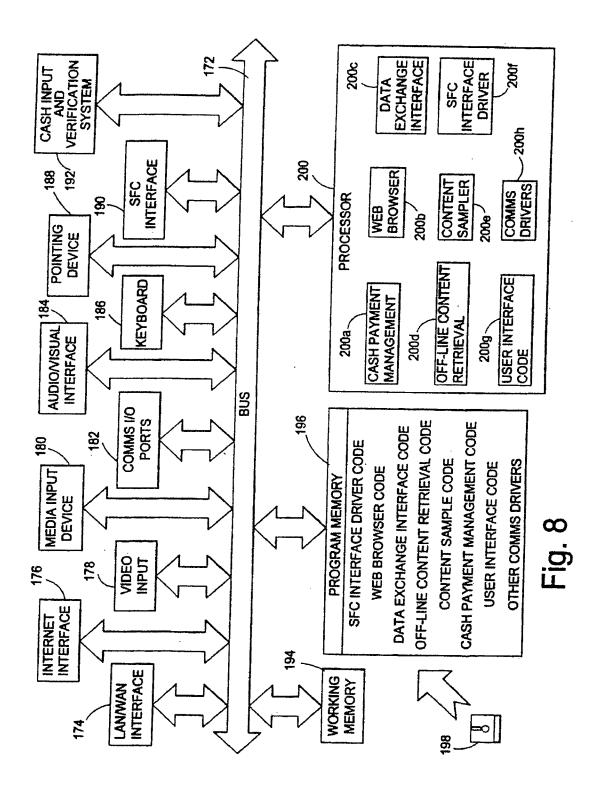
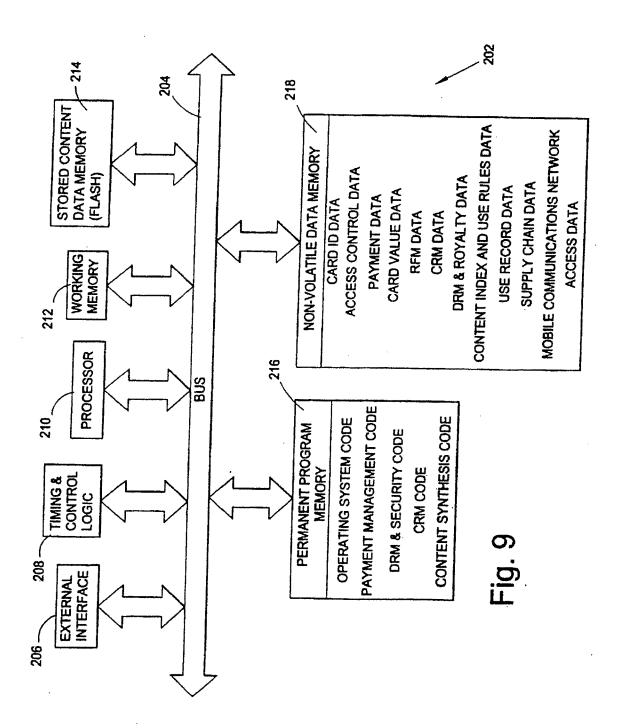


Fig. 7

Atty. Docket No.: 080379-000130US Applicant: Patrick RACZ et al. Title: DATA STORAGE AND ACCESS SYSTEMS Sheet 7 of 17

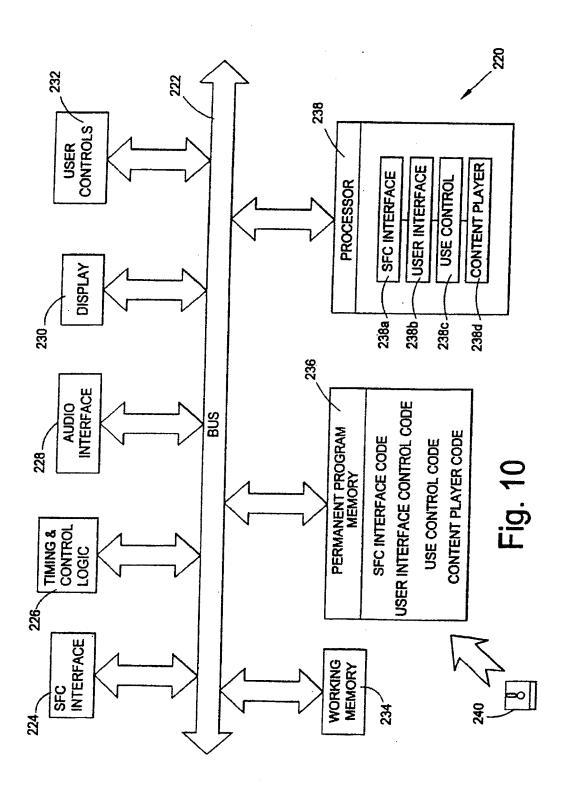


Atty. Docket No.: 080379-000130US Applicant: Patrick RACZ et al. Title: DATA STORAGE AND ACCESS SYSTEMS Sheet 8 of 17



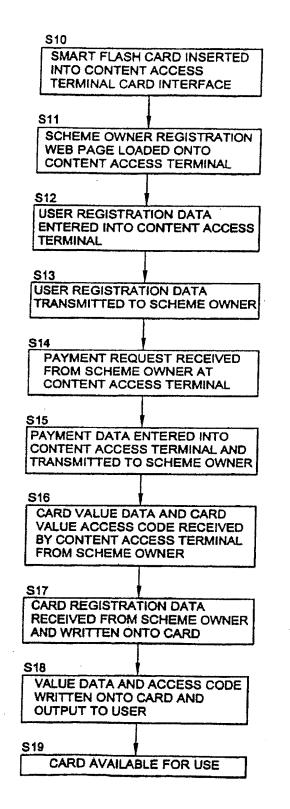
Page 00021

Atty. Docket No.: 080379-000130US Applicant: Patrick RACZ et al. Title: DATA STORAGE AND ACCESS SYSTEMS Sheet 9 of 17



Page 00022

Atty. Docket No.: 080379-000130US Applicant: Patrick RACZ et al. Title: DATA STORAGE AND ACCESS SYSTEMS Sheet 10 of 17



Page 00023

Fig11a

Atty. Docket No.: 080379-000130US Applicant: Patrick RACZ et al. Title: DATA STORAGE AND ACCESS SYSTEMS Sheet 11 of 17

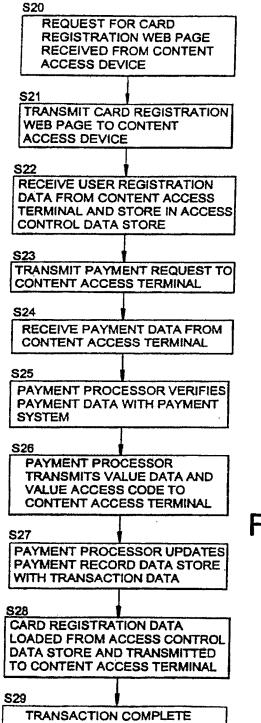
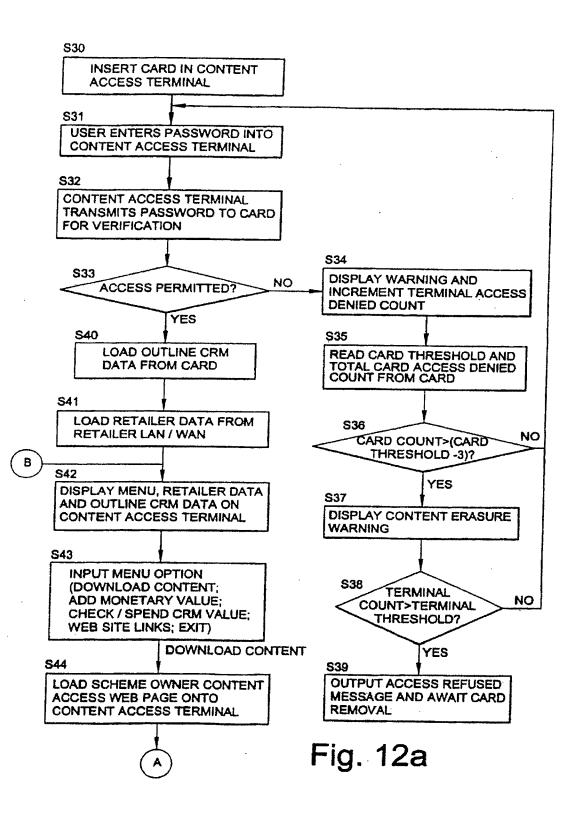


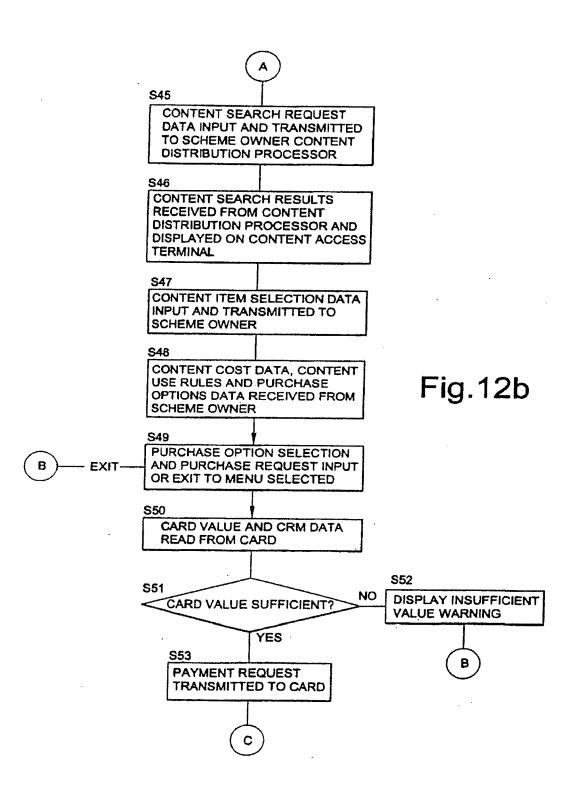
Fig.11b

Page 00024

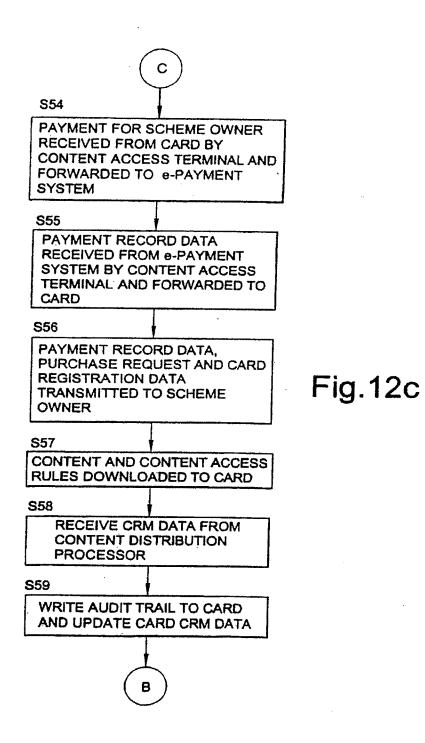
Atty. Docket No.: 080379-000130US Applicant: Patrick RACZ et al. Title: DATA STORAGE AND ACCESS SYSTEMS Sheet 12 of 17



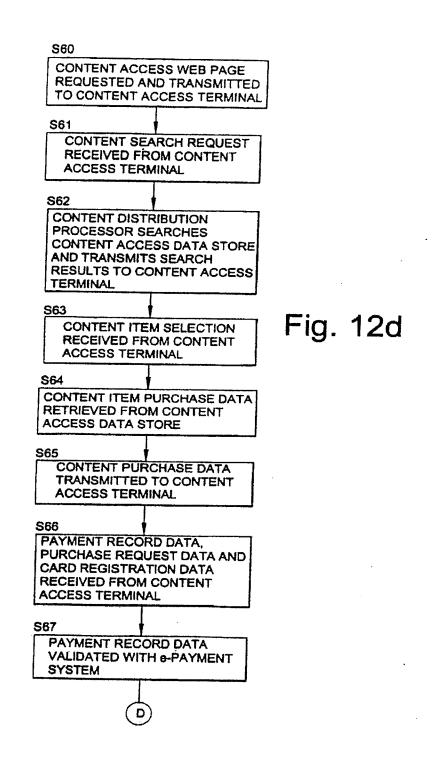
Atty. Docket No.: 080379-000130US Applicant: Patrick RACZ et al. Title: DATA STORAGE AND ACCESS SYSTEMS Sheet 13 of 17



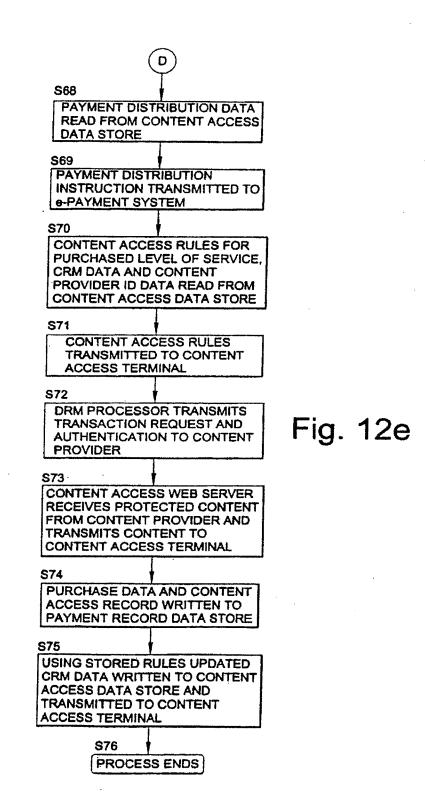
Atty. Docket No.: 080379-000130US Applicant: Patrick RACZ et al. Title: DATA STORAGE AND ACCESS SYSTEMS Sheet 14 of 17



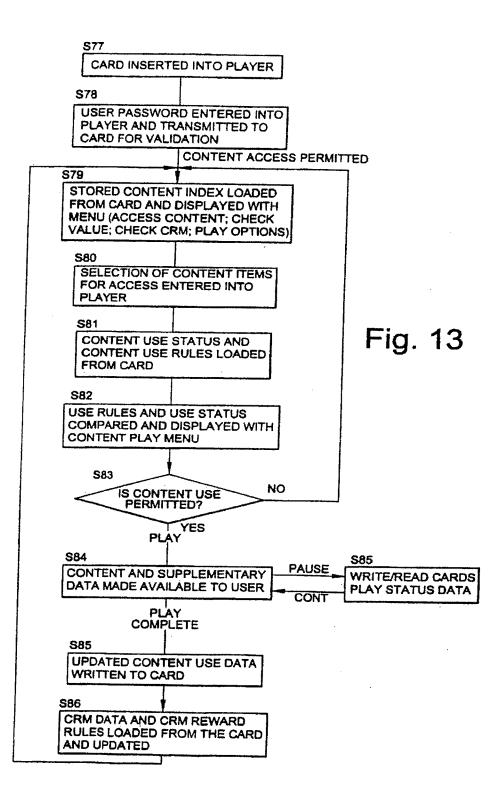
Atty. Docket No.: 080379-000130US Applicant: Patrick RACZ et al. Title: DATA STORAGE AND ACCESS SYSTEMS Sheet 15 of 17



Atty. Docket No.: 080379-000130US Applicant: Patrick RACZ et al. Title: DATA STORAGE AND ACCESS SYSTEMS Sheet 16 of 17



Atty. Docket No.: 080379-000130US Applicant: Patrick RACZ et al. Title: DATA STORAGE AND ACCESS SYSTEMS Sheet 17 of 17



Electronic Patent Application Fee Transmittal					
Application Number:					
Filing Date:					
Title of Invention:	DA	.TA STORAGE AND /	ACCESS SYSTEN	15	
First Named Inventor/Applicant Name:	Pa	trick RACZ			
Filer:	Jas	on Donald Lohr/Sc	ott Pugh		
Attorney Docket Number:	08	0379-000130US			
Filed as Small Entity					
Utility under 35 USC 111(a) Filing Fees					
Description		Fee Code	Quantity	Amount	Sub-Total in USD(\$)
Basic Filing:					
Utility filing Fee (Electronic filing)		4011	1	82	82
Utility Search Fee		2111	1	270	270
Utility Examination Fee		2311	1	110	110
Pages:					
Claims:					
Claims in excess of 20		2202	5	26	130
Independent claims in excess of 3		2201	1	110	110
Miscellaneous-Filing:					

Description	Fee Code	Quantity	Amount	Sub-Total in USD(\$)
Petition:				
Patent-Appeals-and-Interference:				
Post-Allowance-and-Post-Issuance:				
Extension-of-Time:				
Miscellaneous:				
	Tot	al in USD	(\$)	702

Electronic Acknowledgement Receipt				
EFS ID:	8813795			
Application Number:	12943847			
International Application Number:				
Confirmation Number:	4513			
Title of Invention:	DATA STORAGE AND ACCESS SYSTEMS			
First Named Inventor/Applicant Name:	Patrick RACZ			
Customer Number:	20350			
Filer:	Jason Donald Lohr/Scott Pugh			
Filer Authorized By:	Jason Donald Lohr			
Attorney Docket Number:	080379-000130US			
Receipt Date:	10-NOV-2010			
Filing Date:				
Time Stamp:	19:35:47			
Application Type:	Utility under 35 USC 111(a)			

Payment information:

Submitted with Payment	yes		
Payment Type	Deposit Account		
Payment was successfully received in RAM	\$702		
RAM confirmation Number	7260		
Deposit Account 201430			
Authorized User			
The Director of the USPTO is hereby authorized to charge indicated fees and credit any overpayment as follows:			
Charge any Additional Fees required under 37 C.F.R. Section 1.16 (National application filing, search, and examination fees)			
Charge any Additional Fees required under 37 C.F.R. Se	ction 1.17 (Patent application and reexamination processing fees)		

Charge any Additional Fees required under 37 C.F.R. Section 1.19 (Document supply fees)

Charge any Additional Fees required under 37 C.F.R. Section 1.20 (Post Issuance fees)

Charge any Additional Fees required under 37 C.F.R. Section 1.21 (Miscellaneous fees and charges)

File Listing: Document File Size(Bytes)/ Multi Pages **Document Description File Name** Number Message Digest Part /.zip (if appl.) 2475680 Specification_080379_000130U 1 Specification no 42 S.pdf 9079b1e750888ad7e82f6c5e7f9e8f3bbd0l 1563 Warnings: Information: 1045147 ApplicationDocs_080379_0001 2 yes 30 30US.pdf 7f66db175d0477c514a8fa45796326b38fd 34a8 Multipart Description/PDF files in .zip description **Document Description** End Start Transmittal of New Application 1 1 Application Data Sheet 2 4 **Miscellaneous Incoming Letter** 5 6 7 Information Disclosure Statement (IDS) Filed (SB/08) 11 Oath or Declaration filed 12 13 Drawings-only black and white line drawings 14 30 Warnings: Information: 38096 3 Fee Worksheet (PTO-875) fee-info.pdf no 2 16ec6f4e106f854286993d0a57b3642574f3 5611 Warnings: Information: Total Files Size (in bytes): 3558923

This Acknowledgement Receipt evidences receipt on the noted date by the USPTO of the indicated documents, characterized by the applicant, and including page counts, where applicable. It serves as evidence of receipt similar to a Post Card, as described in MPEP 503.

New Applications Under 35 U.S.C. 111

If a new application is being filed and the application includes the necessary components for a filing date (see 37 CFR 1.53(b)-(d) and MPEP 506), a Filing Receipt (37 CFR 1.54) will be issued in due course and the date shown on this Acknowledgement Receipt will establish the filing date of the application.

National Stage of an International Application under 35 U.S.C. 371

If a timely submission to enter the national stage of an international application is compliant with the conditions of 35 U.S.C. 371 and other applicable requirements a Form PCT/DO/EO/903 indicating acceptance of the application as a national stage submission under 35 U.S.C. 371 will be issued in addition to the Filing Receipt, in due course.

New International Application Filed with the USPTO as a Receiving Office

If a new international application is being filed and the international application includes the necessary components for an international filing date (see PCT Article 11 and MPEP 1810), a Notification of the International Application Number and of the International Filing Date (Form PCT/RO/105) will be issued in due course, subject to prescriptions concerning national security, and the date shown on this Acknowledgement Receipt will establish the international filing date of the application.

PATENT APPLICATION

DATA STORAGE AND ACCESS SYSTEMS

Inventors: Patrick RACZ, a citizen of United Kingdom, residing at Petit Alva, Rue de Petit Aleval, St. Peter, Jersey, JE3 7ET

> Herman-Ard HULST, a citizen of Netherlands, residing at 23 Tanza Road, Hampstead, London, NW3 2UA, United Kingdom

Assignee: Smartflash Technologies Limited 1070908 Palm Grove House, P.O. Box 438 Wickhams' Cay, Road Town Tortola, British Virgin Islands

Entity: Small

TOWNSEND and TOWNSEND and CREW LLP Two Embarcadero Center, Eighth Floor San Francisco, California 94111-3834 Tel: 925-472-5000

Attorney Docket No.: 080379-000130US Client Reference No.: PN759544USD

DATA STORAGE AND ACCESS SYSTEMS

CROSS-REFERENCES TO RELATED APPLICATIONS

- [0001] This application is a continuation of U.S. Patent Application No. 12/014,558, filed on
 January 15, 2008, which is a continuation of U.S. Patent Application No. 11/336,758, filed on
 January 19, 2006, now issued U.S. Patent Number 7,334,720; which is a continuation of U.S.
 Patent Application No. 10/111,716, filed on September 17, 2002, which application is a national
 stage application under 35 U.S.C. 371, claiming the priority of international PCT Application
 No. GB00104110, filed on October 25, 2000; which claims priority to UK Application No.
- 10 9925227.2, filed on October 25, 1999, each of which is incorporated by reference in its entirety for all purposes.

BACKGROUND OF THE INVENTION

- [0002] This invention is generally concerned with data storage and access systems. More particularly, it relates to a portable data carrier for storing and paying for data and to computer systems for providing access to data to be stored. The invention also includes corresponding methods and computer programs. The invention is particularly useful for managing stored audio and video data, but may also be applied to storage and access of text and software, including games, as well as other types of data.
- 20 **[0003]** One problem associated with the increasingly wide use of the internet is the growing prevalence of so-called data pirates. Such pirates obtain data either by unauthorized or legitimate means and then make this data available essentially world-wide over the internet without authorization. Data can be a very valuable commodity, but once it has been published on the internet it is difficult to police access to and use of it by internet users who may not even
- 25 realize that it is pirated. This is a particular problem with audio recordings, and, once the bandwidth becomes available, is also likely to be evident with video.

[0004] Over the past three or four years compressed audio sources have become increasingly widely available on web pages. One widely used audio data compression format is MP3 (MPEG - Audio Layer 3 of the MPEG1 compression algorithm), which is an internationally defined

standard including a definition of compressed audio information such as speech or music. It relies on psycho-acoustic properties of human hearing to achieve very large data compression factors. It is thus feasible to download usefully long passages of music in a practically convenient short time. Pirate data suppliers have not been slow to realize the potential of this,

5 and many unauthorized websites have sprung up offering popular music, including recent releases by world-famous bands. This has caused the recording industry considerable concern and there is an urgent need to find a way to address the problem of data piracy.

SUMMARY OF THE INVENTION

[0005] According to the present invention there is therefore provided a method of providing portable data comprising providing a portable data storage device comprising downloaded data storage means and payment validation means; providing a terminal for internet access; coupling the portable data storage device to the terminal; reading payment information from the payment validation means using the terminal; validating the payment information; and downloading data into the portable storage device from a data supplier.

15 **[0006]** Another aspect of the invention provides a corresponding mobile data retrieval device for retrieving and outputting data such as stored music and/or noise from the data storage device.

[0007] The payment validation means is, for example, means to validate payment with an external authority such as a bank or building society. The combination of the payment validation means with the data storage means allows the access to the downloaded data which is to be

- 20 stored by the data storage means, to be made conditional upon checked and validated payment being made for the data. Binding the data access and payment together allows the legitimate owners of the data to make the data available themselves over the internet without fear of loss of revenue, thus undermining the position of data pirates.
- [0008] A further advantage of the system is that it allows users under the age of 18 to make internet purchases. Currently internet users pay for goods and/or services by credit card. Since credit cards cannot legitimately be used by persons under the age of 18 (at least in the UK), a significant fraction of adventurous internet users are excluded from e-commerce, one of the most significant predicted uses of the internet. In one embodiment of the invention, however, the payment validation means comprises e-cash; that is, the payment validation means stores
- 30 transaction value information on a cash value of transactions validatable by the data storage means. In simple terms, the data storage means can be a card which is charged up to a desired

cash value (if necessary limited to a maximum value) at a suitable terminal. This might be an internet access terminal but could, more simply, be a device to accept the data storage card and to receive and count money deposited by the user to charge the card, writing update cash value information onto the card. More sophisticated ways of updating the cash value on the card are also possible, such as direct bank transfer. Since, with this type of embediment, the data storage

5 also possible, such as direct bank transfer. Since, with this type of embodiment, the data storage means is, essentially, precharged with cash rather than acting as a credit card, it can be used by young people without the risk of their incurring large debts.

[0009] In one embodiment the data storage means is powered by the retrieval device when it is connected to the device and retains a memory of the downloaded data when it is unpowered. This can be achieved by the use of Flash RAM or, more generally, any form of programmable read-only memory. Alternatively the data storage means may incorporate a rechargeable cell or capacitor and store information in battery backed-up static RAM.

10

[0010] The downloaded data may be entered into the data storage device by means of an interface such as a magnetically or capacitatively coupled connection or an optical connection,

- 15 but preferably the interface comprises contacts for direct electrical connection to the storage means. The payment validation means may likewise have one of a variety of interfaces but again preferably comprises a set of electrical contacts. The payment validation means could, however, comprise a magnetic or holographic data-strip such as is known for use with credit cards and phone cards. The interface to receive the downloaded data may be separate from the interface to
- 20 the payment validation means, to facilitate separate and simultaneous access to both these systems. In other embodiments a single interface may serve for both data storage and payment. Advantageously the payment validation means includes memory storing information to identify the person who is paying for the downloaded data.

[0011] For additional security the downloaded data may be encrypted. In this case data decryption may be necessary at some stage, either in the data storage means or in the retrieval device or in an information delivering apparatus such as a data access terminal. Alternatively the data decryption function can be shared amongst one or more of these devices. The skilled person will be aware of a range of suitable encryption/decryption techniques, including Pretty Good Privacy (Registered Trade Mark) and PKI (Public Key Infrastructure). Normally, when the

30 downloaded data is encrypted, a decryption key must be supplied. This can be generated

automatically by the data access terminal or data access service provider or it can be entered by the user into the data access terminal or into the mobile data retrieval device.

[0012] The data storage means and/or the retrieval device can be provided with access control means to prevent unauthorized access to the downloaded data. Additionally or alternatively, use

- 5 control means can be provided to stop or provide only limited access of the user to the downloaded data in accordance with the amount paid. These access and use control functions may in some embodiments be combined, permitted use controlling access or permitted access controlling use. Thus, for example, a complete set of data information relating to a particular topic, a particular music track, or a particular software package might be downloaded, although
- 10 access to part of the data set might thereafter be controlled by payments made by a user at a later stage. In this way, a user could pay to enable an extra level on a game or to enable further tracks of an album.

[0013] In embodiments where the access or use control means is responsive to the payment validation means, access or use control information may be stored with the downloaded data or in a separate storage area, for example in the payment validation means. The user's access to the downloaded data could advantageously be responsive to the payment validation means, for example, by means of a control line coupling the payment validation means with a memory access or decryption control element.

[0014] In one embodiment the data storage means comprises an electronic memory card or smart card and the mobile data retrieval device is provided with a slot to receive the card. Preferably the card is a push-fit within the retrieval device, and retention of the card may be effected by pressure from electrical interface connections and/or resilience of the housing, or by using a resilient retaining means. In a preferred embodiment the retrieval device includes an audio output and a display, to play a downloaded track and to show information about the track and/or an accompanying video.

25 and of an accompanying video.

15

[0015] To download data onto the data storage means the user can employ a data access terminal coupled to the internet. The terminal can directly validate payment; for example in the case of a smart card charged with electronic cash it can deduct a cash value from the card. Alternatively it can communicate with a bank or other financial services provider to control

30 payment. In a preferred embodiment, however, the terminal connects to a data access service provider which provides a portal to other sites and which validates payment and then forwards

data from a data supplier to the user's local access terminal. The data access service provider may alternatively forward payment validation information and/or information from the payment validation authority to the data supplier for control by the supplier of the data supplied. Thus, access to the payment validation system and/or data for downloading may be entirely controlled

5 by the data supplier.

> [0016] Data held on the data storage means may advantageously include data relating to the user's or payer's usage of the system. This information may include, for example, information on a user's spending pattern, information on data suppliers used and information on the downloaded data. This information may be accessed by the data supplier and/or data access

10

service provider and can be used for targeted marketing or loyalty-based incentive schemes such as air miles or the like.

The data access terminal may be a conventional computer or, alternatively, it may be a [0017]mobile phone. Wireless Application Protocol (WAP) and i-mode allow mobile phones to efficiently access the internet and this allows a mobile phone to be used to download data to the

data storage means, advantageously, directly. The data storage means can, if desired, incorporate 15 the functionality of a mobile phone SIM (Subscriber Identity Module) card, which cards already include a user identification means, to allow user billing through the phone network operator.

In a preferred embodiment the downloaded data is MP3 or other encoded audio data, [0018] but the system finds more general application for other data types. For example, download data can include software, and particularly games, share price information, current news information, 20 transport timetable information, weather information and catalog shopping information. The downloaded information may also include compressed video data. The storage capacity of the data storage means is adaptable to suit the type of data intended to be downloaded; for example, 32 megabytes is sufficient for CD quality music, but for video it is preferable that the data storage means has a capacity of 128 megabytes or greater.

25

In another aspect, the invention provides a portable data carrier comprising an interface [0019] for reading and writing data from and to the carrier; non-volatile data memory, coupled to the interface, for storing data on the carrier; non-volatile payment data memory, coupled to the interface, for providing payment data to an external device.

[0020] These features allow the data carrier to store both payment data and content data, thus providing the advantages outlined above. Depending upon the payment system used, the payment data memory may also store code for validating or confirming a payment to an external payment system. The payment data will normally be linked to a card or card holder

- 5 identification data for payment by the card holder. The non-volatile memory ensures that stored content and payment data is retained in the data carrier when the data carrier is not receiving power from an external source. Thus "non-volatile" encompasses, for example, low-power memory whose contents are retained by a battery back-up system. In one embodiment the payment data memory comprises EEPROM and the content data memory comprises Flash
- 10 memory, but other types of content data memory, such as optical, for example, holographic, data memory can also be used. The data carrier may also be integrated into other apparatus, such as a mobile communications device.

[0021] Preferably, the portable data carrier further comprises a program store for storing code implementable by a processor; and a processor, coupled to the content data memory, the payment data memory, the interface and to the program store for implementing code in the program store, wherein the code comprises code to output payment data from the payment data memory to the

interface and code to provide external access to the data memory.[0022] Normally, the (content) data memory allows both write and read access for both storing

15

and retrieving data, but in some embodiments the content data memory may be read-only
 memory (ROM). In such embodiments, content may be pre-loaded onto the carrier and payment may then be made for permission to access the pre-loaded data.

[0023] Preferably, the data carrier also stores a record of access made to the content data and updates this in response to external access, preferably read access, made to the data memory. The carrier may also store content use rules pertaining to allowed use of stored data items. These

- 25 use rules may be linked to payments made from the card to provide payment options such as access to buy content data outright; rental access to content data for a time period or for a specified number of access events; and/or rental/purchase, for example where rental use is provided together with an option to purchase content data at the reduced price after rental access has expired.
- 30 **[0024]** Thus where the data carrier stores, for example, music, the purchase outright option may be equivalent to the purchase of a compact disc (CD), preferably with some form of content

copy protection such as digital watermarking. In this example, the rental or subscription payment option may be a pay-per-play option, and with this option payment may either be before or after access to the stored data so that the carrier may operate in either a debit or credit payment mode.

- 5 **[0025]** The portability of the data carrier potentially allows it to be used to access content or, in the example, play music without the need to be linked to a communications system or to be online to the internet. By providing a use record memory on the data carrier, use of the stored data can be tracked while off-line and then any necessary payment can be made when the data carrier is next coupled to a communication system. This allows the data carrier to operate in a credit
- 10 mode. In a debit mode, the additional storage of use rules facilitates the regulation of access to content data stored on the carrier without the need for further exchange of payment/use data with an external system to validate the use.

[0026] By combining digital rights management with content data storage using a single carrier, the stored content data becomes mobile and can be accessed anywhere while retaining

- 15 control over the stored data for the data content provider or data copyright owner. Preferably, the data carrier also stores access control data, such as a user ID and a password, as the stored data may be valuable. The access control data may be combined with access control to the payment data, which is typically by means of a PIN (Personal Identification Number) to simplify access to valued content stored on the carrier.
- 20 **[0027]** In one embodiment the stored content data is encrypted and a unique password or PIN and/or biometric data is required for decryption. The data carrier may be arranged so that the content is erased after a predetermined number of incorrect access attempts. Additionally or alternatively, a permanently stored flag may be set and/or a hardware modification (such as a fusable link) may be made to prevent the data carrier from functioning for further data
- 25 storage/retrieval. Preferably, however, access to any stored value/payment data is nevertheless retained.

[0028] Supplementary data may also be stored on the carrier in association with stored content data. This supplementary data may comprise customer reward management data and/or advertising data. The supplementary data may comprise a pointer to an external data source

30 from which data is downloaded either to the data carrier or to a data access device or content

7 '

player, so that advertising or other data can be displayed when reviewing or accessing the stored content.

[0029] Additional data security and/or a mechanism for rewarding operators at different levels in the data supply chain may be provided using a content synthesis function. The content

- 5 synthesis function combines partial content information from two or more sources to provide content data items for storage and/or output. Thus, for example, a first percentage of a content data item could be provided by a content retailer, while a remaining percentage could be provided by an on-line data supplier. This would provide an incentive for a user to register with a content retailer or distributor as well as with an on-line system owner and so could encourage
- 10 the use of existing retailers and could provide a mechanism for paying commission to such retailers. The two portions of data combined to provide a content data item could comprise encryption data and a key but preferably comprise separate parts of a complete data item, for example, least significant bits and most significant bits or high frequencies and low frequencies (for audio). This arrangement also facilitates customer reward and loyalty management.

15 [0030] In one embodiment the data carrier further comprises memory for storing data for accessing a mobile communications network, for example to receive content data over the network. For such an embodiment, the data carrier may replace a SIM (Subscriber Identity Module) card in a mobile communications device, thus providing a single card for both network access and valued content retrieval and storage. Additionally or alternatively the card may also 20 store the web address of a data supplier from whom data may be downloaded onto the carrier.

The data memory for storing content data may be optic, magnetic or semiconductor [0031] memory, but preferably comprises Flash memory. Preferably, the data memory has a large capacity for storing large data files such as compressed video data. Preferably, the data memory is partitioned for lock access, that is, for read and/or write access to blocks of, for example, 1K,

- 25 4K, 16K or 64K databytes for faster data access, particularly where the stored content data will normally be accessed serially, as is normally the case with audio and video data. Preferably the card is configured as an IC card or smart card and has a credit card-type format, although other formats such as the "memory stick" format may also be used. This provides a small and convenient portable format and facilitates removable interfacing with a variety of devices.
- 30 The invention also provides a related method of controlling access to data on a data [0032] carrier, the data carrier comprising non-volatile data memory and non-volatile parameter

memory storing use status data and use rules, the method comprising receiving a data access request; reading the use status data and use rules from memory; and evaluating the use status data using the use rules to determine whether access to the stored data is permitted.

[0033] According to another aspect of the invention, there is provided a computer system for providing data to a data requester, the system comprising a communication interface; a data access data store for storing records of data items available from the system, each record comprising a data item description and a pointer to a data provider for the data item; a program store storing code implementable by a processor; a processor coupled to the communications interface, to the data access data store, and to the program store for implementing the stored

10 code, the code comprising code to receive a request for a data item from the requester; code to receive from the communications interface payment data comprising data relating to payment for the requested data item; code responsive to the request and to the received payment data, to read data for the requested data item from a content provider; and code to transmit the read data to the requester over the communications interface.

15 **[0034]** The computer system is operated by a data supplier or data supply "system owner" for providing content data to the data carrier described above. The payment data received may either be data relating to an actual payment made to the data supplier, or it may be a record of a payment made to an e-payment system relating either to a payment to the data supplier, or to a payment to a third party. The data from the content provider, preferably without permanent

20 (local) storage of the forwarded data, improves data security as the content provider retains control over a content data item, and the data supplier, a copy of a data item, is unable to supply data for the item without the content provider's assistance. The computer system may provide temporary storage for a requested data item, for example using a disk cache, but preferably the computer system does not store a complete data item, even temporarily.

25 **[0035]** Preferably, the computer system includes payment distribution information so that when payment is made for a data item, the payment can be distributed for reimbursing royalties and making other payments. Typically a large fraction of the payment for a data item will be transferred to a copyright owner or "content provider" for the item while smaller payments will go to the artist and/or publisher and/or retailer/distributor. Payment may be made directly by the

30 computer system to the computer systems of other relevant parties using, for example, a signature-transporting type e-payment system. Alternatively, the computer system can issue

appropriate instructions to a third party e-payment system for making the transfers. The computer system allows automatic distribution of payments either before, during or after content data download, or after content data access by a user. Instructions for distributing the payments may be issued substantially simultaneously, thereby avoiding long delays in the payment of some parties; for example, it can presently take a year or more for an artist generating content to be

5

paid by conventional methods.

[0036] Preferably, the computer system also stores content data item access rule data, for downloading in association with a content data item. The rule data may be stored by a content provider but is preferably held by the computer system, and links a content identifier with an

- 10 access rule, typically based upon a required payment value, as outlined above in the context of the data carrier. Normally, each content data item will have an associated access rule, but a single rule may apply to a large number of data items. The computer system also, preferably, stores requester reward data for customer reward/loyalty management. This data may again comprise one or more rules linking a payment value and/or content data item type to a specified
- 15 reward, such as a number of air miles or retailer value points. The computer system preferably also keeps a record of an identified user's or data's carriers content item downloads and payments for market research purposes.

[0037] The computer system, in one embodiment, also stores access control data, such as an access request identity and password which can be employed, for example, to create an extranet of system users, which again can be linked to stored access record data for marketing purposes. When further linked to content item type data, such an arrangement can be used to construct a club of users of content data items of a particular type, for example country and western or rock and roll music. As described in connection with the portable data carrier, the computer system may also comprise content synthesis code for additional data security and for more secure

25 management of payment distributions.

[0038] The invention also provides a related method of providing data to a data requester comprising receiving a request for a data item from the requester; receiving payment data from the requester relating to payment for the requested data; reading the requested data from a content provider responsive to the received payment data; and transmitting the read data to the requester.

30

[0039] According to a further aspect of the present invention, there is provided a data access terminal for retrieving data from a data supplier and providing the retrieved data to a data carrier, the terminal comprising a first interface for communicating with the data supplier; a data carrier interface for interfacing with the data carrier; a program store storing code implementable by a

5 processor; and a processor, coupled to the first interface, to the data carrier interface and to the program store for implementing the stored code, the code comprising: code to read payment data from the data carrier and to forward the payment data to a payment validation system; code to receive payment validation data from the payment validation system; code responsive to the payment validation data to retrieve data from the data supplier and to write the retrieved data into

10 the data carrier.

[0040] This terminal can be used for retrieving data from the above-described computer system and for downloading the retrieved data to the above-described portable data carrier. As with the data supply computer system, it is preferable that there is no (local) storage of content item data forwarded from the data supplier to the data carrier. The data access terminal is not

15 restricted to use with the above-described status supplier and could, for example, retrieve data for downloading to the data carrier from a local data source, such as a CD (Compact Disc) or DVD (Digital Versatile Disc), or from a third party such as a cable TV company.

[0041] The terminal reads payment data from the data carrier and transmits this to a payment validation system for validating the data and authorizing the payment. This may be part of the data supplier's computer system or it may be a separate system such as an e-payment system. Thus, the terminal operates with a data carrier storing payment (validation) data and, in some embodiments, additional payment validation code for validating payment to the payment validation system. Again, the terminal is preferably configured to provide a data item use rule to the carrier in conjunction with a data item. As before, the data item use rule will normally be

- 25 dependent upon payment value information embodied in the payment data read from the data carrier. The terminal is preferably also configured for user input of access control data. This access control data may be forwarded to the data carrier for access permission verification and/or it may be passed to the data supplier computer system for a similar purpose. The terminal may be configured to warn a user of content access or data carrier function inhibition after a
- 30 predetermined number of access requests have been refused. The terminal may also incorporate content synthesis code as described above.

[0042] The terminal may comprise code to output supplementary data when downloading data to the data carrier. Identity data on the data carrier can be used to retrieve the supplementary data, or a pointer to the supplementary data, from the data supplier computer system, or the supplementary data or a pointer thereto can be retrieved directly from the data carrier.

- 5 Preferably, however, identification data on the card is used to retrieve characterizing data such as card user preference data from the data supplier computer system, and this characterizing data is then used by the terminal to retrieve and output supplementary data to a terminal user. When the terminal is associated with a contact distributor or retailer, the supplementary data may be retrieved over a network associated with the retailer/distributor such as a local area network
- 10 (LAN), wide area network (WAN) or extranet.

[0043] The invention also provides a method of providing data from a data supplier to a data carrier, the method comprising reading payment data from the data carrier; forwarding the payment data to a payment validation system; retrieving data from the data supplier; and writing the retrieved data into the date carrier.

- 15 **[0044]** The payment validation system may be part of the data supplier's computer systems or it may be a separate e-payment system. In one embodiment the method further comprises receiving payment validation data from the payment validation system; and transmitting at least a portion of the payment validation data to the data supplier. Alternatively the payment validation system may comprise a payment processor at the data supplier or at a destination
- 20 retrieved from the data supplier. The payment processor may also provide payment distribution data for distributing a payment represented by the payment data.

[0045] In a further aspect, the invention provides a data access device for retrieving stored data from a data carrier, the device comprising a user interface; a data carrier interface; a program store storing code implementable by a processor; and a processor coupled to the user interface, to

- 25 the data carrier interface and to the program store for implementing the stored code, the code comprising code to retrieve use status data indicating a use status of data stored on the carrier, and use rules data indicating permissible use of data stored on the carrier; code to evaluate the use status data using the use rules data to determine whether access is permitted to the stored data; and code to access the stored data when access is permitted.
- 30 **[0046]** The data access device uses the use status data and use rules to determine what access is permitted to data stored on the data carrier. As described above, the use rules will normally be

dependent upon payments made for data stored on the data carrier, but may also comprise access control employing a user identification and password. Since a single data carrier may have more than one user, the use status and use rules may be selected dependent upon a user identity. The data access device may also be configured to present supplementary data when presenting the

5

content data, retrieved as described above, from the card, from a remote computer system or from some other source such as a cable TV network or off-air.

[0047] The invention also provides a related method of controlling access to data from a data carrier, comprising retrieving use status data from the data carrier indicating past use of the stored data; retrieving use rules from the data carrier; evaluating the use status data using the use rules to determine whether access to data stored on the carrier is permitted; and permitting access

10

[0048] According to a further aspect of the invention there is provided a data access system comprising a data supply computer system for forwarding data from a data provider to a data access terminal; an electronic payment system for confirming an electronic payment; a data

to the data on the data carrier dependent on the result of said evaluating.

15 access terminal for communicating with the data supply system to write data from the data supply system onto a data carrier; and a data carrier for storing data from the data supply system and payment data; wherein data is forwarded from the data provider to the data carrier on validation of payment data provided from the data carrier to the electronic payment system.

[0049] In a further aspect of the invention, there is provided a portable data carrier comprising an interface for sending and receiving data from and to the carrier; non-volatile data memory, coupled to the interface, for storing data on the carrier; and a digital rights management processor for controlling access to the stored data.

[0050] In a further aspect of the invention, there is provided a portable data carrier comprising an interface for sending and receiving data from and to the carrier; non-volatile data memory,

25 coupled to the interface, for storing data on the carrier; and an access control processor; wherein the data memory is partitioned as data blocks and the access control processor controls external access to the data blocks.

[0051] In a further aspect of the invention, there is provided a computer system for providing data to a data requester, the system comprising a communication interface; a data access data
30 store for storing records of data items available from the system, each record comprising a data

item description and a resource locator; a data provider for the data item; a program store storing code implementable by a processor; a processor coupled to the communications interface, to the data access data store, and to the program store for implementing the stored code, the code comprising code to receive a request for a data item from the requester to receive from the

5 communications interface payment data comprising data relating to payment for the requested data item; code, responsive to the request and to the received payment data, to output the item data to the requester over the communication interface; wherein said data access data store further comprises payment distribution information indicating to whom payments should be made for a data item; and further comprising code to output payment data for a data item for making payments for the item when the item is supplied to a requester.

10

In a further aspect of the invention, there is provided a computer system for providing [0052] data to a data requester, the system comprising a communication interface; a data access data store for storing records of data items available from the system, each record comprising a data item description and a printer location data identifying an electronic address for a provider for

- 15 the data item; a program store storing code implementable by a processor; a processor coupled to the communications interface, to the data access data store, and to the program store for implementing the stored code, the code comprising code to receive a request for a data item from the requester to receive from the communications interface payment data comprising data relating to payment for the requested data item; code responsive to the request and to the
- 20 received payment data to output the item data to the requester over the communication interface; wherein the data access data store further comprises data item access rule data for output to the requester with a data item; and further comprising code to select access rule data for output with a data item in response to the payment data.

In a yet further aspect of the invention, there is provided a method of providing data to [0053] 25 a data requester comprising receiving a request for a data item from the requester; receiving payment data from the requester relating to payment for the requested data; transmitting the requested data to the requester; reading payment distribution information from a data store; and outputting payment data to a payment system for distributing the payment for the requested data.

[0054] In a still further aspect of the invention, there is provided a method of providing data to 30 a data requester comprising receiving a request for a data item from the requester; receiving payment data from the requester relating to payment for the requested data; transmitting the

requested data to the requester; and transmitting data access rule data to the requester with the read data.

[0055] These and other aspects of the invention will now be further described, by way of example only, with reference to the accompanying figures.

[0056] Figure 1 shows a data access device a) from the top; b) from the front; and c) from the side;

BRIEF DESCRIPTION OF THE DRAWINGS

- [0057] Figure 2 shows, conceptually, a portable data carrier;
- [0058] Figures 3a and b show exemplary data access terminals;
- 10 **[0059]** Figures 4a and b show, respectively, a logical signal path between elements of a conceptual data access system; and a physical representation of a conceptual data access system;
 - [0060] Figure 5 shows a content provision system;

5

- [0061] Figure 6 shows a data supply computer system;
- [0062] Figure 7 shows a variety of data access terminals;
- 15 **[0063]** Figure 8 shows a schematic diagram of components of a data access terminal;
 - [0064] Figure 9 shows a schematic diagram of components of a data carrier;
 - [0065] Figure 10 shows a schematic diagram of components of a data access device;
 - [0066] Figures 11a and 11b are flow diagrams of a data carrier registration process;
 - [0067] Figures 12a-c and 12d-e show, respectively, a flow diagram of data access using a data
- 20 access terminal; and a flow diagram of data supply using a data supply computer system; and

[0068] Figure 13 shows a flow diagram of data retrieval using a data access device.

DETAILED DESCRIPTION

[0069] Referring to Figure 1, this shows a data access device for playing MP3 audio (10) with operator controls (12) and LCD display (14). The outline of a smart card data storage device is

- 25 shown at (16). The operator controls allow a user to select and play tracks, while track information and still or video images are provided on display (14). A slot (18) is provided in the front of the device to receive a smart card-type data storage means. This smart card occupies
 - 15

space (20) and interfaces with resilient contacts (24); it is held in the data retrieval device against the contacts, by resilient housing element (22).

[0070] Referring now to Figure 2, this shows a portable data carrier (30) suitable for use with the device of Figure 1. The data storage means is based on a standard smart card; it is plastic,

about the size of a standard credit card, and has some flexibility. On the card (30) are two sets of 5 contacts, contacts (32) for interfacing with the payment validation means and contacts (34) for interfacing with the memory for storing downloaded data (although in other embodiments, a single set of contacts may be used for both). The surface of the card can be embellished with suitable graphics.

- 10 [0071] In one embodiment the smart card retains all its useable functionality as specified for standard Electronics Point of Sale Systems (EPOSS) and, if desired, the memory for storing the downloaded data can be electrically separate from this. However, it may be preferable to provide interaction between the standard smart card device and the data memory in order to accomplish the access control/decryption functions described above.
- 15 Referring now to Figure 3, an example of a data access terminal is shown at (40). This [0072] has a screen (42) and a slot (44) to receive the data carrier (30). Alternatively the data carrier may interface to the terminal via the data access device (10) and an interface (46) to the terminal (40). In Figure 3b a dedicated terminal (50) has a slot (52) to receive the data carrier, a display (54) and controls (56). Coins can be inserted into the terminal at (58) and notes at (60) to charge 20 the data carrier with cash.

Referring now to Figure 4a, this illustrates conceptually the logical connections and [0073] data flow between data processing systems involved in payment validation, and data download to the carrier (30). A user connects the data carrier (30) to terminal (40) and logs on to a data web page of data supply service provider (60). Either terminal (40) or service provider (60) then

25 communicates via data paths (62) with a payment validation authority (70) to check and authorize the user's or payer's payment. In the case of electronic cash the terminal (40) may immediately validate the payment information, updating the service provider and/or payment validation authority (70) at a later stage. The logical connection (64) between the terminal and the service provider is preferably made over the internet.

[0074] The service provider may provide a direct portal to data providers (80) or may collect information from data suppliers (80) and provide a "front end" to present data from the suppliers to the terminal user. Alternatively, data supply service provider (60) may regulate direct access between terminal (40) and data providers (80), as shown by links (66), by communicating with

5 the terminal and the data providers to provide communication regulation information to, for example, instruct data suppliers about what information the user of terminal (40) should have access to.

[0075] In a preferred embodiment, service provider (60) pays royalties at an agreed rate - for example, 10 pence per track or 10 pence per minute - to a computer system owned by a company or entity in the recording industry, such as a content provider or copyright owner, a content publisher or a content creator, and the user of terminal (40) effectively pays the service provider. Billing can also be regulated by bandwidth and/or data download time.

10

20

[0076] Preferably the service provider (60) monitors the user's access to the system and either stores or forwards to data providers (80), or downloads to the data carrier (30), usage

15 information. In a preferred embodiment the service provider sends information via terminal (40) to data carrier (30) which can be used to determine incentives to be provided to users of the system.

[0077] Figure 4b shows a conceptual physical configuration of the system of Figure 4a in which a plurality of terminals (40), a plurality of service providers (60) and a plurality of data providers (80) all interact via the internet. The physical embodiment of the system is not critical and a skilled person will understand that the terminals, data processing systems and the like can all take a variety of forms.

[0078] Referring now to Figure 5, this shows a conceptual illustration of a content provision system 100. Content creators 104a, b generate or receive content data from artist terminals 102ad and store content data in databases 106a, b. The content data stored in databases 106a, b may comprise audio data, such as music, video data, such as films or TV programs, text, such as literary works, software, such as games software, or other data. Content creators 104a, b are coupled to communications network 101 for communicating created content data over the network. Also coupled to communications network 101 are content publishers 110a and 110b,

30 each of which is coupled to an associated stored content database, 112a and 112b respectively. The content publishers make their stored content available for controlled access using

communications network 101. In some instances, for example where the content data comprises computer games, the functions of content creator and content publisher may be provided by a single entity. Also although conceptually illustrated as blocks in Figure 5, the content creator and content publisher typically each comprise a client server computer network.

5 **[0079]** The communications network 101 is typically a private communications network, such as an extranet, with security controlled access to entities connected to the network. Physically the network may comprise an internet protocol network or it may comprise, or consist of, dedicated point-to-point links. Thus, for example, a content creator 104 may be directly linked to a content publisher 110 and/or to other entities shown in Figure 5 such as a content provider or 10 content distributor.

[0080] The content provision system includes a plurality of content providers 108a-e, each coupled to the communications network 101. In the illustrated system, the content providers own copyright in stored content data accessible over communications network 101 and may, in practice, also perform a content publication function. Five content providers own the copyright in over 80% of all world-wide music sales. The content providers are coupled to stored content

databases 106 and 112 via communications network 101, for supplying stored content data.

15

30

[0081] A gateway server 114 is also coupled to communications network 101 to link the communications network to other networks such as the internet and/or mobile communications networks. Gateway server 114 provides security and access control functions and firewalls. A

- 20 second gateway, content distributor WAN gateway 116, is also shown attached to communications network 101. This provides similar security and firewall functions and coupled communications network 101 to distributor WAN (wide area network) 117. Gateway 116 has logical access to one or more of a content creator, content publisher and content provider for accessing stored content data. Content distributor gateway 116 may be owned by a chain of
- 25 record stores and provide content access terminals 118, coupled to WAN 117, in separate retail outlets. Content access terminals 118 have access, via gateway 116, to stored content accessible over communications network 101.

[0082] Referring now to Figure 6, this shows a data supply computer system 120. In this embodiment, three content access terminals 118a-c, e-payment systems 121a, b, and content access web server 124 are all coupled to internet 142. Data supply system 120 is coupled to the content provision system 100 illustrated in Figure 5. Where communications network 101 of

Figure 5 is an extranet, this extranet physically operates over internet 142; where communications network 101 does not partly operate via internet 142, a connection to internet 142 is established via gateway server 114 as shown in Figure 5. In this way content access terminals 118a-c are provided with controlled access to the stored content data of content

5 provision system 100.

[0083] E-payment systems 121a and 121b are coupled to banks 122a, b and c, d respectively. These provide an e-payment system according to, for example, MONDEX, Proton, and/or Visa cash compliant standards. Preferably at least one of e-payment systems 121a, b operates a so-called "open purse" system in which the value is stored as a publicly verifiable digital signature

- 10 issued by the e-payment system. In such a signature-transporting arrangement, payment data may be validated using public keys and thus payment authentication need not be performed by the e-payment system but may instead be performed by, for example, a data access terminal or data supply system computer, using payment management code. The authenticated signatures, which in effect perform a similar role to checks, are submitted to the relevant e-payment system
- 15 after authentication for verification and reimbursement or transfer of monetary value. With such a system payments may be made anonymously and thus payer identification is not essential. Data carriers, such as data cards, may be issued with stored value or without value, in which latter case value (that is, a publicly verifiable digital signature) may be written onto the card during an on-line transaction.
- 20 **[0084]** In alternative embodiments, a data carrier such as the smart Flash card described below may be used to create value bearing digital signatures as is well-known to those familiar with e-money.

[0085] Content access web server 124 is also coupled to internet 142 for providing content access terminals 118a-c with access to content data. Content access web server 124 is typically

- 25 owned by a content data supply "system owner" who acts as an intermediary between a content access terminal user and a content provider, forwarding content data provided (directly or indirectly) by a content provider to a content access terminal and then to a stored content data carrier. Web server 124 is coupled to web server code storage 126 storing Java code for generating web pages for interpretation by web browsers on content access terminals 111a-c.
- 30 The web pages provide the content download, value add, CRM (customer reward management) value check/spend and website link functions described below.

[0086] Web server 124 is coupled to payment processor 128, Digital Rights Management (DRM) processor 130, access control processor 132, and content distribution processor 134. Payment processor 128 includes payment management code storage 128a and is coupled to payment record data store 136. Access control processor 132 includes access control code

- 5 storage 132a and is coupled to access control data store 138. DRM processor 130 includes DRM code storage 130a and is coupled to content access and DRM data store 140. Content distribution processor 134 includes CRM (customer reward management) and payment distribution management code storage 134a and is also coupled to content access and DRM data store 140. As shown in Figure 6, processors 128-134 are all in communication with one another.
- 10 **[0087]** Processors 128, 130, 132 and 134 may comprise separate application programs or a single computer program and may operate on a single physical computer, on which web server 124 may also be provided, or may operate on separate computers. Likewise data stores 136, 138 and 140 may comprise a single physical data store or may be distributed over a plurality of physical devices and may even be at locations physically remote from processors 128-134 and
- 15 coupled to these processors via internet 142.

[0088] Web server 124 communicates with processors 128-134 by means of a CGI (common gateway interface) script and the code associated with processors 128-134 may be written in any conventional computer language such as C, C++, or Perl. However, in other embodiments one or more of the processors may be coupled to web server 124 via internet 142 and owned and

- operated by a separate entity, such as a financial institution. In this case conventional secure web-based communications may be operated between web server 124 and the relevant processor. In particular, payment processor 128 may be operated by one of the e-payment system providers 128a, b.
- [0089] Payment management code 128a issues and authenticates payment data and stores an audit record in payment record data store 136. Access control code 132a stores identification data (of a user or card) together with registration data provided by a user when registering with the system owner. This data comprises a user password for accessing stored content and/or payment data; user characterizing data, for example characterizing user preferences, for marketing purposes; data indicating an e-payment system to use; and in some embodiments,
- 30 further general user related data such as card level data for identifying the provision of "gold" level services to selected users. A copy of the password is stored with the content data on the

portable data carrier, as described further below. Alternatively, one or both of the access control data store and portable data carrier may simply store data for verifying a user-entered password.

[0090] Content access and DRM data store 140 stores data related to content access and content use, but does not itself store content data items; these are instead provided via content

- 5 provision system 100 described above. Data store 140 stores a plurality of records each comprising a data item identifier, a data item description, a data item type or genre, and location data comprising one or more pointers to a location or locations from where the data item can be downloaded. Associated with a data item is also a table of use rule data comprising a list of values (i.e. content data item prices) and corresponding levels of permitted usage. Thus a value of £1 might permit ten plays of a music track, while the value of £10 might permit an unlimited
 - number of plays of the track and copying of the track for personal use.

[0091] Also associated with a data item is a table of payment distribution data comprising a list of recipients and corresponding fractions of the data item value each is to receive. Typically, the main recipient will be the copyright owner of the data item and other recipients will be selected

- 15 from the content creator, the artist or artists, the system owner, the content publisher, and the retailer/distributor. The payment distribution proportions may be dependent upon the payment value, in which case a plurality of sets of payment distribution figures may be associated with each data item, each set of distribution figures corresponding to a payment value range. The payment data and distribution data is here termed DRM (Digital Rights Management) data.
- 20 **[0092]** Further associated with a data item is a table of CRM (Customer Reward Management) data, linked to the user rule data, comprising CRM rules to specify, for one or more data item use levels, a quantity of reward points and one or more recipients for the reward points (the recipients may include the card user and the retailer/distributor).
- [0093] The CRM and payment distribution code 134a operates with content access and DRM data store 140 to inform a system user of the description and value of a data item, to access and download a data item from the content provider system to a content access terminal, to provide content use rules with the data item, and to provide instructions either to payment processor 128 or to e-payment system 121 to distribute payments for the data item to the recipients identified by the data store 140 and to distribute CRM reward points.

Page 00057

[0094] The access control data store 138 holds a secure key, such as a secret "public" key in a public key cryptography system, for the system owner to authenticate its identity to a content provider. This data is held securely with other sensitive data in the access control data store 138. As is described in more detail below, when data supply system 120 receives a request for a

5 content data item from a content access terminal 118, it looks up a location from which the data item is available using content access and DRM data store 140 and then determines the identity of the corresponding content provider. This identity is either stored in content access and DRM data store 140 or, as there are relatively few content providers, it may be hard written in DRM code 130a. DRM code 130 then requests access control processor 132 to provide the secure

10 system owner identifier from access control data store 138 to the relevant content provider and sets up a trusted connection between the content provider and content access web server 124 for downloading the data item to a content access terminal 118 and then to a portable data carrier.

[0095] Referring now to Figure 7, this shows a variety of content access terminals for accessing data supply computer system 120 over internet 142. The terminals are provided with

- 15 an interface to a portable data carrier or "smart Flash card" (SFC) as generally described with reference to Figure 2 and as described in more detail below. In most embodiments of the terminal the SFC interface allows the smart Flash card data carrier to be inserted into and removed from the terminal, but in some embodiments the data carrier may be integral with the terminal.
- 20 **[0096]** Referring now to the specific embodiments illustrated in Figure 7, a simple content access terminal may comprise a home personal computer 144 with SFC interface 144a. In another embodiment, a mobile communications device 152 is provided with a smart Flash card interface 152a and is coupled to internet 142 via radio tower 150, mobile communications system 148 and mobile communications internet gateway 146.
- [0097] In another embodiment, a smart Flash card interface is provided to a so-called "set top box" (STB) 154. The set top box is, in effect, a receiver for television programs received on video input 154b, which may comprise a satellite TV signal, a cable TV signal or an off-air TV signal. The video signal is provided from the set top box to television 156 or to some other home entertainment device such as a personal computer (not shown). In another embodiment, content
 access terminals 166 and 168 each with respective SFC interfaces 166a and 168a are coupled to a
- retailer local area network (LAN) 160 connected to internet 142 via retailer LAN server 158.

DVD player 164 is also coupled to LAN 160. In a further embodiment a smart Flash card interface 170a is provided for a CD/DVD player 170.

[0098] In these latter three embodiments, content data for storage on the smart Flash card may be retrieved from broadcast video and/or a CD or DVD. In this case, the computer data supply

5 system 120 illustrated in Figure 6 may be used to provide use rule data for the content data stored on the smart Flash card, and to pay for data downloaded onto the card; the content data may be captured before or after the data supply system 120 is accessed to enable use of the stored data, but in a preferred embodiment content data written to the card from a supplier other than the content data supply computer system is not accessible to a user until corresponding use rule data has been downloaded from computer system 120, which will normally be after receiving

payment for the downloaded data.

[0099] Referring now to Figure 8, this shows a schematic diagram of one embodiment of a data access terminal 170. The terminal comprises a general purpose computer including an audio/visual interface 184, a keyboard 186 and a pointing device 188 for providing an interface

- 15 to the user. The terminal has an internet interface 176, for example a modem, and optionally a LAN/WAN interface 174 for connecting the terminal to a retailer or distributor LAN or WAN. The terminal also has an optional video input 178 for receiving broadcast video data and a media input device 180, such as a CD or DVD drive. Further communications I/O ports 182 may also be provided. A portable data carrier or smart Flash card interface 190 is provided for interfacing
- 20 to a smart Flash card. Optionally, a cash input and verification system 192, such as is conventionally used in an automatic teller machine (ATM), may also be incorporated within the content access terminal. The terminal has working memory 194 such as RAM and program memory 196 which can comprise any conventional storage device such as RAM, ROM or a disk drive. Program code in program memory 196 may also be stored on removable disk 198. A
- 25 processor 200 loads and implements program code stored in program memory 196. All the components of the terminal are linked by a data and communications bus 172.

[0100] More specifically, processor 200 loads and implements cash payment management code 200a for managing cash input data from cash input and verification system 192, for adding value to a smart Flash card. Processor 200 also implements a web browser 200b for accessing

30 system owner web pages and data exchange interface 200c for exchanging data between a smart Flash card interface to the terminal and data supply system 120.

[0101] Processor 200 also implements off-line contents retrieval code 200d for retrieving data for storage on a smart Flash card from media input device 180 and/or video input 178 and/or LAN/WAN interface 174. The processor implements a content sampler 200e for outputting small extracts of content data items to a user via audio/visual interface 184. Such data item

5 samples may be stored with the content description data in content access data store 140. The processor also implements a smart Flash card interface driver 200f, user interface code 200g and additional communication drivers 200h for driving LAN/WAN interface 174 and/or comms I/O ports 182.

[0102] Referring now to Figure 9, this shows a schematic diagram of components of a portable data carrier 202, in the embodiment shown a so-called "smart Flash card". In this context, "smart Flash card" refers to an IC card similar in size to a plastic payment card incorporating a processor and Flash data memory, preferably of large capacity. For further details on smart cards, reference may be made to the ISO (International Standards Organization) series of standards, including ISO 7810, ISO 7811, ISO 7812, ISO 7813, ISO 7816, ISO 9992 and ISO

15 10102, which are hereby incorporated by reference.

[0103] Referring in more detail to Figure 9, a data and communications bus 204 links components of the card which include a processor 210, working memory 212, timing and control logic 208 and an external interface which may have contacts (ISO 7816) or be contactless (ISO 10536) for providing external access to a bus 204 for reading data from and writing data to the

- 20 card 202. Also coupled to bus 204 are permanent program memory 216, non-volatile data memory 218 and non-volatile (Flash) content data memory 214. Non-volatile data memory 218 may comprise EEPROM and permanent program memory 216 may comprise ROM, for example, mask-programmed ROM. All the components of Figure 9 are mounted on a single substrate, in a preferred embodiment bearing contacts for external interface 206.
- 25 [0104] Processor 200 loads and implements program code from permanent program memory 216. This code comprises operating system code for providing the card with a basic operating system for at least external communications; payment management code for supplying payment data from non-volatile data memory 218 to pay for downloaded content; DRM (Digital Rights Management) and security code, including code to implement content data use rules and code for

30 password controlled access to data and program functions; CRM code for implementing CRM-

related rules; and content synthesis code for combining stored content data with additional data provided via external interface 206 for synthesizing complete content item data.

[0105] Non-volatile data memory 218 stores data including card identity data, access control data, including password data for validating a user password, access record data for storing a record of access attempts and their outcomes, and content supply data such as system owner website addresses and retailer/distributor website addresses.

5

[0106] Data memory 218 further stores card value data comprising e-money such as publicly verifiable digital signatures, and payment data for storing a payment audit trail including payment amounts and data on to whom payments have been made. The memory 218 also stores

- 10 RFM (Recency Frequency Monetary) data to provide a record of transactions for market research and customer reward purposes, and CRM data storing customer reward points. Data memory 218 also stores an index of content data items stored in Flash memory 214 and associated content use rules, as well as DRM and royalty data for maintaining an audit trail of use history for rights management tracking. Optionally, data memory 218 may also store supply chain data specifying
- 15 a supply chain route through which data has been obtained from a content provider, which may be used for rewarding supply chain intermediaries, for example on a commission or reward points basis.

[0107] Content data memory 214 preferably comprises at least 100 MB of data storage, partitioned as data blocks of a size selected to match the stored content type. For storing video

20 data, Flash memory 214 preferably comprises > 1 GB data storage and the data blocks into which the data memory is partitioned are larger.

[0108] Referring now to Figure 10, this shows a schematic diagram of a data access device 220, such as a portable audio/video player. The data access device 220 comprises a conventional dedicated computer system including a processor 238, permanent program memory 236, such as

ROM, working memory 234, such as RAM, and timing and control logic 226 all coupled by a data and communications bus 222. Also coupled to the bus are an audio interface 228, a display 230 and user controls 232, for providing a user interface. A smart Flash card interface 224 is coupled to bus 222 for interfacing with a smart Flash card for retrieving and playing stored content data.

Page 00061

[0109] Permanent program memory 236 stores program code for implementation by processor 238; this code may also be provided on a data carrier such as a ROM chip or disk 240. Processor 238 implements an SFC interface 238a, a user interface 238b, a content player 238d for retrieving stored content data from a smart Flash card interfaced to the device and for outputting

5

10

audio and/or video data derived from the retrieved content data (which may comprise compressed audio and/or video data) to a user of the device.

[0110] Processor 238 also implements use control 238c for controlling access to and use of contents stored on the smart Flash card by the content access device user. Use control routine 238c and/or DRM and security code in permanent memory 216 on the smart Flash card may also implement digital watermarking and other Secure Digital Music Initiative (SDMI) content protection code as specified in the SDMI portable device specification, part one, version 1.0 (see www.sdmi.org) which is hereby incorporated by reference.

[0111] Figures 11a and 11b show a flow diagram of a process for registering a data carrier or smart Flash card with a data supplier or system owner operating a data supply system as

- 15 illustrated in Figure 6. A smart Flash card may be issued entirely blank, that is, with no prestored content or value, with prestored value but no prestored content, with prestored content but no prestored value (the content being provided free) or with both prestored value and prestored content. Thus, for example, a user may purchase a card with stored value but no stored content over the counter at a retailer. The process of Figures 11a and 11b illustrates the
- 20 registration of a card with neither prestored content nor prestored value. As illustrated the registration process records user registration data in the access control data store 138 of Figure 6 and writes value data onto the blank card.

[0112] At step S10 a smart Flash card is inserted into a content access terminal smart Flash card interface. The system owner web page is then loaded onto the content access terminal and

- 25 displayed to the user (step S11). User registration data is then entered into the content access terminal (step S12) and transmitted to the system owner (S13). The user registration data may include a user identity, a preferred e-payment system to use and, optionally, a content access PIN or password, and a service level (for example bronze, silver or gold). The optional password may be a password required by the e-payment system for validation of a payment by the user
- 30 with the card or it may be a password to protect unauthorized access to content on a smart Flash card to protect stored data in the event, for example, of the card being stolen. A single password

may serve both these functions. The content access terminal web browser is configured so that all sensitive data passing between the terminal and the system owner is securely transmitted, for example by using a conventional encryption system such as PKI (Public Key Infrastructure).

- [0113] At step S14 a payment request is received from the system owner at the content access terminal and displayed to the user. At step S15 the user enters payment data into the content access terminal and this payment data is transmitted to the system owner, for adding value to the card. This may, for example, be a credit card transaction as is conventionally used for purchase over the internet. Card value data and a card value access code is then received by the content access terminal from the system owner at step S16. The card value corresponds to the payment made by the user and the value access code may be a password entered by the user at step S12 or may comprise a password or PIN created by payment processor 128 or e-payment system 121 as illustrated in Figure 6. In a preferred embodiment, the user pays the system owner and the system owner then directly provides digital signature data representing value to the content
- 15 **[0114]** At step S17, card registration data is received from the system owner by the content access terminal and written onto the smart Flash card. This card registration data comprises user identity data, access control data, payment system specifying data, system owner access data, such as a system owner web page address and other dial-up information. At this stage other data may be entered by the user and written onto the card, including, for example, user preference

access terminal for writing onto the smart Flash card.

- 20 data, retail outlet and CRM data (alternatively user preference data may be captured at step S12). At step S18 the card value data and card value access code received at step S16 is written onto the card and output to the user visually and, optionally, as a printed record. The card is then available for use, at step S19.
- [0115] Figure 11b shows the corresponding registration steps performed by the system owner's data supply system 120. At step S20, a request for a smart card registration web page is received from a content access device and, at step S21, transmitted to the device. User registration data is then received, at step S22, from the content access terminal and stored in content access control data store 138. The system owner's computer system then transmits, at step S23, a payment request to the content access terminal and receives, at step S24, payment data in reply, this
- 30 payment is then authenticated, at step S25, with an e-payment system such as payment system 121 a or b illustrated in Figure 6, and after verification the payment processor 128 of the

computer system transmits, at step S26, value data and a value access code to the content access terminal, for writing onto the smart Flash card. The payment processor then updates the payment record data store 136 with data relating to the transaction (step S27) and, at step S28, retrieves card registration data previously written into the access control data store and transmits this registration data to the content access terminal. At step S29 the transaction is then complete.

[0116] Referring now to Figures 12a-c, these illustrate a flow chart for downloading data to a smart Flash card using a data access terminal. At step S30 the smart Flash card is inserted into the content access terminal and the user then enters, at step S31, their password for gaining access to the functionality of the smart Flash card. At step S32, the content access terminal

- 10 transmits the password to the smart card for verification and the terminal checks, at step S33, whether access is permitted. If access is not permitted, a warning is displayed by the terminal, at step S34, and an access denied count is implemented. A threshold count is then read from the card together with a count of the total number of times access to the card has been denied (step S35). At step S36 the terminal checks whether the total number of denied accesses is within
- 15 three of the card threshold, and if it is not, returns to step S31, while if it is, it proceeds to step S37 where the terminal displays a warning that a further denied access is likely to result in erasure of content stored on the card. At step S38 the terminal then checks whether its count of denied accesses is greater than its threshold value, returning to step S31 if not, and displaying an access refused message at step S39 if the total number of permitted accesses has been exceeded.
- 20 The system then waits at step S39 for removal of the smart Flash card from the content access terminal.

[0117] If access is permitted at step S33, the terminal loads outline CRM data from the card (step S40) and loads retail data, such as targeted advertising, from the retailer LAN/WAN (step S41). At step S42, the terminal then displays a menu of options, retail data such as advertising or

25 CRM-related data and outline CRM data, such as a total number of reward points earned, on the content access terminal. Many options include download content (from a system owner), add monetary value (to the card), check/spend CRM value stored on the card, follow website links, and exit. At step S43, the user inputs a menu option which, in the illustrated flow chart, is the download option. The system thus passes to step S44 and loads the system owner's content access web page onto the content access terminal and displays this to the user.

5

Page 00064

[0118] At step S45, the user enters a content search request, which is transmitted to the system owner content distributor processor 134. Content search results are received back from the content distribution processor, including a content identifier, a brief description, and content cost data for at least one payment option, and these results are displayed on the user on the content

- 5 access terminal. The user then selects one or more content items at step S47 and the selection is transmitted to the content distribution processor 134 where further content cost data and purchase option data is retrieved from data store 140. At step S48, this content cost and purchase data (including use rule data) is received from the system owner and displayed to the terminal user. The user then selects, at step S49, a purchase option and confirms a purchase request or,
- 10 alternatively, selects "exit" to return to the menu display of step S42. After one or more content items have been selected, together with a purchase option, hard value and CRM data is read from the smart Flash card at step S50, and at step S51 a check is made to determine whether the monetary and/or CRM (reward points) value stored on the smart Flash card is sufficient to purchase the selected purchase data items. If the card value is insufficient, a warning is

15 displayed at step S52 and the system returns to the menu display at step S42. If the card value is sufficient, at step S53 the content access terminal transmits a payment request to the smart Flash card.

[0119] Payment for the data item or items requested may either be made directly to the system owner or may be made to an e-payment system such as e-payment systems 121a and 121b of
20 Figure 6, with these systems then forwarding payment confirmation data to the system owner computer system. Alternatively, the content access terminal may transmit data to the card to set up a transaction directly with a content provider who, being the copyright owner, would normally receive the majority of the payment.

[0120] At step S54, payment data for making a payment to the system owner is received from the smart Flash card by the content access terminal and forwarded to an e-payment system such as e-payment system 121 in Figure 6. Payment record data, validating payment by the card to the system owner, is then received back from the e-payment system at step S55 by the content access terminal and forwarded to the card for updating payment data on the card. In alternative embodiments, payment data from the card may be provided directly to the system owner's data supply computer for authentication and, optionally, further validation with an e-payment system

by the system owner's computer.

[0121] Distribution of the payment received by the system owner from the card is performed by the system owner's computer system, as described elsewhere. Such payment distribution will normally provide a small percentage of the total payment to a "owner" or operator of the content access terminal, such as a retailer, distributor, or in other embodiments, mobile communications network operator or cable TV network operator.

5

[0122] In the presently described embodiment, payment record data received in step S55 is transmitted to the system owner to confirm payment by the card and thus it is the content access terminal, in the described embodiment, which authenticates a payment before confirming that the payment has been made to the system owner.

- 10 **[0123]** In step S56, together with the payment record data, purchase request and card registration data is transmitted to the system owner to identify one or more content data items for purchase and to identify the purchaser. Then, at step S57, the content access terminal sets up a transaction between the system owner data supply computer and the smart Flash card for download of the identified content items requested from the data supplier to the smart Flash card.
- 15 The download is preferably arranged so that there is no permanent storage of downloaded data on the content access terminal (although temporary storage in a disk cache may be permissible), and there is further preferably no temporary storage on the content access terminal of complete data for a content data item. This provides data security and reassurance to the content providers.
- 20 **[0124]** In the same way as with card registration described with regard to Figure 11, a secure and trusted link is set up between the content access terminal and/or the smart Flash card and the data supply computer in a conventional manner as is well known to those skilled in the art (for example, using public key data encryption). The data transaction may be set up directly between the smart Flash card and the data supply computer, in which case the content access terminal has
- 25 no access to unencrypted content data, or it may be set up between the content access terminal and the data supply computer, in which case unencrypted data is written by the content access terminal to the smart Flash card. Standard transmission protocols are used to ensure complete transmission of a content data item, for example by re-transmitting blocks of data which are not correctly received.
- 30 **[0125]** Also at step S57, one or more content access rules are received from the system owner data supply computer and written to the smart Flash card so that each content data item has an

associated use rule to specify under what conditions a user of the smart Flash card is allowed access to the content data item.

[0126] At step S58 the content access terminal receives CRM data from the content distribution processor 134 of the system owner, for example specifying a number of reward

- 5 points earned by downloading the selected content items. This CRM data will normally be written to the smart Flash card (step S59), but may additionally or alternatively be stored in the content access terminal or in a data store of the content access terminal owner so that the reward points are held by the distributor/retailer/cable TV operator. Finally, also at step S59, a complete record of details of the transactions between the smart Flash card and the content access terminal,
- 10 the smart Flash card and the system owner, the smart Flash card and the e-payment system, and the content access terminal and the e-payment system and/or data supply computer is recorded on the smart Flash card to provide an audit trail. The system then returns to the menu display at step S42.

[0127] The add monetary value menu option provided by the menu operates in a similar manner to that described with regard to steps S15 and S16 of Figure 11a and steps S24 to S27 of Figure 11b. In embodiments of the system in which the smart Flash card operates either in a debit (pre-pay) or credit mode, operating mode data may be loaded from the card together with outlying CRM data at step S40. If the card is operating in a credit mode then, at step S41, the content access terminal reads content use data records from the card and proceeds

- 20 correspondingly to steps S47 and S48 to determine the value of the content accessed and then proceeds according to steps S15 and S16 of Figure 11a and steps S24 to S27 of Figure 11b to retrieve payment for the accessed content from the card owner. Where enhanced access control features are provided, access control data read from the smart Flash card or entered into the content access terminal at step S31 is used, in step S44, to access the system owner content
- 25 access webpage and, in some embodiments, to set up a secure connection between the content access terminal and system owner data supply computer at step S44.

[0128] Referring now to Figures 12d and 12e, these show steps in a process implemented on the system owner's data supply computer for providing content data to a content access terminal and thence to a data carrier such as a smart Flash card. At step S60 the system owner's content access web page is requested by a content access terminal and transmitted to the requesting terminal. A search request for searching for a content data item is received, at step S61, from the

30

Page 00067

content access terminal, and at step S62 content distribution processor 134 of the content supply system searches content access and DRM data store 140 and transmits the search results to the content access terminal. The search results will normally comprise a content item identifier, a content item description, optionally a content item sample, and at least one content item price,

5 for example for a default payment option. The search results may comprise a set of content data items, either selected by type or artist or comprising some predetermined selection in a similar manner to a compilation of tracks on a CD.

[0129] At step S63 content item selection data identifying one or more content items is retrieved from the content access terminal, and at step S64 content item purchase data for the 10 selected content items is retrieved from content access and DRM data store 140. This purchase data will normally include, for each selected content item, one or more prices and purchase options. Purchase option data may simply comprise one of a set of standard options, for example "1" to purchase outright, "2" to rent for a period of time, "3" to rent for a number of plays, and "4" to rent with a final purchase option. The purchase option data may also indicate when a content item is available free.

15

[0130] At step S65 the content purchase data is transmitted to the content access terminal, and at step S66 payment record data, indicating a payment made from the smart Flash card to the system owner, purchase request data, card registration data and, optionally, access control data, is received from the content access terminal. The payment record data confirms a payment for

- 20 the requested data items, the purchase request data specifies the payment option selected for the selected content items, and the card registration data provides data for keeping records of the transaction and providing reward points; the access control data may be required for additional data security. At step S67 the payment record data, in the described embodiment of the system, is validated with an e-payment system such as e-payment system 121 of Figure 6. As illustrated
- 25 in the flow chart, the data supply system computer checks with the e-payment system that a payment has in fact been made to the system owner. In other embodiments of the system, payment may be made directly to the system owner, and either concurrently with the content access and download process, or, at some later stage, payment data received from the smart Flash card may be verified with the e-payment system for reimbursement of the system owner.
- 30 [0131] At step S68, payment distribution data is read from the content access data store 140. This data will indicate how payment made by the card for the data is to be distributed among

recipients. In one embodiment, recipient's payment fractions are specified in general terms in the content access data store, for example copyright owner 0.90, system owner 0.01, retailer/distributor 0.02, publisher 0.02, creator 0.05. Identification of who is the relevant copyright owner is stored in the data store together with the content item identifier, but may be

- 5 selected from more than one possible content provider for the data item, and identification of who is the relevant retailer/distributor may be determined from, for example, content access identity information received from the content access terminal when the system owner content access web page is accessed at step S60. At step S69, payments are then distributed in accordance with the payment distribution data, either by direct distribution of value-bearing
- 10 digital signatures to the relevant parties, or by issuing a payment distribution instruction to epayment system 121. Preferably the data supply system stores records of individual card payments and, at intervals, combines the payment distribution data for a plurality of individual records to output payment data for distributing the total payment received by the data supply system from a batch of individual payments.
- [0132] At step S70, content access rules for the purchased level of service are read from the content access data store. These rules could, for example, specify that only a predetermined number of accesses to the content are permitted, for example 10 plays. Alternatively, the rules could provide access for, say, one month from the download date. Other rules may provide unlimited plays but only on specified players, for example set top boxes owned by a particular
 cable TV network (as determined by content access device identification data provided to a smart Flash card from a content access device). A content provider identification for the requested

content data is also read from the content access data store at step S70 together with CRM data for issuing reward points.

[0133] At step S71, content access rules for the requested content data items are retrieved from data store 140 and transmitted to the content access terminal. Then, at step S72, DRM processor 130 of the data supply system transmits a transaction request and authentication data to the content provider identified in step S70. This request identifies the system owner data supply system to the content provider in a secure manner, either by means of physical security, such as a dedicated connection from the system owner data supply system to the content provider, or by means of an electronically secure connection such as an encryption connection. Then, at step S73, the content access web server 124 receives protected content from the content provider, comprising the data items requested by the content access terminal, and transmits this protected

Page 00069

content to the content access terminal. The content is preferably protected by data encryption but may be protected in other ways, for example, by digital watermarking or simply by the large number of other transactions taking place at any one time over the internet. The data supply system computer, at this point, essentially acts as a transparent data forwarder, forwarding data

- 5 from the content provider to the content access terminal, which itself is preferably effectively transparent, using data exchange interface 200c to transmit the protected content data directly to the smart Flash card. As described with regard to Figure 12d, the content download protocol includes error protection and transmission retry protocols to ensure substantially error-free data transmission.
- 10 **[0134]** Once content has been downloaded to the content access terminal (and, hence, to the smart Flash card) at step S74 a record of the purchase data and content accessed is written to payment record data store 136, to provide an audit trail. Then, at step S75, updated CRM data is written to the content access data store 140, using rules stored in the content access data store, in conjunction with a record of the downloaded data items, to calculate the CRM data (i.e. reward
- 15 points). The updated CRM data is then also transmitted to the content access terminal, where it can be forwarded to the smart Flash card. Then, at step S76, the process ends.

[0135] Referring now to Figure 13, this shows a flow chart for user access of stored data on a smart Flash card using a data access device such as the MP3 player of Figure 1. At step S77 the smart Flash card is inserted into the player and, at step S78, the user enters a password into the player, which is transmitted to the smart Flash card for validation (this step is optional). If access to stored data on the card is permitted, the process proceeds to step S79 where an index of content data items stored on the card is loaded from the card and displayed together with a menu. The menu provides options including access content, check value (stored on the card), check

20

CRM data (such as reward points) stored on the card, and play options (such as no video, repeat play, random play, and the like). If the user wishes to access content data items stored on the smart Flash card, a user selection of such items is entered into the player at step S80, for example using cursor keys or a pointer; additionally or alternatively a default play option may be provided to, for example, play the most recently downloaded data.

[0136] At step S81 content use status data for the selected content items is loaded from the
 30 smart Flash card together with associated content use rules. Then, at step S82, the use rules and
 present use status for each selected content item are compared and the result is displayed

together with a content play menu. The content play menu may comprise a simple list of the selected content items with items not available for access highlighted in, for example, red. Alternatively, more detailed content access permission data may be displayed such as the purchased contents use for a content data item, the actual use of the data item made so far, and

5 the available remaining use. Then, at step S83, the player determines whether content use is permitted. If use is not permitted, the process returns to step S79 to re-display the menu; if content use is permitted the system proceeds to step S84.

[0137] At step S84 the selected content data items whose use is permitted are retrieved sequentially from the card, decoded as necessary, and the decoded audio and/or video data is made available to the user, for example, by providing audio output at a headphone socket on the player and displaying video output on the player display. Preferably, the player also retrieves supplementary data stored in association with a content data item, such as advertising data, or for a web-enabled player, hot links to web sites for sale of goods or services, particularly those

related to the accessed content data item or those identified to appeal to users accessing the data

15 item (such as pop group merchandizing or Harley Davidson (trade mark) motor bikes for rock music/video).

[0138] Preferably, the player is provided with "pause" and "continue" functions and corresponding user controls. When "pause" is selected the process passes to step S85 and writes a record to the smart Flash card comprising data specifying how much use has been made of the accessed content data item. In the case of music or video data, this may comprise start and end time markers or simply a play duration time (the start time being predetermined, for example at the start of the data item). In the case of a game the partial use data may comprise an elapsed play time or a number of lives left. In the case of a data item providing a service, the partial use

information may comprise a status record indicating the status of an interrupted transaction.When the "continue" function is selected on the player the process returns to step S84.

[0139] To allow for the smart Flash card being removed from the player between pause and continue events, a check may be made at step S78, by reading a partial use status data from the card, to determine whether a content data item was left in a pause state when the card was last used. If such a pause state is determined to exist for a content data item, the process may then

30

10

jump directly to step S85 to allow a user to resume or continue with the content data item and proceed directly to step S84.

[0140] Once play is complete the process moves to step S85 where updated content use data is written to the smart Flash card. This updated use data provides a record of the use of a content

- 5 made in step S84. This record can then be used in steps S81 to S83 to determine, on a subsequent occasion, whether further use of the content data item is permitted. Finally, at step S86, customer reward management reward rules are loaded from the smart Flash card together with CRM data stored on the card. The CRM data is then updated, using the CRM reward rules, to reflect the use of content data items made in step S84 and the updated data is written back to
- 10 the smart Flash card.

[0141] In one embodiment the CRM reward rules are determined by the content access terminal owner (retailer/distributor/cable or mobile network operator) and are written onto the card when registering the card. The updated CRM data may then be accessed by a content access terminal for spending or other use when the smart Flash card is next inserted into a

15 content access terminal. Once the CRM data has been updated, the process returns to step S79 to display the content index and menu.

[0142] The specific embodiments of the invention described above use communication over the internet and web-based technology but this is not essential, and the invention may be implemented using any electronic communications network, such as a wide area network, local

20

area network, wireless network, or conventional land line network. Likewise, the invention is applicable to the internet, intranets, extranets, and other internet protocol networks.

[0143] The skilled person will understand that many variants to the system are possible and the invention is not limited to the described embodiments but encompasses modifications which lie within the spirit and scope of the present invention.

WHAT IS CLAIMED IS:

1	1. A portable data carrier comprising:					
2	an interface for reading and writing data from and to the carrier;					
3	non-volatile data memory, coupled to the interface, for storing data on the carrier;					
4	non-volatile payment data memory, coupled to the interface, for providing					
5	payment data to an external device.					
1	2 A mantable data comian an alaimed in alaimed in the factor					
1	2. A portable data carrier as claimed in claim 1, further comprising:					
2	a program store storing code implementable by a processor; and					
3	a processor, coupled to the content data memory, the payment data memory, the					
4	interface and to the program store for implementing code in the program store,					
5	wherein the code comprises code to output payment data from the payment data					
6	memory to the interface and code to provide external access to the data memory.					
1	3. A portable data carrier as claimed in claim 2, further comprising a					
2	subscriber identity module (SIM) portion to identify a subscriber to a network operator.					
1	4. A portable data carrier as claimed in claim 3, wherein said payment data					
	-					
2	memory is coupled to said SIM portion, and					
3	wherein said providing payment data to an external device comprises providing					
4	said payment data to a network operator to charge said subscriber.					
1	5. A portable data carrier as claimed in claim 2, further comprising non-					
2	volatile use record memory, coupled to the processor, for storing a record of access made to the					
3	data memory and code to update the use record memory in response to external access made to					
4	the data memory.					
1	6. A portable data carrier as claimed in claim 5, further comprising non-					
2	volatile use rule memory, coupled to the processor for storing data use rules, and wherein the					
3	code further comprises code for storing at least one data item in the data memory and at least one					
4	corresponding use rule in the use rule memory and code to provide external access to the data					
5	item in accordance with the use rule.					

37

1 7. A portable data carrier as claimed in claim 2, further comprising a non-2 volatile access control memory coupled to the processor, for storing access control data and 3 wherein said code to provide external access to the data memory includes code to receive access 4 request data from the interface, code to determine access permission using the stored access 5 control data and code to provide external access to the data memory in response to the result of 6 the determination.

8. A portable data carrier as claimed in claim 14, further comprising nonvolatile access record data memory, coupled to the processor, for storing a record of requests for external access to the data memory and wherein said code further comprises code to compare said access record data and said access request data and to erase stored content data in response to a result of said comparison.

9. A portable data carrier as claimed in claim 2, configured for storing
 supplementary data in said data memory, and further comprising code to output the
 supplementary data from the interface in addition to the stored data, in response to an external
 request to read the data memory.

1 10. A portable data carrier as claimed in claim 2 further comprising data 2 synthesis code to receive a first portion of data from the interface and to combine the first portion 3 with a second portion of data stored in the data memory and to store the result in the data 4 memory.

1 11. A portable data carrier as claimed in claim 1, further comprising non-2 volatile communications parameter memory for storing data for accessing a communications 3 network to receive data from the communications network for storage in the data memory.

1 12. A portable data carrier as claimed in claim 1, wherein the data memory is 2 partitioned for access on a block-by-block basis, each block comprising a plurality of data bytes 3 read or written as a set.

1 13. A portable data carrier as claimed in claim 1 wherein said data memory
 has a capacity of greater than 1 MByte, more preferably greater than 100 MBytes, and most
 preferably greater than 1 GByte.

38

1	14.	A portable data carrier as claimed in claim 1 substantially configured as an
2	IC card or smart car	d.
1	15.	A portable data carrier as claimed in claim 1, wherein the data memory
2	comprises pre-stored	
1	16.	A portable data carrier as claimed in claim 1, wherein the payment data
2	memory comprises	pre-stored payment credit.
1	17.	A data access device for retrieving stored data from a data carrier, the
2	device comprising:	
3		r interface;
4	a dat	a carrier interface;
5	a pro	gram store storing code implementable by a processor; and
6	a pro	cessor coupled to the user interface, to the data carrier interface and to the
7	program store for in	nplementing the stored code, the code comprising:
8		code to retrieve use status data indicating a use status of data stored on the
9	carrier, and	use rules data indicating permissible use of data stored on the carrier;
10		code to evaluate the use status data using the use rules data to determine
11	whether acco	ess is permitted to the stored data; and
12		code to access the stored data when access is permitted.
1	18.	A data access device according to claim 17, further comprising code to
2	write updated use st	atus data to the carrier after user access to the stored data.
1	19.	A data access device as claimed in claim 17, further comprising user
2	access control code	to input user access data, to transmit the user access data to the carrier, and to
3	receive from the car	rier user access permission data.
1	20.	A data access device according to claim 19, further comprising code to
2	select the use status	and use rules data using the user access data.
1	21.	A data access device as claimed in claim 19, further comprising code to
2	retrieve and output s	supplementary data to the user.

1		22.	A data access device according to claim 17 wherein said use rules permit
2	partial use of a	a data it	em stored on the carrier and further comprising code to write partial use
3	status data to t	the data	carrier when only part of a stored data item has been accessed.
1		23.	A data access device according to claim 17 wherein the device is portable
2	and the data ca	arrier in	terface is configured for interfacing with a removable data carrier.
1		24.	A portable data carrier comprising:
2		an inte	rface for sending and receiving data from and to the carrier;
3		non-vo	platile data memory, coupled to the interface, for storing data on the carrier;
4	and		
5		a digita	al rights management processor for controlling access to the stored data.
1		25.	A portable data carrier comprising:
2		an inte	rface for sending and receiving data from and to the carrier;
3		non-vo	latile data memory, coupled to the interface, for storing data on the carrier;
4	and		
5		an acc	ess control processor;
6		wherei	n the data memory is partitioned as data blocks and the access control
7	processor cont	trols ext	ternal access to the data blocks.

ABSTRACT OF THE DISCLOSURE

Data storage and access systems enable downloading and paying for data such as audio and video data, text, software, games and other types of data. A portable data carrier has an interface for sending and receiving data, data memory for storing received content data, and payment validation memory for providing payment validation data to an external device. The carrier may also store a record of access made to the stored content, and content use rules for controlling access to the stored content. Embodiments store further access control data and supplementary data such as hot links to web sites and/or advertising data. A complementary data access terminal, data supply computer system, and data access device are also described. The combination of payment data and stored content data and use rule data helps reduce the risk of unauthorized access to data such as compressed music and video data, especially over the Internet. I hereby certify that this correspondence is being filed via EFS-Web with the United States Patent and Trademark Office on Norember 12, 2010

TOWNSEND and TOWNSEND and CREW LLP

Attorney Docket No.: 080379-000130US Client Reference No.: PN759544USD

IN THE UNITED STATES PATENT AND TRADEMARK OFFICE

In re application of:

Patrick RACZ, et al.

Application No.: 12/943,847

Filed: November 10, 2010

For: DATA STORAGE AND ACCESS SYSTEMS

Customer No.: 20350

Mail Stop Amendment Commissioner for Patents P.O. Box 1450 Alexandria, VA 22313-1450 Confirmation No.: 4513

Examiner: Not Yet Assigned

Art Unit: 2876

SUPPLEMENTAL INFORMATION DISCLOSURE STATEMENT UNDER 37 CFR §1.97 and §1.98

Commissioner:

The reference cited on attached form PTO/SB/08A is being called to the attention of the Examiner. A copy of the reference is not enclosed. It is respectfully requested that the cited references be expressly considered during the prosecution of this application, and the references be made of record therein and appear among the "references cited" on any patent to issue therefrom.

As provided for by 37 CFR §1.97(g) and (h), no inference should be made that the information and references cited are prior art merely because they are in this statement and no representation is being made that a search has been conducted or that this statement encompasses all the possible relevant information.

Patrick RACZ, et al. Application No.: 12/943,847 Page 2

PATENT

Applicant believes that <u>no fee is required</u> for submission of this statement. However, if a fee is required, the Commissioner is authorized to deduct such fee from the undersigned's Deposit Account No. 20-1430. Please deduct any additional fees from, or credit any overpayment to, the above-noted Deposit Account.

Respectfully submitted, Reg. No. 48,163

TOWNSEND and TOWNSEND and CREW LLP Two Embarcadero Center, Eighth Floor San Francisco, California 94111-3834 Tel: 925-472-5000 Fax: 925-472-8895 JDL:sep 62996071 v1

Substitute	for form 1449/PTO			Complete if Known		
				Application Number	12/943,847	
INFO	RMATION DIS	SCLOS	SURE	Filing Date	November 10, 2010	
STA	TEMENT BY A	PPLIC	ANT	First Named Inventor	RACZ, Patrick	
				Art Unit	2876	
	(Use as many sheets as	necessary)		Examiner Name		
Sheet	1	of	1	Attorney Docket Number	080379-000130US	

U.S. PATENT DOCUMENTS								
Examiner Cite Document Number Publication Date Name of Patentee or Pages, Columns, Lines, Where Initials* No.' Number Kind Code ^{2 (If known)} MM-DD-YYYY Applicant of Cited Document Figures Appear								
	AA	US 6,658,568 B1	12-02-2003	Ginter et al.				

	FOREIGN PATENT DOCUMENTS							
Examiner Initials*					Publication Date	Name of Patentee or Applicant of Cited Document	Pages, Columns, Lines, Where Relevant Passages	
		Country Code ³	Number ⁴	Kind Code ⁵ (<i>if known</i>)	MM-DD-YYYY		or Relevant Figures Appear	T°

		NON PATENT LITERATURE DOCUMENTS	
Examiner Initials *	Cite No. ¹	Include name of the author (in CAPITAL LETTERS), title of the article (when appropriate), title of the item (book, magazine, journal, serial, symposium, catalog, etc.), date, page(s), volume-issue number(s), publisher, city and/or country where published.	T ₆

Examiner	Date	
Signature	Considered	

¹ EXAMINER: Initial if reference considered, whether or not citation is in conformance with MPEP 609. Draw line through citation if not in conformance and not considered. Include copy of this form with next communication to applicant. ¹ Applicant's unique citation designation number (optional). ² See Kind Codes of U.S. Patent Documents at <u>www.uspto.gov</u> or MPEP 901.04. ³ Enter Office that issued the document, by the two-letter code (WIPO Standard ST.3). ⁴ For Japanese patent documents, the indication of the year of the reign of the Emperor must precede the serial number of the patent document. ⁵ Kind of document by the appropriate symbols as indicated on the document under WIPO Standard ST. 16 if possible. ⁶ Applicant is to place a check mark here if English language Translation is attached.

62996071 v1

Electronic Acknowledgement Receipt				
EFS ID:	8831379			
Application Number:	12943847			
International Application Number:				
Confirmation Number:	4513			
Title of Invention:	DATA STORAGE AND ACCESS SYSTEMS			
First Named Inventor/Applicant Name:	Patrick RACZ			
Customer Number:	20350			
Filer:	Jason Donald Lohr/Scott Pugh			
Filer Authorized By:	Jason Donald Lohr			
Attorney Docket Number:	080379-000130US			
Receipt Date:	12-NOV-2010			
Filing Date:				
Time Stamp:	19:59:23			
Application Type:	Utility under 35 USC 111(a)			

Payment information:

Submitted wi	th Payment		no				
File Listing:							
Document Number	Document Description	File Name	File Size(Bytes)/ Message Digest	Multi Part /.zip	Pages (if appl.)		
1	Information Disclosure Statement (IDS) Filed (SB/08)		.ppIDS_080379_000130US.	97220	no	3	
			pdf	dfc41de8b116ab247d7f94795f6c3e3a2f4cf 059	110		
Warnings:							
Information:							

 This is not an USPTO supplied IDS fillable form

 Total Files Size (in bytes):
 97220

 This Acknowledgement Receipt evidences receipt on the noted date by the USPTO of the indicated documents, characterized by the applicant, and including page counts, where applicable. It serves as evidence of receipt similar to a Post Card, as described in MPEP 503.

 New Applications Under 35 U.S.C. 111
 If a new application is being filed and the application includes the necessary components for a filing date (see 37 CFR)

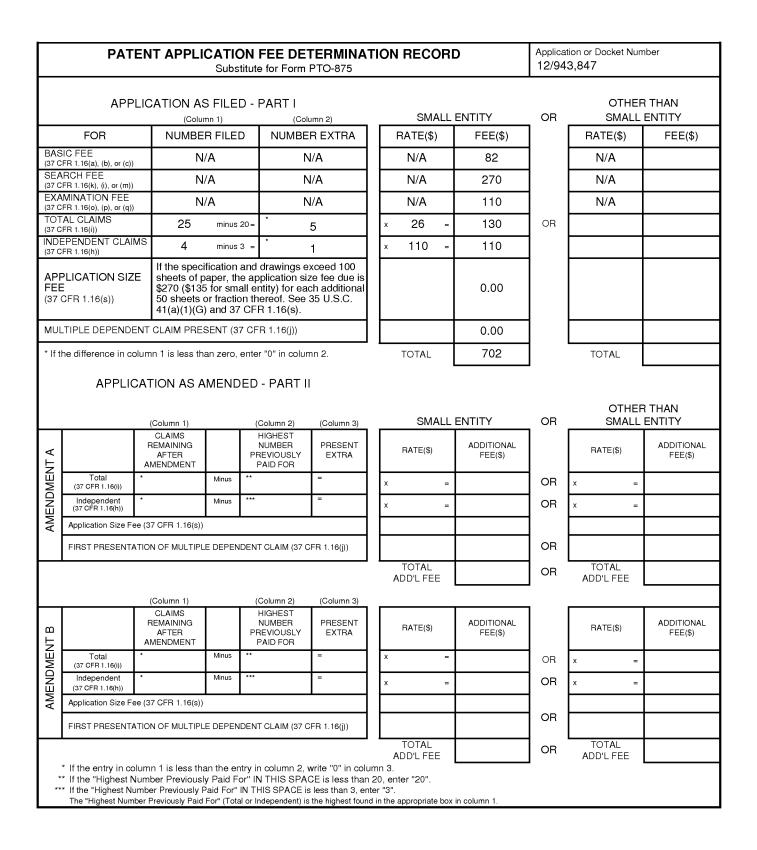
If a new application is being filed and the application includes the necessary components for a filing date (see 37 Ci 1.53(b)-(d) and MPEP 506), a Filing Receipt (37 CFR 1.54) will be issued in due course and the date shown on this Acknowledgement Receipt will establish the filing date of the application.

National Stage of an International Application under 35 U.S.C. 371

If a timely submission to enter the national stage of an international application is compliant with the conditions of 35 U.S.C. 371 and other applicable requirements a Form PCT/DO/EO/903 indicating acceptance of the application as a national stage submission under 35 U.S.C. 371 will be issued in addition to the Filing Receipt, in due course.

New International Application Filed with the USPTO as a Receiving Office

If a new international application is being filed and the international application includes the necessary components for an international filing date (see PCT Article 11 and MPEP 1810), a Notification of the International Application Number and of the International Filing Date (Form PCT/RO/105) will be issued in due course, subject to prescriptions concerning national security, and the date shown on this Acknowledgement Receipt will establish the international filing date of the application.



	United State	<u>'s Patent</u>	and Tradem	UNITED STA United States Address: COMMI PO. Box	a, Virginia 22313-1450			
APPLICATION NUMBER	FILING or 371(c) DATE	GRP ART UNIT	FIL FEE REC'D	ATTY.DOCKET.NO	TOT CLAIMS IND CLAIMS			
12/943,847	11/10/2010	2876	702	080379-000130US	25 4			
					CONFIRMATION NO. 4513			
20350				FILING F	RECEIPT			
TOWNSEND A	AND TOWNSE	ND AND C	REW, LLP					
TWO EMBAR	CADERO CEN	TER			*OC000000044630501*			
EIGHTH FLOO	*OC000000044630501*							
SAN FRANCISCO, CA 94111-3834								

Date Mailed: 11/24/2010

Receipt is acknowledged of this non-provisional patent application. The application will be taken up for examination in due course. Applicant will be notified as to the results of the examination. Any correspondence concerning the application must include the following identification information: the U.S. APPLICATION NUMBER, FILING DATE, NAME OF APPLICANT, and TITLE OF INVENTION. Fees transmitted by check or draft are subject to collection. Please verify the accuracy of the data presented on this receipt. If an error is noted on this Filing Receipt, please submit a written request for a Filing Receipt Correction. Please provide a copy of this Filing Receipt with the changes noted thereon. If you received a "Notice to File Missing Parts" for this application, please submit any corrections to this Filing Receipt with your reply to the Notice. When the USPTO processes the reply to the Notice, the USPTO will generate another Filing Receipt incorporating the requested corrections

Applicant(s)

Hermen-ard HULST, Amsterdam, NETHERLANDS; Patrick Sandor RACZ, Saint Heller, JERSEY;

Assignment For Published Patent Application

Smartflash Technologies Limited, Wickhams' Cay, VIRGIN ISLANDS, BRITISH

Power of Attorney: None

Domestic Priority data as claimed by applicant

This application is a CON of $12/014,558\ 01/15/2008$ which is a CON of $11/336,758\ 01/19/2006\ PAT\ 7,334,720$ which is a CON of $10/111,716\ 09/17/2002\ ABN$ which is a 371 of PCT/GB00/04110 10/25/2000

Foreign Applications

UNITED KINGDOM 9925227.2 11/25/1999

Request to Retrieve - This application either claims priority to one or more applications filed in an intellectual property Office that participates in the Priority Document Exchange (PDX) program or contains a proper **Request to Retrieve Electronic Priority Application(s)** (PTO/SB/38 or its equivalent). Consequently, the USPTO will attempt to electronically retrieve these priority documents.

If Required, Foreign Filing License Granted: 11/22/2010

The country code and number of your priority application, to be used for filing abroad under the Paris Convention, is **US 12/943,847**

Projected Publication Date: 03/03/2011

Non-Publication Request: No

Early Publication Request: No ** SMALL ENTITY ** Title

DATA STORAGE AND ACCESS SYSTEMS

Preliminary Class

235

PROTECTING YOUR INVENTION OUTSIDE THE UNITED STATES

Since the rights granted by a U.S. patent extend only throughout the territory of the United States and have no effect in a foreign country, an inventor who wishes patent protection in another country must apply for a patent in a specific country or in regional patent offices. Applicants may wish to consider the filing of an international application under the Patent Cooperation Treaty (PCT). An international (PCT) application generally has the same effect as a regular national patent application in each PCT-member country. The PCT process **simplifies** the filing of patent applications on the same invention in member countries, but **does not result** in a grant of "an international patent" and does not eliminate the need of applicants to file additional documents and fees in countries where patent protection is desired.

Almost every country has its own patent law, and a person desiring a patent in a particular country must make an application for patent in that country in accordance with its particular laws. Since the laws of many countries differ in various respects from the patent law of the United States, applicants are advised to seek guidance from specific foreign countries to ensure that patent rights are not lost prematurely.

Applicants also are advised that in the case of inventions made in the United States, the Director of the USPTO must issue a license before applicants can apply for a patent in a foreign country. The filing of a U.S. patent application serves as a request for a foreign filing license. The application's filing receipt contains further information and guidance as to the status of applicant's license for foreign filing.

Applicants may wish to consult the USPTO booklet, "General Information Concerning Patents" (specifically, the section entitled "Treaties and Foreign Patents") for more information on timeframes and deadlines for filing foreign patent applications. The guide is available either by contacting the USPTO Contact Center at 800-786-9199, or it can be viewed on the USPTO website at http://www.uspto.gov/web/offices/pac/doc/general/index.html.

For information on preventing theft of your intellectual property (patents, trademarks and copyrights), you may wish to consult the U.S. Government website, http://www.stopfakes.gov. Part of a Department of Commerce initiative, this website includes self-help "toolkits" giving innovators guidance on how to protect intellectual property in specific countries such as China, Korea and Mexico. For questions regarding patent enforcement issues, applicants may call the U.S. Government hotline at 1-866-999-HALT (1-866-999-4158).

LICENSE FOR FOREIGN FILING UNDER Title 35, United States Code, Section 184 Title 37, Code of Federal Regulations, 5.11 & 5.15

GRANTED

The applicant has been granted a license under 35 U.S.C. 184, if the phrase "IF REQUIRED, FOREIGN FILING LICENSE GRANTED" followed by a date appears on this form. Such licenses are issued in all applications where the conditions for issuance of a license have been met, regardless of whether or not a license may be required as set forth in 37 CFR 5.15. The scope and limitations of this license are set forth in 37 CFR 5.15(a) unless an earlier license has been issued under 37 CFR 5.15(b). The license is subject to revocation upon written notification. The date indicated is the effective date of the license, unless an earlier license of similar scope has been granted under 37 CFR 5.13 or 5.14.

This license is to be retained by the licensee and may be used at any time on or after the effective date thereof unless it is revoked. This license is automatically transferred to any related applications(s) filed under 37 CFR 1.53(d). This license is not retroactive.

The grant of a license does not in any way lessen the responsibility of a licensee for the security of the subject matter as imposed by any Government contract or the provisions of existing laws relating to espionage and the national security or the export of technical data. Licensees should apprise themselves of current regulations especially with respect to certain countries, of other agencies, particularly the Office of Defense Trade Controls, Department of State (with respect to Arms, Munitions and Implements of War (22 CFR 121-128)); the Bureau of Industry and Security, Department of Commerce (15 CFR parts 730-774); the Office of Foreign AssetsControl, Department of Treasury (31 CFR Parts 500+) and the Department of Energy.

NOT GRANTED

No license under 35 U.S.C. 184 has been granted at this time, if the phrase "IF REQUIRED, FOREIGN FILING LICENSE GRANTED" DOES NOT appear on this form. Applicant may still petition for a license under 37 CFR 5.12, if a license is desired before the expiration of 6 months from the filing date of the application. If 6 months has lapsed from the filing date of this application and the licensee has not received any indication of a secrecy order under 35 U.S.C. 181, the licensee may foreign file the application pursuant to 37 CFR 5.15(b).

I hereby certify that this correspondence is being filed via EFS-Web with the United States Patent and Trademark Office on <u>December 21</u> 2010

TOWNSEND and TOWNSEND and CREW LLP

 $\sqrt{2}$ By:_

IN THE UNITED STATES PATENT AND TRADEMARK OFFICE

In re application of:

Patrick RACZ, et al.

Application No.: 12/943,847

Filed: November 10, 2010

For: DATA STORAGE AND ACCESS SYSTEMS

Customer No.: 20350

Commissioner for Patents P.O. Box 1450 Alexandria, VA 22313-1450

Commissioner:

Attached is a copy of the official Filing Receipt received from the Patent and Trademark Office in the above-noted patent application for which issuance of a corrected filing receipt is respectfully requested.

The filing date of the foreign priority application is listed incorrectly. Please correct as follows:

UNITED KINGDOM 9925227. 11/25/1999 10/25/1999

The requested corrections are shown on the enclosed copy of the Official Filing

Receipt.

Confirmation	No.: 4513
Examiner:	Not Yet Assigned
Art Unit:	2876
REQUEST FOR	OR CORRECTED FILING

Patrick RACZ, et al. Application No.: 12/943,847 Page 2

The undersigned believes that no fee is due for correction of the Filing Receipt.

However, if applicable, please charge any additional fees or credit overpayment to Deposit

Account No. 20-1430.

Respectfully submitted, 163 R

Customer No. 20350

TOWNSEND and TOWNSEND and CREW LLP Two Embarcadero Center, Eighth Floor San Francisco, California 94111-3834 Tel: 925-472-5000 Fax: 415 576-0300 JDL:sep

63062098 v1

	United State	<u>s Patent</u>	and Tradem	UNITED STAT United States I Addres: COMMISS P.Q. Box 14	Virginia 22313-1450		
APPLICATION NUMBER	FILING or 371(c) DATE	GRP ART UNIT	FIL FEE REC'D	ATTY.DOCKET.NO	TOT CLAIMS IND CLAIMS		
12/943,847	11/10/2010	2876	702	080379-000130US	25 4		
					CONFIRMATION NO. 4513		
20350				FILING RE	ECEIPT		
TOWNSEND A	AND TOWNSE	ND AND C	REW, LLP				
EIGHTH FLOC	DR			*	DC000000044630501*		
SAN FRANCIS	SCO, CA 94111	-3834					

Date Mailed: 11/24/2010

Receipt is acknowledged of this non-provisional patent application. The application will be taken up for examination in due course. Applicant will be notified as to the results of the examination. Any correspondence concerning the application must include the following identification information: the U.S. APPLICATION NUMBER, FILING DATE, NAME OF APPLICANT, and TITLE OF INVENTION. Fees transmitted by check or draft are subject to collection. Please verify the accuracy of the data presented on this receipt. If an error is noted on this Filing Receipt, please submit a written request for a Filing Receipt Correction. Please provide a copy of this Filing Receipt with the changes noted thereon. If you received a "Notice to File Missing Parts" for this application, please submit any corrections to this Filing Receipt with your reply to the Notice. When the USPTO processes the reply to the Notice, the USPTO will generate another Filing Receipt incorporating the requested corrections

Applicant(s)

Hermen-ard HULST, Amsterdam, NETHERLANDS; Patrick Sandor RACZ, Saint Heller, JERSEY;

Assignment For Published Patent Application

Smartflash Technologies Limited, Wickhams' Cay, VIRGIN ISLANDS, BRITISH

Power of Attorney: None

Domestic Priority data as claimed by applicant

This application is a CON of $12/014,558\ 01/15/2008$ which is a CON of $11/336,758\ 01/19/2006\ PAT\ 7,334,720$ which is a CON of $10/111,716\ 09/17/2002\ ABN$ which is a 371 of PCT/GB00/04110 10/25/2000

Foreign Applications

UNITED KINGDOM 9925227.2 11/25/1999-

```
10/25/1999
```

Request to Retrieve - This application either claims priority to one or more applications filed in an intellectual property Office that participates in the Priority Document Exchange (PDX) program or contains a proper **Request to Retrieve Electronic Priority Application(s)** (PTO/SB/38 or its equivalent). Consequently, the USPTO will attempt to electronically retrieve these priority documents.

If Required, Foreign Filing License Granted: 11/22/2010

The country code and number of your priority application, to be used for filing abroad under the Paris Convention, is **US 12/943,847**

Projected Publication Date: 03/03/2011

Non-Publication Request: No

Early Publication Request: No ** SMALL ENTITY ** Title

DATA STORAGE AND ACCESS SYSTEMS

Preliminary Class

235

PROTECTING YOUR INVENTION OUTSIDE THE UNITED STATES

Since the rights granted by a U.S. patent extend only throughout the territory of the United States and have no effect in a foreign country, an inventor who wishes patent protection in another country must apply for a patent in a specific country or in regional patent offices. Applicants may wish to consider the filing of an international application under the Patent Cooperation Treaty (PCT). An international (PCT) application generally has the same effect as a regular national patent application in each PCT-member country. The PCT process **simplifies** the filing of patent applications on the same invention in member countries, but **does not result** in a grant of "an international patent" and does not eliminate the need of applicants to file additional documents and fees in countries where patent protection is desired.

Almost every country has its own patent law, and a person desiring a patent in a particular country must make an application for patent in that country in accordance with its particular laws. Since the laws of many countries differ in various respects from the patent law of the United States, applicants are advised to seek guidance from specific foreign countries to ensure that patent rights are not lost prematurely.

Applicants also are advised that in the case of inventions made in the United States, the Director of the USPTO must issue a license before applicants can apply for a patent in a foreign country. The filing of a U.S. patent application serves as a request for a foreign filing license. The application's filing receipt contains further information and guidance as to the status of applicant's license for foreign filing.

Applicants may wish to consult the USPTO booklet, "General Information Concerning Patents" (specifically, the section entitled "Treaties and Foreign Patents") for more information on timeframes and deadlines for filing foreign patent applications. The guide is available either by contacting the USPTO Contact Center at 800-786-9199, or it can be viewed on the USPTO website at http://www.uspto.gov/web/offices/pac/doc/general/index.html.

For information on preventing theft of your intellectual property (patents, trademarks and copyrights), you may wish to consult the U.S. Government website, http://www.stopfakes.gov. Part of a Department of Commerce initiative, this website includes self-help "toolkits" giving innovators guidance on how to protect intellectual property in specific countries such as China, Korea and Mexico. For questions regarding patent enforcement issues, applicants may call the U.S. Government hotline at 1-866-999-HALT (1-866-999-4158).

LICENSE FOR FOREIGN FILING UNDER Title 35, United States Code, Section 184 Title 37, Code of Federal Regulations, 5.11 & 5.15

GRANTED

The applicant has been granted a license under 35 U.S.C. 184, if the phrase "IF REQUIRED, FOREIGN FILING LICENSE GRANTED" followed by a date appears on this form. Such licenses are issued in all applications where the conditions for issuance of a license have been met, regardless of whether or not a license may be required as set forth in 37 CFR 5.15. The scope and limitations of this license are set forth in 37 CFR 5.15(a) unless an earlier license has been issued under 37 CFR 5.15(b). The license is subject to revocation upon written notification. The date indicated is the effective date of the license, unless an earlier license of similar scope has been granted under 37 CFR 5.13 or 5.14.

This license is to be retained by the licensee and may be used at any time on or after the effective date thereof unless it is revoked. This license is automatically transferred to any related applications(s) filed under 37 CFR 1.53(d). This license is not retroactive.

The grant of a license does not in any way lessen the responsibility of a licensee for the security of the subject matter as imposed by any Government contract or the provisions of existing laws relating to espionage and the national security or the export of technical data. Licensees should apprise themselves of current regulations especially with respect to certain countries, of other agencies, particularly the Office of Defense Trade Controls, Department of State (with respect to Arms, Munitions and Implements of War (22 CFR 121-128)); the Bureau of Industry and Security, Department of Commerce (15 CFR parts 730-774); the Office of Foreign AssetsControl, Department of Treasury (31 CFR Parts 500+) and the Department of Energy.

NOT GRANTED

No license under 35 U.S.C. 184 has been granted at this time, if the phrase "IF REQUIRED, FOREIGN FILING LICENSE GRANTED" DOES NOT appear on this form. Applicant may still petition for a license under 37 CFR 5.12, if a license is desired before the expiration of 6 months from the filing date of the application. If 6 months has lapsed from the filing date of this application and the licensee has not received any indication of a secrecy order under 35 U.S.C. 181, the licensee may foreign file the application pursuant to 37 CFR 5.15(b).

Electronic Acknowledgement Receipt						
EFS ID:	9088352					
Application Number:	12943847					
International Application Number:						
Confirmation Number:	4513					
Title of Invention:	DATA STORAGE AND ACCESS SYSTEMS					
First Named Inventor/Applicant Name:	Hermen-ard HULST					
Customer Number:	20350					
Filer:	Jason Donald Lohr/Scott Pugh					
Filer Authorized By:	Jason Donald Lohr					
Attorney Docket Number:	080379-000130US					
Receipt Date:	21-DEC-2010					
Filing Date:	10-NOV-2010					
Time Stamp:	16:21:06					
Application Type:	Utility under 35 USC 111(a)					

Payment information:

Submitted wit	th Payment		no						
File Listing:									
Document Number	Document Description		File Name	File Size(Bytes)/ Message Digest	Multi Part /.zip	Pages (if appl.)			
1	Request for Corrected Filing Receipt		quest_Correct_FR_080379_0 00130US.pdf	215340 f83f1517c4f52cf66aba4f70e32f454796ebb 990	no	5			
Warnings :									
Information:									

This Acknowledgement Receipt evidences receipt on the noted date by the USPTO of the indicated documents, characterized by the applicant, and including page counts, where applicable. It serves as evidence of receipt similar to a Post Card, as described in MPEP 503.

New Applications Under 35 U.S.C. 111

If a new application is being filed and the application includes the necessary components for a filing date (see 37 CFR 1.53(b)-(d) and MPEP 506), a Filing Receipt (37 CFR 1.54) will be issued in due course and the date shown on this Acknowledgement Receipt will establish the filing date of the application.

National Stage of an International Application under 35 U.S.C. 371

If a timely submission to enter the national stage of an international application is compliant with the conditions of 35 U.S.C. 371 and other applicable requirements a Form PCT/DO/EO/903 indicating acceptance of the application as a national stage submission under 35 U.S.C. 371 will be issued in addition to the Filing Receipt, in due course.

New International Application Filed with the USPTO as a Receiving Office

If a new international application is being filed and the international application includes the necessary components for an international filing date (see PCT Article 11 and MPEP 1810), a Notification of the International Application Number and of the International Filing Date (Form PCT/RO/105) will be issued in due course, subject to prescriptions concerning national security, and the date shown on this Acknowledgement Receipt will establish the international filing date of the application.

	United State	<u>s Patent</u>	and Tradema	ARK OFFICE United States Patent Address: COMMISSIONER PC. Box 1450 Alexandria, Virginia 2 www.uspto.gov	and Trademark (FOR PATENTS	
APPLICATION NUMBER	FILING or 371(c) DATE	GRP ART UNIT	FIL FEE REC'D	ATTY.DOCKET.NO	TOT CLAIMS	IND CLAIMS
12/943,847	11/10/2010	2887	702	080379-000130US	25	4
				CON	IFIRMATION	NO. 4513
20350				CORRECTED	FILING REC	EIPT
TOWNSEND A	AND TOWNSE	ND AND C	REW, LLP			
TWO EMBAR	CADERO CEN	TER				
EIGHTH FLOO	DR			*OC000	0000045131547	*
SAN FRANCIS	SCO, CA 94111	1-3834				

Date Mailed: 12/29/2010

Receipt is acknowledged of this non-provisional patent application. The application will be taken up for examination in due course. Applicant will be notified as to the results of the examination. Any correspondence concerning the application must include the following identification information: the U.S. APPLICATION NUMBER, FILING DATE, NAME OF APPLICANT, and TITLE OF INVENTION. Fees transmitted by check or draft are subject to collection. Please verify the accuracy of the data presented on this receipt. If an error is noted on this Filing Receipt, please submit a written request for a Filing Receipt Correction. Please provide a copy of this Filing Receipt with the changes noted thereon. If you received a "Notice to File Missing Parts" for this application, please submit any corrections to this Filing Receipt with your reply to the Notice. When the USPTO processes the reply to the Notice, the USPTO will generate another Filing Receipt incorporating the requested corrections

Applicant(s)

Hermen-ard HULST, Amsterdam, NETHERLANDS; Patrick Sandor RACZ, Saint Heller, JERSEY;

Assignment For Published Patent Application

Smartflash Technologies Limited, Wickhams' Cay, VIRGIN ISLANDS, BRITISH

Power of Attorney: None

Domestic Priority data as claimed by applicant

This application is a CON of $12/014,558\ 01/15/2008$ which is a CON of $11/336,758\ 01/19/2006\ PAT\ 7,334,720$ which is a CON of $10/111,716\ 09/17/2002\ ABN$ which is a 371 of PCT/GB00/04110 10/25/2000

Foreign Applications

UNITED KINGDOM 9925227.2 10/25/1999

Request to Retrieve - This application either claims priority to one or more applications filed in an intellectual property Office that participates in the Priority Document Exchange (PDX) program or contains a proper **Request to Retrieve Electronic Priority Application(s)** (PTO/SB/38 or its equivalent). Consequently, the USPTO will attempt to electronically retrieve these priority documents.

If Required, Foreign Filing License Granted: 11/22/2010

The country code and number of your priority application, to be used for filing abroad under the Paris Convention, is **US 12/943,847**

Projected Publication Date: 03/31/2011

Non-Publication Request: No

Early Publication Request: No ** SMALL ENTITY ** Title

DATA STORAGE AND ACCESS SYSTEMS

Preliminary Class

235

PROTECTING YOUR INVENTION OUTSIDE THE UNITED STATES

Since the rights granted by a U.S. patent extend only throughout the territory of the United States and have no effect in a foreign country, an inventor who wishes patent protection in another country must apply for a patent in a specific country or in regional patent offices. Applicants may wish to consider the filing of an international application under the Patent Cooperation Treaty (PCT). An international (PCT) application generally has the same effect as a regular national patent application in each PCT-member country. The PCT process **simplifies** the filing of patent applications on the same invention in member countries, but **does not result** in a grant of "an international patent" and does not eliminate the need of applicants to file additional documents and fees in countries where patent protection is desired.

Almost every country has its own patent law, and a person desiring a patent in a particular country must make an application for patent in that country in accordance with its particular laws. Since the laws of many countries differ in various respects from the patent law of the United States, applicants are advised to seek guidance from specific foreign countries to ensure that patent rights are not lost prematurely.

Applicants also are advised that in the case of inventions made in the United States, the Director of the USPTO must issue a license before applicants can apply for a patent in a foreign country. The filing of a U.S. patent application serves as a request for a foreign filing license. The application's filing receipt contains further information and guidance as to the status of applicant's license for foreign filing.

Applicants may wish to consult the USPTO booklet, "General Information Concerning Patents" (specifically, the section entitled "Treaties and Foreign Patents") for more information on timeframes and deadlines for filing foreign patent applications. The guide is available either by contacting the USPTO Contact Center at 800-786-9199, or it can be viewed on the USPTO website at http://www.uspto.gov/web/offices/pac/doc/general/index.html.

For information on preventing theft of your intellectual property (patents, trademarks and copyrights), you may wish to consult the U.S. Government website, http://www.stopfakes.gov. Part of a Department of Commerce initiative, this website includes self-help "toolkits" giving innovators guidance on how to protect intellectual property in specific countries such as China, Korea and Mexico. For questions regarding patent enforcement issues, applicants may call the U.S. Government hotline at 1-866-999-HALT (1-866-999-4158).

LICENSE FOR FOREIGN FILING UNDER Title 35, United States Code, Section 184 Title 37, Code of Federal Regulations, 5.11 & 5.15

GRANTED

The applicant has been granted a license under 35 U.S.C. 184, if the phrase "IF REQUIRED, FOREIGN FILING LICENSE GRANTED" followed by a date appears on this form. Such licenses are issued in all applications where the conditions for issuance of a license have been met, regardless of whether or not a license may be required as set forth in 37 CFR 5.15. The scope and limitations of this license are set forth in 37 CFR 5.15(a) unless an earlier license has been issued under 37 CFR 5.15(b). The license is subject to revocation upon written notification. The date indicated is the effective date of the license, unless an earlier license of similar scope has been granted under 37 CFR 5.13 or 5.14.

This license is to be retained by the licensee and may be used at any time on or after the effective date thereof unless it is revoked. This license is automatically transferred to any related applications(s) filed under 37 CFR 1.53(d). This license is not retroactive.

The grant of a license does not in any way lessen the responsibility of a licensee for the security of the subject matter as imposed by any Government contract or the provisions of existing laws relating to espionage and the national security or the export of technical data. Licensees should apprise themselves of current regulations especially with respect to certain countries, of other agencies, particularly the Office of Defense Trade Controls, Department of State (with respect to Arms, Munitions and Implements of War (22 CFR 121-128)); the Bureau of Industry and Security, Department of Commerce (15 CFR parts 730-774); the Office of Foreign AssetsControl, Department of Treasury (31 CFR Parts 500+) and the Department of Energy.

NOT GRANTED

No license under 35 U.S.C. 184 has been granted at this time, if the phrase "IF REQUIRED, FOREIGN FILING LICENSE GRANTED" DOES NOT appear on this form. Applicant may still petition for a license under 37 CFR 5.12, if a license is desired before the expiration of 6 months from the filing date of the application. If 6 months has lapsed from the filing date of this application and the licensee has not received any indication of a secrecy order under 35 U.S.C. 181, the licensee may foreign file the application pursuant to 37 CFR 5.15(b).

A COMPANY			UNITED STATES DEPAR United States Patent and Address: COMMISSIONER F P.O. Box 1450 Alexandria, Virginia 22; www.uspto.gov	Trademark Office FOR PATENTS
APPLICATION NO.	FILING DATE	FIRST NAMED INVENTOR	ATTORNEY DOCKET NO.	CONFIRMATION NO
12/943,847	11/10/2010	Hermen-ard HULST	080379-000130US	4513
TWO EMBAR	7590 01/13/2011 TOWNSEND & STOCKT CADERO CENTER	ON LLP	EXAM LE, THIE	
EIGHTH FLO SAN FRANCI	OR SCO, CA 94111-3834		ART UNIT	PAPER NUMBER
			2887	
			MAIL DATE	DELIVERY MODE
			MAIL DATE	DEDIVERTINODE

Please find below and/or attached an Office communication concerning this application or proceeding.

The time period for reply, if any, is set in the attached communication.

	Application No.	Applicant(s)							
	12/943,847	HULST ET AL.							
Office Action Summary	Examiner	Art Unit							
	THIEN M. LE	2887							
The MAILING DATE of this communication appears on the cover sheet with the correspondence address Period for Reply									
 A SHORTENED STATUTORY PERIOD FOR REPL WHICHEVER IS LONGER, FROM THE MAILING I Extensions of time may be available under the provisions of 37 CFR 1. after SIX (6) MONTHS from the mailing date of this communication. If NO period for reply is specified above, the maximum statutory period Failure to reply within the set or extended period for reply will, by statut Any reply received by the Office later than three months after the mailin earned patent term adjustment. See 37 CFR 1.704(b). 	DATE OF THIS COMMUNICATION 136(a). In no event, however, may a reply be tir will apply and will expire SIX (6) MONTHS from e, cause the application to become ABANDONE	N. nely filed the mailing date of this communication. D (35 U.S.C. § 133).							
Status									
1) Responsive to communication(s) filed on									
	s action is non-final.								
3) Since this application is in condition for allows		osecution as to the merits is							
closed in accordance with the practice under	Ex parte Quayle, 1935 C.D. 11, 4	53 O.G. 213.							
Disposition of Claims									
4) Claim(s) <u>1-25</u> is/are pending in the application	٦.								
4a) Of the above claim(s) is/are withdra									
5) Claim(s) <u>17-23</u> is/are allowed.									
6) Claim(s) <u>1,2,5,7,8,14-16,24 and 25</u> is/are reje	ected.								
7) Claim(s) <u>3,4,6 and 9-13</u> is/are objected to.									
8) Claim(s) are subject to restriction and/	or election requirement.								
Application Papers									
9) The specification is objected to by the Examin	er.								
10) The drawing(s) filed on <u>10 November 2010</u> is/		ted to by the Examiner.							
Applicant may not request that any objection to the	e drawing(s) be held in abeyance. Se	e 37 CFR 1.85(a).							
Replacement drawing sheet(s) including the correct	ction is required if the drawing(s) is ob	jected to. See 37 CFR 1.121(d).							
11) The oath or declaration is objected to by the E	xaminer. Note the attached Office	Action or form PTO-152.							
Priority under 35 U.S.C. § 119									
12) Acknowledgment is made of a claim for foreig a) All b) Some * c) None of:	n priority under 35 U.S.C. § 119(a)-(d) or (f).							
1. Certified copies of the priority documer	ts have been received								
2. Certified copies of the priority document		ion No.							
3. Copies of the certified copies of the prior									
	application from the International Bureau (PCT Rule 17.2(a)).								
* See the attached detailed Office action for a list of the certified copies not received.									
Attachment(s)									
1) 🔀 Notice of References Cited (PTO-892)	4) 🔲 Interview Summary								
2) \square Notice of Draftsperson's Patent Drawing Review (PTO-948)	Paper No(s)/Mail D 5)								
3) Information Disclosure Statement(s) (PTO/SB/08) Paper No(s)/Mail Date <u>11/12/2010; 11/10/2010</u> .	6) Other:								
LUS. Patent and Trademark Office PTOL-326 (Rev. 08-06) Office A	Action Summary Pa	art of Paper No./Mail Date 20110111							

DETAILED ACTION

Claim Rejections - 35 USC § 102

The following is a quotation of the appropriate paragraphs of 35 U.S.C. 102 that

form the basis for the rejections under this section made in this Office action:

A person shall be entitled to a patent unless -

(b) the invention was patented or described in a printed publication in this or a foreign country or in public use or on sale in this country, more than one year prior to the date of application for patent in the United States.

(e) the invention was described in (1) an application for patent, published under section 122(b), by another filed in the United States before the invention by the applicant for patent or (2) a patent granted on an application for patent by another filed in the United States before the invention by the applicant for patent, except that an international application filed under the treaty defined in section 351(a) shall have the effects for purposes of this subsection of an application filed in the United States only if the international application designated the United States and was published under Article 21(2) of such treaty in the English language.

Claims 1, 2, 5, 7-8, 14-16 and 24-25 are rejected under 35 U.S.C. 102(b) as

being anticipated by Hara (Hara – 4,697,073).

Regarding claims 1, 14-16 and 24-25, Hara discloses a portable data carrier 1

(figure 1) comprising: (i) an interface for reading and writing data (figure 1, holes 11A for

mounting contacts); (i) a non-volatile memory (5) coupled to the interface (figure 2,

figure 4); (iii) a non-volatile payment data memory (figure 3, figure 4, figure 5). The

following quotes that are also relied upon are herein presented for further reviews:

(15) EP-ROM 61 has memory areas as shown in FIG. 5. More specifically, EP-ROM 61 has identification data area 70, in which owner's identification data is stored, and application data area 80, in which data of the history of transactions using the IC card is stored. Identification data area 70 includes manufacturer's data section, in which data is written by the manufacturer of the IC card, issuer's data section 72, in which data is written by issuer, and owner's data section 73, in which data is written by the owner of the IC card. Manufacturer's data section 71 has CA (card authenticator) memory area 71 and MPRK (manufacturer's private key code) memory area 71B. In CA memory area 71A is stored an CA code consisting of 64 bits, for instance, which is peculier

to each IC card. The CA code is transmitted to a card terminal (not shown) to be used for the computation of SAN (sales approval number).

Regarding claims 2, 5, 7-8, see the discussion regarding claim 1. Further, see figures 4- 5 and their descriptions for the CPU and the code for accessing the data carrier.

Allowable Subject Matter

Claims 17-23 are allowed.

Claims 3-4, 6, 9-13 are objected to as being dependent upon a rejected base claim, but would be allowable if rewritten in independent form including all of the limitations of the base claim and any intervening claims.

The following is a statement of reasons for the indication of allowable subject matter: The prior art fails to disclose a data access device comprising: a user interface, a data carrier interface, a program store, a processor, a code having the functions and characteristics as recited in claim 17. The prior art also fails to disclose a portable data carrier as recited in claim 1 further including the limitations of claims 3-4, 6 and 9-13.

Conclusion

Any inquiry concerning this communication or earlier communications from the examiner should be directed to THIEN M. LE whose telephone number is (571)272-

Application/Control Number: 12/943,847 Art Unit: 2887

2396. The examiner can normally be reached on Monday - Friday from 7:30am - 4:00pm.

If attempts to reach the examiner by telephone are unsuccessful, the examiner's supervisor, Steve S. Paik can be reached on (571) 272-2404. The fax phone number for the organization where this application or proceeding is assigned is 571-273-8300.

Information regarding the status of an application may be obtained from the Patent Application Information Retrieval (PAIR) system. Status information for published applications may be obtained from either Private PAIR or Public PAIR. Status information for unpublished applications is available through Private PAIR only. For more information about the PAIR system, see http://pair-direct.uspto.gov. Should you have questions on access to the Private PAIR system, contact the Electronic Business Center (EBC) at 866-217-9197 (toll-free). If you would like assistance from a USPTO Customer Service Representative or access to the automated information system, call 800-786-9199 (IN USA OR CANADA) or 571-272-1000.

> /Thien M. Le/ Primary Examiner, Art Unit 2887

Notice of References Cited	Application/Control No. 12/943,847	Applicant(s)/Patent Under Reexamination HULST ET AL.				
Notice of Helefences cited	Examiner	Art Unit				
	THIEN M. LE	2887	Page 1 of 1			

U.S. PATENT DOCUMENTS

*		Document Number Country Code-Number-Kind Code	Date MM-YYYY	Name	Classification
*	А	US-7,334,720	02-2008	Hulst et al.	235/380
*	В	US-2003/0168515	09-2003	Gray, Robert J.	235/492
*	С	US-7,000,836	02-2006	Saeki, Kazuto	235/451
*	D	US-4,697,073	09-1987	Hara, Kazuya	235/487
	Е	US-			
	F	US-			
	G	US-			
	Н	US-			
	—	US-			
	J	US-			
	К	US-			
	L	US-			
	М	US-			

FOREIGN PATENT DOCUMENTS

*		Document Number Country Code-Number-Kind Code	Date MM-YYYY	Country	Name	Classification
	Ν					
	0					
	Ρ					
	q					
	R					
	s					
	Т					

NON-PATENT DOCUMENTS

*		Include as applicable: Author, Title Date, Publisher, Edition or Volume, Pertinent Pages)
	υ	
	v	
	w	
	x	

*A copy of this reference is not being furnished with this Office action. (See MPEP § 707.05(a).) Dates in MM-YYYY format are publication dates. Classifications may be US or foreign.

Index of Claims						Application/Control No. Applicant(s)/Patent Under Reexamination HULLOT FT AL						r				
					12943847 H					HULS	HULST ET AL.					
						Ex	aminer					Art Ur	nit			
						ТН	IIEN M LE	-				2887				
✓	R	ejected		-	C	an	celled		N	Non-I	Ele	cted		Α	Ар	peal
=	А	llowed		÷	R	lesi	tricted		Ι	Interf	ere	ence		0	Obj∈	ected
	Claime r	enumbered	in the c	2000 (order a		sented by	annlia	ant			СРА] Т.С	D. □	R.1.47
						s hie	sented by	арриса		D 4 7 5		UFA	L	J 1.L	л. Ц	n. 1.4/
	CLA							1		DATE			1			
F	inal	Original	01/11/2	2011												
		1	✓ ✓													
		2														
		3	0													<u> </u>
		4 5	 ✓													
		6	0													
		7	 ✓													
		8	✓													
		9	0													
		10	0													
		11	0													
		12	0													1
		13	0													
		14	✓													
		15	✓													
		16	~													
		17	=													
		18	=													
		19	=													<u> </u>
		20	=													ļ
		21	=													ļ
L		22	=													<u> </u>
L		23	=													
		24	✓													
		25	✓					1			1					

	Application/Control No.	Applicant(s)/Patent Under Reexamination
Search Notes	12943847	HULST ET AL.
	Examiner	Art Unit
	THIEN M LE	2887

SEARCHED					
Class	Subclass	Date	Examiner		
235	380, 382, 382.5, 383, 492, 493	1/11/2011	LTM		

SEARCH NOTES		
Search Notes	Date	Examiner
Review Parent Applications; EAST	1/11/2011	LTM

INTERFERENCE SEARCH					
Class	Subclass	Date	Examiner		

EAST Search History

EAST Search History (Prior Art)

Ref #	Hits	Search Query	DBs	Default Operator	Plurals	Time Stamp
S1	1	("7334720").PN.	US-PGPUB; USPAT	OR	OFF	2011/01/10 15:21
\$2	1	S1 and (portable adj2 data adj2 carrier)	US-PGPUB; USPAT; USOCR; EPO; JPO; DERWENT; IBM_TDB	OR	OFF	2011/01/10 15:23
S3	369	card same (contacts near20 two near20 set)	US-PGPUB; USPAT; USOCR; EPO; JPO; DERWENT; IBM_TDB	OR	OFF	2011/01/10 15:52
S4	3	card same (contacts near20 two near20 set) same payment\$4	US-PGPUB; USPAT; USOCR; EPO; JPO; DERWENT; IBM_TDB	OR	OFF	2011/01/10 15:52
S5	7	card same (contacts near20 two near20 set) same internal same external	US-PGPUB; USPAT; USOCR; EPO; JPO; DERWENT; IBM_TDB	OR	OFF	2011/01/10 16:01
S 6	1376	card same (data near10 memory) same (transaction near10 memory)	US-PGPUB; USPAT; USOCR; EPO; JPO; DERWENT; IBM_TDB	OR	OFF	2011/01/10 16:02
S7	397	((IC or smart) adj1 card) same (data near10 memory) same (transaction \$1 near10 memory)	US-PGPUB; USPAT; USOCR; EPO; JPO; DERWENT; IBM_TDB	OR	OFF	2011/01/10 16:02

58	172	S7 and "235"/\$. ccls.	US-PGPUB; USPAT; USOCR; EPO; JPO; DERWENT; IBM_TDB	OR	OFF	2011/01/10 16:02
S 9	15	((IC or smart) adj1 card) same (data near10 memory) same (transaction \$1 near10 memory) same (contacts)	US-PGPUB; USPAT; USOCR; EPO; JPO; DERWENT; IBM_TDB	OR	OFF	2011/01/10 16:05
S10	3041	((IC or smart) adj1 card) same (two near20 (IC or module\$1))	US-PGPUB; USPAT; USOCR; EPO; JPO; DERWENT; IBM_TDB	OR	OFF	2011/01/10 16:07
S11	276	((IC or smart) adj1 card) same ((dual) near5 (IC or module \$1))	US-PGPUB; USPAT; USOCR; EPO; JPO; DERWENT; IBM_TDB	OR	OFF	2011/01/10 16:07
S12	124	((IC or smart) adj1 card) same ((dual) near5 (IC or module \$1)) same contact \$1	US-PGPUB; USPAT; USOCR; EPO; JPO; DERWENT; IBM_TDB	OR	OFF	2011/01/10 16:07
S13	9	((IC or smart) adj1 card) same ((dual) near5 (IC or module \$1)) same contact \$1 same (point\$1)	US-PGPUB; USPAT; USOCR; EPO; JPO; DERWENT; IBM_TDB	OR	OFF	2011/01/10 16:09
S14	0	((IC or smart) adj1 card) same ((dual) near5 (memory)) same contact\$1 same (point\$1)	US-PGPUB; USPAT; USOCR; EPO; JPO; DERWENT; IBM_TDB	OR	OFF	2011/01/10 16:10
S15	24	((IC or smart) adj1 card) same (dual) same contact\$1 same (point\$1)	US-PGPUB; USPAT; USOCR; EPO; JPO; DERWENT; IBM_TDB	OR	OFF	2011/01/10 16:10

S16	4	((IC or smart) adj1 card) same ((dual) near5 (ICs or modules)) same contact\$1	US-PGPUB; USPAT; USOCR; EPO; JPO; DERWENT; IBM_TDB	OR	OFF	2011/01/10 16:12
S17	18	((IC or smart) adj1 card) same ((dual or two) near5 (ICs or modules)) same contact\$1	US-PGPUB; USPAT; USOCR; EPO; JPO; DERWENT; IBM_TDB	OR	OFF	2011/01/10 16:13
S18	220	(card) same ((dual or two) near5 (ICs or modules)) same contact\$1	US-PGPUB; USPAT; USOCR; EPO; JPO; DERWENT; IBM_TDB	OR	OFF	2011/01/10 16:19
S19	2	(card) same ((dual or two) near5 (ICs or modules)) same contact\$1 same (payment\$1 or transaction\$1 or bonus\$1)	US-PGPUB; USPAT; USOCR; EPO; JPO; DERWENT; IBM_TDB	OR	OFF	2011/01/10 16:20
S20	52	(card) same ((dual or two) near5 (ICs or modules)) same (payment\$1 or transaction\$1 or bonus\$1)	US-PGPUB; USPAT; USOCR; EPO; JPO; DERWENT; IBM_TDB	OR	OFF	2011/01/10 16:21
S21	5753	two near10 set near10 contacts	US-PGPUB; USPAT; USOCR; EPO; JPO; DERWENT; IBM_TDB	OR	OFF	2011/01/10 16:27
S22	4128	dual near10 contacts	US-PGPUB; USPAT; USOCR; EPO; JPO; DERWENT; IBM_TDB	OR	OFF	2011/01/10 16:27
S23	135	(two near10 set near10 contacts) near30 card	US-PGPUB; USPAT; USOCR; EPO; JPO; DERWENT; IBM_TDB	OR	OFF	2011/01/10 16:28

S24	128	(dual near10 contacts) near30 card	US-PGPUB; USPAT; USOCR; EPO; JPO; DERWENT; IBM_TDB	OR	OFF	2011/01/10 16:28
S25	262	S23 or S24	US-PGPUB; USPAT; USOCR; EPO; JPO; DERWENT; IBM_TDB	OR	OFF	2011/01/10 16:28
S26	77	S25 and "235"/\$. ccls.	US-PGPUB; USPAT; USOCR; EPO; JPO; DERWENT; IBM_TDB	OR	OFF	2011/01/10 16:28
S27	107	(data adj1 memory) same (payment near5 memory)	US-PGPUB; USPAT; USOCR; EPO; JPO; DERWENT; IBM_TDB	OR	OFF	2011/01/10 16:31
S28	42	(data adj1 memory) same (payment near5 memory) same (card)	US-PGPUB; USPAT; USOCR; EPO; JPO; DERWENT; IBM_TDB	OR	OFF	2011/01/10 16:32
S29	6760	(two adj2 IC)	US-PGPUB; USPAT; USOCR; EPO; JPO; DERWENT; IBM_TDB	OR	OFF	2011/01/11 08:54
S30	565	(dual adj2 IC)	US-PGPUB; USPAT; USOCR; EPO; JPO; DERWENT; IBM_TDB	OR	OFF	2011/01/11 08:54
S31	33	(dual adj2 IC\$1) same ((transaction \$1 or credit or smart) adj2 card)	US-PGPUB; USPAT; USOCR; EPO; JPO; DERWENT; IBM_TDB	OR	OFF	2011/01/11 08:54

S32	3	(("6732936") or	US-PGPUB;	OR	OFF	2011/01/11
		("4697073") or	USPAT			09:12
		("6290137")).PN.				

EAST Search History (Interference)

< This search history is empty>

1/11/2011 2:44:00 PM

C:\ Documents and Settings\ TLe4\ My Documents\ EAST\ Workspaces\ 12943847.wsp

Substitute	for form 1449/PTO			C	Complete if Known		
				Application Number	12/943,847		
INFO	RMATION DIS	SCLOS	SURE	Filing Date	November 10, 2010		
STA	STATEMENT BY APPLICANT			First Named Inventor	RACZ, Patrick		
				Art Unit	2876		
	(Use as many sheets as necessary)			Examiner Name			
Sheet	1	of	1	Attorney Docket Number	080379-000130US		

	U.S. PATENT DOCUMENTS						
Examiner Initials*	Cite No. ¹	Document Number Number Kind Code ^{2 (if known)}	Publication Date MM-DD-YYYY	Name of Patentee or Applicant of Cited Document	Pages, Columns, Lines, Where Relevant Passages or Relevant Figures Appear		
	AA	US 6,658,568 B1	12-02-2003	Ginter et al.			

	FOREIGN PATENT DOCUMENTS									
Examiner Cite Foreign Patent Document		Publication Date	Name of Patentee or Applicant of Cited Document							
		Country Code ³	Number⁴	Kind Code ⁵ (<i>if known</i>).	MM-DD-YYYY		or Relevant Figures Appear	T°		

		NON PATENT LITERATURE DOCUMENTS	
Examiner Initials *	Cite No. ¹	Include name of the author (in CAPITAL LETTERS), title of the article (when appropriate), title of the item (book, magazine, journal, serial, symposium, catalog, etc.), date, page(s), volume-issue number(s), publisher, city and/or country where published.	T ₆

Examiner Date Signature /Thien Le/ Consi	idered 01/11/2011
--	-------------------

EXAMINER: Initial if reference considered, whether or not citation is in conformance with MPEP 609. Draw line through citation if not in conformance and not considered. Include copy of this form with next communication to applicant. ¹ Applicant's unique citation designation number (optional). ² See Kind Codes of U.S. Patent Documents at <u>www.uspto.gov</u> or MPEP 901.04. ³ Enter Office that issued the document, by the two-letter code (WIPO Standard ST.3). ⁴ For Japanese patent documents, the indication of the year of the reign of the Emperor must precede the serial number of the patent document. ⁵ Kind of document by the appropriate symbols as indicated on the document under WIPO Standard ST. 16 if possible. ⁶ Applicant is to place a check mark here if English language Translation is attached.

62996071 v1



UNITED STATES PATENT AND TRADEMARK OFFICE

UNITED STATES DEPARTMENT OF COMMERCE United States Patent and Trademark Office Address: COMMISSIONER FOR PATENTS P.O. Box 1450 Alexandria, Virginia 22313-1450 www.uspto.gov

BIB DATA SHEET

CONFIRMATION NO. 4513

SERIAL NUM	BER	FILING or			CLASS	GR	OUP ART		ΑΤΤΟ	RNEY DOCKET
12/943,84	.7	DAT 11/10/2			235		2887		080	NO. 379-000130US
		RUL								
APPLICANTS Hermen-ard HULST, Amsterdam, NETHERLANDS; Patrick Sandor RACZ, Saint Heller, JERSEY; ** CONTINUING DATA **********************************										
This application is a CON of 12/014,558 01/15/2008 which is a CON of 11/336,758 01/19/2006 PAT 7,334,720 which is a CON of 10/111,716 09/17/2002 ABN which is a 371 of PCT/GB00/04110 10/25/2000										
** FOREIGN A UNITED		TIONS ****** OM 9925227.			*					
** IF REQUIRED, FOREIGN FILING LICENSE GRANTED ** ** SMALL ENTITY ** 11/22/2010										
Foreign Priority claimed Yes INo STATE OR SHEETS TOTAL INDEPENDE 35 USC 119(a-d) conditions met Yes INo Image: Allowance Met after Allowance COUNTRY DRAWINGS CLAIMS CLAIMS							INDEPENDENT CLAIMS			
	Thien M. L Examiner's		Initials		NETHERLANDS		17	25		4
ADDRESS					L					
TWO EM EIGHTH	BARCA FLOOR ANCISC	O, CA 94111	ER	ON LLI	P					
TITLE										
DATA ST	ORAG	E AND ACCE	SS SYST	EMS			·			
							🗅 All Fe			
FILING FEE	FEES:	Authority has	been give	en in P	aper		1.16		•	
RECEIVED					EPOSIT ACCOU	NT				ing Ext. of time)
702	NO	for	tollowing	:			1.18 F	`	sue)	
							Credit			
								L		

PTO/SB/08a (07-09)

Subs	titute for form 1449/PTO			Complete if Known			
				Application Number	12/943,847		
			CUDE	Filing Date	11/10/2010		
	FORMATION DISC			First Named Inventor	RACZ, Patrick		
5	TATEMENT BY AP	'PLI	CANI	Art Unit	2887		
	(Use as many sheets as ne	cessar	y)	Examiner Name	Le, Thien		
Sheet	1	of	3	Attorney Docket Number	080379-000130US		

Examiner Initials*	Cite No.1	Document Number	Publication Date MM-DD-YYYY	Name of Patentee of Applicant of Cited Docu		s, Lines, Where
Iniuais	NO.	Number Kind Code ^{2 (if known)}		Applicant of oneu boot	Figures	
	AA	US 4,341,951	07-1982	Benton		
	AB	US 5,226,145	07-06-1993	Moronaga et al.		
	AC	US 5,367,150	11-22-1994	Kitta et al.		
	AD	US 5,406,619	04-11-1995	Akhteruzzaman et	al.	
	AE	US 5,457,746	10-10-1995	Dolphin		
	AF	US 5,532,466	07-02-1996	Konno et al.		
	AG	US 5,588,146	12-24-1996	Leroux		
· ·	AH	US 5,677,953	10-14-1997	Dolphin		
	AI	US 5,703,951	12-30-1997	Dolphin		
	AJ	US 5,740,369	04-14-1998	Yokozawa et al		
	AK	US 5,744,787	04-28-1998	Teicher		
	AL	US 5,754,654	05-19-1998	Hiroya et al.		
	AM	US 5,794,202	08-11-1998	Kim		
	AN	US 5,809,241	09-15-1998	Hanel et al.		
	AO	US 5,845,281 A	12-01-1998	Benson et al.		
	AP	US 5,847,372	12-08-1998	Kreft		
	AQ	US 5,889,860	03-30-1999	Eller et al.		
	AR	US 5,901,330	05-04-1999	Sun et al.		
	AS	US 5,918,213	06-29-1999	Bernard et al.		
	AT	US 5,923,884	07-13-1999	Peyret et al.		
	AU	US 5,933,498 A	08-03-1999	Schneck et al.		
	AV	US 5,936,220	08-10-1999	Hoshino et al.		
	AW	US 6,012,634	01-11-2000	Brogan et al.		
	AX	US 6,018,720 A	01-25-2000	Fujimoto	Corresponds to	o JP 11-53184
	AY	US 6,078,917	06-20-2000	Paulsen et al.		
	AZ	US 6,119,945	09-19-2000	Muller et al.		
	BA	US 6,142,369	11-2000	Jonstromer		
	BB	US 6,202,056	03-13-2001	Nuttall		
	BC	US 6,385,731	05-07-2002	Ananda		
	BD	US 6,424,975	07-23-2002	Walter et al.		
	BE	US 6,442,570	08-27-2002	Wu		
	BF	US 6,473,829	10-29-2002	Dahman et al.		
	BG	US 6,510,236	01-21-2003	Crane et al.		
	BH	US 6,553,413	04-22-2003	Leighton et al.		
	BI	US 6,554,192	04-29-2003	Tingl		
Examiner Signature		/Thien Le/		Date	red 01/11/201	1

[•] EXAMINER: Initial if reference considered, whether or not citation is in conformance with MPEP 609. Draw line through citation if not in conformance and not considered. Include copy of this form with next communication to applicant. ¹ Applicant's unique citation designation number (optional). ² See Kind Codes of U.S. Patent Documents at <u>www.uspto.gov</u> or MPEP 901.04. ³ Enter Office that issued the document, by the two-letter code (WIPO Standard ST.3). ⁴ For Japanese patent documents, the indication of the year of the reign of the Emperor must precede the serial number of the patent document. ⁵ Kind of document by the appropriate symbols as indicated on the document under WIPO Standard ST. 16 if possible. ⁶ Applicant is to place a check mark here if English language Translation is attached.

62992256 ALL REFERENCES CONSIDERED EXCEPT WHERE LINED THROUGH. /T.L./ Page 00112

PTO/SB/08a (07-09)

Subs	titute for form 1449/PTO			Complete if Known			
				Application Number	12/943,847		
				Filing Date			
	FORMATION DISC			First Named Inventor	RACZ, Patrick		
S	FATEMENT BY AF	PLI	JAN I	Art Unit			
	(Use as many sheets as necessary)			Examiner Name			
Sheet	2	of	3	Attorney Docket Number	080379-000130US		

			U.S. PATENT DO	CUMENTS	
Examiner Initials*	Cite No.1	Document Number	Publication Date MM-DD-YYYY	Name of Patentee or Applicant of Cited Document	Pages, Columns, Lines, Where Relevant Passages or Relevant
		Number Kind Code ^{2 (if known)}			Figures Appear
	BJ	US 6,574,643	06-03-2003	Walter et al.	
	BK	US 6,993,507	01-31-2006	Meyer et al.	
	BL	US 6,999,936	02-14-2006	Sehr	
•	BM	US 7,044,362	05-16-2006	Yu	
	BN	US 7,083,081	08-01-2006	McGee et al.	
	во	US 7,334,720	02-26-2008	Hulst et al.	
	BP	US 7,677,446	03-16-2010	Wise	
	BQ	US-2006/0249570	11-09-2006	Seifert et al.	
	BR	US-2008/0041938	02-21-2008	Wise	
	BS	US 4,341,951	07-1982	Benton	
	вт	US 5,226,145	07-06-1993	Moronaga et al.	

				FOREIGN I	PATENT DOCL	JMENTS		
Examiner Initials*	Cite No. ¹	Foreign Paten	Foreign Patent Document			Name of Patentee or Applicant of Cited Document	Pages, Columns, Lines, Where Relevant Passages or Relevant Figures Appear	T ⁶
		Country Code ³	Number ⁴	Kind Code ⁵ (if known)			or relevant righteo / ppour	
	BU	EP	0 195 098		10-03-1990	FPDC, Inc.		
	BV	EP	0 542 298		04-22-1998	Hitachi, Ltd.		
	BW	EP	0 713 198	A2	05-22-1996	Nederland PTT		
	вх	EP	0 823 694	A1	02-11-1998	Citibank NA		
	BY	EP	0 843 449	A2	05-07-1998	Sunhawk Corp. Inc.		
	BZ	EP	0 914 001	A1	05-06-1999	Canal Plus SA		
	CA	JP	10-269291	А	10-09-1998	Sony Corp.		
	СВ	JP	11-212785	А	08-06-1999	Casio Comput. Co. Ltd.		
	сс	JP	11-213010	A	08-06-1999	Planet Computer:KK		
	CD	JP	11-272762	A	10-08-1999	Hitachi Ltd.	* PRA 1990.	
	CE	JP	11-53184	A	02-26-1999	Seta:KK	Corresponds to US 6,018,720	
	CF	wo	98/19237	A1	05-07-1998	Schulumberger Technologies, Inc.		
	CG	wo	98/33343		07-30-1998	Sonera OY et al.		
	СН	wo	98/37526		08-27-1998	Mondex Int. Ltd.		

Examiner Signature	/Thien Le/	Date Considered	01/11/2011

^{*}EXAMINER: Initial if reference considered, whether or not citation is in conformance with MPEP 609. Draw line through citation if not in conformance and not considered. Include copy of this form with next communication to applicant. ¹ Applicant's unique citation designation number (optional). ² See Kind Codes of U.S. Patent Documents at <u>www.uspto.gov</u> or MPEP 901.04. ³ Enter Office that issued the document, by the two-letter code (WIPO Standard ST.3). ⁴ For Japanese patent documents, the indication of the year of the reign of the Emperor must precede the serial number of the patent document. ⁵ Kind of document by the appropriate symbols as indicated on the document under WIPO Standard ST. 16 if possible. ⁶ Applicant is to place a check mark here if English language Translation is attached.

62992256 ALL REFERENCES CONSIDERED EXCEPT WHERE LINED THROUGH. /T.L./ Page 00113

PTO/SB/08b (07-09)

Substitute	e for form 1449/PTO			Complete if Known				
				Application Number	12/943,847			
INFC	RMATION DIS	SCLOS	SURE	Filing Date				
STA	STATEMENT BY APPLICANT			First Named Inventor	RACZ, Patrick			
				Art Unit				
	(Use as many sheets as necessary)			Examiner Name				
Sheet	3	of	3	Attorney Docket Number	080379-000120US			

		NON PATENT LITERATURE DOCUMENTS	
Examiner Initials *	Cite No. ¹	Include name of the author (in CAPITAL LETTERS), title of the article (when appropriate), title of the item (book, magazine, journal, serial, symposium, catalog, etc.), date, page(s), volume-issue number(s), publisher, city and/or country where published.	T ²
	СІ		

Examiner Signature	/Thien Le/	Date Considered	01/11/2011
-----------------------	------------	--------------------	------------

*EXAMINER: Initial if reference considered, whether or not citation is in conformance with MPEP 609. Draw line through citation if not in conformance and not considered. Include copy of this form with next communication to applicant. ¹ Applicant's unique citation designation number (optional).² Applicant is to place a check mark here if English language Translation is attached.

62992256 v1

.

I hereby certify that this correspondence is being filed via EFS-Web with the United States Patent and Trademark Office on February 10, 2011

KILPATRICK TOWNSEND & STOCKTON LLP

PATENT Attorney Docket No.: 080379-000130US Client Ref. No.: PN759544USD

IN THE UNITED STATES PATENT AND TRADEMARK OFFICE

In re application of:

Patrick RACZ, et al.

Application No.: 12/943,847

Filed: November 10, 2010

For: DATA STORAGE AND ACCESS SYSTEMS

Customer No.: 20350

Mail Stop Amendment Commissioner for Patents P.O. Box 1450 Alexandria, VA 22313-1450

Commissioner:

In response to the Office Action mailed January 13, 2011, please enter the following amendments and remarks:

Amendments to the Claims are reflected in the listing of claims which begins on page 2 of this paper.

Remarks/Arguments begin on page 6 of this paper.

Confirmation No. 4513 Examiner: Thien Minh Le Technology Center/Art Unit: 2876 <u>AMENDMENT</u>

Amendments to the Claims:

This listing of claims will replace all prior versions, and listings of claims in the application:

Listing of Claims:

Claims 1-2. (Canceled)

3. (Currently Amended) A portable data carrier, <u>comprising</u>:
 <u>an interface for reading and writing data from and to the carrier</u>;
 <u>non-volatile data memory</u>, <u>coupled to the interface</u>, for storing data on the carrier;
 <u>non-volatile payment data memory</u>, <u>coupled to the interface</u>, for providing

payment data to an external device;

a program store storing code implementable by a processor;

a processor, coupled to the content data memory, the payment data memory, the interface and to the program store for implementing code in the program store; and

as claimed in claim 2, further comprising a subscriber identity module (SIM) portion to identify a subscriber to a network operator,

wherein the code comprises code to output payment data from the payment data memory to the interface and code to provide external access to the data memory.

4. (Original) A portable data carrier as claimed in claim 3, wherein said payment data memory is coupled to said SIM portion, and

wherein said providing payment data to an external device comprises providing said payment data to a network operator to charge said subscriber.

5. (Canceled)

6. (Currently Amended) A portable data carrier, comprising:
 an interface for reading and writing data from and to the carrier;
 non-volatile data memory, coupled to the interface, for storing data on the carrier;
 non-volatile payment data memory, coupled to the interface, for providing

payment data to an external device;

a program store storing code implementable by a processor;

Page 2 of 8

a processor, coupled to the content data memory, the payment data memory, the interface and to the program store for implementing code in the program store;

non-volatile use record memory, coupled to the processor, for storing a record of access made to the data memory and code to update the use record memory in response to external access made to the data memory; and

as claimed in claim 5, further comprising non-volatile use rule memory, coupled to the processor, for storing data use rules, and wherein the code further comprises code for storing at least one data item in the data memory and at least one corresponding use rule in the use rule memory and code to provide external access to the data item in accordance with the use rule,

wherein the code further comprises code to output payment data from the payment data memory to the interface and code to provide external access to the data memory.

Claims 7-8. (Canceled)

 9. (Currently Amended) A portable data carrier, <u>comprising</u>:
 <u>an interface for reading and writing data from and to the carrier</u>; <u>non-volatile data memory, coupled to the interface, for storing data on the carrier</u>; <u>non-volatile payment data memory, coupled to the interface, for providing</u>
 payment data to an external device;

a program store storing code implementable by a processor; and

a processor, coupled to the content data memory, the payment data memory, the interface and to the program store for implementing code in the program store;

as claimed in claim 2, wherein the portable data carrier is configured for storing supplementary data in said data memory, and further comprising code to output the supplementary data from the interface in addition to the stored data, in response to an external request to read the data memory, and

wherein the code comprises code to output payment data from the payment data memory to the interface and code to provide external access to the data memory.

> 10. (Currently Amended) A portable data carrier, comprising: an interface for reading and writing data from and to the carrier;

> > Page 3 of 8

non-volatile data memory, coupled to the interface, for storing data on the carrier; non-volatile payment data memory, coupled to the interface, for providing

payment data to an external device;

a program store storing code implementable by a processor;

a processor, coupled to the content data memory, the payment data memory, the interface and to the program store for implementing code in the program store; and

as claimed in claim 2, further comprising data synthesis code to receive a first portion of data from the interface and to combine the first portion with a second portion of data stored in the data memory and to store the result in the data memory,

wherein the code comprises code to output payment data from the payment data memory to the interface and code to provide external access to the data memory.

> 11. (Currently Amended) A portable data carrier, <u>comprising</u>: an interface for reading and writing data from and to the carrier;

non-volatile data memory, coupled to the interface, for storing data on the carrier;

non-volatile payment data memory, coupled to the interface, for providing

payment data to an external device; and

as claimed in claim 1, further comprising non-volatile communications parameter memory for storing data for accessing a communications network to receive data from the communications network for storage in the data memory.

12. (Currently Amended) A portable data carrier, <u>comprising</u>:
an interface for reading and writing data from and to the carrier;
non-volatile data memory, coupled to the interface, for storing data on the carrier;

and

non-volatile payment data memory, coupled to the interface, for providing payment data to an external device,

as claimed in claim 1, wherein the data memory is partitioned for access on a block-by-block basis, each block comprising a plurality of data bytes read or written as a set.

13. (Currently Amended) A portable data carrier, comprising an interface for reading and writing data from and to the carrier;

Page 4 of 8

<u>PATENT</u>

non-volatile data memory, coupled to the interface, for storing data on the carrier;

<u>and</u>

non-volatile payment data memory, coupled to the interface, for providing

payment data to an external device,

as claimed in claim 1 wherein said data memory has a capacity of greater than 1 MByte. , more preferably greater than 100 MBytes, and most preferably greater than 1 GByte.

Claims 14-16. (Canceled)

17. (Original) A data access device for retrieving stored data from a data carrier, the device comprising:

a user interface;

a data carrier interface;

a program store storing code implementable by a processor; and

a processor coupled to the user interface, to the data carrier interface and to the program store for implementing the stored code, the code comprising:

code to retrieve use status data indicating a use status of data stored on the carrier, and use rules data indicating permissible use of data stored on the carrier;

code to evaluate the use status data using the use rules data to determine whether access is permitted to the stored data; and

code to access the stored data when access is permitted.

18. (Original) A data access device according to claim 17, further comprising code to write updated use status data to the carrier after user access to the stored data.

19. (Original) A data access device as claimed in claim 17, further comprising user access control code to input user access data, to transmit the user access data to the carrier, and to receive from the carrier user access permission data.

20. (Original) A data access device according to claim 19, further comprising code to select the use status and use rules data using the user access data.

21. (Original) A data access device as claimed in claim 19, further comprising code to retrieve and output supplementary data to the user.

22. (Original) A data access device according to claim 17 wherein said use rules permit partial use of a data item stored on the carrier and further comprising code to write partial use status data to the data carrier when only part of a stored data item has been accessed.

23. (Original) A data access device according to claim 17 wherein the device is portable and the data carrier interface is configured for interfacing with a removable data carrier.

Claims 24-25. (Canceled)

26. (New) A portable data carrier, comprisingan interface for reading and writing data from and to the carrier;non-volatile data memory, coupled to the interface, for storing data on the carrier;

and

non-volatile payment data memory, coupled to the interface, for providing payment data to an external device,

wherein said data memory has a capacity of greater than 100 MBytes.

27. (New) A portable data carrier, comprising an interface for reading and writing data from and to the carrier;

non-volatile data memory, coupled to the interface, for storing data on the carrier;

and

non-volatile payment data memory, coupled to the interface, for providing payment data to an external device,

wherein said data memory has a capacity of greater than 1 GByte.

REMARKS/ARGUMENTS

This Amendment is in response to the Office Action mailed January 13, 2011. Claims 1-25 were pending in the present application. Claims 17-23 are allowed, and claims 3, 4, 6, and 9-13 allowable. This Amendment amends claims 3, 6, and 9-13; cancels claims 1-2, 5, 7-8, 14-16, and 24-25; and adds new claims 26-27; leaving pending in the application claims 3, 4, 6, 9-13, 17-23, and 26-27. Reconsideration of the rejected claims and consideration of the newly presented claims is respectfully requested.

I. Allowed Claims

Claims 17-23 are allowed.

II. Allowable Subject Matter

Claims 3-4, 6, and 9-13 are objected to as being dependent upon a rejected base claim, but would be allowable if rewritten in independent form including all of the limitations of the base claim and any intervening claims. Applicants have rewritten claims 3, 6, and 9-13 in such form, such that these claims are now in condition for allowance. Claim 4 depends from claim 3 and therefore also is in condition for allowance. Applicants therefore respectfully request that the objections be withdrawn and the claims allowed.

III. Rejection under 35 U.S.C. §102

Claims 1, 2, 5, 7-8, 14-16, and 24-25 are rejected under 35 U.S.C. §102(b) as allegedly being anticipated by *Hara* (US Patent No. 4,697,073). Although Applicants do not agree with the rejections, these claims have been canceled in order to expedite issuance of the allowed and allowable claims. Applicants reserve the right to present the same and/or similar claims in one or more continuing applications. As these claims have been canceled, it is respectfully submitted that the rejection is now moot, and that all remaining claims are in condition for allowance.

Appl. No. 12/943,847 Amdt. dated February 10, 2011 Reply to Office Action of January 13, 2011

IV. Amendment to the Claims

Unless otherwise specified or addressed in the remarks section, are not intended to alter the scope of the claims or limit any equivalents thereof. The amendments are supported by the specification and do not add new matter.

V. Newly Presented Claims

Claims 26 and 27 have been added to enable the three value ranges originally claimed in claim 13 to each be claimed individually via claims 13, 26, and 27. The subject matter was previously indicated to be allowable, and it is respectfully submitted that dividing up the claimed value ranges does not add new matter, is supported by the specification, and retains the allowability of each value range. Applicants therefore respectfully request consideration and allowance of newly presented claims 26-27.

CONCLUSION

In view of the foregoing, Applicants believe all claims now pending in this Application are in condition for allowance. The issuance of a formal Notice of Allowance at an early date is respectfully requested.

If the Examiner believes a telephone conference would expedite prosecution of this application, please telephone the undersigned at 925-472-5000.

Respectfully submitted,

Reg. No. 48,163

KILPATRICK TOWNSEND & STOCKTON LLP Two Embarcadero Center, Eighth Floor San Francisco, California 94111-3834 Tel: 925-472-5000 Fax: 415-576-0300 Attachments JDL:jdl 63146417 v1

Electronic Patent Application Fee Transmittal						
Application Number:	129	943847				
Filing Date:	10-	Nov-2010				
Title of Invention:	DATA STORAGE AND ACCESS SYSTEMS					
First Named Inventor/Applicant Name:	He	rmen-ard HULST				
Filer:	Jason Donald Lohr/Scott Pugh					
Attorney Docket Number: 080379-000130US						
Filed as Large Entity						
Utility under 35 USC 111(a) Filing Fees						
Description		Fee Code	Quantity	Amount	Sub-Total in USD(\$)	
Basic Filing:						
Pages:						
Claims:						
Independent claims in excess of 3		1201	6	220	1320	
Miscellaneous-Filing:						
Petition:						
Patent-Appeals-and-Interference:						
Post-Allowance-and-Post-Issuance:						
Extension-of-Time:						
				Pa	ge 00123	

Description	Fee Code	Quantity	Amount	Sub-Total in USD(\$)		
Miscellaneous:						
Total in USD (\$)						

Electronic Ac	Electronic Acknowledgement Receipt				
EFS ID:	9422777				
Application Number:	12943847				
International Application Number:					
Confirmation Number:	4513				
Title of Invention:	DATA STORAGE AND ACCESS SYSTEMS				
First Named Inventor/Applicant Name:	Hermen-ard HULST				
Customer Number:	20350				
Filer:	Jason Donald Lohr/Scott Pugh				
Filer Authorized By:	Jason Donald Lohr				
Attorney Docket Number:	080379-000130US				
Receipt Date:	10-FEB-2011				
Filing Date:	10-NOV-2010				
Time Stamp:	19:16:13				
Application Type:	Utility under 35 USC 111(a)				

Payment information:

Submitted with Payment	yes			
Payment Type	Deposit Account			
Payment was successfully received in RAM	\$1320			
RAM confirmation Number	9414			
Deposit Account	201430			
Authorized User				
The Director of the USPTO is hereby authorized to charge indicated fees and credit any overpayment as follows:				
Charge any Additional Fees required under 37 C.F.R. Section 1.16 (National application filing, search, and examination fees)				
Charge any Additional Fees required under 37 C.F.R.	Section 1.17 (Patent application and reexamination processing fees)			

File Listin	g:						
Document Number	Document Description	File Name	File Size(Bytes)/ Message Digest	Multi Part /.zip	Pages (if appl.)		
1	Amendment/Req. Reconsideration-After	Amd_080379_000130US.pdf	336265	20	8		
I	Non-Final Reject	Ama_080379_00013003.pdf	fe79682da94e2faf75931c152291c76636e7 733c	no	0		
Warnings:							
Information:							
2	Fee Worksheet (PTO-875) fee-info.pdf		30313	no	2		
Z		lee-mo.pu	ecb9d8eb4f42b2dd1906c7a2723116a70d9 621ce	110	2		
Warnings:	······		·				
Information:							
		Total Files Size (in bytes)	36	6578			
This Acknowledgement Receipt evidences receipt on the noted date by the USPTO of the indicated documents, characterized by the applicant, and including page counts, where applicable. It serves as evidence of receipt similar to a Post Card, as described in MPEP 503. New Applications Under 35 U.S.C. 111 If a new application is being filed and the application includes the necessary components for a filing date (see 37 CFR 1.53(b)-(d) and MPEP 506), a Filing Receipt (37 CFR 1.54) will be issued in due course and the date shown on this Acknowledgement Receipt will establish the filing date of the application. National Stage of an International Application under 35 U.S.C. 371 If a timely submission to enter the national stage of an international application is compliant with the conditions of 35 U.S.C. 371 and other applicable requirements a Form PCT/DO/EO/903 indicating acceptance of the application as a national stage submission under 35 U.S.C. 371 will be issued in addition to the Filing Receipt, in due course. New International Application Filed with the USPTO as a Receiving Office If a new international application is being filed and the international application of the International Application Number and of the International Filing Date (Form PCT/RO/105) will be issued in due course, subject to prescriptions concerning national security, and the date shown on this Acknowledgement Receipt will establish the international filing date of the application.							

PTO/SB/06 (07-06)

Approved for use through 1/31/2007. OMB 0651-0032 LLC Detent and T

Under the Paperwork Reduction Act of 1995, no persons are required to respond PATENT APPLICATION FEE DETERMINATION RECORD Substitute for Form PTO-875							d to a collection of information unle Application or Docket Number 12/943,847			plays a valid ing Date 10/2010	OMB control number.
	AF	PPLICATION								ОТН	HER THAN
			(Column 1		(Column 2)		-		OR		
	FOR NUMBER FILED NUMBER EXTRA					RATE (\$)	FEE (\$)		RATE (\$)	FEE (\$)	
	(37 CFR 1.16(a), (b), or (c))					N/A			N/A		
	SEARCH FEE (37 CFR 1.16(k), (i), c	or (m))	N/A		N/A		N/A			N/A	
	EXAMINATION FE (37 CFR 1.16(o), (p), o		N/A		N/A		N/A			N/A	
	「AL CLAIMS CFR 1.16(i))		min	us 20 = *			X \$ =		OR	X \$ =	
	EPENDENT CLAIM CFR 1.16(h))	S	mi	nus 3 = *			X \$ =			X \$ =	
	APPLICATION SIZE 37 CFR 1.16(s))	FEE shee is \$2 addit 35 U	ts of pape 50 (\$125 ional 50 s .S.C. 41(a	er, the applicat for small entity sheets or fraction a)(1)(G) and 37	on thereof. See						
	MULTIPLE DEPEN			477			TOTAL			TOTAL	
		LICATION AS					IOTAL			IOTAL	
	AFFI	(Column 1)	AMENL	(Column 2)	(Column 3)		OTHER THAN SMALL ENTITY OR SMALL ENTIT				
AMENDMENT	02/10/2011	CLAIMS REMAINING AFTER AMENDMENT		HIGHEST NUMBER PREVIOUSLY PAID FOR	PRESENT EXTRA		RATE (\$)	ADDITIONAL FEE (\$)		RATE (\$)	ADDITIONAL FEE (\$)
OME	Total (37 CFR 1.16(i))	* 17	Minus	** 25	= 0		X \$26 =	0	OR	X \$ =	
EN	Independent (37 CFR 1.16(h))	* 10	Minus	***4	= 6		X \$110 =	660	OR	X \$ =	
AM	Application Si	ze Fee (37 CFR 1	.16(s))								
	FIRST PRESEN	TATION OF MULTIF	PLE DEPEN	DENT CLAIM (37 C	FR 1.16(j))				OR		
							TOTAL ADD'L FEE	660	OR	TOTAL ADD'L FEE	
		(Column 1)	-	(Column 2)	(Column 3)	_					
L		CLAIMS REMAINING AFTER AMENDMENT		HIGHEST NUMBER PREVIOUSLY PAID FOR	PRESENT EXTRA		RATE (\$)	ADDITIONAL FEE (\$)		RATE (\$)	ADDITIONAL FEE (\$)
ENDMENT	Total (37 CFR 1.16(i))	*	Minus	ww.	=		X \$ =		OR	X \$ =	
DM	Independent (37 CFR 1.16(h))	*	Minus	***	=		X \$ =		OR	X \$ =	
1EN	Application Si	ze Fee (37 CFR 1	.16(s))								
AM	FIRST PRESEN	TATION OF MULTI	PLE DEPEN	DENT CLAIM (37 C	FR 1.16(j))				OR		
* 15	he optimis column	1 in loss than the	ntruin a-l	ump 2 u	n column 2	. 1	TOTAL ADD'L FEE		OR	TOTAL ADD'L FEE	
** If *** I The	f the "Highest Numb "Highest Number P	er Previously Paid per Previously Paid reviously Paid Fol	For" IN TH For" IN T " (Total or	IIS SPACE is les HIS SPACE is le Independent) is	n column 3. is than 20, enter "20" ss than 3, enter "3". the highest number f	oun	ANTHC/ d in the appro	•	1S/ mn 1.		

This collection of information is required by 37 CFR 1.16. The information is required to obtain or retain a benefit by the public which is to file (and by the USPTO to process) an application. Confidentiality is governed by 35 U.S.C. 122 and 37 CFR 1.14. This collection is estimated to take 12 minutes to complete, including gathering, preparing, and submitting the completed application form to the USPTO. Time will vary depending upon the individual case. Any comments on the amount of time you require to complete this form and/or suggestions for reducing this burden, should be sent to the Chief Information Officer, U.S. Patent and Trademark Office, U.S. Department of Commerce, P.O. Box 1450, Alexandria, VA 22313-1450. DO NOT SEND FEES OR COMPLETED FORMS TO THIS ADDRESS. **SEND TO: Commissioner for Patents, P.O. Box 1450, Alexandria, VA 22313-1450.**

If you need assistance in completing the form, call 1-800-PTO-9199 and select option 2.

UNITED ST	ates Patent and Tradema	UNITED STA United States Address: COMMI P.O. Box	a, Virginia 22313-1450
APPLICATION NUMBER	FILING OR 371(C) DATE	FIRST NAMED APPLICANT	ATTY. DOCKET NO./TITLE
12/943,847	11/10/2010	Hermen-ard HULST	080379-000130US
20350 KILPATRICK TOWNSENI TWO EMBARCADERO C EIGHTH FLOOR SAN FRANCISCO, CA 94	ENTER		

Title:DATA STORAGE AND ACCESS SYSTEMS

Publication No.US-2011-0073643-A1 Publication Date:03/31/2011

NOTICE OF PUBLICATION OF APPLICATION

The above-identified application will be electronically published as a patent application publication pursuant to 37 CFR 1.211, et seq. The patent application publication number and publication date are set forth above.

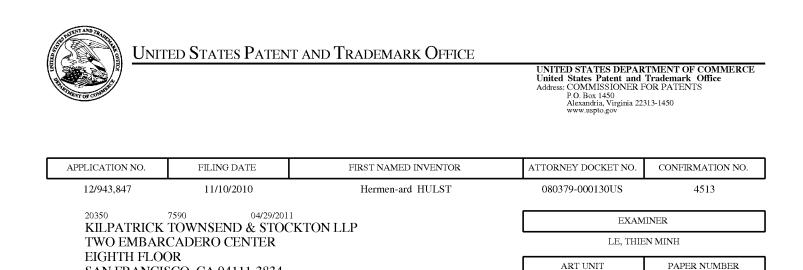
The publication may be accessed through the USPTO's publically available Searchable Databases via the Internet at www.uspto.gov. The direct link to access the publication is currently http://www.uspto.gov/patft/.

The publication process established by the Office does not provide for mailing a copy of the publication to applicant. A copy of the publication may be obtained from the Office upon payment of the appropriate fee set forth in 37 CFR 1.19(a)(1). Orders for copies of patent application publications are handled by the USPTO's Office of Public Records. The Office of Public Records can be reached by telephone at (703) 308-9726 or (800) 972-6382, by facsimile at (703) 305-8759, by mail addressed to the United States Patent and Trademark Office, Office of Public Records, Alexandria, VA 22313-1450 or via the Internet.

In addition, information on the status of the application, including the mailing date of Office actions and the dates of receipt of correspondence filed in the Office, may also be accessed via the Internet through the Patent Electronic Business Center at www.uspto.gov using the public side of the Patent Application Information and Retrieval (PAIR) system. The direct link to access this status information is currently http://pair.uspto.gov/. Prior to publication, such status information is confidential and may only be obtained by applicant using the private side of PAIR.

Further assistance in electronically accessing the publication, or about PAIR, is available by calling the Patent Electronic Business Center at 1-866-217-9197.

Office of Data Managment, Application Assistance Unit (571) 272-4000, or (571) 272-4200, or 1-888-786-0101



NOTIFICATION DATEDELIVERY MODE04/29/2011ELECTRONIC

2887

Please find below and/or attached an Office communication concerning this application or proceeding.

The time period for reply, if any, is set in the attached communication.

Notice of the Office communication was sent electronically on above-indicated "Notification Date" to the following e-mail address(es):

Docket@kilpatricktownsend.com ipefiling@kilpatricktownsend.com jlhice@kilpatrick.foundationip.com

SAN FRANCISCO, CA 94111-3834

	Application No.	Applicant(s)				
	12/943,847	HULST ET AL.				
Office Action Summary	Examiner	Art Unit				
	THIEN M. LE	2887				
The MAILING DATE of this communication app Period for Reply	pears on the cover sheet with the c	correspondence address				
 WHICHEVER IS LONGER, FROM THE MAILING D/ Extensions of time may be available under the provisions of 37 CFR 1.13 after SIX (6) MONTHS from the mailing date of this communication. If NO period for reply is specified above, the maximum statutory period v Failure to reply within the set or extended period for reply will, by statutes. 	 If NO period for reply is specified above, the maximum statutory period will apply and will expire SIX (6) MONTHS from the mailing date of this communication. Failure to reply within the set or extended period for reply will, by statute, cause the application to become ABANDONED (35 U.S.C. § 133). Any reply received by the Office later than three months after the mailing date of this communication, even if timely filed, may reduce any earned patent term adjustment. See 37 CFR 1.704(b). 					
Status						
1) Responsive to communication(s) filed on <u>10 Fe</u>	ebruary 2011.					
	action is non-final.					
3) Since this application is in condition for allowar	nce except for formal matters, pro	osecution as to the merits is				
closed in accordance with the practice under E	Ex parte Quayle, 1935 C.D. 11, 45	53 O.G. 213.				
Disposition of Claims						
4) Claim(s) <u>3,4,6,9-13,17-23,26 and 27</u> is/are per	nding in the application.					
4a) Of the above claim(s) is/are withdray						
5) Claim(s) <u>3,4,6,9,10 and 17-23</u> is/are allowed.						
6) Claim(s) <u>11-13,26 and 27</u> is/are rejected.						
7) Claim(s) is/are objected to.						
8) Claim(s) are subject to restriction and/o	r election requirement.					
Application Papers						
9) The specification is objected to by the Examine	r.					
10) The drawing(s) filed on <u>10 November 2010</u> is/a	re: a) 🛛 accepted or b) 🗌 object	ted to by the Examiner.				
Applicant may not request that any objection to the	drawing(s) be held in abeyance. See	e 37 CFR 1.85(a).				
Replacement drawing sheet(s) including the correct	ion is required if the drawing(s) is ob	jected to. See 37 CFR 1.121(d).				
11) The oath or declaration is objected to by the Ex	aminer. Note the attached Office	Action or form PTO-152.				
Priority under 35 U.S.C. § 119						
12) Acknowledgment is made of a claim for foreign	priority under 35 U.S.C. § 119(a))-(d) or (f).				
a) All b) Some * c) None of:						
1. Certified copies of the priority documents						
2. Certified copies of the priority documents						
3. Copies of the certified copies of the prior	•	ed in this National Stage				
application from the International Bureau						
* See the attached detailed Office action for a list of the certified copies not received.						
Attachment(s) 1) X Notice of References Cited (PTO-892)	4) 🔲 Interview Summary	(PTO_/113)				
 2) Notice of Draftsperson's Patent Drawing Review (PTO-948) 	Paper No(s)/Mail Da	ate				
3) Information Disclosure Statement(s) (PTO/SB/08)	5) 🔛 Notice of Informal P 6) 🛄 Other:	Patent Application				
Paper No(s)/Mail Date						

DETAILED ACTION

The amendment filed on 2/10/2011 has been entered. Claims 1-2, 5, 7-8, 14-16,

24-25 have been canceled. Claims 3-4, 6, 9-13, 17-23 and newly added claims 26-27

are presented for examination.

Claim Rejections - 35 USC § 102

The following is a quotation of the appropriate paragraphs of 35 U.S.C. 102 that

form the basis for the rejections under this section made in this Office action:

A person shall be entitled to a patent unless -

(b) the invention was patented or described in a printed publication in this or a foreign country or in public use or on sale in this country, more than one year prior to the date of application for patent in the United States.

(e) the invention was described in (1) an application for patent, published under section 122(b), by another filed in the United States before the invention by the applicant for patent or (2) a patent granted on an application for patent by another filed in the United States before the invention by the applicant for patent, except that an international application filed under the treaty defined in section 351(a) shall have the effects for purposes of this subsection of an application filed in the United States only if the international application designated the United States and was published under Article 21(2) of such treaty in the English language.

(e) the invention was described in a patent granted on an application for patent by another filed in the United States before the invention thereof by the applicant for patent, or on an international application by another who has fulfilled the requirements of paragraphs (1), (2), and (4) of section 371(c) of this title before the invention thereof by the applicant for patent.

The changes made to 35 U.S.C. 102(e) by the American Inventors Protection Act

of 1999 (AIPA) and the Intellectual Property and High Technology Technical

Amendments Act of 2002 do not apply when the reference is a U.S. patent resulting

directly or indirectly from an international application filed before November 29, 2000.

Therefore, the prior art date of the reference is determined under 35 U.S.C. 102(e) prior

to the amendment by the AIPA (pre-AIPA 35 U.S.C. 102(e)).

Claims 11-13 and 26 are rejected under 35 U.S.C. 102(e) as being anticipated by Weldon et al. (Weldon et al. -6,747,930; herein after referred to as Weldon).

Regarding claims 11-13 and 26, Weldon discloses a portable data carrier

comprising: (i) an interface for reading writing data from and to the carrier (interface for

accessing to the recording areas of the card disk); (ii) data areas; (iii) transaction data

area; password protections for accessing different data areas and instructions for

conducting the transaction over the Internet (see figures 22, 27A-27C, 30A-30C, 31A-

31C and their descriptions).

The following quotes that are relied upon are herein presented for further

reviews:

(16) Additionally, the need for individuals to easily carry potential large amounts of personal data is becoming increasingly desirable. For example, it is desirable for individuals to carry with themselves their entire medical history, including x-rays and MRIs. Moreover, detailed financial transaction data regarding items purchased and funds available, as well as lines of credit and credit history, may be desirable for a user to easily carry. However, presently known devices for transporting such large amounts of data do not lend themselves to being carried in, for example, a wallet or purse. That is, there have heretofore been no known, readily available devices for reading and/or writing data to/from portable data storage devices, wherein the data storage devices are capable of being carried in a wallet or purse, and wherein large amounts of data (e.g., 50-100 megabytes or more) may be stored.

(22) Another object of the present invention is to provide such an optical medium which is particularly adapted to prevent unrestricted access to encoded information thereon by an optical readout system, wherein the information may be, for example, graphical data, video data, audio data, text data, and/or a software program (summary of the invention).

24) Another object of the present invention is to provide verification or authentication of information provided on or with the novel optical medium of the present invention. For example, the present invention may be used for verifying the authenticity of an optical disk having an audio and/or multimedia presentation thereon. Additionally, when the optical medium of the present invention is incorporated into, for example, a financial transaction card, the card can be verified as authentic.

31. A method of limiting access to stored data on an optical medium comprising: inserting the optical medium into an optical medium access device for accessing information in at least one of a predetermined first storage portion and a predetermined second storage portion of the optical medium; activating an instance of a desired computer application, wherein said application has program instructions stored in said predetermined second storage portion after said step of activating, wherein said change is irreversible; obtaining a response indicative of whether the purposefully induced change exists; and determining whether said instance is allowed to continue access the program instructions in said predetermined second storage portion by accessing said response indicating the existence of said change.

Claim Rejections - 35 USC § 103

The following is a quotation of 35 U.S.C. 103(a) which forms the basis for all

obviousness rejections set forth in this Office action:

(a) A patent may not be obtained though the invention is not identically disclosed or described as set forth in section 102 of this title, if the differences between the subject matter sought to be patented and the prior art are such that the subject matter as a whole would have been obvious at the time the invention was made to a person having ordinary skill in the art to which said subject matter pertains. Patentability shall not be negatived by the manner in which the invention was made.

This application currently names joint inventors. In considering patentability of

the claims under 35 U.S.C. 103(a), the examiner presumes that the subject matter of

the various claims was commonly owned at the time any inventions covered therein

were made absent any evidence to the contrary. Applicant is advised of the obligation

under 37 CFR 1.56 to point out the inventor and invention dates of each claim that was

not commonly owned at the time a later invention was made in order for the examiner to

consider the applicability of 35 U.S.C. 103(c) and potential 35 U.S.C. 102(e), (f) or (g)

prior art under 35 U.S.C. 103(a).

Claim 27 is rejected under 35 U.S.C. 103(a) as being unpatentable over Weldon

et al. (Weldon et al. – 6,747,930; herein after referred to as Weldon).

Regarding claim 27, see the discussions regarding claim 11-13 and 26 above. The claim differs in calling for a data memory which is greater than 1GBytes. However, this claimed limitation is not new. Optical storage device with capacity more than 1Gbytes such as DVD-RAM have been commercially available. Thus, it would have been obvious to replace the optical storage disk as taught by Weldon with a higher storage capacity disk. The modification is merely an extended application of Weldon's teachings to an environment that requires higher storage capacity.

Allowable Subject Matter

Claims 3-4, 6, 9-10 and 17-23 are allowed.

The following is a statement of reasons for the indication of allowable subject matter: As previously recited, the prior art fails to disclose a data access device comprising: a user interface, a data carrier interface, a program store, a processor, a code having the functions and characteristics as recited in claim 17. The prior art also fails to disclose a portable data carrier as recited in claims 3-4, 6, 9-10.

Remarks

The examiner has withdrawn the allowability of claims 11-13 due to a newly found reference of record, the Weldon reference (cited in this Office Action). This

Office Action has been made Non-Final. The examiner appreciates applicant's efforts to amend claims 3-4, 6, 9-10 to place them in condition for allowance.

Conclusion

Any inquiry concerning this communication or earlier communications from the examiner should be directed to THIEN M. LE whose telephone number is (571)272-2396. The examiner can normally be reached on Monday - Friday from 7:30am - 4:00pm.

If attempts to reach the examiner by telephone are unsuccessful, the examiner's supervisor, Steve S. Paik can be reached on (571) 272-2404. The fax phone number for the organization where this application or proceeding is assigned is 571-273-8300.

Information regarding the status of an application may be obtained from the Patent Application Information Retrieval (PAIR) system. Status information for published applications may be obtained from either Private PAIR or Public PAIR. Status information for unpublished applications is available through Private PAIR only. For more information about the PAIR system, see http://pair-direct.uspto.gov. Should you have questions on access to the Private PAIR system, contact the Electronic Business Center (EBC) at 866-217-9197 (toll-free). If you would like assistance from a USPTO Customer Service Representative or access to the automated information system, call 800-786-9199 (IN USA OR CANADA) or 571-272-1000.

> /Thien M. Le/ Primary Examiner, Art Unit 2887

Notice of References Cited	Application/Control No. 12/943,847	Applicant(s)/Patent Under Reexamination HULST ET AL.	
Notice of Helefences Offed	Examiner	Art Unit	
	THIEN M. LE	2887	Page 1 of 1

U.S. PATENT DOCUMENTS

*		Document Number Country Code-Number-Kind Code	Date MM-YYYY	Name	Classification
*	А	US-2003/0163594	08-2003	Aasheim et al.	709/310
*	В	US-2006/0179211	08-2006	Aasheim et al.	711/103
*	С	US-6,721,749	04-2004	Najm et al.	1/1
*	D	US-5,148,432	09-1992	Gordon et al.	714/6.32
*	Е	US-5,845,201	12-1998	Funke et al.	455/403
*	F	US-6,747,930	06-2004	Weldon et al.	369/53.21
*	G	US-5,874,760	02-1999	Burns et al.	257/315
	н	US-			
	-	US-			
	J	US-			
	К	US-			
	L	US-			
	М	US-			

FOREIGN PATENT DOCUMENTS

*		Document Number Country Code-Number-Kind Code	Date MM-YYYY	Country	Name	Classification
	Ν					
	0					
	Р					
	Q					
	R					
	s					
	Т					

NON-PATENT DOCUMENTS

*		Include as applicable: Author, Title Date, Publisher, Edition or Volume, Pertinent Pages)
	U	
	V	
	w	
	x	

*A copy of this reference is not being furnished with this Office action. (See MPEP § 707.05(a).) Dates in MM-YYYY format are publication dates. Classifications may be US or foreign.

Part of Paper No. 20110424

Index of C	laims	Application	n/Control N	lo.	Applicant(s)/Patent Under Reexamination HULST ET AL.			r
		Examiner			Art Unit			
		Examiner						
		THIEN M LE	Ξ		2887			
✓ Rejected		Cancelled	N	Non-Ele	ected	Α	Арр	eal
	_						- 1-1-	
= Allowed	÷	Restricted	I	Interfer	ence	0	Obje	cted
Claims renumbered in	n the same o	rder as presented by	applicant		СРА	П Т.D	. 🗆 F	R.1.47
CLAIM				DATE				
Final Original	01/11/2011 0	4/24/2011						
1	√	-						
2	✓	-						
3	0	=						
4	0	=						
5	√	-						
6	0	=						
7	 ✓ 	-						
8	√	-						
9	0	=						
10	0	=						
11	0	✓						
12	0	✓						
13	0 ✓	✓						
14	✓ ✓	-						
15	✓ ✓	-						
16								
17	=	=						
19	=	=						
20	=	=						
20	=	=						
22	=	=						
23	=	=						
24		-						
25	✓	-						
26		✓						
27		√						

	Application/Control No.	Applicant(s)/Patent Under Reexamination
Search Notes	12943847	HULST ET AL.
	Examiner	Art Unit
	THIEN M LE	2887

SEARCHED					
Class	Subclass	Date	Examiner		
235	380, 382, 382.5, 383, 492, 493	1/11/2011	LTM		
updated	same as above	4/24/2011	LTM		

SEARCH NOTES				
Search Notes	Date	Examiner		
Review Parent Applications; EAST	1/11/2011	LTM		
EAST	4/24/2011	LTM		

INTERFERENCE SEARCH				
Class	Subclass	Date	Examiner	

EAST Search History

EAST Search History (Prior Art)

Ref #	Hits	Search Query	DBs	Default Operator	Plurals	Time Stamp
L1	0	1Gbyte\$4 near20 (optical or magnetic)	US-PGPUB; USPAT; USOCR; EPO; JPO; DERWENT; IBM_TDB	OR	OFF	2011/04/24 20:16
12	1025	Gbyte\$4 same (optical or magnetic)	US-PGPUB; USPAT; USOCR; EPO; JPO; DERWENT; IBM_TDB	OR	OFF	2011/04/24 20:16
L3	0	Gbyte\$4 near20 (optical or magnetic) near20 card	US-PGPUB; USPAT; USOCR; EPO; JPO; DERWENT; IBM_TDB	OR	OFF	2011/04/24 20:16
L4	43	Gbyte\$4 same (optical or magnetic) same card	US-PGPUB; USPAT; USOCR; EPO; JPO; DERWENT; IBM_TDB	OR	OFF	2011/04/24 20:16
S1	100	(mobile near10 authenticat\$4 near10 card) same user\$1 same transaction\$1	US-PGPUB; USPAT; USOCR; EPO; JPO; DERWENT; IBM_TDB	OR	OFF	2011/04/22 15:37
82	5385	((payment or transaction) adj2 data) near40 (card)	US-PGPUB; USPAT; USOCR; EPO; JPO; DERWENT; IBM_TDB	OR	OFF	2011/04/22 15:50

83	0	((payment or transaction) adj2 data) near40 (card) near30 (GB or MB)	US-PGPUB; USPAT; USOCR; EPO; JPO; DERWENT; IBM_TDB	OR	OFF	2011/04/22 15:50
S4	0	((payment or transaction) adj2 data) near40 (card) near40 (GB or MB)	US-PGPUB; USPAT; USOCR; EPO; JPO; DERWENT; IBM_TDB	OR	OFF	2011/04/22 15:50
S5	40	((payment or transaction) adj2 data) near40 (GB or MB)	US-PGPUB; USPAT; USOCR; EPO; JPO; DERWENT; IBM_TDB	OR	OFF	2011/04/22 15:50
S6	0	(((payment or transaction) adj2 data) near40 (GB or MB)) same (card or tag or portable)	US-PGPUB; USPAT; USOCR; EPO; JPO; DERWENT; IBM_TDB	OR	OFF	2011/04/22 15:51
S7	41	((payment\$1 or transaction\$1) adj2 data) near40 (GB or MB)	US-PGPUB; USPAT; USOCR; EPO; JPO; DERWENT; IBM_TDB	OR	OFF	2011/04/22 15:54
S8	68	((payment\$1 or transaction\$1) adj2 data) near40 (GB\$4 or MB\$4)	US-PGPUB; USPAT; USOCR; EPO; JPO; DERWENT; IBM_TDB	OR	OFF	2011/04/22 15:54
S9	28	S8 and card\$1	US-PGPUB; USPAT; USOCR; EPO; JPO; DERWENT; IBM_TDB	OR	OFF	2011/04/22 15:54

S10	229	payment) adj4 (history or data or	JPO; DERWENT;	OR	OFF	2011/04/24 06:52
S11	27	payment) adj4 (history or data or	JPO; DERWENT;	OR	OFF	2011/04/24 07:09

EAST Search History (Interference)

< This search history is empty>

4/ 24/ 2011 8:40:26 PM C:\ Documents and Settings\ TLe4\ My Documents\ EAST\ Workspaces\ 129438472nd. wsp

I hereby certify that this correspondence is being filed via EFS-Web with the United States Patent and Trademark Office on _______7, 2011

KILPATRICK TOWNSEND & STOCKTON LLP

IN THE UNITED STATES PATENT AND TRADEMARK OFFICE

In re application of:

Hermen-ard HULST, et al.

Application No.: 12/943,847

Filed: November 10, 2010

For: DATA STORAGE AND ACCESS **SYSTEMS**

Customer No.: 20350

Mail Stop Amendment Commissioner for Patents P.O. Box 1450 Alexandria, VA 22313-1450

Commissioner:

In response to the Office Action mailed April 29, 2011, please enter the following amendments and remarks:

Amendments to the Claims are reflected in the listing of claims which begins on page 2 of this paper.

Remarks/Arguments begin on page 6 of this paper.

Page 1 of 7

Confirmation No. 4513 Thien Minh Le Examiner: Technology Center/Art Unit: 2887

AMENDMENT

By: pre-fur-

PATENT Attorney Docket No.: 87790-794403 (000130US) Client Ref. No.: PN759544USD

Amendments to the Claims:

This listing of claims will replace all prior versions, and listings of claims in the application:

Listing of Claims:

Claims 1-2. (Canceled)

3. (Previously Presented) A portable data carrier, comprising:
 an interface for reading and writing data from and to the carrier;
 non-volatile data memory, coupled to the interface, for storing data on the carrier;
 non-volatile payment data memory, coupled to the interface, for providing

payment data to an external device;

a program store storing code implementable by a processor;

a processor, coupled to the content data memory, the payment data memory, the interface and to the program store for implementing code in the program store; and

a subscriber identity module (SIM) portion to identify a subscriber to a network

operator

wherein the code comprises code to output payment data from the payment data memory to the interface and code to provide external access to the data memory.

4. (Original) A portable data carrier as claimed in claim 3, wherein said payment data memory is coupled to said SIM portion, and

wherein said providing payment data to an external device comprises providing said payment data to a network operator to charge said subscriber.

5. (Canceled)

6. (Previously Amended) A portable data carrier, comprising:
an interface for reading and writing data from and to the carrier;
non-volatile data memory, coupled to the interface, for storing data on the carrier;
non-volatile payment data memory, coupled to the interface, for providing

payment data to an external device;

a program store storing code implementable by a processor;

Page 2 of 7

<u>PATENT</u>

a processor, coupled to the content data memory, the payment data memory, the interface and to the program store for implementing code in the program store;

non-volatile use record memory, coupled to the processor, for storing a record of access made to the data memory and code to update the use record memory in response to external access made to the data memory; and

non-volatile use rule memory, coupled to the processor, for storing data use rules, and wherein the code comprises code for storing at least one data item in the data memory and at least one corresponding use rule in the use rule memory and code to provide external access to the data item in accordance with the use rule,

wherein the code further comprises code to output payment data from the payment data memory to the interface and code to provide external access to the data memory.

Claims 7-8. (Canceled)

9. (Previously Amended) A portable data carrier, comprising: an interface for reading and writing data from and to the carrier; non-volatile data memory, coupled to the interface, for storing data on the carrier; non-volatile payment data memory, coupled to the interface, for providing

payment data to an external device;

a program store storing code implementable by a processor; and

a processor, coupled to the content data memory, the payment data memory, the interface and to the program store for implementing code in the program store;

wherein the portable data carrier is configured for storing supplementary data in said data memory, and further comprising code to output the supplementary data from the interface in addition to the stored data, in response to an external request to read the data memory, and

wherein the code comprises code to output payment data from the payment data memory to the interface and code to provide external access to the data memory.

10. (Previously Amended) A portable data carrier, comprising:an interface for reading and writing data from and to the carrier;non-volatile data memory, coupled to the interface, for storing data on the carrier;

PATENT

Appl. No. 12/943,847 Amdt. dated July 7, 2011 Reply to Office Action of April 29, 2011

non-volatile payment data memory, coupled to the interface, for providing payment data to an external device;

a program store storing code implementable by a processor;

a processor, coupled to the content data memory, the payment data memory, the interface and to the program store for implementing code in the program store; and

synthesis code to receive a first portion of data from the interface and to combine the first portion with a second portion of data stored in the data memory and to store the result in the data memory

wherein the code comprises code to output payment data from the payment data memory to the interface and code to provide external access to the data memory.

Claims 11-16. (Canceled)

17. (Original) A data access device for retrieving stored data from a data carrier, the device comprising:

a user interface;

a data carrier interface;

a program store storing code implementable by a processor; and

a processor coupled to the user interface, to the data carrier interface and to the program store for implementing the stored code, the code comprising:

code to retrieve use status data indicating a use status of data stored on the carrier, and use rules data indicating permissible use of data stored on the carrier;

code to evaluate the use status data using the use rules data to determine

whether access is permitted to the stored data; and

code to access the stored data when access is permitted.

18. (Original) A data access device according to claim 17, further comprising code to write updated use status data to the carrier after user access to the stored data.

19. (Original) A data access device as claimed in claim 17, further comprising user access control code to input user access data, to transmit the user access data to the carrier, and to receive from the carrier user access permission data.

20. (Original) A data access device according to claim 19, further comprising code to select the use status and use rules data using the user access data.

21. (Original) A data access device as claimed in claim 19, further comprising code to retrieve and output supplementary data to the user.

22. (Original) A data access device according to claim 17 wherein said use rules permit partial use of a data item stored on the carrier and further comprising code to write partial use status data to the data carrier when only part of a stored data item has been accessed.

23. (Original) A data access device according to claim 17 wherein the device is portable and the data carrier interface is configured for interfacing with a removable data carrier.

Claims 24-27. (Canceled)

Appl. No. 12/943,847 Amdt. dated July 7, 2011 Reply to Office Action of April 29, 2011

REMARKS/ARGUMENTS

This Amendment is in response to the Office Action mailed April 29, 2011. Claims 3, 4, 6, 9-13, 17-23, 26, and 27 were pending in the present application. Claims 3, 4, 6, 9, 10, and 17-23 are allowed. This Amendment cancels claims 11-13, 26, and 27, without adding or amending any claims, leaving pending in the application allowed claims 3, 4, 6, 9, 10, and 17-23. Issuance of the allowed claims is respectfully requested.

I. Allowed Claims

Claims 3, 4, 6, 9, 10, and 17-23 are allowed.

II. Rejections under 35 U.S.C. §§102 and 103

Claims 11-13 and 26 are rejected under 35 U.S.C. §102(e) as allegedly being anticipated by *Weldon* (US Patent No. 6,747,930). Claim 27 is rejected under 35 U.S.C. §103(a) as being obvious over *Weldon*. Although Applicants do not agree with the rejections, these claims have been canceled in order to expedite issuance of the allowed claims. Applicants reserve the right to file similar claims in one or more continuing applications. As the claims have been canceled, it is respectfully submitted that the rejections are now moot.

As all claims now pending in the application have been allowed, Applicants respectfully request that the allowed claims be issued.

Appl. No. 12/943,847 Amdt. dated July 7, 2011 Reply to Office Action of April 29, 2011

CONCLUSION

In view of the foregoing, Applicants believe all claims now pending in this Application are in condition for allowance. The issuance of a formal Notice of Allowance at an early date is respectfully requested.

If the Examiner believes a telephone conference would expedite prosecution of this application, please telephone the undersigned at 925-472-5000.

Respectfully submitted, Jason D. Lohr Reg. No. 48,163

KILPATRICK TOWNSEND & STOCKTON LLP Two Embarcadero Center, Eighth Floor San Francisco, California 94111-3834 Tel: 925-472-5000 Fax: 415-576-0300 Attachments JDL:e3g 63360264 v1 I hereby certify that this correspondence is being filed via EFS-Web with the United States Patent and Trademark Office on July 7, 2011

KILPATRICK TOWNSEND & STOCKTON LLP

forenfun By:____

IN THE UNITED STATES PATENT AND TRADEMARK OFFICE

In re application of:

Hermen-ard HULST, et al.

Application No.: 12/943,847

Filed: November 10, 2010

For: DATA STORAGE AND ACCESS **SYSTEMS**

Customer No.: 20350

Mail Stop Amendment Commissioner for Patents P.O. Box 1450 Alexandria, VA 22313-1450

Commissioner:

The reference cited on the attached form PTO/SB/08A is being called to the

attention of the Examiner. A copy of the reference is not enclosed.

It is respectfully requested that the cited reference be expressly considered during

the prosecution of this application, and the reference be made of record therein and appear

among the "references cited" on any patent to issue therefrom.

The reference cited in this IDS was cited in an Office Action mailed on April 14,

2011 in co-pending U.S. Patent Application No. 13/012,541. Copies of the Office Actions in

Confirmation No.: 4513

Examiner: Thien Minh Le

Art Unit: 2887

SUPPLEMENTAL INFORMATION DISCLOSURE STATEMENT UNDER 37 CFR §1.97 and §1.98

PATENT Attorney Docket No.: 87790-794403 (000130US) Client Reference No.: PN759544USD U.S. Patent Application No. 13/012,541 are available on PAIR and are believed to be readily accessible to the Examiner.

As provided for by 37 CFR §1.97(g) and (h), no inference should be made that the

information and reference cited are prior art merely because they are in this statement and no representation is being made that a search has been conducted or that this statement encompasses all the possible relevant information.

This IDS is being filed before the mailing date of the final Office Action or

Notice of Allowance.

Please charge the IDS fee of \$180 to Deposit Account No. 20-1430. Please

deduct any additional fees from, or credit any overpayment to, the above-noted Deposit Account.

Respectfully submitted,

KILPATRICK TOWNSEND & STOCKTON LLP Two Embarcadero Center, Eighth Floor San Francisco, California 94111-3834 Tel: 925-472-5000 Fax: 925-472-8895 JDL:j31

63593200 v1

Substitute for form 1449/PTO				Complete if Known			
		Application Number	12/943,847				
INFO	RMATION I	DISCLOS	SURE	Filing Date	November 10, 2010		
STA	STATEMENT BY APPLICANT			First Named Inventor	HULST, Hermen-ard		
				Art Unit	2887		
	(Use as many sheets as necessary)			Examiner Name	Thien Minh Le		
Sheet	1	of	1	Attorney Docket Number	87790-794403		

U.S. PATENT DOCUMENTS							
Examiner Initials*	Cite	Document Number	Publication Date MM-DD-YYYY	Name of Patentee or Applicant of Cited Document	Pages, Columns, Lines, Where Relevant Passages or Relevant		
initials"	NO.	Number Kind Code ^{2 (# known)}			Figures Appear		
	1	6,415,156 B1	Stadelmann				

FOREIGN PATENT DOCUMENTS								
Examiner Initials*	Cite No. ¹	Foreign Patent	Document		Publication Date	Name of Patentee or Applicant of Cited Document	Pages, Columns, Lines, Where Relevant Passages or Relevant Figures Appear	τ 6
		Country Code ³	Number ⁴	Kind Code ⁵ (<i>if known</i>)	MM-DD-YYYY			

Examiner	Date	
Signature	Considered	
Signature		

Dete

⁶EXAMINER: Initial if reference considered, whether or not citation is in conformance with MPEP 609. Draw line through citation if not in conformance and not considered. Include copy of this form with next communication to applicant. ¹ Applicant's unique citation designation number (optional). ² See Kind Codes of U.S. Patent Documents at <u>www.uspto.gov</u> or MPEP 901.04. ³ Enter Office that issued the document, by the two-letter code (WIPO Standard ST.3). ⁴ For Japanese patent documents, the indication of the year of the reign of the Emperor must precede the serial number of the patent document. ⁵ Kind of document by the appropriate symbols as indicated on the document under WIPO Standard ST. 16 if possible. ⁶ Applicant is to place a check mark here if English language Translation is attached.

63593200 v1

Electronic Patent Application Fee Transmittal						
Application Number:	12	943847				
Filing Date:	10-	Nov-2010				
Title of Invention:	DATA STORAGE AND ACCESS SYSTEMS					
First Named Inventor/Applicant Name:	Hermen-ard HULST					
Filer:	Jas	on Donald Lohr/Jos	se Luna			
Attorney Docket Number:	08	0379-000130US				
Filed as Large Entity						
Utility under 35 USC 111(a) Filing Fees						
Description		Fee Code	Quantity	Amount	Sub-Total in USD(\$)	
Basic Filing:						
Pages:						
Claims:						
Miscellaneous-Filing:						
Petition:	Petition:					
Patent-Appeals-and-Interference:	Patent-Appeals-and-Interference:					
Post-Allowance-and-Post-Issuance:						
Extension-of-Time:						

Description	Fee Code	Fee Code Quantity		Sub-Total in USD(\$)
Miscellaneous:				
Submission- Information Disclosure Stmt	1806 1		180	180
	Tot	al in USD	(\$)	180

Electronic Acknowledgement Receipt					
EFS ID:	10469895				
Application Number:	12943847				
International Application Number:					
Confirmation Number:	4513				
Title of Invention:	DATA STORAGE AND ACCESS SYSTEMS				
First Named Inventor/Applicant Name:	Hermen-ard HULST				
Customer Number:	20350				
Filer:	Jason Donald Lohr/Jose Luna				
Filer Authorized By:	Jason Donald Lohr				
Attorney Docket Number:	080379-000130US				
Receipt Date:	07-JUL-2011				
Filing Date:	10-NOV-2010				
Time Stamp:	14:33:05				
Application Type:	Utility under 35 USC 111(a)				

Payment information:

				Page 001	55				
Document Number	Document Description	File Name	File Size(Bytes)/ Message Digest	Multi Part /.zip					
File Listing:									
Authorized Use	r								
Deposit Accour	t								
RAM confirmati	on Number	775							
Payment was su	accessfully received in RAM	\$180							
Payment Type		Credit Card							
Submitted with	Payment	yes	yes						

1	Amendment/Req. Reconsideration-After		254134	no	7				
	Non-Final Reject	7072011.pdf	b6bf83a399cdbbed695b72b08038502313 e69b7c						
Warnings:									
Information	:				,				
2		87790-794403_IDS_07072011.	109529	yes	3				
		pdf	0479e1f548bbe5c866a6856c6ac8ff402baa 3450						
	Multip	art Description/PDF files in a	zip description						
	Document Des	scription	Start	E	ind				
	Transmittal I	Letter	1		2				
	Information Disclosure Stater	nent (IDS) Form (SB08)	3		3				
Warnings:									
Information	:								
3	Fee Worksheet (SB06)	fee-info.pdf	30224	no	2				
5			0352014636668e5741fbf4d0e02e4a47d55 e8c34						
Warnings:									
Information	:		1						
		Total Files Size (in bytes)	: 3	93887					
characterize Post Card, as <u>New Applica</u> If a new app 1.53(b)-(d) a Acknowledg <u>National Sta</u> If a timely su	This Acknowledgement Receipt evidences receipt on the noted date by the USPTO of the indicated documents, characterized by the applicant, and including page counts, where applicable. It serves as evidence of receipt similar to a Post Card, as described in MPEP 503. <u>New Applications Under 35 U.S.C. 111</u> If a new application is being filed and the application includes the necessary components for a filing date (see 37 CFR 1.53(b)-(d) and MPEP 506), a Filing Receipt (37 CFR 1.54) will be issued in due course and the date shown on this Acknowledgement Receipt will establish the filing date of the application. <u>National Stage of an International Application under 35 U.S.C. 371</u> If a timely submission to enter the national stage of an international application is compliant with the conditions of 35								
U.S.C. 371 and other applicable requirements a Form PCT/DO/EO/903 indicating acceptance of the application as a national stage submission under 35 U.S.C. 371 will be issued in addition to the Filing Receipt, in due course. <u>New International Application Filed with the USPTO as a Receiving Office</u> If a new international application is being filed and the international application includes the necessary components fo									
an internation and of the In	onal filing date (see PCT Article 11 an nternational Filing Date (Form PCT/RC urity, and the date shown on this Ack	d MPEP 1810), a Notification D/105) will be issued in due c	of the International ourse, subject to pres	Application scriptions c	n Number oncerning				

PTO/SB/06 (07-06)

Approved for use through 1/31/2007. OMB 0651-0032 LLC Deterret

Under the Paperwork Reduction Act of 1995, no persons are required to respond PATENT APPLICATION FEE DETERMINATION RECORD Substitute for Form PTO-875							to a collection of information unl Application or Docket Number 12/943,847		ess it displays a valid Filing Date 11/10/2010		OMB control number.
	AF	PPLICATION A	AS FILE (Column 1		Column 2)		SMALL	entity 🛛	OR		HER THAN
	FOR	NU	JMBER FIL	ED NUM	MBER EXTRA		RATE (\$)	FEE (\$)		RATE (\$)	FEE (\$)
	BASIC FEE (37 CFR 1.16(a), (b), (or (c))	N/A		N/A		N/A			N/A	
	SEARCH FEE (37 CFR 1.16(k), (i), d		N/A		N/A		N/A			N/A	
	EXAMINATION FE (37 CFR 1.16(o), (p), (N/A		N/A		N/A			N/A	
	AL CLAIMS CFR 1.16(i))		min	us 20 = *			X \$ =		OR	X \$ =	
IND	EPENDENT CLAIM	S	mi	nus 3 = *			X\$ =			X \$ =	
(37 CFR 1.16(h)) If the specification and drawings exceed 10 sheets of paper, the application size fee du is \$250 (\$125 for small entity) for each additional 50 sheets or fraction thereof. See 35 U.S.C. 41(a)(1)(G) and 37 CFR 1.16(s).				n size fee due for each n thereof. See							
_	MULTIPLE DEPEN			477			TOTAL			TOTAL	
APPLICATION AS AMENDED – PART II								OTHE	ER THAN		
		(Column 1) CLAIMS		(Column 2) HIGHEST	(Column 3)		SMAL	L ENTITY	OR	SMA	LL ENTITY
AMENDMENT	07/07/2011	REMAINING AFTER AMENDMENT		NUMBER PREVIOUSLY PAID FOR	PRESENT EXTRA		RATE (\$)	ADDITIONAL FEE (\$)		RATE (\$)	ADDITIONAL FEE (\$)
DME	Total (37 CFR 1.16(i))	* 12	Minus	** 25	= 0		X \$26 =	0	OR	X \$ =	
ENI	Independent (37 CFR 1.16(h))	* 5	Minus	***10	= 0		X \$110 =	0	OR	X \$ =	
AM	Application Si	ze Fee (37 CFR 1	.16(s))								
	FIRST PRESEN	TATION OF MULTIP	LE DEPENI	DENT CLAIM (37 CFF	R 1.16(j))				OR		
						-	TOTAL ADD'L FEE	0	OR	TOTAL ADD'L FEE	
		(Column 1)		(Column 2)	(Column 3)						
L		CLAIMS REMAINING AFTER AMENDMENT		HIGHEST NUMBER PREVIOUSLY PAID FOR	PRESENT EXTRA		RATE (\$)	ADDITIONAL FEE (\$)		RATE (\$)	ADDITIONAL FEE (\$)
ENT	Total (37 CFR 1.16(i))	*	Minus	**	=		X \$ =		OR	X \$ =	
ENDMI	Independent (37 CFR 1.16(h))	*	Minus	***	=		X \$ =		OR	X \$ =	
١EN	Application Si	ze Fee (37 CFR 1	.16(s))								
AM		ITATION OF MULTIP		DENT CLAIM (37 CFF	R 1.16(j))				OR		
** lf *** l	* If the entry in column 1 is less than the entry in column 2, write "0" in column 3. ** If the "Highest Number Previously Paid For" IN THIS SPACE is less than 20, enter "20". *** If the "Highest Number Previously Paid For" IN THIS SPACE is less than 3, enter "3". The "Highest Number Previously Paid For" (Total or Independent) is the highest number found in the appropriate box in column 1.										

This collection of information is required by 37 CFR 1.16. The information is required to obtain or retain a benefit by the public which is to file (and by the USPTO to process) an application. Confidentiality is governed by 35 U.S.C. 122 and 37 CFR 1.14. This collection is estimated to take 12 minutes to complete, including gathering, preparing, and submitting the completed application form to the USPTO. Time will vary depending upon the individual case. Any comments on the amount of time you require to complete this form and/or suggestions for reducing this burden, should be sent to the Chief Information Officer, U.S. Patent and Trademark Office, U.S. Department of Commerce, P.O. Box 1450, Alexandria, VA 22313-1450. DO NOT SEND FEES OR COMPLETED FORMS TO THIS ADDRESS. **SEND TO: Commissioner for Patents, P.O. Box 1450, Alexandria, VA 22313-1450.**

If you need assistance in completing the form, call 1-800-PTO-9199 and select option 2.

Attorney Docket No.: 87790-794403 (000130US) Client Ref. No.: PN759544USD

IN THE UNITED STATES PATENT AND TRADEMARK OFFICE

In re application of:

Hermen-ard HULST, et al.

Application No.: 12/943,847

Filed: November 10, 2010

For: DATA STORAGE AND ACCESS SYSTEMS

Customer No.: 20350

Confirmation No.: 4513

Examiner: Le, Thien Minh

Art Unit: 2887

PETITION TO CHANGE ORDER OF NAMES OF JOINT INVENTORS IN THE HEADING OF THE PATENT APPLICATION UNDER 37 CFR 1.182

Mail Stop Petition Commissioner for Patents P.O. Box 1450 Alexandria, VA 22313-1450

Commissioner:

Applicants respectfully request that the order of names of joint inventors in the above-captioned patent application be changed to reflect inventor Patrick Racz as the first-named inventor. Both inventors are listed on the most recent filing receipt and, based on the pending claims, should be listed as inventors in the present application. Only the order of the inventors should be changed. The corrected order of inventor names is listed below:

> Patrick S. Racz, a citizen of the United Kingdom, residing at 19 Royal Street Saint Heller, JE1 4WA Jersey

Hermen-ard HULST, et al. Application No.: 12/943,847 Page 2

> Hermen-ard Hulst, a citizen of Netherlands, residing at Van Tuyll van Serooskerweg 75hs Amsterdam, 1076 JG Netherlands

It is respectfully requested that this change be reflected on all subsequent correspondence from the United States Patent and Trademark Office directed to this application and that any patent issuing from this application, or a continuation thereof, names the inventors in the order listed above.

A copy of the initial Application Data Sheet, filed November 10, 2010, showing the correct order of inventor names for inventors Patrick Racz and Hermen-ard Hulst is attached.

The Commissioner is hereby authorized to deduct the required fee of \$400 pursuant to 37 CFR 1.17(f) from the undersigned's Deposit Account No. 20-1430. Pleased deduct any additional fees from, or credit any overpayment to, the above-noted deposit account.

If it is believed that a telephone conference would be helpful, please telephone the undersigned at 925-472-5000.

Respectfully submitted,

Jason D. Lohr

Reg. No. 48,163

KILPATRICK TOWNSEND & STOCKTON LLP Two Embarcadero Center, Eighth Floor San Francisco, California 94111-3834 Tel: 925-472-5000 Fax: 415-576-0300 Attachment JDL:j31 63379232 v1

Application Data Sheet

Application Information

Application number::	Not Yet Assigned
Filing Date::	11/10/2010
Application Type::	Regular
Subject Matter::	Utility
Title::	DATA STORAGE AND ACCESS SYSTEMS
Attorney Docket Number::	080379-000130US
Request for Early Publication::	No
Request for Non-Publication::	Νο
Suggested Drawing Figure::	
Total Drawing Sheets::	17
Small Entity?::	Yes
Petition included?::	Νο
Secrecy Order in Parent Appl .::	No

Applicant Information

Applicant Authority Type::	Inventor
Primary Citizenship Country::	United Kingdom
Status::	Full Capacity
Given Name::	Patrick
Middle Name::	
Family Name::	RACZ
Name Suffix::	
City of Residence::	Saint Heller
State or Province of Residence::	
Country of Residence::	Jersey
Street of Mailing Address::	19 Royal Street
City of Mailing Address::	Saint Heller

.

State or Province of mailing address::

Country of mailing address::	Jersey
Postal or Zip Code of mailing address::	JE1 4WA

Applicant Authority Type::		Inventor				
Primary Citizenship Country::		Netherlands				
Status::		Full Ca	apacity			
Given Name::		Herme	en-ard			
Middle Name::						
Family Name::		Hulst				
Name Suffix::						
City of Residence::		Amste	rdam			
State or Province of F	Residence::		•			
Country of Residence	ə::	Nethe	rlands			
Street of Mailing Add	ress::	Van Ti	uyll van Serooskerweg	g 75hs		
City of Mailing Addres	SS::	Amsterdam				
State or Province of r	nailing address::					
Country of mailing ad	ldress::	Netherlands				
Postal or Zip Code of mailing address::		1076 JG				
Correspondence Inf	formation					
Correspondence Cus	tomer Number::	20350				
Representative Info	rmation					
Representative Customer Number::		20350				
Domestic Priority In						
Application::	Continuity Type::		Parent Application::	Parent Filing Date::		
This Application	Continuation of		12/014,558	01/15/08		
12/014,558 11/336,758	Continuation of Continuation of		11/336,758 10/111,716	01/19/06 09/17/02		
	Sommaduon of		10/11,/10	00/11/02		

Page 2

Initial 11/10/10 Page 00161

Foreign Priority Information

Country::	Application number::	Filing Date::
PCT	GB00104110	10/25/00
United Kingdom	9925227.2	10/25/99

Assignee Information

Assignee Name::

Street of mailing address::

City of mailing address::

State or Province of mailing address::

Country of mailing address::

Postal or Zip Code of mailing address::

Smartflash Technologies Limited 1070908 Palm Grove House, P.O. Box 438 Wickhams' Cay, Road Town Tortola British Virgin Islands

Submitted by:	\wedge		
Signature	(acor)	apple	
Printed Name		Jason D. Lohr	Registrat
		\bigvee	

Date _____////////

tion Number 48,163

Electronic Patent Application Fee Transmittal					
Application Number:	: 12943847				
Filing Date:	10-	Nov-2010			
Title of Invention:	DATA STORAGE AND ACCESS SYSTEMS				
First Named Inventor/Applicant Name:	Hei	rmen-ard HULST			
Filer:	Jas	on Donald Lohr/He	ather Armstron	g	
Attorney Docket Number:	080)379-000130US			
Filed as Small Entity					
Utility under 35 USC 111(a) Filing Fees					
Description Fee Code Quantity Amount USD(\$)					Sub-Total in USD(\$)
Basic Filing:					
Pages:					
Claims:					
Miscellaneous-Filing:					
Petition:					
Petition fee- 37 CFR 1.17(f) (Group I) 1462 1 400 400					
Patent-Appeals-and-Interference:					
Post-Allowance-and-Post-Issuance:					
Extension-of-Time:					
				Pa	ge 00163

Description	Fee Code	Quantity	Amount	Sub-Total in USD(\$)
Miscellaneous:				
	Tot	al in USD	(\$)	400

Electronic A	Electronic Acknowledgement Receipt				
EFS ID:	10623289				
Application Number:	12943847				
International Application Number:					
Confirmation Number:	4513				
Title of Invention:	DATA STORAGE AND ACCESS SYSTEMS				
First Named Inventor/Applicant Name:	Hermen-ard HULST				
Customer Number:	20350				
Filer:	Jason Donald Lohr/Heather Armstrong				
Filer Authorized By:	Jason Donald Lohr				
Attorney Docket Number:	080379-000130US				
Receipt Date:	28-JUL-2011				
Filing Date:	10-NOV-2010				
Time Stamp:	18:41:25				
Application Type:	Utility under 35 USC 111(a)				

Payment information:

				Page 001	65		
Document Number	Document Description	File Name	File Size(Bytes)/ Message Digest	Multi Part /.zip			
File Listing	:						
Authorized User							
Deposit Account							
RAM confirmati	on Number	5647					
Payment was su	uccessfully received in RAM	\$400					
Payment Type		Credit Card	Credit Card				
Submitted with	Payment	yes	yes				

		Total Files Size (in bytes):	: 10	63964	
Information					
Warnings:					
		71a687899baa758f157d4bd33d59ae361ec 1c6c7			
2 Fee Worksheet (SB06)	fee-info.pdf	30308	no	2	
Information					
Warnings:					
1	2011-07-28- Miscellaneous Incoming Letter Petition_Change_Order_Invent		133656	no	5

New Applications Under 35 U.S.C. 111

Post Card, as described in MPEP 503.

If a new application is being filed and the application includes the necessary components for a filing date (see 37 CFR 1.53(b)-(d) and MPEP 506), a Filing Receipt (37 CFR 1.54) will be issued in due course and the date shown on this Acknowledgement Receipt will establish the filing date of the application.

National Stage of an International Application under 35 U.S.C. 371

If a timely submission to enter the national stage of an international application is compliant with the conditions of 35 U.S.C. 371 and other applicable requirements a Form PCT/DO/EO/903 indicating acceptance of the application as a national stage submission under 35 U.S.C. 371 will be issued in addition to the Filing Receipt, in due course.

New International Application Filed with the USPTO as a Receiving Office

If a new international application is being filed and the international application includes the necessary components for an international filing date (see PCT Article 11 and MPEP 1810), a Notification of the International Application Number and of the International Filing Date (Form PCT/RO/105) will be issued in due course, subject to prescriptions concerning national security, and the date shown on this Acknowledgement Receipt will establish the international filing date of the application.

	POWER OF	ATTORNEY TO P	ROSECUTE AP	PLICATIONS	BEFORE THE US	отч
I hereby i 37 CFR 3	revoke all prev 3.73(b)	lous powers of attorne	sy given in the app	ication identified i	in the attached state	ment under
I hereby a		***************************************				
Prac	ctitioners associa	ted with the Customer Nu	mber:	20350		
OR			<u>د.</u>		l	
Prac	titioner(s) named	t below (if more than ten p	atent practitioners are	to be named, then a	customer number must	be used):
Г		Name	Registration		Nams	Registration
	******		Number			Number
-		· · · · · · · · · · · · · · · · · · ·				
	*****	***********			**********	
	****	*****************				
1		NAMANANANANANANANANANANANANANANANANANAN				
nder 37 C pplications	this form in accor FR 3.73(b) on the i in which rights h	is assigned <u>only</u> to the und dance with 37 CFR 3.73(b a undersigned's behalf to c ave been assigned to the t). I further authorize ar entify the chain of title a undersigned.	ly of the above-identi nd establish the unde	fied practitioners to exect preigned's ownership in a	ute a Statement ny and eli patent
lease cha	nge the correspo	ndence address for the ap	oplication identified in t	he attached stateme	nt under 37 CFR 3.73(b)) to:
🔀 Th	e address assoc	lated with Customer Num!	ber;	20350		
OR	mor l					
L_ ind	lividual Name					
Address						
City			Siate		Zip	
Country						
Telepho	ne			Email		
ssianee N	ame and Addres	R.	********		***************************************	*****
		S	imartflash Technologie 08 Palm Grove House Wickhams' Cay, Roa Tortola British Virgin Islar	, P.O. Box 438 d Town		
led in each ne practif	ch application doners appoin	ether with a statement In which this form is ted in this form if the :	used. The stateme appointed practitio	nt under 37 CFR 3 ner is authorized i	1.73(b) may be comp	lated by one of
nd must	identity the ap	plication in which this	·····	***************************************		
******	The indiv	SIGP sidual whose signature and	ATURE of Assigne		s behalf of the assignee	
ouanie.			All all and a second		Date 14.01.	2011
əme	MAURICI	EEMERN	THREAL LINEL	terres and the second	« Telephone + 4/	
tis	a que	C	(e 4/2	- and - part		·····
297047 V1		*****	and the second se		*****	

For and on behalf of Kestrel S.A., acting in its aspacity as corporate director at Smartflash Tachnologies Ltd

.

PTO/SB/96 (07-09) Approved for use through 07/31/2012. OMB 0651-0031

Under the Paperwork Reduction Act of 1995, n	U.S. Patent and Trademark Office; U.S. DEPARTMENT OF COMMERC no persons are required to respond to a collection of information unless it displays a valid OMB control number
STA	TEMENT UNDER 37 CFR 3.73(b)
Applicant/Patent Owner: Smartflash Technologi	ies Limited
	Filed/Issue Date: November 10, 2010
Titled: DATA STORAGE AND ACCESS SYS	STEMS
Smartflash Technologies Limited	a corporation
(Name of Assignee)	(Type of Assignee, e.g., corporation, partnership, university, government agency, etc.
states that it is:	
1. 🔀 the assignee of the entire right, title, and	d interest in;
2. an assignee of less than the entire right (The extent (by percentage) of its owne	t, title, and interest in ership interest is%); or
3. the assignee of an undivided interest in	the entirety of (a complete assignment from one of the joint inventors was made)
the patent application/patent identified above, by vi	irtue of either:
the United States Patent and Trademar copy therefore is attached.	the patent application/patent identified above. The assignment was recorded in rk Office at Reel 013583 , Frame 0554 , or for which a
DR B. A chain of title from the inventor(s), of the	he patent application/patent identified above, to the current assignee as follows:
	To:
	in the United States Patent and Trademark Office at
	, Frame, or for which a copy thereof is attached.
2. From:	To:
	in the United States Patent and Trademark Office at
Reel	, Frame, or for which a copy thereof is attached.
3. From:	То:
The document was recorded	in the United States Patent and Trademark Office at
Reel	, Frame, or for which a copy thereof is attached.
Additional documents in the chain of ti	itle are listed on a supplemental sheet(s).
As required by 37 CFR 3.73(b)(1)(i), the do or concurrently is being, submitted for record	ocumentary evidence of the chain of title from the original owner to the assignee was dation pursuant to 37 CFR 3.11.
	of the original assignment document(s)) must be submitted to Assignment Division ne assignment in the records of the USPTO. <u>See MPEP 302.08</u>]
The undersigned (whose title is supplied below) is	August 5, 2011
Signature	Date
Jason D. Lohr, Reg. No. 48,163	Attorney Representing Client
Printed or Typed Name	Title

This collection of information is required by 37 CFR 3.73(b). The information is required to obtain or retain a benefit by the public which is to file (and by the USPTO to process) an application. Confidentiality is governed by 35 U.S.C. 122 and 37 CFR 1.11 and 1.14. This collection is estimated to take 12 minutes to complete, including gathering, preparing, and submitting the completed application form to the USPTO. Time will vary depending upon the individual case. Any comments on the amount of time you require to complete this form and/or suggestions for reducing this burden, should be sent to the Chief Information Officer, U.S. Patent and Trademark Office, U.S. Department of Commerce, P.O. Box 1450, Alexandria, VA 22313-1450. DO NOT SEND FEES OR COMPLETED FORMS TO THIS ADDRESS. **SEND TO: Commissioner** for Patents, P.O. Box 1450, Alexandria, VA 22313-1450.

Electronic Ac	Electronic Acknowledgement Receipt					
EFS ID:	10680923					
Application Number:	12943847					
International Application Number:						
Confirmation Number:	4513					
Title of Invention:	DATA STORAGE AND ACCESS SYSTEMS					
First Named Inventor/Applicant Name:	Hermen-ard HULST					
Customer Number:	20350					
Filer:	Jason Donald Lohr/Heather Armstrong					
Filer Authorized By:	Jason Donald Lohr					
Attorney Docket Number:	080379-000130US					
Receipt Date:	05-AUG-2011					
Filing Date:	10-NOV-2010					
Time Stamp:	19:07:20					
Application Type:	Utility under 35 USC 111(a)					

Payment information:

n Payment	no	no							
:									
Document Description	File Name	File Size(Bytes)/ Message Digest	Multi Part /.zip	Pages (if appl.)					
	2011-08-05- POA_373B-87790-794403.pdf	172045 ee0eab6e4ff95726831b1e487a5f7a914775	yes	2					
	:	Document Description File Name	Document Description File Name File Size(Bytes)/ Message Digest 2011-08-05- POA_373B-87790-794403.pdf 172045	Document Description File Name File Size(Bytes)/ Message Digest Multi Part /.zip 2011-08-05- POA_373B-87790-794403.pdf 172045 yes					

Document Description	Multipart Description/PDF files in .zip description											
botanicht beschption	Start	End										
Power of Attorney	1	1										
Assignee showing of ownership per 37 CFR 3.73(b).	2	2										
Total Files Size (in bytes):	172	045										
<u>Inder 35 U.S.C. 111</u> n is being filed and the application includes the necessary co		date (see 37 CER										
EP 506), a Filing Receipt (37 CFR 1.54) will be issued in due co Receipt will establish the filing date of the application.	ourse and the date sh											
h i	Assignee showing of ownership per 37 CFR 3.73(b). Total Files Size (in bytes): ment Receipt evidences receipt on the noted date by the USI	Assignee showing of ownership per 37 CFR 3.73(b). 2 Total Files Size (in bytes): 172 ment Receipt evidences receipt on the noted date by the USPTO of the indicated one applicant, and including page counts, where applicable. It serves as evidence of the indicated one applicant, and including page counts, where applicable. It serves as evidence of the indicated one applicant, and including page counts, where applicable. It serves as evidence of the indicated one applicable. It serves as evidence of the indicated on the indicated one applicant, and including page counts, where applicable. It serves as evidence of the indicated on the indicated o										

an international filing date (see PCT Article 11 and MPEP 1810), a Notification of the International Application Number and of the International Filing Date (Form PCT/RO/105) will be issued in due course, subject to prescriptions concerning national security, and the date shown on this Acknowledgement Receipt will establish the international filing date of the application. UNITED STATES PATENT AND TRADEMARK OFFICE



UNITED STATES DEPARTMENT OF COMMERCE United States Patent and Trademark Office Address: COMMISSIONER FOR PATENTS P.O. Box 1450 Alexandria, Virginia 22313-1450 www.uspto.gov

NOTICE OF ALLOWANCE AND FEE(S) DUE

20350 7590 08/09/2011 KILPATRICK TOWNSEND & STOCKTON LLP TWO EMBARCADERO CENTER EIGHTH FLOOR SAN FRANCISCO, CA 94111-3834 EXAMINER

LE, THIEN MINH

ART UNIT PAPER NUMBER

DATE MAILED: 08/09/2011

APPLICATION NO.	FILING DATE	FIRST NAMED INVENTOR	ATTORNEY DOCKET NO.	CONFIRMATION NO.
12/943,847	11/10/2010	Hermen-ard HULST	080379-000130US	4513

TITLE OF INVENTION: DATA STORAGE AND ACCESS SYSTEMS

APPLN. TYPE	SMALL ENTITY	ISSUE FEE DUE	PUBLICATION FEE DUE	PREV. PAID ISSUE FEE	TOTAL FEE(S) DUE	DATE DUE
nonprovisional	YES	\$755	\$300	\$O	\$1055	11/09/2011

THE APPLICATION IDENTIFIED ABOVE HAS BEEN EXAMINED AND IS ALLOWED FOR ISSUANCE AS A PATENT. <u>PROSECUTION ON THE MERITS IS CLOSED</u>. THIS NOTICE OF ALLOWANCE IS NOT A GRANT OF PATENT RIGHTS. THIS APPLICATION IS SUBJECT TO WITHDRAWAL FROM ISSUE AT THE INITIATIVE OF THE OFFICE OR UPON PETITION BY THE APPLICANT. SEE 37 CFR 1.313 AND MPEP 1308.

THE ISSUE FEE AND PUBLICATION FEE (IF REQUIRED) MUST BE PAID WITHIN <u>THREE MONTHS</u> FROM THE MAILING DATE OF THIS NOTICE OR THIS APPLICATION SHALL BE REGARDED AS ABANDONED. <u>THIS STATUTORY PERIOD CANNOT BE EXTENDED</u>. SEE 35 U.S.C. 151. THE ISSUE FEE DUE INDICATED ABOVE DOES NOT REFLECT A CREDIT FOR ANY PREVIOUSLY PAID ISSUE FEE IN THIS APPLICATION. IF AN ISSUE FEE HAS PREVIOUSLY BEEN PAID IN THIS APPLICATION (AS SHOWN ABOVE), THE RETURN OF PART B OF THIS FORM WILL BE CONSIDERED A REQUEST TO REAPPLY THE PREVIOUSLY PAID ISSUE FEE TOWARD THE ISSUE FEE NOW DUE.

HOW TO REPLY TO THIS NOTICE:

I. Review the SMALL ENTITY status shown above.

If the SMALL ENTITY is shown as YES, verify your current SMALL ENTITY status:	If the SMALL ENTITY is shown as NO:
A. If the status is the same, pay the TOTAL FEE(S) DUE shown above.	A. Pay TOTAL FEE(S) DUE shown above, or
B. If the status above is to be removed, check box 5b on Part B - Fee(s) Transmittal and pay the PUBLICATION FEE (if required) and twice the amount of the ISSUE FEE shown above, or	B. If applicant claimed SMALL ENTITY status before, or is now claiming SMALL ENTITY status, check box 5a on Part B - Fee(s) Transmittal and pay the PUBLICATION FEE (if required) and 1/2 the ISSUE FEE shown above.

II. PART B - FEE(S) TRANSMITTAL, or its equivalent, must be completed and returned to the United States Patent and Trademark Office (USPTO) with your ISSUE FEE and PUBLICATION FEE (if required). If you are charging the fee(s) to your deposit account, section "4b" of Part B - Fee(s) Transmittal should be completed and an extra copy of the form should be submitted. If an equivalent of Part B is filed, a request to reapply a previously paid issue fee must be clearly made, and delays in processing may occur due to the difficulty in recognizing the paper as an equivalent of Part B.

III. All communications regarding this application must give the application number. Please direct all communications prior to issuance to Mail Stop ISSUE FEE unless advised to the contrary.

IMPORTANT REMINDER: Utility patents issuing on applications filed on or after Dec. 12, 1980 may require payment of maintenance fees. It is patentee's responsibility to ensure timely payment of maintenance fees when due.

PART B - FEE(S) TRANSMITTAL

Complete and send this form, together with applicable fee(s), to: Mail Mail Stop ISSUE FEE **Commissioner for Patents**

P.O. Box 1450 Alexandria, Virginia 22313-1450

(571)-273-2885 or <u>Fax</u>

appropriate. All further co	rrespondence including below or directed othe	g the Patent, advance or	JE FEE and PUBLICATIC rders and notification of ma a) specifying a new corresp	N FEE (if required).	e mailed to the current	correspondence address as
CURRENT CORRESPONDEN	CE ADDRESS (Note: Use Blo		Fee(s)) Transmittal. This cert	ificate cannot be used f er, such as an assignme	or domestic mailings of the or any other accompanying nt or formal drawing, must
	DERO CENTER	STOCKTON LLP	States	by certify that this Fee Postal Service with su	ifficient postage for firs	mission g deposited with the United st class mail in an envelope above, or being facsimile tte indicated below.
Sintinateiset	o, cr , m , co ,					(Depositor's name)
						(Signature)
						(Date)
APPLICATION NO.	FILING DATE		FIRST NAMED INVENTOR	ATT	ORNEY DOCKET NO.	CONFIRMATION NO.
12/943,847	11/10/2010		Hermen-ard HULST		080379-000130US	4513
TITLE OF INVENTION: I					I	
APPLN. TYPE	SMALL ENTITY	ISSUE FEE DUE		PREV. PAID ISSUE FEE		
nonprovisional	YES	\$755	\$300	\$0	\$1055	11/09/2011
EXAMIN	ER	ART UNIT	CLASS-SUBCLASS			
LE, THIEN	MINH	2887	235-380000			
CFR 1.363). Change of correspon Address form PTO/SB/1 "Fee Address" indica PTO/SB/47; Rev 03-02 Number is required.	tion (or "Fee Address"	Indication form	 the names of up to 3 or agents OR, alternative the name of a single registered attorney or ag 2 registered patent attorn listed, no name will be p 	ly, firm (having as a mem ent) and the names of eys or agents. If no na	ber a 2	
PLEASE NOTE: Unles recordation as set forth i (A) NAME OF ASSIGN	s an assignee is identif n 37 CFR 3.11. Compl VEE	fied below, no assignee letion of this form is NO	THE PATENT (print or type data will appear on the pat T a substitute for filing an as (B) RESIDENCE: (CITY a ninted on the patent):	ent. If an assignee is signment. Ind STATE OR COUN	TRY)	
T lease check the appropriat	e assignee category of					
4a. The following fee(s) are	e submitted:	4t	D. Payment of Fee(s): (Pleas	e first reapply any pre	eviously paid issue fee	shown above)
☐ Issue Fee ☐ Publication Fee (No	small antity discount p	armitted)	A check is enclosed.	Form PTO-2038 is att	ached	
Advance Order - # of			The Director is hereby a	uthorized to charge the	e required fee(s), any de	ficiency, or credit any n extra copy of this form).
5. Change in Entity Status		<i>,</i>	b . Applicant is no longe	er claiming SMALL EN	NTITY status. See 37 Cl	FR 1.27(g)(2).
NOTE: The Issue Fee and I interest as shown by the rec	Publication Fee (if requestories of the United State	ired) will not be accepte es Patent and Trademark	d from anyone other than the Office.	e applicant; a registered	l attorney or agent; or th	e assignee or other party in
Authorized Signature				Date		
Typed or printed name _				Registration No.		
an application. Confidentia submitting the completed a this form and/or suggestion Box 1450, Alexandria, Virg Alexandria, Virginia 22313	lity is governed by 35 pplication form to the is for reducing this burg ginia 22313-1450. DO -1450.	U.S.C. 122 and 37 CFR USPTO. Time will vary den, should be sent to th NOT SEND FEES OR (on is required to obtain or re 1.14. This collection is estir depending upon the individ e Chief Information Officer. COMPLETED FORMS TO spond to a collection of infor	nated to take 12 minute lual case. Any commen U.S. Patent and Trade THIS ADDRESS. SEN	es to complete, includin nts on the amount of tir mark Office, U.S. Depa ND TO: Commissioner f	g gathering, preparing, and ne you require to complete artment of Commerce, P.O. for Patents, P.O. Box 1450,

	ted States Pate	ENT AND TRADEMARK OFFICE	UNITED STATES DEPARTMENT OF COMMERCE United States Patent and Trademark Office Address: COMMISSIONER FOR PATENTS P.O. Box 1450 Alexandria, Virginia 22313-1450 www.uspto.gov						
APPLICATION NO.	FILING DATE	FIRST NAMED INVENTOR	ATTORNEY DOCKET NO.	CONFIRMATION NO.					
12/943,847	11/10/2010	Hermen-ard HULST	080379-000130US	4513					
20350 75	90 08/09/2011		EXAM	IINER					
KILPATRICK TO TWO EMBARCA	OWNSEND & STO DERO CENTER	CKTON LLP	LE, THIE	EN MINH					
EIGHTH FLOOR			ART UNIT	PAPER NUMBER					
SAN FRANCISCO), CA 94111-3834		2887						
			DATE MAILED: 08/09/201	1					

Determination of Patent Term Adjustment under 35 U.S.C. 154 (b)

(application filed on or after May 29, 2000)

The Patent Term Adjustment to date is 0 day(s). If the issue fee is paid on the date that is three months after the mailing date of this notice and the patent issues on the Tuesday before the date that is 28 weeks (six and a half months) after the mailing date of this notice, the Patent Term Adjustment will be 0 day(s).

If a Continued Prosecution Application (CPA) was filed in the above-identified application, the filing date that determines Patent Term Adjustment is the filing date of the most recent CPA.

Applicant will be able to obtain more detailed information by accessing the Patent Application Information Retrieval (PAIR) WEB site (http://pair.uspto.gov).

Any questions regarding the Patent Term Extension or Adjustment determination should be directed to the Office of Patent Legal Administration at (571)-272-7702. Questions relating to issue and publication fee payments should be directed to the Customer Service Center of the Office of Patent Publication at 1-(888)-786-0101 or (571)-272-4200.

Privacy Act Statement

The Privacy Act of 1974 (P.L. 93-579) requires that you be given certain information in connection with your submission of the attached form related to a patent application or patent. Accordingly, pursuant to the requirements of the Act, please be advised that: (1) the general authority for the collection of this information is 35 U.S.C. 2(b)(2); (2) furnishing of the information solicited is voluntary; and (3) the principal purpose for which the information is used by the U.S. Patent and Trademark Office is to process and/or examine your submission related to a patent application or patent. If you do not furnish the requested information, the U.S. Patent and Trademark Office may not be able to process and/or examine your submission, which may result in termination of proceedings or abandonment of the application or expiration of the patent.

The information provided by you in this form will be subject to the following routine uses:

- 1. The information on this form will be treated confidentially to the extent allowed under the Freedom of Information Act (5 U.S.C. 552) and the Privacy Act (5 U.S.C 552a). Records from this system of records may be disclosed to the Department of Justice to determine whether disclosure of these records is required by the Freedom of Information Act.
- 2. A record from this system of records may be disclosed, as a routine use, in the course of presenting evidence to a court, magistrate, or administrative tribunal, including disclosures to opposing counsel in the course of settlement negotiations.
- 3. A record in this system of records may be disclosed, as a routine use, to a Member of Congress submitting a request involving an individual, to whom the record pertains, when the individual has requested assistance from the Member with respect to the subject matter of the record.
- 4. A record in this system of records may be disclosed, as a routine use, to a contractor of the Agency having need for the information in order to perform a contract. Recipients of information shall be required to comply with the requirements of the Privacy Act of 1974, as amended, pursuant to 5 U.S.C. 552a(m).
- 5. A record related to an International Application filed under the Patent Cooperation Treaty in this system of records may be disclosed, as a routine use, to the International Bureau of the World Intellectual Property Organization, pursuant to the Patent Cooperation Treaty.
- 6. A record in this system of records may be disclosed, as a routine use, to another federal agency for purposes of National Security review (35 U.S.C. 181) and for review pursuant to the Atomic Energy Act (42 U.S.C. 218(c)).
- 7. A record from this system of records may be disclosed, as a routine use, to the Administrator, General Services, or his/her designee, during an inspection of records conducted by GSA as part of that agency's responsibility to recommend improvements in records management practices and programs, under authority of 44 U.S.C. 2904 and 2906. Such disclosure shall be made in accordance with the GSA regulations governing inspection of records for this purpose, and any other relevant (i.e., GSA or Commerce) directive. Such disclosure shall not be used to make determinations about individuals.
- 8. A record from this system of records may be disclosed, as a routine use, to the public after either publication of the application pursuant to 35 U.S.C. 122(b) or issuance of a patent pursuant to 35 U.S.C. 151. Further, a record may be disclosed, subject to the limitations of 37 CFR 1.14, as a routine use, to the public if the record was filed in an application which became abandoned or in which the proceedings were terminated and which application is referenced by either a published application, an application open to public inspection or an issued patent.
- 9. A record from this system of records may be disclosed, as a routine use, to a Federal, State, or local law enforcement agency, if the USPTO becomes aware of a violation or potential violation of law or regulation.

	Application No.	Applicant(s)	
Notice of Allowability	12/943,847 Examiner	HULST ET AL.	
	THIEN M. LE	2887	
The MAILING DATE of this communication appe All claims being allowable, PROSECUTION ON THE MERITS IS herewith (or previously mailed), a Notice of Allowance (PTOL-85) NOTICE OF ALLOWABILITY IS NOT A GRANT OF PATENT RI of the Office or upon petition by the applicant. See 37 CFR 1.313	(OR REMAINS) CLOSED in this app or other appropriate communication IGHTS. This application is subject to	blication. If not includ will be mailed in due	ed course. THIS
1. \square This communication is responsive to <u>7/7/2011</u> .			
2. 🔀 The allowed claim(s) is/are <u>3,4,6,9,10 and 17-23</u> .			
 3. X Acknowledgment is made of a claim for foreign priority ur a) All b) Some* c) None f the: 1. Certified copies of the priority documents have 2. Certified copies of the priority documents have 3. Copies of the certified copies of the priority documents have International Bureau (PCT Rule 17.2(a)). * Certified copies not received: 	e been received. e been received in Application No		tion from the
Applicant has THREE MONTHS FROM THE "MAILING DATE" noted below. Failure to timely comply will result in ABANDONN THIS THREE-MONTH PERIOD IS NOT EXTENDABLE.		complying with the re	quirements
4. A SUBSTITUTE OATH OR DECLARATION must be subm INFORMAL PATENT APPLICATION (PTO-152) which give			IOTICE OF
 5. CORRECTED DRAWINGS (as "replacement sheets") muss (a) including changes required by the Notice of Draftspers 1) hereto or 2) to Paper No./Mail Date (b) including changes required by the attached Examiner's Paper No./Mail Date Identifying indicia such as the application number (see 37 CFR 1 each sheet. Replacement sheet(s) should be labeled as such in the statement sheet(s) should be labeled as such in the statement sheet(s) should be labeled as such in the statement sheet(s) should be labeled as such in the statement sheet(s) should be labeled as such in the statement sheet(s) should be labeled as such in the statement sheet(s) should be labeled as such in the statement sheet(s) should be labeled as such in the statement sheet(s) should be labeled as such as the statement sheet(s) should be la	on's Patent Drawing Review(PTO- s Amendment / Comment or in the O .84(c)) should be written on the drawir	office action of	e back) of
 6. DEPOSIT OF and/or INFORMATION about the depo attached Examiner's comment regarding REQUIREMENT 	sit of BIOLOGICAL MATERIAL n	nust be submitted. I	Note the
 Attachment(s) 1. □ Notice of References Cited (PTO-892) 2. □ Notice of Draftperson's Patent Drawing Review (PTO-948) 3. ☑ Information Disclosure Statements (PTO/SB/08), Paper No./Mail Date <u>7/7/2011</u> 4. □ Examiner's Comment Regarding Requirement for Deposit of Biological Material 	5. 🗌 Notice of Informal P 6. 🗌 Interview Summary Paper No./Mail Dat 7. 🗋 Examiner's Amendn 8. 🖾 Examiner's Stateme 9. 🗋 Other	(PTO-413), e nent/Comment	owance

Application/Control Number: 12/943,847 Art Unit: 2887

DETAILED ACTION

The amendment filed on 7/7/2011 has been entered. Claims 1-2, 5, 7-8, 11-16, 24-27 have been canceled. Claims 3-4, 6, 9-10, 17-23 remain for examination. The information disclosure statement filed on 7/7/2011 has been entered.

Allowable Subject Matter

Claims 3-4, 6, 9-10 and 17-23 are allowed.

The following is a statement of reasons for the indication of allowable subject matter: As previously recited, the prior art fails to disclose a data access device comprising: a user interface, a data carrier interface, a program store, a processor, a code having the functions and characteristics as recited in claim 17. The prior art also fails to disclose a portable data carrier as recited in claims 3-4, 6, 9-10.

Conclusion

Any inquiry concerning this communication or earlier communications from the examiner should be directed to THIEN M. LE whose telephone number is (571)272-2396. The examiner can normally be reached on Monday - Friday from 7:30am - 4:00pm.

Application/Control Number: 12/943,847 Art Unit: 2887

If attempts to reach the examiner by telephone are unsuccessful, the examiner's supervisor, Steve S. Paik can be reached on (571) 272-2404. The fax phone number for the organization where this application or proceeding is assigned is 571-273-8300.

Information regarding the status of an application may be obtained from the Patent Application Information Retrieval (PAIR) system. Status information for published applications may be obtained from either Private PAIR or Public PAIR. Status information for unpublished applications is available through Private PAIR only. For more information about the PAIR system, see http://pair-direct.uspto.gov. Should you have questions on access to the Private PAIR system, contact the Electronic Business Center (EBC) at 866-217-9197 (toll-free). If you would like assistance from a USPTO Customer Service Representative or access to the automated information system, call 800-786-9199 (IN USA OR CANADA) or 571-272-1000.

> /Thien M. Le/ Primary Examiner, Art Unit 2887

			A	oplication/0	Contro	ol N	0.	Applie Reexa	cant(s amina	s)/Pai ition	tent Unde	r
Inc	dex of (Claims	12	943847				HULS	T ET	AL.		
			∐ Е>	aminer				Art Ur	nit			
			 TH	HEN M LE				2887				
✓ R	ejected	-	Car	celled		N	Non-El	ected		Α	Арр	eal
= Allowed ÷		Res	tricted		I	Interfei	rence		0	Objected		
Claims I	renumbered	in the same	order as pr	esented by a	pplicant	t		CPA	C] т.с). 🗆 I	R.1.47
CLA	AIM						DATE					
Final	Original	01/11/2011	04/24/2011	08/01/2011								
	1	√	-	-								
	2	√	-	-								
1	3	0	=	=								
2	4	0	=	=								
	5	√	-	-								
3	6	0	=	=								
	7	✓	-	-								
	8	✓	-	-								
4	9	0	=	=								
5	10	0	=	=								
	11	0	✓	-								
	12	0	√ √	-								
	13	0 ✓	√ 	-								
	14 15	v √	-	-								
	15	v √	-	-								
6	17	=	=	=								
7	17	=	=	=		-+						
8	19	=	=	=								
9	20	=	=	=							L	
10	21	=	=	=								
11	22	=	=	=								
12	23	=	=	=								
	24	✓	-	-								
	25	√	-	-								
	26		√	-								
	27		√	-								

	Application/Control No.	Applicant(s)/Patent Under Reexamination
Issue Classification	12943847	HULST ET AL.
	Examiner	Art Unit
	THIEN M LE	2887

	ORIGINAL									INTERNATIONAL	CLA	SSI	FICA	ATIC	Л
	CLASS		SUBCLASS					CLAIMED NON-CLAIMED			LAIMED				
235			380			G	0	6	к	5 / 00 (2006.01.01)					
	CR	CROSS REFERENCE(S)												_	
CLASS	ASS SUBCLASS (ONE SUBCLASS PER BLOCK)			CK)											
235	382														

	Claims renumbered in the same order as presented by applicant									A [] T.D.	C] R.1.	47	
Final	Original	Final	Original	Final	Original	Final	Original	Final	Original	Final	Original	Final	Original	Final	Original
1	3														
2	4														
3	6														
4	9														
5	10														
6	17														
7	18														
8	19														
9	20														
10	21														
11	22														
12	23														

NONE		Total Claims Allowed:	
(Assistant Examiner)	(Date)	12	
/THIEN M LE/ Primary Examiner.Art Unit 2887	8/1/2011	O.G. Print Claim(s)	O.G. Print Figure
(Primary Examiner)	(Date)	1	2

U.S. Patent and Trademark Office

Part of Paper No.

	Application/Control No.	Applicant(s)/Patent Under Reexamination
Search Notes	12943847	HULST ET AL.
	Examiner	Art Unit
	THIEN M LE	2887

SEARCHED			
Class	Subclass	Date	Examiner
235	380, 382, 382.5, 383, 492, 493	1/11/2011	LTM
updated	same as above	4/24/2011	LTM
updated	same as above	8/1/2011	LTM

SEARCH NOTES				
Date	Examiner			
1/11/2011	LTM			
4/24/2011	LTM			
8/1/2011	LTM			
_	1/11/2011 4/24/2011			

INTERFERENCE SEARCH				
Class	Subclass	Date	Examiner	
235	380, 382	8/1/2011	LTM	



UNITED STATES PATENT AND TRADEMARK OFFICE

UNITED STATES DEPARTMENT OF COMMERCE United States Patent and Trademark Office Address: COMMISSIONER FOR PATENTS P.O. Box 1450 Alexandria, Virginia 22313-1450 www.uspto.gov

BIB DATA SHEET

CONFIRMATION NO. 4513

SERIAL NUM	BER	FILING or			CLASS	GRO	OUP ART	UNIT	ΑΤΤΟ	RNEY DOCKET
12/943,84	7	11/10/2	010		235		2887		080	379-000130US
	RULE									
Hermen-a	APPLICANTS Hermen-ard HULST, Amsterdam, NETHERLANDS; Patrick Sandor RACZ, Saint Heller, JERSEY; ** CONTINUING DATA ****************									
This appli whi whi	cation i ch is a ch is a	s a CON of 1	2/014,558 36,758 01/ 11,716 09/	8 01/15 /19/20 /17/20						
** FOREIGN APPLICATIONS ************************************										
** IF REQUIRED, FOREIGN FILING LICENSE GRANTED ** ** SMALL ENTITY ** 11/22/2010										
Foreign Priority claime 35 USC 119(a-d) cond		Yes No	Met af Allowa	ter	STATE OR COUNTRY		IEETS WINGS	TOT. CLAI		INDEPENDENT CLAIMS
							17	25		4
ADDRESS										
KILPATRICK TOWNSEND & STOCKTON LLP TWO EMBARCADERO CENTER EIGHTH FLOOR SAN FRANCISCO, CA 94111-3834 UNITED STATES										
TITLE										
DATA ST	ORAGE	E AND ACCE	SS SYST	EMS						
							🗅 All Fe	es		
	FEES:	Authority has	been aive	en in P	aper		□ 1.16 F		•	
RECEIVED	No	to	charge/cre	edit DE	EPOSIT ACCOUR	NT		,		ng Ext. of time)
2022	No	for	following				1.18	,	sue)	
							Other			
							Credi	t		

EAST Search History

EAST Search History (Prior Art)

Ref #	Hits	Search Query	DBs	Default Operator	Plurals	Time Stamp
S1	1	("7334720").PN.	US-PGPUB; USPAT	OR	OFF	2011/01/10 15:21
S2	1	S1 and (portable adj2 data adj2 carrier)	US-PGPUB; USPAT; USOCR; EPO; JPO; DERWENT; IBM_TDB	OR	OFF	2011/01/10 15:23
S3	369	card same (contacts near20 two near20 set)	US-PGPUB; USPAT; USOCR; EPO; JPO; DERWENT; IBM_TDB	OR	OFF	2011/01/10 15:52
S4	3	card same (contacts near20 two near20 set) same payment\$4	US-PGPUB; USPAT; USOCR; EPO; JPO; DERWENT; IBM_TDB	OR	OFF	2011/01/10 15:52
S5	7	card same (contacts near20 two near20 set) same internal same external	US-PGPUB; USPAT; USOCR; EPO; JPO; DERWENT; IBM_TDB	OR	OFF	2011/01/10 16:01
S6	1376	card same (data near10 memory) same (transaction near10 memory)	US-PGPUB; USPAT; USOCR; EPO; JPO; DERWENT; IBM_TDB	OR	OFF	2011/01/10 16:02
S7	397	((IC or smart) adj1 card) same (data near10 memory) same (transaction\$1 near10 memory)	US-PGPUB; USPAT; USOCR; EPO; JPO; DERWENT; IBM_TDB	OR	OFF	2011/01/10 16:02
S8	172	S7 and "235"/\$.ccls.	US-PGPUB; USPAT; USOCR; EPO; JPO; DERWENT; IBM_TDB	OR	OFF	2011/01/10 16:02
S9	15	((IC or smart) adj1 card) same (data near10 memory) same (transaction\$1 near10 memory) same (contacts)	US-PGPUB; USPAT; USOCR; EPO; JPO; DERWENT; IBM_TDB	OR	OFF	2011/01/10 16:05
S10	3041	((IC or smart) adj1 card) same (two near20 (IC or module\$1))	US-PGPUB; USPAT; USOCR; EPO; JPO; DERWENT; IBM_TDB	OR	OFF	2011/01/10 16:07
S11	276	((IC or smart) adj1 card) same ((dual) near5 (IC or module\$1))	US-PGPUB; USPAT; USOCR; EPO; JPO; DERWENT; IBM_TDB	OR	OFF	2011/01/10 16:07
S12	124	((IC or smart) adj1 card) same ((dual) near5 (IC or module\$1)) same contact\$1	US-PGPUB; USPAT; USOCR; EPO; JPO; DERWENT; IBM_TDB	OR	OFF	2011/01/10 16:07
S13	9	((IC or smart) adj1 card) same ((dual) near5 (IC or module\$1)) same contact\$1 same (point\$1)	US-PGPUB; USPAT; USOCR; EPO; JPO; DERWENT; IBM_TDB	OR	OFF	2011/01/10 16:09
S14	0	((IC or smart) adj1 card) same ((dual) near5 (memory)) same contact\$1 same (point\$1)	US-PGPUB; USPAT; USOCR; EPO; JPO; DERWENT; IBM_TDB	OR	OFF	2011/01/10 16:10
S15	24	((IC or smart) adj1 card) same (dual) same contact\$1 same (point\$1)	US-PGPUB; USPAT; USOCR; EPO; JPO; DERWENT; IBM_TDB	OR	OFF	2011/01/10 16:10

S16	4	((IC or smart) adj1 card) same ((dual) near5 (ICs or modules)) same contact\$1	US-PGPUB; USPAT; USOCR; EPO; JPO; DERWENT; IBM_TDB	OR	OFF	2011/01/10 16:12
S17	18	((IC or smart) adj1 card) same ((dual or two) near5 (ICs or modules)) same contact\$1	US-PGPUB; USPAT; USOCR; EPO; JPO; DERWENT; IBM_TDB	OR	OFF	2011/01/10 16:13
S18	220	(card) same ((dual or two) near5 (ICs or modules)) same contact\$1	US-PGPUB; USPAT; USOCR; EPO; JPO; DERWENT; IBM_TDB	OR	OFF	2011/01/10 16:19
S19	2	(card) same ((dual or two) near5 (ICs or modules)) same contact\$1 same (payment\$1 or transaction \$1 or bonus\$1)	US-PGPUB; USPAT; USOCR; EPO; JPO; DERWENT; IBM_TDB	OR	OFF	2011/01/10 16:20
S20	52	(card) same ((dual or two) near5 (ICs or modules)) same (payment\$1 or transaction\$1 or bonus\$1)	US-PGPUB; USPAT; USOCR; EPO; JPO; DERWENT; IBM_TDB	OR	OFF	2011/01/10 16:21
S21	5753	two near10 set near10 contacts	US-PGPUB; USPAT; USOCR; EPO; JPO; DERWENT; IBM_TDB	OR	OFF	2011/01/10 16:27
S22	4128	dual near10 contacts	US-PGPUB; USPAT; USOCR; EPO; JPO; DERWENT; IBM_TDB	OR	OFF	2011/01/10 16:27
S23	135	(two near10 set near10 contacts) near30 card	US-PGPUB; USPAT; USOCR; EPO; JPO; DERWENT; IBM_TDB	OR	OFF	2011/01/10 16:28
S24	128	(dual near10 contacts) near30 card	US-PGPUB; USPAT; USOCR; EPO; JPO; DERWENT; IBM_TDB	OR	OFF	2011/01/10 16:28
S25	262	S23 or S24	US-PGPUB; USPAT; USOCR; EPO; JPO; DERWENT; IBM_TDB	OR	OFF	2011/01/10 16:28
S26	77	S25 and "235"/\$.ccls.	US-PGPUB; USPAT; USOCR; EPO; JPO; DERWENT; IBM_TDB	OR	OFF	2011/01/10 16:28
S27	107	(data adj1 memory) same (payment near5 memory)	US-PGPUB; USPAT; USOCR; EPO; JPO; DERWENT; IBM_TDB	OR	OFF	2011/01/10 16:31
S28	42	(data adj1 memory) same (payment near5 memory) same (card)	US-PGPUB; USPAT; USOCR; EPO; JPO; DERWENT; IBM_TDB	OR	OFF	2011/01/10 16:32
S29	6760	(two adj2 IC)	US-PGPUB; USPAT; USOCR; EPO; JPO; DERWENT; IBM_TDB	OR	OFF	2011/01/11 08:54
S30	565	(dual adj2 IC)	US-PGPUB; USPAT; USOCR; EPO; JPO; DERWENT; IBM_TDB	OR	OFF	2011/01/11 08:54
S31	33	(dual adj2 IC\$1) same ((transaction\$1 or credit or smart) adj2 card)	US-PGPUB; USPAT; USOCR; EPO; JPO; DERWENT; IBM_TDB	OR	OFF	2011/01/11 08:54
S32	3	(("6732936") or ("4697073") or ("6290137")).PN.	US-PGPUB; USPAT	OR	OFF	2011/01/11 09:12

EAST Search History (Interference)

Ref #	Hits	Search Query	DBs	Default Operator	Plurals	Time Stamp
L1	185	card same (contacts near20 two near20 set)	US- PGPUB; USPAT; UPAD	OR	OFF	2011/08/01 09:12
L2	7	card same (contacts near20 two near20 set) same payment\$4	US- PGPUB; USPAT; UPAD	OR	OFF	2011/08/01 09:12
L3	6	card same (contacts near20 two near20 set) same internal same external	US- PGPUB; USPAT; UPAD	OR	OFF	2011/08/01 09:13
L4	1126	(transaction near10 memory)		OR	OFF	2011/08/01 09:13
L7	302	2 ((IC or smart) adj1 card) same (data near10 memory) same (transaction\$1 near10 memory)		OR	OFF	2011/08/01 09:13
L8	1006	"S7" and "235"/\$.ccls.	US- PGPUB; USPAT; UPAD	OR	OFF	2011/08/01 09:14
L9	203	((IC or smart) adj1 card) same ((dual) near5 (IC or module\$1))	US- PGPUB; USPAT; UPAD	OR	OFF	2011/08/01 09:14
L10	93	((IC or smart) adj1 card) same ((dual) near5 (IC or module\$1)) same contact\$1	US- PGPUB; USPAT; UPAD	OR	OFF	2011/08/01 09:18
L11	8	((IC or smart) adj1 card) same ((dual) near5 (IC or module\$1)) same contact\$1 same (point \$1)	US- PGPUB; USPAT; UPAD	OR	OFF	2011/08/01 09:18
L12	22	((IC or smart) adj1 card) same (dual) same contact\$1 same (point\$1)	US- PGPUB; USPAT; UPAD	OR	OFF	2011/08/01 09:18
L13	16	((IC or smart) adj1 card) same ((dual or two) near5 (ICs or modules)) same contact\$1		OR	OFF	2011/08/01 09:18
L14	53	(card) same ((dual or two) near5 (ICs or modules)) same (payment\$1 or transaction\$1 or bonus\$1)	US- PGPUB; USPAT; UPAD	OR	OFF	2011/08/01 09:18
L16	114	(dual near10 contacts) near30 card	US- PGPUB; USPAT; UPAD	OR	OFF	2011/08/01 09:19

L17	79	(data adj1 memory) same (payment near5 memory)	US- PGPUB; USPAT; UPAD	OR	OFF	2011/08/01 09:19
L18	35	(dual adj2 IC\$1) same ((transaction\$1 or credit or smart) adj2 card)	US- PGPUB; USPAT; UPAD	OR	OFF	2011/08/01 09:19
L19	93	(235/380,382,375,382.5,492,493).COLS.	UPAD	OR	OFF	2011/08/01 09:20
L20	199	l1 or l2 or l3 or l11 or l12 or l13 or l14 or l17 or l18	USPAT; UPAD	OR	OFF	2011/08/01 09:21
L21	1	l20 and l19	USPAT; UPAD	OR	OFF	2011/08/01 09:21

8/1/2011 9:22:00 AM

C:\ Documents and Settings\ TLe4\ My Documents\ EAST\ Workspaces\ 12943847.wsp

PTO/SB/08A (07-09)

Substitute	for form 1449/PTO			Complete if Known			
				Application Number	12/943,847		
INFO	RMATION	DISCLOS	SURE	Filing Date	November 10, 2010		
STA ⁻	TEMENT B	Y APPLIC	ANT:	First Named Inventor	HULST, Hermen-ard		
				Art Unit	2887		
	(Use as many shee	ets as necessary)		Examiner Name	Thien Minh Le		
Sheet	4	of	1	Attorney Docket Number	87790-794403		

				DCUMENTS	
Examiner Initials*	Cite No.1	Document Number	Publication Date	Name of Patentee or Applicant of Cited Document	Pages, Columns, Lines, Where Relevant Passages or Relevant
anuais	NO.	Number Kind Code ^{2 (if known)}			Figures Appear
	1	6,415,156 B1	Stadelmann		

				FOREIGN F	PATENT DOCL	JMENTS		
Examiner Initials*	Cite No. ¹	Foreign Patent	Document		Publication Date	Name of Patentee or Applicant of Cited Document	Pages, Columns, Lines, Where Relevant Passages or Relevant Figures Appear	τ 6
		Country Code ³	Number ⁴	Kind Code ⁵ (<i>if known</i>)	MM-DD-YYYY			

Examiner Signature	/Thien Le/	Date Considered	08/01/2011

⁶EXAMINER: Initial if reference considered, whether or not citation is in conformance with MPEP 609. Draw line through citation if not in conformance and not considered. Include copy of this form with next communication to applicant. ¹ Applicant's unique citation designation number (optional). ² See Kind Codes of U.S. Patent Documents at <u>www.uspto.gov</u> or MPEP 901.04. ³ Enter Office that issued the document, by the two-letter code (WIPO Standard ST.3). ⁴ For Japanese patent documents, the indication of the year of the reign of the Emperor must precede the serial number of the patent document. ⁵ Kind of document by the appropriate symbols as indicated on the document under WIPO Standard ST. 16 if possible. ⁶ Applicant is to place a check mark here if English language Translation is attached.

63593200 v1

ALL REFERENCES CONSIDERED EXCEPT WHERE LINED THROUGH. /T.L./ Page 00186

	United State	<u>s Patent</u>	and Tradema	UNITED STATES DEP	
APPLICATION NUMBER	FILING or 371(c) DATE	GRP ART UNIT	FIL FEE REC'D	ATTY.DOCKET.NO	TOT CLAIMS IND CLAIMS
12/943,847	11/10/2010	2887	2022	87790-794403 (000130US)	25 4
				CON	FIRMATION NO. 4513
20350				CORRECTED	FILING RECEIPT
KILPATRICK TOWNSEND & STOCKTON LLP					
TWO EMBARCADERO CENTER					000049494049*
EIGHTH FLOC	DR			*OC000	000049494049*
SAN FRANCIS	SCO, CA 9411 ⁻	1-3834			

Date Mailed: 08/25/2011

Receipt is acknowledged of this non-provisional patent application. The application will be taken up for examination in due course. Applicant will be notified as to the results of the examination. Any correspondence concerning the application must include the following identification information: the U.S. APPLICATION NUMBER, FILING DATE, NAME OF APPLICANT, and TITLE OF INVENTION. Fees transmitted by check or draft are subject to collection. Please verify the accuracy of the data presented on this receipt. If an error is noted on this Filing Receipt, please submit a written request for a Filing Receipt Correction. Please provide a copy of this Filing Receipt with the changes noted thereon. If you received a "Notice to File Missing Parts" for this application, please submit any corrections to this Filing Receipt with your reply to the Notice. When the USPTO processes the reply to the Notice, the USPTO will generate another Filing Receipt incorporating the requested corrections

Applicant(s)

Patrick Sandor RACZ, Saint Heller, JERSEY; Hermen-ard HULST, Amsterdam, NETHERLANDS;

Assignment For Published Patent Application

Smartflash Technologies Limited, Wickhams' Cay, VIRGIN ISLANDS, BRITISH

Power of Attorney: None

Domestic Priority data as claimed by applicant

This application is a CON of 12/014,558 01/15/2008 PAT 7,942,317 which is a CON of 11/336,758 01/19/2006 PAT 7,334,720 which is a CON of 10/111,716 09/17/2002 ABN which is a 371 of PCT/GB00/04110 10/25/2000

Foreign Applications (You may be eligible to benefit from the **Patent Prosecution Highway** program at the USPTO. Please see <u>http://www.uspto.gov</u> for more information.) UNITED KINGDOM 9925227.2 10/25/1999

Request to Retrieve - This application either claims priority to one or more applications filed in an intellectual property Office that participates in the Priority Document Exchange (PDX) program or contains a proper **Request to Retrieve Electronic Priority Application(s)** (PTO/SB/38 or its equivalent). Consequently, the USPTO will attempt to electronically retrieve these priority documents.

If Required, Foreign Filing License Granted: 11/22/2010

The country code and number of your priority application, to be used for filing abroad under the Paris Convention, is **US 12/943,847**

Projected Publication Date: Not Applicable

Non-Publication Request: No

Early Publication Request: No ** SMALL ENTITY ** Title

DATA STORAGE AND ACCESS SYSTEMS

Preliminary Class

235

PROTECTING YOUR INVENTION OUTSIDE THE UNITED STATES

Since the rights granted by a U.S. patent extend only throughout the territory of the United States and have no effect in a foreign country, an inventor who wishes patent protection in another country must apply for a patent in a specific country or in regional patent offices. Applicants may wish to consider the filing of an international application under the Patent Cooperation Treaty (PCT). An international (PCT) application generally has the same effect as a regular national patent application in each PCT-member country. The PCT process **simplifies** the filing of patent applications on the same invention in member countries, but **does not result** in a grant of "an international patent" and does not eliminate the need of applicants to file additional documents and fees in countries where patent protection is desired.

Almost every country has its own patent law, and a person desiring a patent in a particular country must make an application for patent in that country in accordance with its particular laws. Since the laws of many countries differ in various respects from the patent law of the United States, applicants are advised to seek guidance from specific foreign countries to ensure that patent rights are not lost prematurely.

Applicants also are advised that in the case of inventions made in the United States, the Director of the USPTO must issue a license before applicants can apply for a patent in a foreign country. The filing of a U.S. patent application serves as a request for a foreign filing license. The application's filing receipt contains further information and guidance as to the status of applicant's license for foreign filing.

Applicants may wish to consult the USPTO booklet, "General Information Concerning Patents" (specifically, the section entitled "Treaties and Foreign Patents") for more information on timeframes and deadlines for filing foreign patent applications. The guide is available either by contacting the USPTO Contact Center at 800-786-9199, or it can be viewed on the USPTO website at http://www.uspto.gov/web/offices/pac/doc/general/index.html.

For information on preventing theft of your intellectual property (patents, trademarks and copyrights), you may wish to consult the U.S. Government website, http://www.stopfakes.gov. Part of a Department of Commerce initiative, this website includes self-help "toolkits" giving innovators guidance on how to protect intellectual property in specific countries such as China, Korea and Mexico. For questions regarding patent enforcement issues, applicants may call the U.S. Government hotline at 1-866-999-HALT (1-866-999-4158).

LICENSE FOR FOREIGN FILING UNDER Title 35, United States Code, Section 184 Title 37, Code of Federal Regulations, 5.11 & 5.15

GRANTED

The applicant has been granted a license under 35 U.S.C. 184, if the phrase "IF REQUIRED, FOREIGN FILING LICENSE GRANTED" followed by a date appears on this form. Such licenses are issued in all applications where the conditions for issuance of a license have been met, regardless of whether or not a license may be required as set forth in 37 CFR 5.15. The scope and limitations of this license are set forth in 37 CFR 5.15(a) unless an earlier license has been issued under 37 CFR 5.15(b). The license is subject to revocation upon written notification. The date indicated is the effective date of the license, unless an earlier license of similar scope has been granted under 37 CFR 5.13 or 5.14.

This license is to be retained by the licensee and may be used at any time on or after the effective date thereof unless it is revoked. This license is automatically transferred to any related applications(s) filed under 37 CFR 1.53(d). This license is not retroactive.

The grant of a license does not in any way lessen the responsibility of a licensee for the security of the subject matter as imposed by any Government contract or the provisions of existing laws relating to espionage and the national security or the export of technical data. Licensees should apprise themselves of current regulations especially with respect to certain countries, of other agencies, particularly the Office of Defense Trade Controls, Department of State (with respect to Arms, Munitions and Implements of War (22 CFR 121-128)); the Bureau of Industry and Security, Department of Commerce (15 CFR parts 730-774); the Office of Foreign AssetsControl, Department of Treasury (31 CFR Parts 500+) and the Department of Energy.

NOT GRANTED

No license under 35 U.S.C. 184 has been granted at this time, if the phrase "IF REQUIRED, FOREIGN FILING LICENSE GRANTED" DOES NOT appear on this form. Applicant may still petition for a license under 37 CFR 5.12, if a license is desired before the expiration of 6 months from the filing date of the application. If 6 months has lapsed from the filing date of this application and the licensee has not received any indication of a secrecy order under 35 U.S.C. 181, the licensee may foreign file the application pursuant to 37 CFR 5.15(b).

PART B - FEE(S) TRANSMITTAL

Complete and send this form, together with applicable fee(s), to: Ma	Complete and send	this form,	together with	applicable	fee(s),	to: Mail
--	-------------------	------------	---------------	------------	---------	----------

l	Mail Stop ISSUE FEE
-	Commissioner for Patents

Commissioner for a service P.O. Box 1450 Almondria, Virginia 22313-1450

	Alexandria, virginia	223
<u>ix</u>	(571)-273-2885	

		WINGON CAL IG
or	<u>Fax</u>	(571)-273-2

INSTRUCTIONS: This appropriate. All further indicated unless correcte maintenance fee notificat	d below or directed oth	nor the	Patent advance or	dore and notitiontion	At m	nintononao foos n	.11 6.2	maailaa ta tha muumuut.	a second a second s
CURRENT CORRESPONDE	ENCE ADDRESS (Note: Use B1		any change of address)		pape	rs. Each additional	l paper	z can only be used for icate cannot be used for , such as an assignmen ling or transmission.	domestic mailings of the r any other accompanyin t or formal drawing, mu
KILPATRICK TWO EMBARC EIGHTH FLOO	TOWNSEND & ADERO CENTER	STO(CKTON LLP		State	eby certify that this s Postal Service w	is Fee() vith suf	ficient postage for first	ission deposited with the Unite class mail in an envelop bove, or being facsimil e indicated below.
						Heatl	ier Ai	rmstrong	(Depositor's name
								rmstrong/	(Signature
						Via I	EFS-V	Web - August 25, 2	011 (Date
APPLICATION NO.	FILING DATE			FIRST NAMED INVEN	TOR		ΑΤΤΟ	RNEY DOCKET NO.	CONFIRMATION NO.
12/943,847	11/10/2010			-Hermon-ard-HULS	T			0379-00013003-	4513
TITLE OF INVENTION	DATA STORAGE AN	D ACC	CESS SYSTEMS	Patrick Sandor R	ACZ	Z	81	7790-794403 (00013	OUS)
				· · · · · · · · · · · · · · · · · · ·					· · · · · · · · · · · · · · · · · · ·
APPLN. TYPE	SMALL ENTITY	IS	SUE FEE DUE	PUBLICATION FEE D	UE	PREV. PAID ISSUE	EFEE	TOTAL FEE(S) DUE	DATE DUE
nonprovisional	YES		\$755	\$300		\$0		\$1055	11/09/2011
EXAM	INER		ART UNIT	CLASS-SUBCLASS	;				
LE, THE	N MINH		2887	235-380000	-				
1. Change of corresponde	nce address or indication	n of "Fe	ee Address" (37	2. For printing on t	he pa	tent front page, lis	ŧ		
CFR 1.363).	ondence address (or Cha	nge of	Correspondence	(1) the names of u or agents OR, alter	ip to nativ	3 registered paten	t attorn	ieys 1	<u> </u>
	ondence address (or Cha 3/122) attached.			(2) the name of a s	ingle	firm (having as a	memb		Townsend &
PTO/SB/47; Rev 03-0 Number is required.	cation (or "Fee Address' 2 or more recent) attache	' Indica ed. Use	ation form of a Customer	registered attorney 2 registered patent listed, no name wil	attor	neys or agents. If a	es of uj no nam	e is <u>3</u> Stockton	LLP
3. ASSIGNEE NAME A	ND RESIDENCE DATA	а то в	E PRINTED ON T	THE PATENT (print o	r typ	e)			
PLEASE NOTE: Unle recordation as set forth	ess an assignee is identi i in 37 CFR 3.11. Comp	fied be	elow, no assignee of this form is NO	data will appear on the formula of t	ne pa g an a	tent. If an assigne	ee is id	lentified below, the do	cument has been filed fo
(A) NAME OF ASSIC				(B) RESIDENCE: (C	-	-			
Smartflash Teo	chnologies Limited			Tortola, Brit	ish '	Virgin Islands			
Please check the appropri	ate assignee category or	catego	ries (will not be pr	inted on the patent):		Individual 🖾 Co	rporati	on or other private grou	p entity Governmen
4a. The following fee(s) a X Issue Fee	re submitted:		4t			se first reapply au	y prev	iously paid issue fee s	iown above)
	o small entity discount p	ermitte	(he	A check is enclose Payment by credit	ed. t card	E Form PTO-2038	is atta	ched	
	of Copies			The Director is he	reby	authorized to char	ge the r	required fee(s), any defi	ciency, or credit any
6 Ohnen in Patita Stat				overpayment, to D	Depos	sit Account Numbe	r <u>201</u> 4	430 (enclose an	extra copy of this form).
5. Change in Entity Stat	SMALL ENTITY status			b Applicant is no	long	er claiming SMAI	L ENI	TITY status. See 37 CF	R 1 27(g)(2)
NOTE: The Issue Fee and interest as shown by the r									
interest as shown by the r	ecords of the United Star	tes Pate	ent and Trademark	Office.					
Authorized Signature	- MARYA (\mathbb{N}	\frown			Date Augu	st 25,	2011	
Typed or printed name	1 \					Registration N			<u></u>
This collection of informa an application. Confident submitting the completed this form and/or suggestic Box 1450, Alexandria, Virginia 223	application form to the ons for reducing this bur irginia 22313-1450. DO	FR 1.3 U.S.C. USPT den, sh NOT S	11. The informatic 122 and 37 CFR O. Time will vary lould be sent to the SEND FEES OR C	n is required to obtain 1.14. This collection is depending upon the is chief Information O COMPLETED FORMS	or re s esti ndivi fficer S TO	tain a benefit by the mated to take 12 n dual case. Any con- c, U.S. Patent and ' THIS ADDRESS	ne publ ninutes mment Fraden . SENI	ic which is to file (and to complete, including s on the amount of tim tark Office, U.S. Depar O TO: Commissioner for	by the USPTO to process gathering, preparing, an e you require to complet tment of Commerce, P.C r Patents, P.O. Box 1450

Under the Paperwork Reduction Act of 1995, no persons are required to respond to a collection of information unless it displays a valid OMB control number.

Electronic Patent Application Fee Transmittal								
Application Number: 12943847								
Filing Date:	10-	Nov-2010						
Title of Invention:	DATA STORAGE AND ACCESS SYSTEMS							
First Named Inventor/Applicant Name:	Patrick Sandor RACZ							
Filer:	Jason Donald Lohr/Heather Armstrong							
Attorney Docket Number:	87790-794403 (000130US)							
Filed as Small Entity								
Utility under 35 USC 111(a) Filing Fees								
Description		Fee Code	Quantity	Amount	Sub-Total in USD(\$)			
Basic Filing:								
Pages:								
Claims:								
Miscellaneous-Filing:								
Petition:								
Patent-Appeals-and-Interference:	Patent-Appeals-and-Interference:							
Post-Allowance-and-Post-Issuance:								
Utility Appl issue fee		2501	1	755	755			
Publ. Fee- early, voluntary, or normal		1504	1	300	300			

Description	Fee Code	Quantity	Amount	Sub-Total in USD(\$)			
Extension-of-Time:							
Miscellaneous:							
	Total in USD (\$) 1055						

Electronic A	Electronic Acknowledgement Receipt						
EFS ID:	10818664						
Application Number:	12943847						
International Application Number:							
Confirmation Number:	4513						
Title of Invention:	DATA STORAGE AND ACCESS SYSTEMS						
First Named Inventor/Applicant Name:	Patrick Sandor RACZ						
Customer Number:	20350						
Filer:	Jason Donald Lohr/Heather Armstrong						
Filer Authorized By:	Jason Donald Lohr						
Attorney Docket Number:	87790-794403 (000130US)						
Receipt Date:	25-AUG-2011						
Filing Date:	10-NOV-2010						
Time Stamp:	19:20:51						
Application Type:	Utility under 35 USC 111(a)						

Payment information:

				Page 001	93
Document Number	Document Description	File Name	File Size(Bytes)/ Message Digest	Multi Part /.zip	
File Listing:					
Authorized User					
Deposit Accoun	t				
RAM confirmation	on Number	8389			
Payment was su	ccessfully received in RAM	\$1055			
Payment Type		Credit Card			
Submitted with	Payment	yes			

		Total Files Size (in bytes)	1.	34052	
Information	:				
Warnings:					
-			c473ba10765add5774659e8d885184e53f8 d534e		
2 Fee Worksheet (SB06)		fee-info.pdf	31938	no	2
Information					
Warnings:					
		.pdf	6e76918992c3957cb444dda61257893966e 38845		
1	2011-08-25- 1 Issue Fee Payment (PTO-85B) Issue_Fee_Trans-87790-794403		102114	no	1

New Applications Under 35 U.S.C. 111

Post Card, as described in MPEP 503.

If a new application is being filed and the application includes the necessary components for a filing date (see 37 CFR 1.53(b)-(d) and MPEP 506), a Filing Receipt (37 CFR 1.54) will be issued in due course and the date shown on this Acknowledgement Receipt will establish the filing date of the application.

National Stage of an International Application under 35 U.S.C. 371

If a timely submission to enter the national stage of an international application is compliant with the conditions of 35 U.S.C. 371 and other applicable requirements a Form PCT/DO/EO/903 indicating acceptance of the application as a national stage submission under 35 U.S.C. 371 will be issued in addition to the Filing Receipt, in due course.

New International Application Filed with the USPTO as a Receiving Office

If a new international application is being filed and the international application includes the necessary components for an international filing date (see PCT Article 11 and MPEP 1810), a Notification of the International Application Number and of the International Filing Date (Form PCT/RO/105) will be issued in due course, subject to prescriptions concerning national security, and the date shown on this Acknowledgement Receipt will establish the international filing date of the application.



NOTIFICATION DATE	DELIVERY MODE
09/09/2011	ELECTRONIC

2887

Please find below and/or attached an Office communication concerning this application or proceeding.

The time period for reply, if any, is set in the attached communication.

Notice of the Office communication was sent electronically on above-indicated "Notification Date" to the following e-mail address(es):

Docket@kilpatricktownsend.com ipefiling@kilpatricktownsend.com jlhice@kilpatrick.foundationip.com



UNITED STATES DEPARTMENT OF COMMERCE

U.S. Patent and Trademark Office

Address: COMMISSIONER FOR PATENTS P.O. Box 1450 Alexandria, Virginia 22313-1450

APPLICATION NO./ CONTROL NO.	FILING DATE	FIRST NAMED INVENTOR / PATENT IN REEXAMINATION		ATTORNEY DOCKET NO.	
12/943,847 10 November 2010 RACZ 000130US)		RACZ ET AL.	87790-794403		
				EXAMINER	
TWO EMBARCADERC	END & STOCKTON LLP CENTER	THIEN M. LE			
EIGHTH FLOOR SAN FRANCISCO, CA	A 94111-3834		ART UNIT	PAPER	
			2887	20110901	

DATE MAILED:

Please find below and/or attached an Office communication concerning this application or proceeding.

Commissioner for Patents

The information disclosure statement filed on 11/12/2010 has been re-considered to include the initial of the examiner.

/THIEN M LE/ Primary Examiner, Art Unit 2887

PTO/SB/08A&B (07-09)

Substitute	for form 1449/PTO			Complete if Known			
				Application Number	12/943,847		
INFO	RMATION DIS	SCLOS	SURE	Filing Date	November 10, 2010		
STA	STATEMENT BY APPLICANT			First Named Inventor	RACZ, Patrick		
				Art Unit	2876		
	(Use as many sheets as necessary)			Examiner Name	······································		
Sheet	1	of	1	Attorney Docket Number	080379-000130US		

	U.S. PATENT DOCUMENTS							
Examiner Initials*	Cite No. ¹	Document Number Number Kind Code ^{2 (if known)}	Publication Date MM-DD-YYYY	Name of Patentee or Applicant of Cited Document	Pages, Columns, Lines, Where Relevant Passages or Relevant Figures Appear			
	AA	US 6,658,568 B1	12-02-2003	Ginter et al.				

FOREIGN PATENT DOCUMENTS									
Examiner Initials*	Cite No. ¹	Foreign Patent Document	Publication Date	Name of Patentee or Applicant of Cited Document	Pages, Columns, Lines, Where Relevant Passages				
		Country Code ³ Number ⁴ Kind	⁵ (<i>if known</i>) MM-DD-YYYY		or Relevant Figures Appear	T°			

		NON PATENT LITERATURE DOCUMENTS	
Examiner Initials *	Cite No. ¹	Include name of the author (in CAPITAL LETTERS), title of the article (when appropriate), title of the item (book, magazine, journal, serial, symposium, catalog, etc.), date, page(s), volume-issue number(s), publisher, city and/or country where published.	T ⁶

	Examiner Signature	/Thien Le/	Date Considered	09/01/2011
--	-----------------------	------------	--------------------	------------

⁵ EXAMINER: Initial if reference considered, whether or not citation is in conformance with MPEP 609. Draw line through citation if not in conformance and not considered. Include copy of this form with next communication to applicant. ¹ Applicant's unique citation designation number (optional). ² See Kind Codes of U.S. Patent Documents at <u>www.uspto.gov</u> or MPEP 901.04. ³ Enter Office that issued the document, by the two-letter code (WIPO Standard ST.3). ⁴ For Japanese patent documents, the indication of the year of the reign of the Emperor must precede the serial number of the patent document. ⁵ Kind of document by the appropriate symbols as indicated on the document under WIPO Standard ST. 16 if possible. ⁶ Applicant is to place a check mark here if English language Translation is attached.

62996071 v1

ALL REFERENCES CONSIDERED EXCEPT WHERE LINED THROUGH. /T.L./ Page 00197

PTO/SB/08A (07-09)

Substitute	for form 1449/PTO	i de la construcción de la constru	Complete if Known		
			Application Number	12/943,847	
INFC	RMATION	DISCLOSURE	Filing Date	November 10, 2010	
		BY APPLICANT	First Named Inventor	HULST, Hermen-ard	
			Art Unit	2887	
	(Use as many sh	eets as necessary)	Examiner Name	Thien Minh Le	

	U.S. PATENT DOCUMENTS								
	Examiner Initials*	Cite No. ¹	Document Number	Publication MM-DD-Y		Name of Patentee or oplicant of Cited Document	Pages, Columns, Lines, Where Relevant Passages or Relevant		
Change(s	Janalia	1	Number Kind Code ^{2 (# known)}				Figures Appear		
		1	6,415,156 B1	Stadelma	ann7	/2002	and the second		
to docum	ent,								
N.C.C.,									
	1			FOREIGN P	ATENT DOCL				
8/26/20	Examiner Initials*	Cite No.1	Foreign Patent Document		Publication Date	Name of Patentee or Applicant of Cited Document	Pages, Columns, Lines, Where Relevant Passages	- 6	
			Country Code ³ Number ⁴	Kind Code ⁵ (<i>if known</i>)	MM-DD-YYYY		or Relevant Figures Appear	T*	

Examiner Signature	/Thien Le/	Date Considered	08/01/2011

⁶EXAMINER: Initial if reference considered, whether or not citation is in conformance with MPEP 609. Draw line through citation if not in conformance and not considered. Include copy of this form with next communication to applicant. ¹ Applicant's unique citation designation number (optional). ² See Kind Codes of U.S. Patent Documents at <u>www.uspto.gov</u> or MPEP 901.04. ³ Enter Office that issued the document, by the two-letter code (WIPO Standard ST.3). ⁴ For Japanese patent documents, the indication of the year of the reign of the Emperor must precede the serial number of the patent document. ⁵ Kind of document by the appropriate symbols as indicated on the document under WIPO Standard ST. 16 if possible. ⁶ Applicant is to place a check mark here if English language Translation is attached.

63593200 v1

ALL REFERENCES CONSIDERED EXCEPT WHERE LINED THROUGH. /T.L./ Page 00198





APPLICATION NO.	ISSUE DATE	PATENT NO.	ATTORNEY DOCKET NO.	CONFIRMATION NO.
12/943,847	10/11/2011	8033458	87790-794403 (000130US)	4513

20350 7590 09/21/2011 KILPATRICK TOWNSEND & STOCKTON LLP TWO EMBARCADERO CENTER EIGHTH FLOOR SAN FRANCISCO, CA 94111-3834

ISSUE NOTIFICATION

The projected patent number and issue date are specified above.

Determination of Patent Term Adjustment under 35 U.S.C. 154 (b)

(application filed on or after May 29, 2000)

The Patent Term Adjustment is 0 day(s). Any patent to issue from the above-identified application will include an indication of the adjustment on the front page.

If a Continued Prosecution Application (CPA) was filed in the above-identified application, the filing date that determines Patent Term Adjustment is the filing date of the most recent CPA.

Applicant will be able to obtain more detailed information by accessing the Patent Application Information Retrieval (PAIR) WEB site (http://pair.uspto.gov).

Any questions regarding the Patent Term Extension or Adjustment determination should be directed to the Office of Patent Legal Administration at (571)-272-7702. Questions relating to issue and publication fee payments should be directed to the Application Assistance Unit (AAU) of the Office of Data Management (ODM) at (571)-272-4200.

APPLICANT(s) (Please see PAIR WEB site http://pair.uspto.gov for additional applicants):

Patrick Sandor RACZ, Saint Heller, JERSEY; Hermen-ard HULST, Amsterdam, NETHERLANDS; Case 6:13-cv-00448-MHS-JDL Document 5 Filed 05/29/13 Page 1 of 1 PageID #: 36

AO 120 (Rev. 08/10)

	Mail Stop 8 S. Patent and Trademark Of P.O. Box 1450 ndria, VA 22313-1450	REPORT ON THE FILING OR DETERMINATION OF AN ACTION REGARDING A PATENT OR TRADEMARK			
filed in the U.S. Dis	v	rn Distr	1116 you are hereby advised that a court action has beenict of Texas Tyler Divisionon the followings 35 U.S.C. § 292.):		
DOCKET NO. 6:13-cv-448	DATE FILED 5/29/2013	U.S. DI	STRICT COURT Eastern District of Texas Tyler Division		
PLAINTIFF Smartflash LLC and Smartflash Technologies Limited			DEFENDANT Samsung Electronics Co., Ltd., Samsung Electronics America, Inc., Samsung Telecommunications America, LLC, HTC Corporation, HTC America, Inc., Exedea, Inc. and Game Circus LLC		
PATENT OR TRADEMARK NO.	DATE OF PATENT OR TRADEMARK	HOLDER OF PATENT OR TRADEMARK			
1 7,334,720	2/26/2008	Smartflash LLC			
2 7,942,317	5/17/2011	Smartflash LLC			
3 8,033,458	10/11/2011	Smartflash LLC			
4 8,061,598	11/22/2011	Smartflash LLC			
5 8,118,221	2/21/2012	Smartflash LLC			

In the above-entitled case, the following patent(s)/ trademark(s) have been included:

DATE INCLUDED	INCLUDED BY				
	🗌 Amen	dment	Answer	Cross Bill	□ Other Pleading
PATENT OR TRADEMARK NO.	DATE OF PATENT OR TRADEMARK		HOLDE	R OF PATENT OR	FRADEMARK
1 8,336,772					
2					
3					
4					
5					

In the above-entitled case, the following decision has been rendered or judgement issued:

DECISION/JUDGEMENT

CLERK

(BY) DEPUTY CLERK

Copy 1—Upon initiation of action, mail this copy to Director Copy 3—Upon termination of action, mail this copy to Director Copy 2—Upon filing document adding patent(s), mail this copy to Director Copy 4—Case file copy